



UNITED STATES ENVIRONMENTAL PROTECTION AGENCY WASHINGTON, D.C. 20460

JAN 25 1994

Richard P. Honeycutt
MILES INC.
AGRICULTURE DIVISION
8400 Hawthorn Rd - Box 4913
Kansas City, MO 64120

OFFICE OF PREVENTION, PESTICIDES AND TOXIC SUBSTANCES

Subject:

Label Amendment Submission of 08/25/93 in Response to PR Notice 93-7

EPA Reg. No. 3125-325

SENCOR DF 75% DRY FLOWABLE HERBICIDE

Dear Registrant:

The labeling cited above and submitted in connection with registration under the Federal Insecticide, Fungicide, and Rodenticide Act (FIFRA), as amended, is accepted. A copy of your proposed labeling stamped "ACCEPTED WITH COMMENTS" is enclosed.

WHAT THIS ACCEPTANCE MEANS:

Based on your certification, the Agency has accepted the labeling changes that are necessary to comply with the Worker Protection Standard (WPS) labeling requirements of 40 CFR part 156, subpart K, described in PR Notices 93-7 and 93-11. Any other labeling changes submitted in connection with this amendment application but not directly related to compliance with the WPS have not been reviewed or accepted by the Agency. If you wish to make such changes, you must submit a separate amendment application proposing them. If your product is currently suspended, the acceptance of this labeling amendment does not affect the suspension in any way.

WHAT YOU NEED TO DO NEXT:

Send to EPA one (1) copy of the final printed labeling:

- BEFORE selling or distributing any product bearing the final printed labeling
 AND
- WITHIN one year from date of this acceptance.

Page 2

Submit the final printed labeling via the U.S. Postal Service to:

Document Processing Desk (FIN-LABEL)
Office of Pesticide Programs (7505C)
U.S. Environmental Protection Agency
401 M Street, SW
Washington, D.C. 20460-0001

Hand or courier deliveries of final printed labeling may be made to:

Document Processing Desk (FIN-LABEL)
Office of Pesticide Programs
Room 266A, Crystal Mall 2
1921 Jefferson Davis Highway
Arlington, VA 22202

Sincerely,

Jim Tompkins, Deputy Chief Registration Support Branch Registration Division (7505W)

Attachment

325-7948.BLD

U.S. LABEL

Base Pre-Reg. (7948)

Date of Draft: 08/05/93(H)

the Worker Protection Standard (WPS), EPA PR Notice 93-7. **SENCOR®**

REASON TO ISSUE: Labeling revisions required by

75% Dry Flowable Herbicide

FOR CONTROL OF CERTAIN GRASSES AND BROADLEAF WEEDS

ACTIVE INGREDIENT:

4-Amino-6-(1,1-dimethylethyl)-3-(methylthio)-1,2,4-triazin-5(4H)-one..... 75% INERT INGREDIENTS:

<u> 25%</u>

Contains 4 lb of 4-Amino-6-(1,1-dimethylethyl)-3-(methylthio)-1,2,4-triazin-5(4H)-one per gallon.

EPA Reg. No. 3125-325 EPA Est. 3125-MO-1

NET CONTENTS: POUNDS

STOP - READ THE LABEL BEFORE USE

KEEP OUT OF REACH OF CHILDREN

CAUTION

(See page four for additional precautions and statements of practical treatment)

AVISO

PRECAUCION AL USUARIO: Si usted no puede leur-o-entender-inglés, no use este producto hasta-que la otiquota le haya-side explicada ampliamente.

(TO THE USER: If you cannot roadunderstand English, do not use-this product until the label has been fully explained to you.)



BEST AVAILABLE COPY

ACCEPTED COMMENT

TABLE OF CONTENTS

ERSONAL PROTECTIVE EQUIPMENT	***************************************
IVIRONMENTAL HAZARDS	
RECTIONS FOR USE AND CONDITIONS OF SALE	***************************************
RICULTURAL USE REQUIREMENTS	
ENERAL INFORMATION	
MIXING	
CHEMIGATION	
Application with Herbicide Spray Equipment	
Application of SENCOR in Fluid Fertilizers	
Commercial Impregnation and Application of SENCOR on D	
SOYBEANS	
Weeds Controlled by SENCOR + SENCOR Tank-Mix Co	
SENCOR (Alone)-Preemergence	
Uses of SENCOR Herbicide in in Combination with Othe	
Sequential Application of Scepter following SENCOR	
SENCOR on Coarse (Light) Soils	
(OVERLAY APPLICATIONS)	
SENCOR and Treflan-Overlay	
SENCOR and Sonalan - Overlay	
SENCOR and Dual-Overlay	
SENCOR and Prowl-Overlay	
PPI TANK MIXES)	
Split-Shot Application of SENCOR with Dual, Lasso, Pro	
Extended Split-Shot Application of SENCOR with Dual of	r Lasso
SENCOR plus Treflan-Tank Mix	
SENCOR plus Sonalan - Tank Mix	
SENCOR plus Dual-Tank Mix	
SENCOR plus Prowl-Tank Mix	***************************************
SENCOR plus Lasso-Tank Mix	***************************************
SENCOR plus Cannon-Tank Mix	
SENCOR plus Command-Tank Mix	
SENCOR plus Commence-Tank Mix (Early Application) .	
SENCOR plus Commence-Tank Mix	
SENCOR plus Freedom-Tank Mix	
SENCOR plus Canopy and a Grass Herbicide-Tank Mix .	
SENCOR plus Command and a Grass Herbicide-Tank Mi	
SENCOR plus Scepter and a Grass Herbicide-Tank Mix .	
SENCOR plus Pursuit and a Grass Herbicide-Tank Mix	
SENCOR plus Pursuit Plus-Tank Mix	
(PREEMERGENCE TANK MIXES)	
SENCOR plus Dual-Tank Mix	
SENCOR plus Prowl-Tank Mix	
SENCOR plus Lasso-Tank Mix	
SENCOR plus Pursuit Plus-Tank Mix	
SENCOR plus Surfian-Tank Mix	
SENCOR plus Amiben-Tank Mix	
SENCOR plus linuron plus Dual or Lasso-Tank Mix	
SOYBEANS (Minimum Till of No-TIII)	
SENCOR plus Gramoxone-Tank Mix	
SENCOR plus Lasso and Gramoxone-Tank Mix	
SENCOR plus Surflan and Gramoxone-Tank Mix	
SENCOR plus 2,4-D Low Volatile Ester-Tank Mix	***************************************
Soyheans (Postemergence Directed Sorays)	

POTATOES	
SENCOR-Preemergence	
SENCOR-Postemergence	
Sprinkler Irrigation Application	
SENCOR plus Dual-Tank Mix	
SENCOR plus Prowl-Tank Mix	***************************************
ILFALFA and SAINFOIN	
Alfalfa and Sainfoin (all areas except California)	
Alfalfa and Sainfoin (California only)	
Alfalfa - Tank mix with Gramoxone (Colorado, Idaho, Montana, Nevada, Oregon, Uta	h, Washington,
Wyoming and certain California counties)	
Alfalfa - Post Dormant Application	
Alfalfa - Non-Dormant, Non-Winter Hardy Varieties (Arizona only)	•••••••
SPARAGUS	•••••••••
ARROTS	
TELD CORN (lowa, Kansas, Missouri, Nebraska and South Dakota only)	
GARBANZO BEANS (Chickpeas) - (Idaho, Oregon and Washington only)	••••••
LENTILS AND DRY FIELD PEAS	
(Idaho, Montana, Oregon and Washington)	
(North Dakota only)	
UGARCANE	
(Hawaii only)	
(Louisiana and Texas only)	
(Florida only)	
(FIGHER GRAY)	
OMATOES	***************************************
CEREALS	
Spring and Winter Barley/Winter Wheat	
Idaho, Montana, Nevada, Oregon, Utah, and Washington	**********************
Dryland (Non-krigated) Winter Wheat	
Kansas, Oklahoma, and Texas	
Arkansas, Georgia, Kentucky, Łouisiana, Mississippi Tennessee, and Missouri "Bootl	
IPAT PALLOMAN IPAT BATATION	
EAT/FALLOW/WHEAT ROTATION	
(Idaho, Oregon, Utah and Washington only)	***************************************
Barley and Wheat/Fallow/Barley and Wheat Rotation	
(Colorado, Kansas, Montana, Nebraska and Wyoming only)	***************************************
OP ROTATION RECOMMENDATIONS	
OP ROTATION RECOMMENDATIONS	

CAUTION

PRECAUTIONARY STATEMENTS HAZARDS TO HUMANS AND DOMESTIC ANIMALS

May be harmful if swallowed or inhaled. Avoid contact with eyes, skin or clothing. Avoid breathing spray mist. Wash theroughly with soop and warm water after handling. Wash contaminated clothing with soop and hot water before runse.

Particular Protective Equipments
Applicators and other henders must wear

Long-sleeyed shirt and long pants

Water-proof gloves

Shoes plus socks

Follow smanufacturer's instructions for cleaning/ maintaining PPE. If no such instructions for washables, use detergent and but water. Keep and wash PPE separately from other laundry. User Sefery Recommendations: User stiguid:

 Wash hands before eating "birrising, chewing gum, using tobacco or using the tollet.

Do not contaminate feed or food. Keep out of reach of children.

Obtain prompt medical aid if poisoning should occur.

To Physician: Treat the patient symptomatically.

Symptoms of Poisoning: The compound does not cause any definite symptoms that would be diagnostic. Poisoning is accompanied by breathing difficulties and sedation.

STATEMENTS OF PRACTICAL TREATMENT

If in eyes, immediately flush eyes with plenty of water for at least 15 minutes. For further treatment get medical attention.

If swallowed, vomiting should be induced. Administer water freely and induce vomiting by giving one dose (1/2 oz or 15 ml) of syrup of ipecac. If vomiting does not occur within 10 to 20 minutes, administer second dose.

If syrup of ipecac is not available, induce vomiting by sticking finger down throat. Repeat until vomit fluid is clear. Never give anything by mouth to an unconscious person. Professional medical assistance should be secured immediately.

If on skin, wash thoroughly with soap and warm water.

ENVIRONMENTAL HAZARDS

Do not use on other crops grown for food or forage. For terrestrial uses, do not apply directly to water, or to areas where surface water is present or to intertidal areas below the mean high water mark. Do not apply when weather conditions favor drift from areas treated. Do not contaminate water when disposing of equipment washwaters. Apply this product only as specified on this label.

Do not allow sprays to drift on to adjacent desirable plants.

Observe all cautions and limitations on labeling of all products used in mixtures.

GROUND WATER ADVISORY. Metribuzin is a chemical which can travel (seep or leach) through soil and can contaminate ground water which may be used as drinking water. Metribuzin has been found in ground water as a result of agricultural use. Users are advised not to apply metribuzin where the water table (ground water) is close to the surface, and where the soils are very permeable, i.e., well drained soils such as loamy sands. Your local agricultural agencies can provide further information on the type of soil in your area and the location of ground water.



RE-ENTRY STATEMENTS

Do not apply this product in such a manner as to directly or through drift expose workers or other-persons. The area being treated must be vessted by unprotected persons. Do not enter-treated areas without protective clothing until aprays have dried. Because certain states may require more restrictive re-entry intervals for various crops treated with this product, consult your State Department of Agriculture for further information.

Written er oral warnings must be given to workers who are expected to be in a treated area or in an area about to be treated with this product. Oral warnings chould include those statements found under the label heading "Presentionary Statements" and "Re entry Statements" included on this label. When oral warnings are given,

warnings shall be given in a language euctomerily understeed by workers. Oral warnings must be given if there is reason to believe that wristen warnings cannot be understeed by workers. Written warnings must include the following information: CAUTION, area treated with SENCOR DE herbicide on (date of application). Do not enter without appropriate protective elething until sprays have dried. If an akin, remove contaminated elething and wash akin immediately with soap and warm water. If eyes are contaminated, wach with flowing-water for at least 15 minutes. If swellowed, verniting should be induced. (See Procautionary Statements on label).

DIRECTIONS FOR USE

It is a violation of Federal law to use this product in a manner inconsistent with its labeling. Do not apply this product arise way that will contact workers or other personal seither directly or through dirtt. Only protected tanders may be in the area during application. For any requirements specific to your State or Tribe, consult the agency responsible for pesticide regulation.

AGRICULTURAL USE REQUIREMENTS

Use this product only in accordance with its labeling and with the Worker Protection Standard. 40 CFR part 170. This Standard contains requirements for the protection of agricultural workers on farms, forests, nurseries, and preenhouses, and handlers of agricultural pesticides. It contains requirements for training, decontamination, op://cation.and.emergency.assistance. It also contains specific instructions and exceptions pertaining to the statements on this label about personal protective equipments (PPE) and restricted-entry interval. The requirements in this box only apply to uses of this product that are opvered by the Worker Protection Standard.

Do not enter or allow worker, entry into treated areas during the restricted entry interval (REI) of 12 hours:

Exceptions, and the productable solidarected of solid nonconstant after Worker Projection Standard sunder fertilition constances allows workers to enter the treated area is there and be no correct with anything that has been treated. PPE required for early entry to treated areas that is permitted under the Worker Protection Standard and that involves contact with anything that has been treated; such as plants; soil, or water, is:

- Coveralls
- Waterproof gloves
- Shoes plus socks

iMPORTANT: Read these entire Directions and Conditions of Sale before using SENCOR DF 75% dry flowable herbicide.

CONDITIONS OF SALE: THE DIRECTIONS ON THIS LABEL WERE DETERMINED THROUGH RESEARCH TO BE THE DIRECTIONS FOR CORRECT USE OF THIS PRODUCT. THIS PRODUCT HAS BEEN TESTED FOR A RANGE OF WEATHER CONDITIONS SIMILAR TO THOSE WEATHER CONDITIONS THAT ARE ORDINARY AND CUSTOMARY IN THE GEOGRAPHIC AREA WHERE THE PRODUCT IS USED. INSUFFICIENT CONTROL OF PESTS AND/OR INJURY TO THE CROP TO WHICH THE PRODUCT IS APPLIED MAY RESULT FROM THE OCCURRENCE OF EXTRAORDINARY OR UNUSUAL WEATHER, OR FROM FAILURE TO FOLLOW LABEL DIRECTIONS. IN ADDITION, FAILURE TO FOLLOW LABEL DIRECTIONS MAY CAUSE INJURY TO OTHER CROPS. ANIMALS, MAN, OR THE ENVIRONMENT. OFFERS, AND THE BUYER ACCEPTS AND USES. THIS PRODUCT SUBJECT TO THE CONDITIONS THAT EXTRAORDINARY OR UNUSUAL WEATHER, OR FAILURE TO FOLLOW LABEL DIRECTIONS ARE BEYOND THE CONTROL OF MILES AND ARE, THEREFORE, THE RESPONSIBILITY OF THE BUYER.

BEST AVAILABLE COPY

GENERAL INFORMATION

MIXING

When using SENCOR DF, make sure the sprayer is completely clean, free of rust or corrosion which occurs from Winter storage. Examine strainers and screens to be sure the sprayer is clean from previously used pesticides.

Any tank mix containing SENCOR DF should be kept agitated and sprayed out immediately. Do not allow tank mixes to stand for prolonged periods of time.

The proper mixing procedure for SENCOR DF alone or in tank mix combinations with other herbicides is:

- 1. Fill the spray tank 1/4 to 1/3 full with clean water.
- 2. Add recommended rate of SENCOR DF while recirculating and with agitator running.
- 3. Follow the triple rinse procedure described under "STORAGE AND DISPOSAL" to insure that all product is removed from the container.
- 4. Mix thoroughly and add clean water to fill spray tank to desired level.
- 5. AJd the other herbicide to tank last and agitate thoroughly.
- 6. Continue agitation during application and until sprayer tank is empty.

SOIL TEXTURE: As used on this label, "Coarse soils" are loamy sand or sandy loam soils. "Medium soils" are loam, silt loam, silt, sandy clay, or sandy clay loam. "Fine soils" are silty clay, silty clay loam, clay, or clay loam. Silty clay loam soils are transitional soils and may be classified as medium textured soils in some regions of the U.S.

CHEMIGATION

SENCOR DF is recommended for application through sprinkler irrigation equipment to potatoes, soybeans, tomatoes, and asparagus as directed on this label. Refer to the crop sections of this label for recommended rates, weeds controlled or suppressed, restrictions, and special precautions.

Apply this product only through sprinkler (including center pivot, lateral move, or solid set) irrigation systems. Do not apply this product through any other type of irrigation system.

Crop injury, lack of effectiveness, or illegal pesticide residues in the crop can result from nonuniform distribution of treated water.

Calibration: (Center Pivot and Self-Propelled Lateral Move Systems): Sprinkler irrigation systems must be accurately calibrated for application of SENCOR DF. Greater accuracy in calibration (and distribution) will be achieved by injecting a larger volume of a more dilute mixture of product and water per hour. Follow the steps below to

calibrate center pivot and lateral move systems:

- Determine number of minutes required to make one complete revolution while applying 1/4 to 3/4 inch of water per acre.
- With the system at operating pressure determine the exact number of minutes required to inject one gallon of water.
- Divide the time required for one revolution (step 1) by the time required to inject one gallon (step 2). This gives total gallons of product-water mixture to be added to nurse tank.
- 4. Add required amount of water to nurse tank and start the agitation system. Then add sufficient SENCOR DF at the recommended rate (See RECOMMENDED BROADCAST APPLICATIONS) to the nurse tank.

EXAMPLE: If 20 hours (1200 minutes) were required for one revolution and if 2 minutes were required to inject one gallon, then a total of 600 gallons of product-water mixture are required (1200: 2 = 600); to treat 135 acres at 2/3 lb/acre, 90.5 lb of SENCOR DF are required.

If you have questions about calibration, you should contact State Extension Service Specialists, equipment manufacturers or other experts.

Do not connect an irrigation system (including greenhouse) systems) used for pesticide application to a public water system unless the pesticide label-prescribed safety devices for public water systems are in place.

A person knowledgeable of the chemigation system and responsible for its operation, or under the supervision of the responsible person, shall shut the system down and make necessary adjustments should the need arise.

The system must contain a functional check valve, vacuum relief valve, and low pressure drain appropriately located on the irrigation pipeline to prevent water source contamination from backflow.

The pesticide injection pipeline must contain a functional, automatic, quick-closing check valve to prevent the flow of fluid back toward the injection pump.

The pesticide injection pipeline must also contain a functional, normally closed, solenoid-operated valve located on the intake side of the injection pump and connected to the system interlock to prevent fluid from being withdrawn from the supply tank when the irrigation system is either automatically or manually shut down.

The system must contain functional interlocking controls to automatically shut off the pesticide injection pump when the water pump motor stops.

The irrigation line or water pump must include a functional pressure switch which will stop the water pump motor when the water pressure decreases to the point where pesticide distribution is adversely affected.

Systems must use a metering pump, such as a positive displacement injection pump (e.g., diaphragm pump) effectively designed and constructed of materials that are compatible with pesticides and capable of being fitted with a system interlock.

Do not apply when wind speed favors drift beyond the area intended for treatment.

Maintain continuous agitation in the injection nurse tanks during the herbicide application, sufficient to keep herbicide in suspension.

Apply specified dosage in 1/4 to 3/4 inch of water (1/4 to 1/2 inch of water on sandy soils) per acre as a continuous injection in center pivot and lateral move systems or in the last 15 to 30 minutes of set in permanent solid set sprinkler systems. Application of more than the quantity of irrigation water recommended on this label may result in decreased product performance by removing the chemical from the zone of effectiveness. Where sprinkler distribution patterns do not overlap sufficiently unacceptable weed control may result. Where sprinkler distribution patterns overlap excessively crop injury may result. Allow sufficient time for pesticide to be flushed through all lines and all nozzles before turning off irrigation water. To insure that lines are flushed and free of remaining pesticide, an indicator dye may be injected into the lines to mark the end of the application period.

Use a minimum of 1 part water to 1 part herbicide for injection. The use of a larger volume of water will insure greater accuracy and more uniform distribution.

APPLICATION OF SENCOR DF WITH HERBICIDE SPRAY EQUIPMENT

Use a standard low pressure (20 to 40 psi.) herbicide boom sprayer equipped with suitable nozzles and screens no finer than 50-mesh in nozzle and in-line strainers. Agitate thoroughly before and during application with bypass agitation.

GROUND APPLICATION: Apply the proper rate of SENCOR DF in a minimum of 10 to 40 gallons of spray mixture per acre broadcast.

Banded Application: Use proportionally less SENCOR DF per acre in a band versus a broadcast application. For band application use 1/4 to 1 gallon of spray mix per inch of band width regardless of row spacing.

EXAMPLES: (1) To treat a 15-inch band on rows 30 inches apart, use one-half of the broadcast rate of SENCOR. (2) To treat a 14-inch band on rows 42 inches apart, use one-third of the broadcast rate of SENCOR.

AERIAL APPLICATION: Where permitted, apply specified rate in a minimum of 2 to 10 gallons of spray mixture per

acre. Do not apply aerially when wind speed is greater than 10 mph.

NOTE: Do not apply aerially when SENCOR is tank mixed with Lasso.

For All Applications of SENCOR DF: Sprayer must be accurately calibrated before applying SENCOR DF. Check sprayer during application to be sure it is working properly and delivering a uniform spray pattern. As the volume of spray mixture decreases per acre, the importance of accurate calibration and uniform application increases. Avoid over application, misapplication, and boom and spray swath overlapping that will increase spray dosage. (Crop injury may occur as a result). Avoid spray skips and gaps which allow weeds to grow in untreated soil. Do not apply when weather conditions favor spray drift and/or when sensitive or cool season crops, such as cole crops, onions, peas, or strawberries are present in adjacent fields or in areas where wheat is growing in coarse textured soils.

SPRAYER CLEANUP: Spray equipment must be thoroughly cleaned to remove remaining traces of herbicide that might injure other crops to be sprayed. Drain any remaining spray solution of SENCOR from the spray tank and dispose of according to label disposal instructions. Rinse the spray tank and refill with water, adding a heavy-duty detergent at the rate of one cup per 20 gallons of water. Recycle this mixture through the equipment for 5 minutes and spray out. Repeat this procedure twice. Fill the spray tank with clean water, recycle for 5 minutes, and spray out. Clean pump and nozzle screens thoroughly. Wash away any spray mixture from the outside of spray tank, nozzles or spray rig. All rinse water must be disposed of in compliance with local, state, and Federal guidelines.

APPLICATION OF SENCOR DF IN FLUID FERTILIZERS

SENCOR DF may be applied in fluid fertilizer solutions to alfalfa and soybeans by following the appropriate mixing procedures and compatibility check. When using tank mix combinations, be sure all components are compatible.

Compatibility checks of SENCOR and tank mix combinations which include SENCOR should be made for each batch of fluid fertilizer because of the variability of these fertilizers.

Compatibility Check:

- Pre-mix 2 teaspoonsful of SENCOR DF with 8 teaspoonsful of water (1:4 ratio) in a quart jar by adding the water first and followed with SENCOR. Mix thoroughly. If a second herbicide is to be used, double the amount of water (1:8 ratio) and add the second herbicide after mixing SENCOR first.
- Then pour 1 pint of fluid fertilizer into the quart jar and shake well.
- 3. Allow to stand for 5 minutes.

THIS COMPATIBILITY CHECK SHOULD ONLY BE USED WHEN MIXING WITH FLUID FERTILIZERS.

Interpretation of Results: If the solution in the jar appears to be uniform, without signs of agglomeration, or without a separation of an oily film on top of the fertilizer, the mixture may be used. If not, repeat the compatibility check using twice the amount of water or add a compatibility agent to the water. If separation occurs, but the mixture can be resuspended by shaking, then application is possible with good agitation in the spray tank.

Tank Mixing Guidelines:

- Add the required amount of water and compatibility agent (if required) to the tank. Start agitation system while adding SENCOR DF and follow by adding the fluid fertilizer and agitate.
- If a second herbicide is to be used, follow as above in 1, but use twice the amount of water. Start agitation and add SENCOR and follow by adding the second herbicide, and then continue filling the tank with fluid fertilizer.
- 3. Maintain continuous agitation to assure uniform spray mixture until the tank is emptied.

COMMERCIAL IMPREGNATION AND APPLICATION OF SENCOR DF ON DRY BULK FERTILIZER

Dry bulk fertilizer may be impregnated or coated with SENCOR DF for application to established alfalfa and to soybeans. All recommendations, cautions, and special precautions on this label must be followed along with state regulations relating to dry bulk fertilizer blending, impregnating and labeling.

Impregnation: To impregnate, use a system consisting of a belt, conveyor, or closed drum which is used for dry bulk fertilizer blending. Any commonly used fertilizer can be impregnated with SENCOR except ammonium nitrate, or fertilizers containing ammonium nitrate, potassium nitrate, or sodium nitrate. Do not use on powder limestone.

Apply using a minimum of 200 lb dry bulk fertilizer per

acre and up to a maximum of 450 lb per acre. To impregnate or coat dry bulk fertilizer, mix SENCOR DF with sufficient water to form a sprayable slurry. The delivery nozzles must be directed to deliver a fine spray toward the fertilizer for thorough coverage while avoiding spray contact with mixing equipment. Uniform impregnation of SENCOR to dry bulk fertilizer will vary and if the absorptivity is not adequate, an adsorptive powder may be added to produce a dry, free-flowing mixture. Micro-Cel E (Johns-Manville Product Corporation) is the recommended absorbent powder. When another herbicide is used with SENCOR, mix and impregnate immediately.

Apply immediately after impregnation unless experience has shown that impregnated fertilizer can be stored without becoming lumpy and difficult to spread.

Rates: Select the recommended rate of SENCOR DF per

Rates: Select the recommended rate of SENCOR DF per acre from the appropriate section of this label and refer to the formula below to determine the amount of SENCOR which is to be impregnated on a ton of dry bulk fertilizer based on the amount of fertilizer which will be distributed on one acre.

APPLICATION: Uniform application is essential for satisfactory weed control. Accurate calibration of fertilizer application equipment is essential for uniform distribution to the soil surface. The recommended method of application is to apply 1/2 the recommended rate and overlap 50 percent or to double apply by splitting the middles to obtain the best distribution pattern.

If fertilizer materials are excessively dusty, use diesel oil or other suitable additive to reduce dust prior to impregnation as dusty fertilizer will result in poor distribution during application. Crop injury and/or poor weed control may occur where the impregnated fertilizer is not uniformly applied.

INCORPORATION AND COMBINATION USES: When SENCOR DF is to be used in combination with another herbicide, follow directions on this label for combinations, rates, crops, incorporation, and special precautions.

SOIDENNO LEXCEL I OVER AUTINI

SENCOR herbicide tank mix combinations are recommended for preplant incorporated applications, preemergence surface applications, Split-Shot application and Extended Split-Shot application. SENCOR DF is also recommended as an overlay application following a preplant incorporated application of a recommended grass herbicide and alone as a preemergence surface application. All these applications can be applied with ground equipment, and some can be applied with aerial spray equipment. In addition, SENCOR DF can be applied as a post emergence directed spray to soybeans in certain states.

SPECIAL PRECAUTIONS (Soybeans): Injury to soybeans may occur when SENCOR DF is used under the following conditions:

- When soils have a calcareous surface area or a pH of 7.5 or higher.
- 2. Due to the sensitivity of certain soybean varieties, SENCOR is not recommended for use on Altona, AP 55, AP 71, Asgrow 6520, Burlison, Coker 102, Coker 156, Dassel, GL 3202, Govan, Maple Amber, NB 3665, NKS 1884, Paloma 350, Portage, Regal, Semmes, Terra-Vig 605, Terra-Vig 606, Tracy, Vansoy, and Vinton 81. Consult your Miles Representative or your seed supplier for information on the tolerance of newly released soybean varieties, prior to use of SENCOR.
- 3. When applied in conjunction with soil-applied organic phosphate pesticides.
- 4. Over application or boom overlapping may result in stand loss and soil residues.
- Uneven application or improper incorporation can decrease the level of weed control and/or increase the level of injury.
- 6. When applied to any soil with less than 1/2% organic matter.
- 7. Soil incorporation deeper than recommended.
- 8. When sprayers are not calibrated accurately.
- When heavy rains occur soon after application, especially in poorly drained areas where water may stand for several days.
- 10. When soybeans are planted less than 1½ inches deep, particularly in preemergence application.

Activation: A minimum amount of soil moisture is required to activate SENCOR. In areas of low rainfall, preemergence applications to dry soil should be followed with light irrigation of 1/4 acre inch of water. Do not apply heavy irrigation immediately after application. As with many surface-applied herbicides, weed control and crop tolerance may vary with rainfall and/or soil texture.

Grazing and Feeding Treated Vines: Treated vines may be grazed or fed to livestock 40 days after application when SENCOR is applied alone or with Treflan[®], Dual[®], Prowl[®], Lasso[®], Amiben[®], Gramoxone, Lasso plus Gramoxone.

Do not use treated vines for feed or forage when SENCOR is applied with Surflan[®], Surflan plus Gramoxone, Sonalan[®], linuron plus Lasso, linuron plus Dual.

Rate Ranges: Where a rate range is shown, use a lower rate on soils that are coarse-textured or low in organic matter. Use a higher rate on soils that are relatively fine-textured or high in organic matter.

Replanting: If replanting is necessary in fields treated with SENCOR DF as directed on this label, the field may be replanted to soybeans. When replanting a minimum of tillage is recommended. Do not apply a second treatment as injury to soybeans may occur.

MONTH YOU

WEEDS CONTROLLED BY SENCOR AND SENCOR HERBICIDE TANK-MIX COMBINATIONS

C = Control S = Suppression or Erratic Control

O = No Information (Control may range from poor to excellent)

11 = SENCOR + Surflan & Gramoxone

1 = SENCOR Alone 6 = SENCOR plus Lasso 2 = SENCOR Split-Shot 7 = SENCOR plus Surflan 3 = SENCOR plus Treflan 8 = SENCOR plus Amiben

12 = Extended Split-Shot 13 = SENCOR plus Sonalan

4 = SENCOR plus Dual 9 = SENCOR plus Gramoxone
5 = SENCOR plus Dual 10 = SENCOR plus Gramoxone

14 = SENCOR plus linuron

5 = SENCOR plus Prowl 10 = SENCOR plus Lasso & Gramoxone

plus (Lasso or Dual)

P = Poor or No Control

							_							
ANNUAL BROADLE/ WEEDS	AF 1	2	3	4	5	6	7	8	9	10	11	12	13	14
Black Nightshade			<u> </u>											
(Solanum nigrum)	P	P	P	C	P	C	S	S	P	C	P	С	P	S
Bristly Starbur				-										
(Acanthospermum hispidum)	С	С	С	С	С	С	С	С	С	С	С	С	С	С
Buffalobur									-					
(Solanum rostratum)	С	С	P	P	P	P	P	P	P	P	P	С	P	0
Carpetweed											· · ·	·		
(Mollugo verticillata)	C	С	С	С	С	С	С	С	С	С	С	С	С	С
Cocklebur							-				_			_
(Xanthium pensylvanicum)	S	C	S	S	S	S	S	S	С	С	С	С	S	S
Copperleaf,														
Hophornbeam (Acalypha ostryaefolia)	С	С	С	C	С	С	С	С	С	С	С	С	С	С
Florida Beggarweed														
(Desinodium tortuosum)	С	С	С	С	С	С	С	С	С	С	С	С	С	С
Florida Pusley				·										
(Richardia scabra)	С	С	С	С	С	С	С	С	С	С	С	С	С	С
Galinsoga				_			•					-		
(Galinsoga spp.)	С	C	С	С	C	C	C	С	С	С	С	С	С	С
Horseweed Marestail														
(Conyza canadensis)	0	0	0	0	0	0	0	0	С	С	С	С	0	0



WEED'S CONTROLLED BY SENCOR AND SENCOR HERBICIDE TANK-MIX COMBINATIONS (Continued)

C = Control S = Suppression or Erratic Control P = Poor or No Control 0 = No Information (Control may range from poor to excellent)

1 = SENCOR Alone 6 = SENCOR plus Lasso 11 = SENCOP + Surflan & Gramoxone

2 = SENCOR Split-Shot 7 = SENCOR plus Surflan 12 = Extended Split-Shot 3 = SENCOR plus Treflan 8 = SENCOR plus Amiben 13 = SENCOR plus Sonalan 4 = SENCOR plus Dual 9 = SENCOR plus Gramoxone 14 = SENCOR plus linuron

5 = SENCOR plus Prowi 10 = SENCOR plus Lasso & Gramoxone plus (Lasso or Dual)

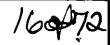
		-												
annual Broadle Weeds	AF 1	2	3	4	5	6	7	8	9	10	11	12	13	14
Jimsonweed (Datura stramonium)	С	С	С	С	С	С	С	s	С	С	С	С	С	s
Knotweed (<i>Polygonum</i> spp.)	С	С	С	C	С	С	С	С	С	С	С	С	С	С
Kochia (<i>Kochia scoparia</i>)	С	С	С	С	С	С	С	С	С	С	С	С	С	С
Lambsquarters (Chenopodium spp.)	С	С	С	С	С	С	С	С	С	С	С	С	С	С
Morningglory, Ivyleaf (<i>lpomoea</i> hederacea)	Р	P	s	Р	Р	Р	P	Р	Р	Р	P	P	P	P
Morningglory, Pitted (Ipomoea Iacunosa)	P	P	S	P	Р	Р	Р	Р	P	P	Р	P	P	P
Morningglory, Smallflower (Jacquemontia tsmnifolia)	P	Р	С	Р	P	Р	P	Р	Р	Р	P	Р	P	P
Morningglory, Tall (Ipomoea purpurea)	Р	P	S	P	P	Р	S	P	Р	Р	Р	Р	P	P

WEEDS CONTROLLED BY SENCOR AND SENCOR.HERBICIDE TANK-MIX COMBINATIONS (Continued)

C = Control O = No Information	on					atic Co m poor	ntrol to exce		P = Poor or No Control 11 = SENCOR + Surflan & Gramox						
1 = SENCOR Alone 2 = SENCOR Split- 3 = SENCOR plus 1 4 = SENCOR plus 6 5 = SENCOR plus 6	Shot Freflan Dual	1	7 = 8 = 9 =	SENCO SENCO	R plus R plus	Surflan Amiber Gramos	1	noxone		12 = E 13 = S 14 = S	xtender ENCOR	d Split- I plus S I plus li	Shot ionalan nuron		ne
ANNUAL BROADLE	AF 1	2	3	4	5	6	7	8	9	10	11	12	13	14	
Pigweeds (Amaranthus spp.)	c	c	c	c	c	c	c	С	c	С	С.		С	c	
Prickly Sida/ Teaweed (Sida spinosa)	С	С	С	С	С	С	С	С	С	С	С	С	С	С	
Pursiane (Portulaca oleracea)	С	C	С	С	С	С	С	С	С	С	С	С	С	С	
Ragweed, Common (Ambrosia artemisiifolia)	С	С	С	С	С	С	С	С	С	С	С	С	С	С	
Redweed (Melochia corchorifolia)	С	С	С	С	С	С	С	С	С	С	С	С	С	С	
Russian Thistle (Salsola kali)	С	С	С	С	С	С	С	С	С	С	С	С	С	С	. دمير
Sesbania (Sesbania spp.)	С	С	С	С	С	C.	С	С	С	С	С	С	С	С	7
Shepherdspurse (Capsella bursa-pastoris)	С	С	С	С	С	С	С	С	С	С	С	С	С	С	
Sicklepod (Cassia obtusifolia)	С	С	S	С	s	С	s	С	С	С	s	С	S	S	
Smartweeds (Polygonum spp.)	С	С	С	С	С	С	С	С	С	С	С	С	С	S	

* WEEDS*CONTROLLED BY SENCOR AND SENCOR HERBICIDE TANK-MIX COMBINATIONS (Continued)

C = Control			Suppre					•	Poor o	r No Ca	ntrol			
0 = No Informatio	ก	(Co	ntrol ma	y rangi	from	poor to	excelle	int)						
1 = SENCOR Alon	16		6 =	SENCO	R plus	Lasso				11 = S	ENCOF	ł + Su	rflan &	Gramoxone
2 = SENCOR Split	-Shot		7 =	SENCO	R plus	Surflan				12 = E	xtende	d Split-	Shot	
3 = SENCOR plus	Treflan	;	8 =	SENCO	R plus	Amiber	1			13 = S	ENCOP	i plus S	ionalan	
4 = SENCOR plus	Dual		9 =	SENCO	R plus	Gramos	cone			14 = 5	ENCOF	t plus li	nuron	
5 = SENCOR plus	Prowl		10 =	SENCO	OR plus	Lasso	& Gran	noxone		plus	(Lasso	or Dua	1)	
ANNUAL BROADLI	EAF													
WEEDS		2	3	_4_	5	6	7	8	9	10	<u> 11</u>	12	13	14
Spotted Spurge	_	_	_		_	_	_	_	_	_	_	_	_	
(Euphorbia maculata)	С	С	P	С	P	С	S	P	С	С	С	С	P	0
Spurred Anoda					-			_						
(Anoda cristata)	С	C	С	C	С	С	С	С	С	C	С	C	С	0
Sunflower				*.							-			
(Helianthus spp.)	C	C	S	S	S	S	S	S	S	S	S	C	S	P
Velvetleaf	-					•••								
(Abutilon	C	C	С	С	С	С	С	С	C	С	С	С	С	С
theophrasti)														
Venice Mallow						•				•				
(Hibiscus trionum)	С	С	С	С	C	С	С	С	С	С	С	С	С	С
Wild Mustards	-						· · · · · ·				•			
(Brassica spp.)	C	С	С	С	С	С	С	С	С	C	C	C	С	C



WEEDS CONTROLLED BY SENCOR AND SENCOR HERBICIDE TANK-MIX COMBINATIONS (Continued)

C = Control O = No Information		Suppre					-	Poor o	r No Co	ontrol				(
1 = SENCOR Alone 2 = SENCOR Split-Shot 3 = SENCOR plus Treflan 4 = SENCOR plus Dual 5 = SENCOR plus Prowl		7 = 8 = 9 =	SENCO SENCO	OR plus OR plus OR plus OR plus OR plus	Surflan Amiber Gramos	n kone	noxone		12 = 1 13 = 3 14 = 3	SENCOR Extended SENCOR SENCOR (Lasso	d Split- I plus S I plus li	Shot ionalan nuron		cone
ANNUAL GRASSES	1	2	3	4	5	6	7	8	9	10	11	12	13	14
Barnyardgrass (Echinochioa crus-galii)	S	С	С	С	С	С	С	С	С	С	С	С	С	С
Bluegrass (Poa annua)	С	С	С	С	c	С	0	С	С	С	С	С	С	С
Broadleaf Signalgrass (Brachiaria platyphylla)	С	С	С	С	С	С	С	С	С	С	С	С	С	0
Browntop Millet (Panicum ramosum)	С	c	c	Р	С	s	c	— <u> </u>	c	P	c	С	0	0
Crabgrass (Digitaria spp.)	С	С	С	С	С	С	С	С	c	С	С	С	С	С
Crowfootgrass (Dactyloctenium aegyptium)	С	С	С	С	С	С	С	С	С	С	С	С	0	0
Cupgrass (Eriochioa gracilis)	Р	С	Р	P	P	P	Р	P	Р	Р	P	С	o	° (.
Foxtails (Setaria spp.)	s	С	С	С	С	С	С	С	С	С	С	С	С	С
Goosegrass (Eleusine indica)	С	С	С	С	С	С	С	С	С	С	С	С	С	С
Johnsongrass, Seedling (Sorghum halepense)	С	С	С	С	С	С	С	Р	С	С	С	С	С	0

WEEDS CONTROLLED BY SENCOR AND SENCOR HERBICIDE TANK-MIX COMBINATIONS (Continued)

C = Control S = Suppression or Erratic Control P = Poor or No Control O = No Information (Control may range from poor to excellent)

1 = SENCOR Alone 6 = SENCOR plus Lasso 2 = SENCOR Split-Shot 7 = SENCOR plus Surflan 3 = SENCOR plus Treflan 8 = SENCOR plus Amiben

4 = SENCOR plus Dual 9 = SENCOR plus Gramoxone

5 = SENCOR plus Prowl 10 = SENCOR plus Lasso & Gramoxone

11 = SENCOR + Surflan & Gramoxone

12 = Extended Split-Shot

13 = SENCOR plus Sonalan 14 = SENCOR plus linuron

plus (Lasso or Dual)

ANNUAL GRASSES	1	2	3	4	5	6	7	8	9	10	11	12	13	14
Junglerice (Echinochlos colonum)	С	С	С	С	С	С	0	С	С	С	С	С	С	0
Nutsedge, Yellow (Cyperus esculentus)	Р	Р	Р	С	P	С	P	Р	Р	С	P	С	Р	0
Panicum, Fall (<i>Panicum</i> dichotomiflorum)	P	С	С	С	С	С	С	Р	Р	С	Р	С	С	С
Panicum, Texas (<i>Panicum texanum</i>)	P	С	С	Р		s	С	Р	P	s	Р	s	С	0
Red Rice (Oryza sativa)	P	С	С	С	Р	С	0	P	Р	С	Р	С	0	0
Sandbur (Cenchrus spp.)	Р	С	С	Р	С	s	0	Р	Р	С	Р	s	0	0
Shattercane (Sorghum bicolor)	P	С	С	Р	Р	Р	Р	Р	P	P	P	P	С	0
Sorghum, Volunteer (<i>Sorghum</i> spp)	P		c	Р	Р	Р	P		P	P	P	P	0	P
Sprangletop (Leptochios spp.)	P	C	С	P	 Р	<u> </u>	0	P	P	P	P	P	0	P
Stinkgrass (<i>Eragrostis</i> spp.)	P		С	Р		Р	0	P	P	P	P	Р	0	P
Wheat, Volunteer (Triticum spp.)	Р	P	Р	Р	P	Р	s	P	Р	С	С	P	0	P
Witchgrass (Panicum capillare)	Р	С	С	С	С	С	0	Р	P	С	С	С	С	0

SENCOR ALONE

SENCOR DF (Alone) Preemergence Application: The following rates of SENCOR DF may be applied preemergence to soybeans through center pivot or lateral move sprinkler irrigation systems that apply water in a uniform manner. Refer to "Chemigation" section of this label for directions.

SENCOR DF can be applied broadcast or banded. This application may be made during planting or as a separate operation after planting but before crop emergence. See the "GENERAL INFORMATION" section in the front of this label.

Do not apply to sand soils, or to sandy loam or loamy sand soils containing less than 2% organic matter. Do not incorporate into soil or apply more than once per season.

Lb of SENCOR DF Per Acre									
SOIL TEXTURE	ORGANIC MATTER								
	Less than 2%	2 to 4%	Over 4%						
COARSE SOILS (Sandy loam, loamy sand)	DO NOT USE ³	1/2	2/3						
MEDIUM SOILS ¹ (Loam, silt loam, silt, sandy clay, sandy clay loam)	1/2 to 2/3	2/3 to 5/6	5/6 to 1						
FINE SOILS ¹ (Silty clay, silty clay loam ² clay, clay loam)	2/3 to 5/6	5/6 to 1	1 to 1-1/6						
Mississippi Delta Only	1	1 1/6	1 1/3						

¹ For control of lambsquarters, redroot pigweed and wild mustard, and for suppression of green, yellow and giant foxtails on alkaline (calcareous) soils in Nebraska, Minnesota, South Dakota and North Dakota only, apply SENCOR DF at rates (1/3 lb/acre on medium soils and 1/3 to 1/2 lb/acre on fine soils regardless of soil organic matter percentage (use 1/2 lb only where soil pH is less than 7.5 and weed pressure is heavy). The 1/3 lb/acre rate of SENCOR DF alone can be applied regardless of soil pH. For control of other weeds listed on this label use SENCOR DF at full rates recommended in the table above, but note that crop injury may occur on soils having a calcareous surface area or a pH of 7.5 or higher.

² Silty clay loam soils are transitional soils and may be classified as medium textured soils in some regions of the U.S.

³ Refer to the appropriate section of this label for use of SENCOR DF on soyueans in coarse soils with 0.5% or more organic matter in certain states.

USES OF SENCOR HERBICIDE.IN COMBINATIONS WITH OTHER HERBICIDES SEQUENTIAL APPLICATION OF SCEPTER FOLLOWING SENCOR DF

If needed, application of SENCOR alone or in a registered tank mix according to directions on this label, may be followed by an early postemergence application of Scepter herbicide (1.5 lb/gal liquid or 70 OG) for control of cocklebur. Apply 1/6 to 1/3 pint of Scepter (0.7 to 1.4 ounces of Scepter 70 DG) in a minimum of 20 gallons of water per acre. Use 1/6 pint of Scepter (0.7 ounce of Scepter 70 DG) if cockleburs are less than 3 inches tall or have fewer than 3 leaves and are actively growing. For cockleburs less than 6 inches tall and actively growing use 1/3 pint of Scepter (1.4) ounces of Scepter 70 DG) per acre. Do not use Scepter when soybeans or cockleburs have been subjected to stress conditions such as temperature or moisture extremes. Do not exceed a total of 2/3 pint of Scepter (2.8 ounces of Scepter 70 DG) per acre in one season. Wait at least 10 days after application of Scepter before cultivating.

When preparing the spray mixture with Scepter, add 2 pt of nonionic surfactant approved for use on growing crops and containing at least 80% active ingredient per 100 gallons of mixture. Apply crop oil concentrate (COC) at the rate specified on the COC label.

Use Scepter only in the states where it is registered as listed on the product label.

Apply Scepter at least 90 days before harvest of soybeans. Do not graze or feed soybean forage, hay, or straw to livestock.

Refer to the Scepter label for additional cautions and precautions, directions, limitations, and information on environmental hazards and planting of rotational crops.

SPLIT-SHOT APPLICATION

A preplant incorporated application of SENCOR DF tank mixed with either Treflan, Lasso, Dual, Prowl or Sonaian and followed by a preemergence surface application of SENCOR alone after planting but prior to soybean emergence, will control more broadleaf and grass weeds in soybeans than when either herbicide is used alone.

Refer to the Treflan, Lasso, Dual, Prowl or Sonalan labels, and to appropriate sections of this label for directions on soil preparation, herbicide application, incorporation techniques, herbicide rates, weed species controlled, and restrictions for using tank mix combinations of SENCOR. Carefully observe the "Special Precautions" section concerning the use of SENCOR in tank mix combinations on soybeans.

When a Split-Shot application of SENCOR DF with Prowl, Traflan, or Sonalan is used, the preplant incorporated tank mix may be applied up to 21 days prior to planting soybeans; with Dual or Lasso, the preplant incorporated tank mix may be applied up to 14 days prior to planting.

On medium and fine textured soils with greater than 2% organic matter, a rate range is recommended for the SENCOR DF preemergence overlay application. The higher rate should be used (a) in fields with a history of severe broadleaf weep pressure, (b) when the time between preplant incorporated tank mix and preemergence overlay applications approaches the maximum stated above, and/or (c) when the organic matter content of the soil is at the upper end of the indicated range.

For black nightshade control, refer to the appropriate sections of the Lasso, Dual, or Sonalan labels for specific instructions.

	SP	LIT-SI	OT APPLICATION			
Preplant	Incorporated Tank-Mix Applic	ation	- FOLLOWED BY -	Preemergence Ov	erlay Applicati	on
SOIL TEXTURE	Rate of Combination	Plus	Rate of SENCOR DF	Rate of S	SENCOR DF L)/Acre
•	Product/Acre	{	Lb/Acre	ORG	ANIC MATTE	R
				Less than 2%	2% to 4%	Over 4%
COARSE (Light) sand, loamy sand, sandy loam	Treflan 1 pt or Lasso 2 to 2 1/2 qt or Dual 1 1/4 to 1 1/2 pt or Prowl 1 1/2 pt or Sonalan 1-1/4 to 2 pt	plus	1/3-FOLLOWED BY	1/6	1/6	1/6 - 1/3
MEDIUM loam, silt loam, sandy clay loam, silt, sandy clay	Treflan 1 1/2 pt or Lasso 2 1/2 to 3 qt or Dual 1 1/2 pt or Prowl 1 1/2 pt or Sonalan 1-3/4 to 2-1/2 pt	plus	1/2-FOLLOWED BY or 1/3 ² -FOLLOWED BY	1/6	1/6-1/3 1/3-1/2	1/3-1/2 (1/2-2/3) ³
FINE (Heavy) silty clay loam*, clay loam, silty clay, clay	Treflan 2 pt or Lasso 2 1/2 to 3 qt or Dual 2 to 2 1/2 pt or Prowl 1 1/2 to 2 pt or	plus	2/3-FOLLOWED BY or 1/2²-FOLLOWED BY	1/6	1/6-1/3 1/3-1/2	1/3-1/2 ((1/2-2/3) ³

^{*}Silty clay loam soils are transitional soils and may be classified as medium textured soils in some regions of the U.S.

Sonalan 2-1/4 to 3 pt

¹On course textured soils, do not use on sand soils with less than 1% organic matter, or on loamy sand or sandy loam soils with less than 0.5% organic matter. However, on coarse textured soils with a calcareous surface area or a Ph of 7.5 or higher, do not use on sand soils with less than 2% organic matter, or on loamy sand or sandy loam soils with less than 1% organic matter.

²Use this lower rate of SENCOR DF in the preplant incorporated tank mix on soils having a calcareous surface area or a pH of 7.5 or higher, and in those situations where soils within a field vary extremely in texture or organic matter content.

^{*}Reduce this preemergence overlay rate of SENCOR DF by 1/6 lb/acre when using SPLIT-SHOT application on solls with over 4% organic matter and which have a calcareous surface area or a pH of 7.5 or higher.

EXTENDED SPLIT-SHOT APPLICATION (Includes No-TH, Reduced-TM, Ridge-TM, Strip-TM, Mulch-TM)

An early preplant (surface-applied or shallow incorporated) application of SENCOR tank mixed with either Dual or Lasso, followed by a preemergence surface application of SENCOR tank mixed with Dual or Lasso after planting but prior to soybean emergence, will control more broadleaf and grass weeds in soybeans than either herbicide used alone.

An Extended SPLIT-SHOT application will decrease the need for tillage and/or contact herbicides for the control of existing vegetation prior to planting, while providing residual control of weeds after planting.

When an Extended SPLIT-SHOT application of SENCOR DF with Dual or Lasso is used, the preplant tank mix combination may be applied 15 to 30 days prior to planting soybeans. Follow directions on the label accompanying the product for SPLIT-SHOT applications from 0 to 14 days before planting.

Where a rate range is recommended, the higher rates should be used (a) in fields with a history of severe

weed pressure, (b) when the time between early preplant tank mix and preemergence overlay applications approaches the maximum 30 days, (c) when the organic matter content of the soil is at the upper end of the indicated range, (d) when heavy crop residues are present on the soil surface, and/or (e) when the early preplant tank mix application is shallow incorporated (e.g. use 2 to 2-1/2 qt Lasso in the early preplant tank mix when surface applied and use 2-1/2 to 3 qt Lasso when the tank mix is to be lightly incorporated).

When weeds exceed 1 to 1-1/2 inches in height or diameter at application, use a contact herbicide, such as Round-Up® or Gramoxone.

Refer to the Dual or Lasso label, and to appropriate sections of this label for additional information on soil preparation, herbicide application, weeds controlled, precautions, restrictions, limitations and sprayer cleanup.

			EXTENDED	SPLIT-SHOT	APPLICATION				
-	Preplant Tank Mix Applied or Shallov			Followed By	Preen	nergence	Overlay Ap	plication	
SOIL TEXTURE	Rate of Combination	Plus	Rate of SENCOR		Rate of Combination	Plus	Rate of SE	NCOR DF	Lb/Acre
TEXTONE	Product/Acre		DF Lb/Acre		Product/Acre		ORGA	NIC MATT	ER
COARSE (Light)	Dual 1-1/3 pt or	plus	1/3-1/2	Dual or	2/3 pt	plus	1/2 to 2%	2 to 4%	Over 4%
Sand, loamy sand, sandy loam	Lasso 1-1/2 - 2 qt			Lasso	1 1/2 qt		1/6	1/6-1/3	1/3
MEDIUM Loam, silt loam, sandy clay loam, silt, sandy clay	Dual 1-3/4 pt or Lasso 2-3 qt	plus	²1/2 - 2/3	Dual or Lasso	3/4 pt 1 to 2 qt	plus	1/3	1/3-1/2	1/2- 2/3
FINE (Heavy) Sitty clay loam* clay loam, sitty clay, clay	Dual 2 pt or Lasso 2-3 qt	plus	² 2/3 - 5/6	Dual or Lasso	1 pt 1 to 2 qt	plus	1/3	1/3-1/2	1/2- 2/3

^{*}Silty clay loam soils are transitional soils and may be classified as medium textured soils in some regions of the U.S.

¹ On coarse textured soils, do not use on sand soil with less than 1% organic matter. However, on coarse textured soils with a calcareous surface area or a pH of 7.5 or higher, do not use on sand soils with less than 2% organic matter, or on loamy sand or sandy loam soils with less than 1% organic matter.

² Use the lower rate of SENCOR DF in the early preplant tank mix on soils having a calcareous surface area or a pH of 7.5 or higher, and in those rare situations where soils within a field vary extremely in texture or organic matter content.

SENCOR plus Sonalan

SENCOR plus Sonalan Overlay Application: SENCOR DF may be applied as a preemergence overlay application following a preplant incorporated application of Sonalan 3 EC. Consult the Sonalan label for specific directions on use, recommendations, restrictions and any additional weeds not specified on this label.

SENCOR plus Sonalan Tank Mix Application: Incorporate the tank mixture into the top 1 to 2 inches of soil within 21 days before planting according to label directions for Sonalan.

Apply SENCOR DF plus Sonalan preplant incorporated if furrow irrigation is used or when a period of dry weather after application is expected. If soybeans are planted on beds, apply and incorporate the tank mixture after bed formation.

Mixing: Refer to the "General Information" section in the front of this label.

Application: Sonalan should be uniformly applied and thoroughly mixed into the soil within 2 days after application. For specific application information, refer to the "General Information" section in the front of this tabel.

	BROADCAST RATES	
Soil Texture	SENCOR DF Lb/Acre	Sonalan 3EC Pt/Acre
COARSE ¹ (Sandy loam, loamy sand)	1/3	1 1/4 - 2
MEDIUM ³ (Loam, silt loam, silt, sandy clay, sandy clay loam)	1/2	1 3/4 - 2 1/2
FINE ³ Silty clay, silty clay loam ² , clay, clay loam	2/3	2 1/4 - 3

¹Do not use on coarse soils with less than 1% organic matter.

²Silty clay loam soils are transitional soils and may be classified as medium textured soils in some regions of the U.S.

^aFor control of lambsquarters, redroot pigweed, wild mustard, and green and yellow foxtails on alkaline (calcareous) soils in Minnesota, Nebraska, South Dakota, and North Dakota only, apply SENCOR DF at rates of 1/3 lb/acre on medium soils and 1/3 to 1/2 lb/acre on fine soils regardless of soil organic matter percentage (use 1/2 lb only where soil pH is less than 7.5 and weed pressure is heavy). The 1/3 lb rate of SENCOR DF in tank mix combination with Sonalan can be applied regardless of soil pH. For control of other weeds not listed on the label, use SENCOR DF at full rates recommended in the table above, but note that crop injury may occur on soils having a calcareous surface area or a pH of 7.5 or higher.

SPECIAL PRECAUTIONS (SENCOR plus Sonalan): For additional precautions, restrictions, limitations, incorporation, and sprayer clean-up information, refer to the appropriate sections of this label and the Sonalan label.

For black nightshade control, refer to the Sonalan label for specific rates and application instructions.

SENCOR plus TREFLAN

SENCOR and Treflan Overlay Application: SENCOR DF may be applied as a preemergence broadcast or band overlay application following a pre-plant incorporated treatment of Treflan. Consult the Treflan label for specific directions for use, recommendations, restrictions and any additional weeds not specified on this label.

SENCOR plus Treflen Tank Mix Application: A single application of a tank mix combination of SENCOR DF and Treflen EC will control more broadleaf and grass weeds in soybeans than when either herbicide is used alone.

Prepare the soil surface by deep plowing, offset disking or tandem disking prior to the application of the herbicide combination. The soil surface should be well prepared and free of clods and trash.

This SENCOR plus Treflan tank mix combination may be applied and incorporated into the soil up to 10 days before planting.

Mixing: Refer to the "General Information" section in the front of this label.

Application: For specific application information refer to the "General Information" section in the front of this label.

Apply SENCOR DF plus Treflan to the soil surface and incorporate in the same operation, if possible. Variable weed control may result from delayed incorporation if SENCOR plus Treflan are applied to a wet, warm soil surface or if the wind velocity is 10 miles per hour or higher. Use machinery that mixes SENCOR plus Treflan thoroughly with the soil. Incorporation may be delayed up to 24 hours after application. Shallow incorporation with implements set to cut less than 2 inches deep may result in erratic weed control. Do not use spike or spring-tooth harrows alone for incorporation.

BROADCAST RATES					
SOIL TEXTURE	SENCOR DF Lb Per Acre	Treflan EC Pt Per Acre			
COARSE ¹ (Sandy loam, loamy sand)	1/3	1			
MEDIUM (Loam, silt loam, silt, sandy clay, sandy clay loam)	1/2	1 1/2			
FINE (Silty clay, silty clay loam ² , clay, clay loam) ³	2/3	2			

¹Do not use on coarse soils with less than 1% organic matter.

³For control of lambsquarters, redroot pigweed, wild mustard, and green and yellow foxtails on alkaline (calcareous) soils in Minnesota, Nebraska, South Dakota, and North Dakota only, apply SENCOR DF at rates of 1/3 lb/acre on medium soils and 1/3 to 1/2 lb/acre on fine soils regardless of soil organic matter percentage (use 1/2 lb only where soil pH is less than 7.5 and weed pressure is heavy). The 1/3 lb rate of SENCOR DF in tank mix combination with Treflan can be applied regardless of soil pH. For control of other weeds listed on the label use SENCOR DF at full rates recommended in the table above, but note that crop injury may occur on soils having a calcareous surface area or a pH of 7.5 or higher.

Incorporation Equipment:

- Set PTO-driven equipment (tillers, cultivators, hoes) to cut 2 to 3 inches deep and space rotors to provide a clean sweep of the soil. PTO equipment should not be operated at a speed greater than 4 miles per hour.
- Set disk to cut 4 to 6 inches deep and operate twice in different directions at 4 to 6 miles per hour.
- Set mulch treader and other similar disk-type implements to cut 3 to 4 inches deep and operate twice in different directions at 5 to 8 miles per hour.

For Coarse and Medium Textured Soils Only:

4. Set rolling cultivator to cut 2 to 4 inches deep and operate twice at 6 to 8 miles per hour. Set bed conditioner (Do-All) to cut 2 to 4 inches deep and operate at 4 to 6 miles per hour.

²Silty clay loam soils are transitional soils and may be classified as medium textured soils in some regions of the U.S.

SENCOR PLUS TREFLAN (Continued)

SPECIAL PRECAUTIONS (SENCOR plus Treflan): Seedling disease, cold weather, excessive moisture, high salt concentration or drought may weaken soybean seedlings and increase possibility of damage from the tank mix. Do not plant soybeans deeper than 2 inches.

In the Central United States, do not plant sorghum or oats for 12 months where the tank mix has been applied unless 20 inches or more of irrigation and/or rainfall (total) was used to produce the crop. If less

than 20 inches total water was used to produce the crop during the year, do not plant either crop for 18 months after the tank mix application. Cool, wet weather conditions during the early stage of growth may increase the possibility of injury to sorghum.

For additional precautions, restrictions, limitations and sprayer clean-up information refer to the appropriate section of this label. Do not use this tank mix combination on soils containing charcoal in Arkansas, Louisiana and Mississippi.

SENCOR plus DUAL

SENCOR plus Dual Overlay Application: Apply a preplant incorporated treatment of Dual 8E as directed on that product label for use on soybeans. Follow with a preemergence treatment of SENCOR DF as directed on this label for use on soybeans.

SENCOR PLUS DUAL TANK MIX APPLICATIONS

Preplant Incorporated Application: Incorporate the tank mixture into the top 2 inches of soil within 14 days before planting using a disk, harrow, rolling cultivator, or similar implement.

Apply SENCOR DF plus Dual preplant incorporated if furrow irrigation is used or when a period of dry weather after application is expected. If soybeans are planted on beds, apply and incorporate the tank mixture after bed formation.

Preemergence Application: Dry weather following preemergence application of SENCOR plus DUAL tank mixture may reduce effectiveness. If weeds develop, cultivate uniformly with shallow tillage equipment such as a rotary hoe that will not damage soybeans.

Mixing Instructions: Refer to the "General Information" section in the front of this label.

For information on applying SENCOR in fluid or dry fertilizer refer to the "Application of SENCOR DF in Fluid Fertilizers" or "Commercial Impregnation and Application of SENCOR DF on Dry Bulk Fertilizer" under the "General Information" section in the front of this label.

BROADCAST RATES SENCOR Plus DUAL Tank Mix Preemergence Applications						
		ORGANK	C MATTER			
	0.5%	to 3%	Over 3%			
SOIL TEXTURE	SENCOR DF Lb/Acre	DUAL 8E Pt/Acre	SENCOR DF Lb/Acre	DUAL 8E Pt/Acre		
COARSE ¹ (Loamy sand, sandy loam)	1/3	1 1/4	1/2	1 1/2		
MEDIUM (Losm, silt losm, silt)	1/2	1 1/2	2/3	2		
FINE (Silty clay loam ² , sandy clay loam, silty clay, sandy clay, clay loam, clay)	2/3	2	2/3 to 5/6	∠ to 2 1/2		
MISSISSIPPI DELTA ONLY (Sity clay, clay)	1	2	1	2 to 2 1/2		

¹Do not use on sand soils. Do not apply SENCOR DF and Dual overlay or tank mix preemergence on loamy sand with less than 2% organic matter.

²Silty clay loam soils are transitional soils and may be classified as medium textured soils in some regions of the U.S.

BROADCAST RATES SENCOR Plus DUAL Tank Mix Preplant Incorporated Applications

	ORGANIC MATTER					
	0.5% to Le	ss Than 3%	3% or	Greater		
SOIL TEXTURE	SENCOR DF Lb/Acre	DUAL 8E Pt/Acre	SENCOR DF Lb/Acre	DUAL 8E Pt/Acre		
COARSE ¹ (Loamy sand, sandy loam)	1/3	1 1/4	1/3	1 1/2		
MEDIUM (Loam, silt loam, silt)	1/2	1 1/2	1/2	2		
FINE (Silty clay loam ² , sandy clay loam, silty clay, sandy clay, clay loam, clay)	2/3	2	2/3	2 to 2 1/2		
MISSISSIPPI DELTA ONLY: (Silty clay, clay)	2/3 to 5/6	2	2/3 to 5/6	2 to 2 1/2		

*Do not use on sand soils. Do not apply SENCOR DF plus Dual tank mix preplant incorporated on sand or loamy sand with less 2% organic matter or crop injury may occur.

²Silty clay loam soils are transitional soils and may be classified as medium textured soils in some regions of the U.S.

SPECIAL PRECAUTIONS (SENCOR and Dual): For additional precautions, restrictions, limitations, and

sprayer clean-up information refer to the appropriate sections of this label and the Dual label.

SENCOR Plus PROWL

SENCOR plus Prowl Overlay Application: Apply a preplant incorporated treatment of Prowl as directed on that product label for use on soybeans. Follow with a preemergence treatment of SENCOR as directed on this label for use on soybeans.

SENCOR plus Prowl Tank Mix Application

Preplant Incorporated Application: Prepare the soil by plowing or disking to mix previous crop residues into the soil to a depth of 4 to 6 inches.

For specific application information refer to the "General Information" section in the front of this label.

Incorporate the tank mixture into the top 1 or 2 inches of soil within 7 days after application according to label directions for Prowl. Mechanical incorporation is not required if a rain of one-quarter inch or more occurs within 7 days after application. Soybeans must be planted no later than 7 days after application of the tank mixture.

Preemergence Application: Except for minimum and notillage systems, the seed bed should be firm and free of trash and clods.

For specific application information refer to the "General Information" section in the front of this label. Do not apply Prowl preemergence north of Interstate 80.

This application must be made after planting and before crop emergence. Do not incorporate.

If cultivation is necessary because of soil crusting, soil compaction or weed germination before rain or irrigation, use shallow tilling equipment such as a rotary hoe that does not damage soybeans.

Mixing Instructions: Refer to the "General Information" section in the front of this label.

For information on applying SENCOR DF in fluid or dry fertilizer refer to the "Application Of SENCOR DF In Fluid Fertilizers" or "Commercial Impregnation And Application Of SENCOR DF On Dry Bulk Fertilizer" under the "General Information" section in the front of this label.

SOUTHERN STATES AND EASTERN COASTAL PLAINS For use only in Alabama, Arkansas, Florida, Georgia, Louisiana, Mississippi, North Carolina, Oklahoma, Southeastern Missouri "Bootheel" Region and Coastal Plains of Delaware", Maryland", New Jersey" and Virginia".

*SENCOR/Prowl is not recommended for use on soils with less than 2% organic matter in the coastal plain of New Jersey or the Delmarva Peninsula.

SENCOR PLUS PROWL (Continued)

BROADCAST RATES SENCOR Plus Prowl Tank Mix Applications				
SOIL TEXTURE	SENCOR DF Lb/Acre	Prowl Pt/Acre		
COARSE ¹ (Sandy loam, loamy sand)	1/3	1 1/2		
MEDIUM (Loam, silt loam, silt, sandy clay, sandy clay loam)	1/2	1 1/2		
FINE (Silty clay, silty clay loam ² , clay, clay loam)	2/3	1 1/2 to 2		

¹Do not use on sand soils. Do not use on loamy sand or sandy loam containing less than 1% organic matter.

2Silty clay loam soils are transitional soils and may be classified as medium textured soils in certain regions of the U.S.

Do not use on muck or peat soils.

NORTHEASTERN AND NORTH CENTRAL STATES
For use only in Illinois, Indiana, Iowa, Kansas, Kentucky,

Michigan, Minnesota, Nebraska, New York, North Dakota, Ohio, Pennsylvania, South Dakota, Wisconsin and Missouri (except the "Bootheel" Region).

		ROADCAST RATES Prowl Tank Mix Applic	ations	
L		ORGANIC	MATTER	
SOIL TEXTURE	1/2 to	3%	Over	3% (
	SENCOR DF Lb/Acre	Prowl Pt/Acre	SENCOR DF Lb/Acre	Prowl Pt/Acre
COARSE' (Sandy loam, loamy sand)	1/3	1	1/2	1 1/2
MEDIUM (Loam, silt loam, sandy clay, sandy clay loam)	1/2	1 1/2 to 2	1/2 to 2/3	1 1/2 to 2
FINE (Sity clay, silty clay loam ² , clay, clay loam)	1/2 to 2/3	1 1/2 to 2	2/3 to 5/6	2 to 2 1/2

¹Do not use on sand soils. Do not use on loamy sand or sandy loam containing less than 1% organic matter. Where a range of rates is shown for medium and fine soils, use the higher rate if heavy weed infestations are anticipated.

²Silty clay loam soils are transitional soils and may be classified as medium textured soils in certain areas of the U.S.

Do not use on muck or peat soils.

SPECIAL PRECAUTIONS (SENCOR plus Prowi): Soil incorporation deeper than recommended will reduce weed control and can result in crop injury.

For additional precautions, restrictions, limitations, and sprayer clean-up information, refer to the appropriate sections of this label and the Prowl label.

SENCOR Plus LASSO

SENCOR Plus Lasso Tank Mix Application:

PREEMERGENCE

SENCOR DF may be used in a tank mix combination with Lasso as a preemergence band or broadcast application to soybeans in accordance with the specified soil types and dosages recommended.

For specific information regarding spray equipment, dilution rates, mixing, directions for use, methods of application, limitations and restrictions refer to the appropriate section of this label.

Refer to the Lasso label for pertinent recommendations, directions for use, restrictions and any additional weeds not specified on this label.

RECOMMENDED APPLICATIONS SENCOR Plus Lasso Tank Mix Preemergence Application (Broadcast Rates)							
	1/2 to 39	1/2 to 3% Organic Matter			Greater than 3% Organic Matter		
SOIL TEXTURE	SENCOR DF Lb/Acre	Plus	Lasso Qt/Acre	SENCOR DF Lb/Acre	Plus	Lasso Qt/Acre	
COARSE ¹ (Sandy loam)	1/3	plus	1 1/2 to 2	1/2	plus	1 1/2 to 2	
MEDIUM ² (Loam, silt loam, silt, sandy clay, sandy clay loam)	1/2	plus	1 1/2 to 2	2/3	plus	1 1/2 to 2	
FINE ² (Silty clay, silty clay loam ³ , clay, clay loam)	2/3	plus	2	2/3 to 5/6	plus	2 to 2 1/2	
MISSISSIPPI DELTA ONLY (Silty clay to heavy clay)		SENC		e + Lasso Qt/ 2 to 2 1/2	Acre		

¹Do not use SENCOR plus Lasso on sand or loamy sand soils with less than 2% organic matter.

For control of lambsquarters, redroot pigweed, wild mustard, green and yellow foxtails on alkaline (calcareous) soils in Minnesota, Nebraska, South Dakota, and North Dakota only, apply SENCOR DF at rates of 1/3 lb/acre on medium soils and 1/3 to 1/2 lb/acre on fine soils regardless of soil organic matter percentage (use 1/2 lb only where soil pH is less than 7.5 and weed pressure is heavy). The 1/3 lb/acre rate of SENCOR DF in tank mix combination with Lasso can be applied regardless of soil pH. For control of other weeds use SENCOR DF at full rates recommended in the table above, but note that crop injury may occur on soils having a calcareous surface area or a pH of 7.5 or higher.

³Silty clay loam soils are transitional soils and may be classified as medium textured soils in some regions of the U.S.

Do not use on muck soils.

PREPLANT INCORPORATED: For specific application information refer to the "General Information" section in the front of this label.

Apply SENCOR DF plus Lasso preplant incorporated if furrow irrigation is used or when a period of dry weather after application is expected. If soybeans are planted on beds, apply and incorporate the tank mixture after bed formation. Apply within 7 days prior to planting and shailowly incorporate into the upper 1 to 2 inches of soil.

SENCOR PLUS LASSO (Continued)

SOIL TEXTURE	SENCOR DF Lb/Acre	Lasso Qt/Acre
COARSE ¹ (Loamy sand <i>[over 2% organic matter]</i> , sandy loam)	1/3	2 to 2 1/2
MEDIUM (Loam, silt loam, silt)	1/2	2 1/2 to 3
FINE (Silty clay loam ² , sandy clay loam, silty clay, sandy clay, clay loam, clay)	2/3	2 1/2 to 3
MISSISSIPPI DELTA ONLY (Silty clay, clay)	2/3 to 5/6	2 1/2 to 3

Do not use on muck soils.

SPECIAL PRECAUTIONS (SENCOR Plus Lasso): For additional precautions, restrictions, limitations and sprayer clean-up information, refer to the appropriate sections of this label and the Lasso label.

SENCOR Plus Cannon

SENCOR DF may be tank mixed with Cannon 3EC for preplant incorporated application to control certain weeds in soybeans. Refer to the "General Information" section of this label for information on mixing, application, restrictions, special precautions and weeds

controlled by SENCOR DF. See appropriate sections of the Cannon 3EC herbicide label for additional precautionary statements, directions for use, recommendations and additional weeds controlled.

RECOMMENDED APPLICATIONS SENCOR Plus Cannon Tank Mix Preplant Incorporated Application (Broadcast Rates)						
	1/2 to 35	1/2 to 3% Organic Matter Greater than 3% Organic Matt				ganic Matter
SOIL TEXTURE	SENCOR DF Lb/Acre	Plus	Cannon 3EC Qt/Acre	SENCOR DF Lb/Acre	Plus	Cannon 3EC Qt/Acre
COARSE ¹ (Sandy loam)	1/3	plus	3	1/2	plus	3
MEDIUM ² (Loam, silt loam, silt, sandy clay, sandy clay loam)	1/2	plus	3	2/3	plus	3
FINE ² (Silty clay, silty clay loam ³ , clay, clay loam)	2/3	plus	3	2/3 to 5/6	plus	3
MISSISSIPPI DELTA ONLY (Silty clay to heavy clay)	SENCOR DF Lb/Acre + Cannon 3EC Ot/Acre 1 1/3 + 3					

¹Do not use SENCOR plus Cannon on sand or loamy sand soils with less than 2% organic matter.

²For control of lambsquarters, redroot pigweed, wild mustard, green and yellow toxtails on alkaline (calcareous) soils in Minnesota, Nebraska, South Dakota, and North Dakota only, apply SENCOR DF at rates of 1/3 lb/acre on medium soils and 1/3 to 1/2 lb/acre on fine soils regardless of soil organic matter percentage (use 1/2 lb only where soil pH is less than 7.5 and weed pressure is heavy). The 1/3 lb/acre rate of SENCOR DF in tank mix combination with Cannon can be applied regardless of soil pH. For control of other weeds use SENCOR DF at full rates recommended in the table above, but note that crop injury may occur on soils having a calcareous surface area or a pH of 7.5 or higher.

³Silty clay loam soils are transitional soils and may be classified as medium textured soils in some regions of the U.S.

Do not use on muck soils.

Do not allow sprays to drift on to adjacent desirable plants.

SENCOR Plus Command®

SENCOR DF may be applied in combination with Command 4EC as a preplant or shallow incorporated application for the control of certain weeds in soybeans. Consult the Command label for specific directions on use, recommendations, restrictions and any additional weeds not specified on this label.

Mixing: Refer to the "General Information" section in the front of this label.

Application: SENCOR plus Command 4EC may only be applied with ground equipment as a preplant or shallow incorporated application. SENCOR plus Command should be immediately incorporated into the top 1-3 inches after application unless surface is dry. On dry soils, incorporate into the top 1-3 inches within 3 hours of tank mix application.

Do not apply this tank mix within 1000 feet of towns and subdivisions, commercial vegetable, fruit, nurseries or greenhouse operations.

A minimum of 15 gallons spray volume per acre is recommended with appropriate nozzle types and sizes to produce a coarse spray droplet. The use of an approved agricultural drift reducing additive is recommended for application volumes of 15-40 gallons

per acre. The use of an approved agricultural drift reducing additive is required at spray volumes of 10-15 gallons per acre.

NOTE: Off-site movement of Command spray drift or vapors can cause foliar whitening or yellowing of some vegetation. Prior to application of Command, read and strictly follow all precautions and application instructions as set forth in that label.

For additional information on application, refer to the "General Information" section in the front of this label and the Command label.

Weeds Controlled: Bristly Starbur, Carpetweed, Copperleaf, Florida Begganveed, Florida Pusley, Galinsoga, Jimsonweed, Knotweed, Lambsquarters, Pigweeds, Prickly Sida/Teaweed, Purslane, Common Ragweed, Redweed, Sesbania, Smartweeds, Spurred Anoda, Velvetleaf, Venice Mallow, Wild Mustards, Barnyardgrass*, Bluegrass, Broadleaf Signalgrass, Crabgrass*, Foxtails (Green, Giant, Yellow*, Robust Purple), Goosegrass, Johnsongrass (seedling)*, Fall Panicum*, Texas Panicum, and witchgrass.

*Use 2 pt/A Command 4EC on coarse and medium textured soils with high populations of these weeds.

RECOMMENDED APPLICATIONS SENCOR DF Plus COMMAND 4EC Tank Mix Preplant Incorporated Application (Broadcast Rates)

•	ORGANIC MATTER					
SOIL TEXTURE ¹	0.5	% to 3%	Over 3%			
	SENCOR DF (Lb/Acre)	COMMAND 4EC Pt/Acre	SENCOR DF (Lb/Acre)	COMMAND 4EC (Pt/Acre)		
COARSE ² (Sandy loam, loamy sand)	1/3	1 1/2 - 2	1/3	1 1/2 - 2		
MEDIUM (Loam, silt loam, silt, sandy clay, sandy clay loam)	1/3 - 1/2	1 1/2 - 2	1/3 - 1/2	1 1/2 - 2		
FINE (Silty clay, silty clay loam ³ , clay, clay loam)	1/3 - 1/2	1 1/2 - 2	1/2 - 2/3	1 1/2 - 2		

¹Crop injury may occur on soils having a calcareous surface area or a pH of 7.1 or higher.

²Do not use on coarse soils with less than 1% organic matter.

³Silty clay loam soils are transitional soils and may be classified as medium textured soils in some regions of the U.S.

SPECIAL PRECAUTIONS (SENCOR DF plus Command): Do not rotate to wheat, oats, barley, rye, alfalfa or seed corn in the fall of the year of application or in the spring of the following year as crop injury may occur.

Do not apply when weather conditions favor drift. Do not use treated vines for feed or forage.

Observe all cautions and limitations on labeling of all products used in mixtures.

Do not apply aerially or through irrigation equipment.

SENCOR Plus Commence®

SENCOR plus Commence Tank Mix Early Preplant Incorporated Application: SENCOR DF in a tank mix with Commence 5.25 EC may be applied broadcast preplant incorporated up to 30 days before planting soybeans for the control of certain broadleaf weeds and grasses. Refer to the Commence herbicide label for additional directions for use, weeds controlled, recommendations, restrictions and limitations not specified on this label.

Mixing: Refer to the "General Information" section on this label.

Application: For information on applying SENCOR DF, refer to the "General Information" section on this label.

	RECO	MMENDED APPLICATIONS			
SENCOR E	F Plus Commence 5.2	5 EC Tank Mix Early Propler	nt Incorporated Appli	cation*	
		Organic	Matter		
SOIL TEXTURE	1	0	ver 3%		
	SENCOR DF Lb/Acre	Commence 5.25 EC Pt/Acre	SENCOR DF Lb/Acre	Commence 5.25 EC Pt/Acre	
Coarse	1/2	1 1/3 to 2	1/2	1 1/3 to 2	
Medium	2/3	2 to 2-1/4	2/3	2 to 2 1/4	
Fine	2/3	2-2/3	1	2 2/3	

^{*} For use on soils with a pH of 7.5 or lower.

Restrictions and Limitations: Do not apply aerially or through irrigation equipment.

Do not apply when weather conditions favor drift. Do not allow sprays to drift on to adjacent desirable plants. Do not use treated vines for feed or forage.

Do not rotate to wheat, oats, barley, rye, alfalfa or seed corn in the fall of the year of application or in the spring of the following year as crop injury may occur. SENCOR plus Commence Tank Mix Preplant Incorporated: SENCOR DF may be tank mixed with Commence 5.25 EC for preplant incorporated application to control certain weeds in soybeans. Refer to the "General Information" section of this label for information on mixing, application, restrictions, special precautions and weeds controlled by SENCOR DF. See appropriate sections of the Commence 5.25 EC herbicide label for additional precautionary statements, directions for use, recommendations and additional weeds controlled.

Do not use on coarse soils with less than 1% organic matter.

32047,2

SCNCOR Due Commence Test Mir Presient Incompreted Application (Recoduret Rates)	RECOMMENDED APPLICATIONS
SERCON Files Committee Tank with Frephant incorporated Application (producast nates)	SENCOR Plus Commence Tank Mix Preplant Incorporated Application (Broadcast Rates)

	Organic Matter					
SOIL TEXTURE	1/2	2 to 3%	Over 3%			
	SENCOR DF (Lb/Acre)	Commence 5.25 EC (Pt/Acre)	SENCOR DF (Lb/Acre)	Commence 5.25 EC (Pt/Acre)		
Coarse ² (Sandy loam, loamy sand)	1/3	1 1/3 to 2	1/3	1 1/3 to 2		
Medium (Loam, silt loam, silt, sandy clay, sandy clay loam)	1/3 to 1/2	2 to 2 1/4	1/3 to 1/2	2 to 2 1/4		
Fine (Silty clay, silty clay loam ³ , clay, clay loam)	1/3 to 1/2	2 2/3	1/2 to 2/3	2 2/3		

¹ Crop injury may occur on soils having a calcareous surface area or a pH of 7.1 or higher.

SPECIAL PRECAUTIONS (SENCOR plus Commence): Do not rotate to wheat, oats, barley, rye, alfalfa or seed corn in the fall of the year of application or in the spring of the following year as crop injury may occur.

Do not apply when weather conditions favor drift. Do not use treated vines for feed or forage. Do not apply aerially or through irrigation equipment.

Do not allow sprays to drift on to adjacent desirable plants.

² Do not use on coarse soils with less than 1% organic matter.

³ Silty clay loam soils are transitional soils and may be classified as medium textured soils in some regions of the U.S.

SENCOR DF Plus Freedom®

SENCOR DF may be tank mixed with Freedom 3 EC for preplant incorporated application to control weeds in soybeans. Refer to the "General Information" section of this label for information on mixing, application, restrictions, special precautions and weeds controlled

by SENCOR DF. See appropriate sections of the Freedom 3 EC herbicide label for additional precautionary statements, directions for use, recommendations and additional weeds controlled.

RECOMMENDED APPLICATIONS SENCOR Plus Freedom Tank Mix Preplant Incorporated Application (Broadcast Rates)									
	Organic Matter								
SOIL TEXTURE		1/2 to	3%	Greater than 3%					
	SENCOR DF Lb/Acre	Plus	Freedom 3 EC Qt/Acre	SENCOR DF Lb/Acre	Plus	Freedom 3 EC Qt/Acre			
COARSE ¹ (Sandy loam)	1/3	Plus	2 3/4 to 3 1/2	1/2	Plus	3 to 3 1/2			
MEDIUM ² (Loam, silt loam, silt, sandy clay, sandy clay loam)	1/2	Pius	2 3/4 to 3 1/2	2/3	Plus	3 1/2 to 4			
FINE ² (Silty clay, silty clay loam ³ , clay, clay loam)	2/3	Plus	3 1/2 to 4	2/3 to 5/6	Plus	3 1/2 to 4 1/2			
MISSISSIPPI DELTA ONLY (Silty clay to heavy clay)	SENCOR DF Lb/Acre + Freedom 3 EC Qt/Acre 1 1/3 + 3 1/2 to 4 1/2								

¹ Do not use SENCOR plus Freedom on sand or loamy sand soils with less than 2% organic matter.

Do not use on muck soils.

Do not allow sprays to drift on to adjacent desirable plants.

² For control of lambsquarters, redroot pigweed, wild mustard, green and yellow foxtails on alkaline (calcareous) soils in Minnesota, Nebraska, South Dakota, and North Dakota only, apply SENCOR DF at rates of 1/3 lb/acre on medium soils and 1/3 to 1/2 lb/acre on fine soils regardless of soil organic matter percentage (use 1/2 lb only where soil pH is less than 7.5 and weed pressure is heavy). The 1/3 lb/acre rate of SENCOR DF in tank mix combination with Freedom can be applied regardless of soil pH. For control of other weeds use SENCOR DF at full rates recommended in the table above, but note that crop injury may occur on soils having a calcareous surface area or a pH of 7.5 or higher.

³ Silty clay loam soils are transitional soils and may be classified as medium textured soils in some regions of the U.S.

SENCOR plus Canopy® plus a Grass Herbicide

A tank mix combination of SENCOR DF plus Canopy 75 DF plus a registered and recommended grass herbicide (Dual, Lasso, Prowl, Sonalan or Treflan) is recommended for control of the following weeds in soybeans:

Weeds Controlled:

Annual Broadleaves

Annual Grasses Barnyardgrass Bluegrass Broadleaf signalgrass **Browntop Millet** Craborass Crowfootgrass **Foxtails** Goosegrass Johnsongrass (seedling) Junglerice Panicum, Fall

Sandbur

Sprangletop Stinkgrass

Panicum, Texas Pigweed Prickly Sida/Teaweed

Bristly Starbur Carpetweed Cocklebur Copperleaf, Hophornbeam Florida Beggarweed Florida Pusley Galinsoga **Jimsonweed** Knotweed Kochia Lambsquarters

Ragweed, Common Redweed Russian Thistle Sesbania Shepherdspurse Smartweed Spurred Anoda Velvetleaf Venice mallow Wild mustard

Purslane

Tank mix combinations which include Dual, Lasso or Prowl can be applied preemergence broadcast or preplant incorporated broadcast. When Sonalan or Treflan are used in the tank mix, apply preplant incorporated broadcast. Refer to the table below for recommended rates of each product to be used in tank mix combinations:

RECOMMENDED APPLICATIONS SENCOR DF Plus Canopy 75 DF Plus A Grass Herbicide (Broadcast Rates)								
SOIL TEXTURE	Treflan (Pt/Acre)	Duai (Pt/Acre)	Prowi (Pt/Acre)	Lasso (Qt/Acre)	Sonalan (Pt/Acre)	SENCOR DF (Lb/Acre)	Canopy DF (Oz/Acre/	
Coarse ²	1	1 1/4 - 1 1/2	1 1/2	2 - 2 1/2	1 1/4 - 2	1/3	3	
Medium	1 1/2	1 1/2 - 2	1 1/2 - 2	2 1/2 - 3	1 1/4 - 2 1/2	1/3 to 1/2³	3	
Fine	2	2 - 2 1/2	1 1/2 - 2 1/2	2 1/2 - 3	2 1/4 - 3	1/2 to 2/3³	3 to 4	

¹ Do not use on soils with a pH greater than 7.0.

Refer to the "General Information" section of this label for mixing and application directions.

IMPORTANT: If weeds escape in fields treated with these tank mix combinations, postemergence application of a registered and recommended herbicide will be needed for control.

SPECIAL PRECAUTIONS: For additional precautions, restrictions, limitations and sprayer clean-up information, refer to the appropriate sections of the labels for SENCOR DF and Canopy 75 DF.

Do not use treated vines or feed or forage.

² Refer to "Soil Texture" paragraph on this label for specific soil classification.

³ Use the lower rate of SENCOR DF in preplant incorporated tank-mix as in those situations where soils within a field vary extremely in texture or organic matter content.

SENCOR Plus Command Plus a Grass Herbicide

SENCOR DF may be applied with Command 4EC and a grass herbicide (Treflan, Lasso, Dual, Prowl or Sonalan) for the control of certain broadleaf weeds and grasses in soybeans. This combination will provide improved control of heavy infestations of velvetleaf, jimsonweed and common ragweed. SENCOR DF and Command 4EC plus a grass herbicide may be applied preplant incorporated broadcast. Consult the Command, Treflan, Lasso, Dual Prowl or Sonalan labels for specific directions for use, recommendations, restrictions and additional weeds controlled not specified on this label.

Mixing: Refer to the "General Information" section in the front of this label.

Application: For specific application information, refer to the "General Information" section in the front of this label.

Weeds Controlled:

Annual Grasses Annual Broadleaves **Bristly Starbur** Ragweed, Common Barnyardgrass Redweed Bluegrass Carpetweed Broadleaf signalgrass Copperleaf, Hophornbeam Russian Thistle Sesbania Browntop millet Florida Beggarweed Fiorida Pusley Shepherdspurse Craborass Crowfootgrass Galinsoga Sicklepod **Foxtails** Jimsonweed Smartweeds Knotweed Goosegrass Spotted spurge Kochia Johnsongrass (seedling) Spurred Anoda Lambsquarters Panicum, Fall Velvetleaf Witchgrass **Pigweeds** Venice mallow Prickly Sida/Teaweed Wild Mustard Purslane

SENCOR and Command plus Treflan, Lasso, Dual, Prowl or Sonalan will provide suppression (reduce the competition) of cocklebur and sunflower.

RECOMMENDED APPLICATIONS SENCOR DF Plus Command Plus A Grass Herbicide Broadcast Rates									
SOIL TEXTURE	Treflan (Pt/Acre)	Dual (Pt/Acre)	Prowl (Pt/Acre)	Lasso Qt/Acre	Sonalan (Pt/Acre)	SENCOR DF (Lb/Acre)	Command 4EC ³ (Pt/Acre)		
Coarse	1	1 1/4 - 1 1/2	1 1/2	2 - 2 1/2	1 1/4 - 2	1/3	1/2 to 3/4		
Medium	1 1/2	1 1/2 - 2	1 1/2 - 2	2 1/2 - 3	1 3/4 - 2 1/2	1/3 to 1/2²	1/2 to 3/4		
Fine	2	2 - 2 1/2	1 1/2 - 2 1/2	2 1/2 - 3	2 1/4 - 3	1/2 to 2/3²	1/2 to 3/4		

¹ Refer to "Soil Texture" paragraph on this label for specific soil classification. On coarse textured soils with a calcareous surface area or a pH of 7.5 or higher, do not use on loamy sand or sandy loam soils with less than 1% organic matter.

² The higher rate of SENCOR DF is recommended for the control of sicklepod and hemp sesbania. Use the lower rate of SENCOR DF in the preplant incorporated tank mix on soils having a calcareous surface area or a pH of 7.5 or higher, and in those situations where soils within a field vary extremely in texture or organic matter content.

³ Higher rate is recommended under moderate to heavy weed infestations.

SENCOR plus Scepter plus a Grass Herbicide

SENCOR DF may be applied with Scepter herbicide and a grass herbicide (Treflan, Lasso, Dual, Prowl or Sonalan) for the control of certain broadleaf weeds and grasses in soybeans. SENCOR and Scepter plus Treflan or Sonalan may be applied preplant incorporated broadcast. SENCOR and Scepter plus Lasso, Dual or Prowl may be applied preplant incorporated, preemergence broadcast or in a band application.

Consult the Scepter, Treflan, Lasso, Dual, Prowl or Sonalan labels for specific directions for use, recommendations, restrictions and additional weeds controlled not specified on this label.

Mixing: Refer to the "General Information" section in the front of this label.

Application: For specific application information, refer to the "General Information" section in the front of this label.

Weeds Controlled: SENCOR DF plus Scepter plus Treflan, Lasso, Dual, Prowi or Sonalan will control the following broadleaf weeds and grasses:

Annual Grasses Annual Broadleaves **Bristly Starbur Purslane Barnyardgrass** Buffalobur Ragweed, Common Bluegrass Carpetweed Redweed Broadleaf signalgrass Russian Thistle **Browntop Millet** Cocklebur Coffee Senna Sesbania Crabgrass Crowfootgrass Copperleaf, Hophornbeam Shepherdspurse Sicklepod Foxtails Florida Beggarweed Florida Pusley **Smartweeds** Goosegrass Galinsoga Johnsongrass (seedling) Spotted spurge Panicum, Fall Jimsonweed Spurred Anoda Witchgrass Knotweea Sunflower Kochia Velvetleaf Lambsquarters Venice mallow Wild mustards Morningglory, pitted Morningglory, smallflower **Pigweeds**

SENCOR and Scepter plus Treflan, Lasso, Dual, Prowl or Sonalan will suppress (reduce the competition of) ivyleaf and tall morningglory, and red rice.

Prickly Sida/Teaweed

RECOMMENDED APPLICATIONS (Broadcast Rates)										
Soil Texture ¹	Treflan (Pt/A)	Dual (Pt/A)	Prowl (Pt/A)	Lasso (Qt/A)	Sonalan (Pt/A)	SENCOR DF (Lb/A)	Scepter (1.5 lb/Gal liquid ³ Pt/A) - or -	Scepter 70 DG ³ (Oz/A)		
Coarse	1	1 1/4 - 1 1/2	1 1/2	2 · 2 1/2	1 1/4 - 2	1/3	1/3 - 1/2	1.4 to 2.1		
Medium	1 1/2	1 1/2 - 2	1 1/2 - 2	2 1/2 - 3	1 3/4 - 2 1/2	1/3 - 1/2²	1/3 - 1/2	1.4 to 2.1		
Fine	2	2 - 2 1/2	1 1/2 - 2 1/2	2 1/2 - 3	2 1/4 - 3	1/2 to 2/3²	1/3 - 1/2	1.4 to 2.1		

¹ Refer to "Soil Texture" paragraph on this label for specific soil classification. On coarse textured soils with a calcareous surface area or a pH of 7.5 or higher, do not use on loamy sand or sandy loam soils with less than 1% organic matter.

² The higher rate of SENCOR is recommended for preemergence tank mix application and for the control of sicklepod and hemp sesbania. Use the lower rate of SENCOR in the preplant incorporated tank mix on soils having a calcareous surface area or a pH of 7.5 or higher, and in those situations where soils within a field vary extremely in texture or organic matter content.

³ Higher rate is recommended under moderate to heavy weed infestations.

SENCOR Plus Pursuit® and a Grass Herbicide

SENCOR DF may be tank mixed with Pursuit herbicide and a registered and recommended grass herbicide (Dual, Lasso, Prowl, Sonalan or Treflan) for control of certain broadleaf and grass weeds in soybeans. Refer to the product labels for Pursuit, Dual, Lasso, Prowl, Sonalan or Treflan for additional directions for use, recommendations, restrictions and limitations not included on this label.

Tank mix combinations of SENCOR DF, Pursuit and Dual, Lasso or Prowl can be applied broadcast preemergence or preplant incorporated. When the grass herbicide used is Sonalan or Treflan, apply the tank mix broadcast preplant incorporated.

Mixing and Application: Refer to the "General Information" section of this label for directions on mixing and application of SENCOR DF.

RECOMMENDED APPLICATIONS SENCOR DF Plus Pursuit and a Grass Herbicide*		
Soil Texture	SENCOR DF (Lb/Acre)	Pursuit (Oz/Acre)
Coarse	1/3	4
Medium	2/5 to 1/2	4
Fine	1/2 to 2/3	4

^{*}For control of grass weeds, include Dual, Lasso, Prowl, Sonalan or Treflan at label rates in the tank mix with SENCOR DF and Pursuit herbicides.

Restrictions and Limitations: Do not apply this tank mix with aerial or irrigation equipment. Do not apply when weather conditions favor drift, or allow sprays to drift on to adjacent desirable plants. Do not use treated vines for feed or forage. Refer to appropriate sections

of the Pursuit herbicide label for restrictions on use area and rotational crops.

Observe all cautions and limitations on the labeling of all products used in mixtures.

SENCOR Plus Pursuit Plus Herbicide

SENCOR DF may be tank mixed with Pursuit Plus herbicide for broadcast preemergence or preplant incorporated application to soybeans for control of certain broadleaf and grass weeds. Refer to the Pursuit Plus herbicide label for additional directions for use.

recommendations, restrictions and limitations not included on this label.

Mixing and Application: Refer to the "General Information" section of this label for directions on mixing and application of SENCOR DF.

RECOMMENDED APPLICATIONS SENCOR DF Plus Pursuit Plus Herbicide (Broadcast Rates)		
Soil Texture	SENCOR DF (Lb/Acre)	Pursuit Plus (Pt/Acre)
Coarse	1/3	2 1/2
Medium	2/5 to 1/2	2 1/2
Fine	1/2 to 2/3	2 1/2

Restrictions and Limitations: Do not apply this tank mix with aerial or irrigation equipment. Do not apply when weather conditions favor drift, or allow sprays to drift on to desirable plants.

Do not use treated vines for feed or forage.

Refer to appropriate sections of the Pursuit Plus herbicide label for restrictions on use area and rotational crops.

SENCOR Plus SURFLAN

SENCOR DF may be used in a tank mix combination with Surflan A.S. as a preemergence application to control weeds in soybeans in accordance with the specified soil types and dosages recommended. Consult the Surflan label for specific directions for use, recommendations, restrictions and any additional weeds not specified on this label.

Mixing Instructions: Refer to the "General Information" section in the front of this label.

Application: Apply within 2 days after planting but before crop emergence.

A one-half inch rain or more, or its equivalent in overhead irrigation, is needed to activate the herbicide combination. If a one-half inch rain does not occur within 7 days after application, incorporate the herbicide combination into the top one inch of the soil with a ground-driven rotary hoe, rolling cultivator, or similar implement that will not damage soybean plants. Cultivation will control emerging annual weeds and grasses and improve herbicidal effectiveness. If heavy rains pack the soil surface, rotary hoe to break the crust and to aid soybean emergence.

For specific information on application, refer to the "General Information" section in the front of this label.

RECOMMENDED APPLICATIONS SENCOR Plus SURFLAN (Broadcast Rates)			
SOIL TEXTURE	SENCOR DF (Lb/Acre)	SURFLAN A.S. (Qt/Acre)	
COARSE ¹ (Sand, sandy loam, loamy sand)	1/3	1/2 to 3/4	
MEDIUM (Loam, silt loam, silt, sandy clay, sandy clay loam)	1/2	3/4 to 1	
FINE (Silty clay, silty clay loam ² , clay, clay loam)	2/3	1 to 1 1/4	
MISSISSIPPI DELTA ONLY	2/3 to 5/6	1 to 1 1/4	

¹ Not recommended on sand with less than 1% organic matter. Do not use on soils containing more than 5% organic matter.

SPECIAL PRECAUTIONS (SENCOR plus Surflan): Do not plant root crops for 12 months following application. Do not contaminate any body of water nor apply to any area not specified on the label.

For additional precautions, restrictions, limitations and sprayer clean-up information, refer to the appropriate section of this label and the Surflan A.S. label.

² Silty clay loam soils are transitional soils and may be classified as medium textured soils in some regions of the U.S.

SENCOR Plus AMIBEN

SENCOR plus Amiben Preemergence Tank Mix Application: SENCOR DF may be applied in a tank mix combination with Amiben 2 as a band or broadcast application to soybeans.

			ation		
		Organic	Matter		
1/2 to 3%		Greater than 3%		3%	
SENCOR DF Lb/Acre	Plus	Amiben 2 Gal/Acre	SENCOR DF Lb/Acre	Plus	Amiben 2 Gal/Acre
1/3	Plus	3/4 to 1	1/2	Plus	3/4 to 1
1/2	Plus	3/4 to 1	2/3	Plus	1 to 1 1/4
2/3	Plus	1 to 1 1/4	2/3 to 5/6	Plus	1 to 1 1/4
	SENC			Acre	
	SENCOR DF Lb/Acre 1/3 1/2	1/2 to 3% SENCOR DF Plus Lb/Acre 1/2 Plus 2/3 Plus	1/2 to 3%	Name	Name

¹ Do not use on sandy loam or loamy sand soil with less than 2% organic matter. Do not use on sand soils.

Do not use on muck soils.

Where a rate range is specified, use the higher rate in fields with a history of intense weed pressure. See "Rate Ranges" in the front of the "Soybeans" section on this label.

For additional precautions and information regarding spray equipment, mixing, application, limitations and restrictions refer to the appropriate section of this label and the Amiben label.

² Silty clay loam soils are transitional soils and may be classified as medium textured soils in some regions of the U.S.

SENCOR plus Linuron Plus (Lasso or Dual)

SENCOR plus linuron plus (Lesso or Dual) Tank Mix Application: SENCOR DF may be applied in combination with linuron 50 DF or 4L and Lesso 4 or Dual 8 EC as a preemergence application for the control of certain weeds in soybeans. Consult the linuron, Lesso, or Dual labels for specific directions for use, recommendations, restrictions and any additional weeds not specified on this label.

Mixing: Refer to the "General Information" section in the front of this label

Application: Applications can be made only with ground spray equipment in accordance with specified soil types and dosage rates. For specific application information, refer to the "General Information" section in the front of this label.

SENCOR Plus Linuron Plus (Lasso or Dual) Broadcast Rates (0.5 to 3% Organic Matter Only)					
SOIL TEXTURE	SENCOR DF (Lb/Acre)	Linuron 50 DF (Lb/Acre) or &L (Pt/Acre)	Lasso 4 (Qt/Acre)	or	Dual 8 EC (Pt/Acre)
COARSE ¹ (Sandy, loamy sand, sandy loam)	1/6 to 1/4	1/3 to 1/2	3/4 to 1	Or	1 to 1 1/4
MEDIUM (Loam, silt loam, silt, sandy clay, sandy clay loam)	1/4 to 1/3	1/2 to 3/4	1 to 1 1/2	or	1 1/4 to 1 1/2
FINE (Silty clay, silty clay loam ² , clay, clay loam)	1/3 to 1/2	3/4 to 1 1/2	1 1/4 to 2	or	1 1/2 to 2

1Do not use SENCOR plus linuron plus (Lasso or Dual) on sand soils with less than 1% organic matter.

²Silty clay loam soils are transitional soils and may be classified as medium textured soils in some regions of the U.S.

SPECIAL PRECAUTIONS (SENCOR plus Linuron plus (Lasso or Dual): For additional precautions, restrictions, limitations, and sprayer clean-up information, refer to

the appropriate sections of this label and the linuron label and the Lasso or Dual labels.

FOR USE IN COARSE (LIGHT) SOILS IN Alabama, Arkansas, Florida, Georgia, Louisiana, Mississippi, Missouri, North Carolina, Okiahoma, South Carolina, Tennessee, Texas, and Virginia.

SENCOR herbicide is recommended alone or in combination with Treflan, Lasso, Dual, Surflan or Amiben for use in coarse-textured, low organic matter soils in the states listed above for the control of certain weeds in soybeans. Refer to the appropriate sections of this label and the Treflan, Lasso, Dual, Surflan or Amiben labels for specific directions for use, recommendations, restrictions and any additional weeds not specified on this label.

Mixing: Refer to the "General Information" section in the front of this label.

Application: For specific application information, refer to the "General Information" section in the front of this label.

	Broadcast Rates	
SOIL TEXTURE	ORGANIC MATTER	SENCOR DF Lb/ACRE
COARSE (LIGHT) SOILS Sand ¹ , Loamy Sand, Sandy Loam	0.5% or Above	1/3 to 1/2²
¹ Not recommended for use on sand with le	ss than 1% organic matter.	

SENCOR in Combination with Other Herbicides: SENCOR DF is recommended in a tank-mix combination with Treflan as a preplant incorporated application or as a preemergence overlay application following a preplant incorporated application of Treflan. SENCOR DF is also recommended for use as a preemergence application in combination with Lasso, Dual, Surflan or Amiben.

SOIL TEXTURE	ORGANIC MATTER	COMBINATION PRODUCT/ACRE	PLUS	SENCOR DF Lb/ACRE
		Preplant	Incorporate	ed
COARSE (LIGHT) SOILS Sand ¹ , Loamy sand, Sandy loam	0.5% or Above	Preplant Incorporated Treflan 4EC 1 pt	Plus	1/3 to 1/2²
		Preemergence Lasso 4E 1 1/2 to 2 qt	Plus -	1/3 to 1/2²
		Dual 8E 1 1/4 to 1 1/2 pt	Plus -	1/3 to 1/2²
		Surflan A.S. 1/2 to 3/4 qt	Plus -	1/3 to 1/2²
		Amiben 2 3/4 to 1 gal	Plus -	1/3 to 1/2²
'Not recommended for use on san	d with less than 1% or	rganic matter.		

SPECIAL PRECAUTIONS: Do not use on sand soils with less than 1% organic matter, or on sandy loam or loamy sand soils with less than 0.5% organic matter.

For additional precautions, restrictions, limitations and sprayer clean-up information, refer to the appropriate sections of this label and the Treflan, Lasso, Dual, Surflan or Amiben labels.

420473

FOR CONTACT ACTION AND RESIDUAL CONTROL: For Control of Emerged Annual Broadleaf Weeds and Grasses and For Suppression of Emerged Perennials Where Soybeans Will Be Planted Directly Into a Pre-formed Bed, Cover Crop or in Previous Crop Residues as in "Minimum Till" or "No Till" Crop Production.

SENCOR plus GRAMOXONE

SENCOR plus Gramoxone Tank Mix Application: Apply 1-1/3 to 2-2/3 pt Gramoxone Super plus 1/2 to 1-1/3 lb SENCOR DF according to the recommendations for SENCOR on this label as a broadcast ground spray before, during or after planting but before emergence of the crop. Soybeans exposed at time of application will be killed. Use the higher rate of Gramoxone for heavier

infestations or for taller weeds (4 to 6 inches tall). Apply in 20 to 60 gallons spray mix per acre. Use the higher volume in fields with heavy weed infestations or with large amounts of previous crop residues. Add Ortho X-77 Spreader or similar non-ionic spreader at I quart per 100 gallons of diluted spray. This mixture will not control weeds taller than 6 inches.

SENCOR plus LASSO and GRAMOXONE

SENCOR plus Lasso and Gramoxone Tank Mix Application: Apply 1-1/3 to 2-2/3 pt of Gramoxone Super plus 2 to 2-1/2 qt Lasso 4 E.C. plus 1/3 to 1-1/3 lb SENCOR DF as a preemergence broadcast ground spray. Use the higher rate of Gramoxone for weeds 4 to 6 inches tall. Soybeans exposed at time of application will be killed. Refer to the appropriate sections of this label and the Gramoxone and Lasso labels for rates which are dependent upon soil textures, directions, limitations and cautions.

Apply in 20 to 60 gallons spray mix per acre. Use the higher volume in fields with heavy weed infestations or with large amounts of previous crop residues. Add Ortho X-77° Spreader or similar non-ionic spreader at 8 fl oz per 100 gallons of diluted spray. Add SENCOR to the spray tank first and mix thoroughly. Then add Lasso followed by Gramoxone and X-77 Spreader. Constant agitation is recommended at all times. This tank mix will not control shattercane which emerges after treatment or other weeds taller than 6 inches.

SENCOR plus SURFLAN and GRAMOXONE

SENCOR plus Surflan and Gramoxone Tank Mix Application: The combination provides control of weeds and grasses which are emerged at the time of application plus many weeds and grasses which may germinate after planting. Soybeans exposed at time of application will be killed.

Weeds Controlled by Gramoxone: Gramoxone will kill emerged annual broadleaf weeds and grasses and provide top kill of perennials.

When to Apply: Apply the tank mix at planting or within 2 days after planting. Do not spray over top of emerged soybeans.

SOIL TEXTURE	SENCOR DF	SURFLAN A.S.	GRAMOXONE SUPER
COARSE1	1/3 Lb	3/4 Qt	2 2/3 Pt
MEDIUM	1/2 Lb	1 Qt	2 2/3 Pt
FINE	2/3 Lb	1 1/2 Qt	2 2/3 Pt

Do not use on soils containing more than 5% organic matter.

MIXING: Refer to the "General Information" section in the front of this label.

Add Ortho X-77 or similar non-ionic spreader at 8 fl oz per 100 gallons of diluted spray mixture.

APPLICATION: For specific application information refer to the "General Information" section in the front of this label. One-half inch of rain or more or its equivalent in overhead irrigation is needed to activate the herbicide combination.

SPECIAL PRECAUTIONS (SENCOR plus Surflan and Gramoxone): Poor weed control and/or crop injury may result if directions are not followed.

Do not use a rib-type press wheel on your no-till planter or crop injury may result.

For additional precautions, special precautions, restrictions, limitations and sprayer cleanup information, refer to the appropriate section of this label and the Surflan and Gramoxone labels.

SENCOR Plus.2,4-D Low Volatile Ester (LVE)

SENCOR DF plus 2,4-D LVE or a three-way tank mix combination of SENCOR DF plus 2,4-D LVE with Dual, Lasso, or Prowl herbicides may be applied for residual control and burndown of broadleaf weeds. Use a tank mix when soybeans are directly seeded into a stale seedbed, cover crop, established sod, or in previous crop residues. Apply as a preplant broadcast soray to the soil surface. Refer to the "SENCOR Alone" section of this label for recommended rates of SENCOR DF in a tank mix with 2,4-D LVE. Refer to the tank mix

sections of this label for recommended rates of SENCOR DF, Dual, Lasso, or Prowl in a three-way tank mix with 2.4-D LVE.

Weeds Controlled: SENCOR DF alone or in combination with Dual, Lasso, or Prowl herbicide plus 2,4-D LVE herbicide will give burndown and residual control of the following emerged weeds. Refer to the 2,4-D LVE herbicide label for weed height restrictions.

Common Weed Name	Scientific Name	
Common chickweed	Stellaria media	
Common cocklebur	Xanthium strumarium	
Common lambsquarter	Chenopodium album	
Common ragweed	Ambrosia elatior	
Common sunflower	Helianthus annuus	
Henbit	Lamium amplexicaule	
Jimsonweed	Datura stramonium	
Kochia	Kochia scoparia	
Ladysthumb smartweed	Polygonum persicaria	
Marestail	Conyza canadensis	
Pennsylvania smartweed	Polygonum pensylvanicum	
Pennycress	Thalaspi arvense	
Prostrate pigweed	Amaranthus blitoides	
Purple deadnettle	Lamium purpureum	
Redroot pigweed	Amaranthus retroflexus	
Smooth pigweed	Amaranthus hybridis	
Wild mustard	Sinapis arvensis	
Tall waterhemp	Amaranthus tuberculatus	
Velvetleaf	Abutilon theophrasti	

For additional weeds controlled, refer to the appropriate section of this label and the 2,4-D LVE, Dual, Lasso or Prowl labels. 2,4-D LVE herbicide use rates for Reduced-Tillage Combinations

Method of Application	2,4-D LVE Pt/Acre ^{1,2,3,4,5,8}	Minimum Preplant Interval, Days
Preplant	1/2	7
	1	30

¹The application rate of 2,4-D LVE herbicide is based on, but not restricted to, a product containing 3.8 lb acid equivalent (a.e.)/gallon. The equivalent rates in lb acid equivalent would be: 1/2 pt/acre = 0.24 lb a.e./acre and 1 pt/acre = 0.48 lb a.e./acre.

²2,4-D LVE herbicide is isooctyl (2-ethylhexyl) ester of 2,4-dichlorophenoxyacetic acid (e.g., Esteron 99 or Salvo herbicide).

Flat fan nozzles that minimize drift are recommended. Use a minimum of 10 gallons total spray volume per acre with ground equipment or a minimum of 5 gallons total spray volume per acre with aerial equipment.

⁴Make only one application of 2,4-D LVE herbicide per growing season, regardless of the application rate used.

When 2,4-D LVE herbicide is applied, do not feed hay, forage, or fodder. Restrict livestock from grazing treated fields. Livestock should be restricted from feeding/grazing of treated cover crops.

Refer to the 2,4-D LVE herbicide label for precautionary statements, restrictions and mixing instructions. Read the crop injury statements on the 2,4-D LVE herbicide label and use only if these statements are acceptable.

Refer to this label and the 2,4-D LVE, Dual, Lasso, and Prowl labels for additional weeds controlled, precautions, restrictions, limitations and sprayer cleanup information.

Observe all cautions and limitations on labeling of all products used in mixtures.

SOUTHERN AND SOUTHEASTERN STATES ONLY POSTEMERGENCE DIRECTED SPRAY APPLICATIONS

SENCOR DF can be applied in postemergence directed sprays to soybeans for control of certain weeds which escape preplant or preemergence herbicide applications and for control of additional flushes of weeds that may occur after soybeans have emerged. Postemergence directed sprays of SENCOR DF can be applied to soybeans in addition to a preemergence or preplant application of SENCOR herbicide according to label directions.

Weeds Controlled: SENCOR DF, applied postemergence to soybeans as a directed spray according to directions on this label, will control the following at rates shown (broadcast basis) when grasses and common ragweed are less than 1 inch tall and other broadleaves are less than 3 inches tall:

1/3 Lb/Acre	1/3 to 2/3 Lb/Acre	2/3 Lb/Acre
Florida beggarweed (Desmodium tortuosum) Pigweeds (Amaranthus spp.) Carpetweed (Mollugo verticillata) Cocklebur (Xanthium pensylvanicum) Dayflower (Commelina spp.) Mexicanweed (Caperonia castaniifolia) Purslane (Portulaca oleracea) Sicklepod (Cassia obtusifolia) Velvetleaf (Abutilon theophrasti) Crabgrass (Digitaria spp.)	Sesbania (Sesbania spp.) Prickly sida/Teaweed (Sida spinosa)	Ragweed, common (Ambrosia artemisiifolia)

At the rate of 2/3 lb/acre morningglory species, (*lpomoes* spp.) horsenettle, (*Solanum* spp.) Florida pusley, (*Richardia scabra*) spotted spurge (*Euphorbia maculata*) and wild poinsettia (*Euphorbia heterophylla*)

are suppressed when SENCOR DF is applied before these weeds are 3 inches tall. The 2/3 lb/acre rate will suppress broadleaf signalgrass (*Brachiaria platyphylla*) up to 1 inch tall.

SENCOR POSTEMERGENCE DIRECTED SPRAY

		RECOMMENDED APPLICATIONS
CROP	SENCOR DF Lb/Acre	REMARKS ·
Soybeans (Alabama, Arkansas, Florida, Georgia, Kentucky, Louisiana Mississippi, Missouri North Carolina Oklahoma South Carolina Tennessee and Texas)	1/3 to 2/3 (Broadcast Basis)	Apply proper dosage using 10 to 40 gallons of water per acre as a directed spray in a 6 to 8 inch band on each side of the row after soybeans are 8 inches tall and before broadleaf weeds are 3 inches tall and before grasses and common ragweed are 1 inch tall. For best results the spray must cover weed foliage with minimum or no contact with soybean foliage. Add a nonionic surfactant such as Ortho X-77 to the spray mixture to obtain better wetting of weed leaf surfaces. To determine the correct dosage of SENCOR DF for a band application see "Banded Application" under the "General Information" section in the front of this label. If necessary, a second postemergence directed spray application can be made after 7 days. Do not feed or graze green soybean vines. Do not harvest soybeans or use dry soybean vines for feed or forage within 70 days of last application.

SPECIAL PRECAUTIONS (Directed Postemergence): Do not apply directly to soybeans or serious crop injury will occur. Do not allow spray to contact more than the lower 1/4 to 1/3 of soybean plants. Soybean leaves contacted by the spray will be killed.

Do not apply SENCOR DF postemergence to sensitive soybean varieties. See "Special Precautions" in the front of this label.

To avoid injury to other crops or desirable plants from spray drift, sprayer pressure must not exceed 30 psi and the sprayer must be fitted with nozzles no smaller than 8002 T-Jet (or equivalent). Do not apply under weather conditions which favor drift.

POTATOES

SENCOR herbicide is recommended for use in ground or aircraft spray equipment as a preemergence and/or postemergence application to potatces. Postemergence applications may be made only on russetted or white-inned potato varieties that are not early maturing. For optimum control of weeds in potatoes apply SENCOR DF before weeds are 1-inch tall. Refer to "Special Precautions" for potatoes for additional information.

Ground Application: SENCOR DF is recommended for use with ground spray equipment, except air blast sprayers, as a preemergence and/or postemergence application for control of certain grass and broadleaf

weeds in potatoes. Apply as a broadcast spray after planting and before crop emergence or after drag-off if this operation is part of the normal cultural practice. Postemergence applications should be applied after crop emergence.

Aerial Application: SENCOR DF is recommended for use in aerial spray equipment as a preemergence and/or postemergence application for control of certain grass and broadleaf weeds in potatoes. Apply as a broadcast spray after planting and before crop emergence or after drag-off if this operation is part of the normal cultural practice. Postemergence applications should be applied after crop emergence.

POTATOES (Continued)

PREEMERGENCE

Weeds Controlled: SENCOR DF, applied preemergence to potatoes according to directions, will effectively control:

Carpetweed

(Moliugo verticillata)

Cocklebur

(Xanthium pansylvanicum)

Jimsonweed

(Datura stramonium)

Lambsquarters

(Chenopodium album)

Piaweeds

(Amaranthus spp.)

Ragweed, Common

(Ambrosia artemisiifolia)

Shepherdspurse

(Capsella bursa-paştoris)

Sicklepod

(Cassia obtusifolia)

Smartweed, Pennsylvania

(Polygonum pensylvanicum)

Wild Mustards

(Brassica spp.)

Broadleaf Signalgrass

(Brachiaria platyphylla)

Crabgrass

(Digitaria spp.)

Foxtails

(Setaria spp.)

Johnsongrass, Seedling

(Sorghum halepense)

Panicum, Fall

(Panicum dichotomiflorum)

For Control of Wild Mustard (Brassica spp.) in Potatoes (Except California) - Apply at the rate of 1/3 to 2/3 lb per acre as a preemergence broadcast spray using aerial or ground spray equipment in accordance with directions on this label. Application should be made at or near ground crack and/or before the mustard is one inch tall. For control of mustard larger than 2 inches in diameter or other weeds listed on the label, a minimum of 2/3 lb per acre must be used. When less than 2/3 lb per acre is used, a posternergence application in accordance with directions on this label may be required for control of other weeds or later germinating weed species.

Hard To Control Weeds: Although SENCOR DF applied preemergence may not provide commercially acceptable control in every instance, it will suppress growth of the following weeds and reduce their competition with potato plants.

Broadleaves:

Common purslane

(Portulaca oleracea)

<u>Grasses</u>

Barnyardgrass

(Echinochioa crus-galli)

Nutsedge

(Cyperus spp.)

POSTEMERGENCE

Weeds Controlled: SENCOR DF, applied early postemergence to potatoes according to directions, will effectively control:

<u> Broadleaves:</u>

Cocklebur

(Xanthium pensylvanicum)

Lambsquarters

(Chenopodium album)

Pigweed, Redroot

(Amaranthus retroflexus)

Ragweed, Common

(Ambrosia artemisiifolia)

Russian thistle

(Salsola kali)

Smartweed, Pennsylvania

(Polygonum pensylvanicum)

<u>Grasses</u>

Foxtails

(Setaria spp.)

On medium and fine soils in Idaho, Oregon and Washington, two postemergence applications, each at the rate of 2/3 lb per acre, will control barnyardgrass (Echinochioa crus-galli), kochia (Kochia scoparia), sunflower (Helianthus spp.), and Jim Hill mustard (Sisymbrium altissimum) in addition to weeds listed above.

Hard To Control Weeds: Although SENCOR DF applied early postemergence may not provide commercially acceptable control in every instance, it will suppress growth of the following weeds and reduce their competition with potato plants.

Broadleaves:

Kochia

Grasses: Barnyardgrass

(Kochia scoparia)

Sunflower

(Helianthus spp.)

(Echinochioa crus-galli)

	RECOMME	ENDED BROADCAST APPLICATIONS
CROP	SENCOR DF Lb/Acre	REMARKS
Potatoes	2/3 to 1 1/3	PREEMERGENCE: Apply specified dosage per acre as a broadcast spray to the soil surface after planting and before crop emergence or after drag-off if this operation is part of normal cultural practice.* Distribute the chemical evenly over the area to be treated. Do not incorporate into soil. Use the lower rate on sandy soils.
Potatoes 1. (russetted or white-skinned varieties that are not early maturing)	1/3 to 2/3	POSTEMERGENCE: Apply specified dosage per acre as a broadcast spray over the tops of potato plants.* Use rates of 1/3 to 2/3 lb for control of redroot pigweed and lambsquarters only. Apply the 2/3 lb rate for control of other weeds listed on this label. Do not apply within 60 days of harvest.
		SPLIT APPLICATIONS: This product may be applied once preemergence and once postemergence as directed above.* Do not apply postemergence within 60 days of harvest.
•		IDAHO, OREGON AND WASHINGTON ONLY: Two postemergence applications can be made as broadcast sprays over the tops of potato plants if SENCOR DF is not applied preemergence. Use 1/3 to 2/3 lb/acre for control of redroot pigweed and lambsquarters only. On coarse (sandy) soils with low organic matter do not exceed 1/2 lb/acre per application. On medium and heavy soils only, use 2/3 lb/acre for control of other weeds listed on this label. Make the first application early in the season while weeds are still small. Allow at least 14 days before the second application. For optimum control apply before weeds are 1 inch tall. Do not apply after June 30 if treated land is to be planted to crops other than potatoes. Do not apply within 60 days of harvest.

POTATOES (Continued)

SPRINKLER IRRIGATION APPLICATION TO POTATOES:

SENCOR DF may be applied early postemergence to potatoes through center pivot, permanent solid set, or self-propelled la move irrigation systems as directed on this label. Refer to "Chemigation" section of this label for directions.

	RECOMMENDED BROADCAST APPLICATIONS				
CROP	SENCOR DF Lb/Acre	REMARKS			
Potatoes (russetted or white-skinned varieties that are not early maturing)	1/3 to 2/3	POSTEMERGENCE IN SPRINKLER IRRIGATION: Apply specified dosage in 1/4 to 3/4 inch of water per acre as a continuous injection in center pivot and self-propelled wheel move systems or in the last 15 to 30 minutes of set in permanent solid set sprinkler systems. On sandy, soil apply in 1/4 to 1/2 inch of water. Use rates of 1/3 to 2/3 lb for control of redroot pigweed and lambsquarters only. Apply the 2/3 lb rate for control of other weeds listed on the label. Do not apply within 60 days of harvest.			

Do not apply when wind speed favors drift, when system connections leak, when nozzles do not provide uniform distribution or when lines containing the product must be dismantled or drained.

SENCOR plus Dual Tank Mix Application (Except California): SENCOR DF may be applied in a tank mix combination with Dual 8 E as a preemergence broadcast application to potatoes. Apply SENCOR DF at 1/2 to 1-1/3 lb and Dual 8 E at 1.5 to 3 pt per acre according to the respective labels for use of each product alone on potatoes. Refer to appropriate sections of this label and the Dual label for precautionary statements, restrictions, application information and weeds controlled.

SENCOR plus Prowl Tank Mix Application (Except California): SENCOR DF may be applied in a tank mix combination with Prowl as a preemergence broadcast application to potatoes. Apply SENCOR DF at 2/3 to 1-1/3 lb and Prowl at 1 to 3 pt per acre according to the respective labels for use of each product alone on potatoes. Refer to the appropriate sections of this label and the Prowl label for precautionary statements, restrictions, application information and weeds controlled.

SPECIAL PRECAUTIONS (Potatoes) Do Not Use SENCOR DF on Potatoes in Kern County, California:

Do not apply more than 1-1/3 lb total SENCOR DF per acre in a single crop season regardless of the method of application. Do not apply within 24 hours of application of other pesticides. Do not apply postemergence within 3 days after periods of cool, wet or cloudy weather or crop injury may occur. Postemergence applications may cause some chlorosis or minor necrosis.

In addition to early maturing smooth-skinned white, or red-skinned varieties of potatoes, postemergence applications of SENCOR DF are not recommended on Atlantic, Shepody, Chipbelle, Bellchip, and Centennial varieties. Preemergence applications to these varieties may cause crop injury, especially under adverse weather conditions and when higher SENCOR DF rates are used.

Do not apply to sweet potatoes or yams.

Do not plant sensitive crops such as onions, lettuce, cole crops and cucurbits during the next growing season following applications of SENCOR DF or injury may occur.

ALFALFA AND SAINFOIN

SENCOR herbicide is recommended for use in alfalfa and sainfoin in the following areas:

- 1. Alfalfa and sainfoin (Including mixed stands with grasses) (all areas except California).
- 2. Alfalfa and sainfoin (Including mixed stands with grasses) (California only).
- 3. Alfalfa Tank Mix Corr.bination with Gramoxone (Colorado, Idaho, Montana, Nevada, Oregon, Utah, Washington, Wyoming, and the following California counties: Del Norte, Lassen, Modoc, Nevada, Plumas, Shasta, Sierra, and Siskiyou).
- 4. Alfalfa Post Dormant Application of SENCOR Impregnated on Dry Fertilizer Only (Connecticut, Illinois, Indiana, Iowa, Kansas, Kentucky, Michigan, Minnesota, Nebraska, New Mexico, New York, Ohio, Oklahoma, Pennsylvania, South Dakota, Tennessee, Texas and Wisconsin).
- 5. Alfalfa Non-Dormant, Non-Winter Hardy varieties (Arizona only).

SENCOR DF is recommended for use in aerial or ground spray equipment as a broadcast surface application to established crops of alfalfa and sainfoin for the control of certain grass and broadleaf weeds.

APPLICATION: Refer to "General Information" in the front of this label for detailed information on the application of SENCOR. For information on applying SENCOR DF in fluid or on dry fertilizer refer to the "Application Of SENCOR DF In Fluid Fertilizers" or "Commercial Impregnation And Application Of SENCOR DF On Dry Bulk Fertilizer" under the "General Information" section of this label.

SPECIAL PRECAUTIONS: Use SENCOR DF only on established alfalfa and sainfoin. Do not apply SENCOR DF after growth begins in the spring or before growth ceases in the fall, except as specified on this label.

Do not graze or harvest within 28 days after application.

For best weed control, apply SENCOR DF when weeds are less than 2 inches tall or before weed foliage is 2 inches in diameter.

Reduced weed control may occur when extended dry conditions follow application of SENCOR DF.

Crop injury may occur when:

- Crop is under stress conditions such as diseases, insect infestations, poorly drained soils, drought or winter injury at time of application;
- 2. Crop is treated within 12 months after seeding;
- 3. There is excessive irrigation or rainfall immediately after application. Do not apply more than 1/2 inch of water in the first irrigation after SENCOR DF is applied.


ALFALFA and SAINFOIN (All Areas Except California) RECOMMENDED BROADCAST APPLICATIONS				
CROP	SENCOR DF Lb/Acre	REMARKS		
Alfalfa and Sainfoin (Except California)	1/3 to 1 1/3	Select the proper dosage according to weeds known to be and present in field to be treated. On loamy sand soils in Oregon and Washington, do not apply more than 2/3 lb of SENCOR DF per acre.		

FOR USE ON MIXED STANDS OF ALFALFA AND GRASSES:

Rates of 2/3 to 1 lb of SENCOR DF per acre will provide partial reduction of forage grass stands. These rates may be used to reduce forage grass stands to prevent crowding out of alfalfa. Higher rates will severely reduce forage grass stands.

SENCOR DF should not be used on sand soils. In areas West of the Rocky Mountains, avoid using SENCOR DF

on soils with calcareous surface area, high levels of lime or sodium, or a pH greater than 8.2.



ALFALFA and SAINFOIN (Continued) (Except California) Weeds Controlled:					
1/3 to 1/2 Lb SENCOR DF/Acre	1/2 to 2/3 Lb SENCOR DF/Acre	2/3 to 1 1/3 Lb SENCOR DF/Acre		1 1/3 Lb SENCOR DF/Acre	
Chickweed, Common (Stellorie medie)	Cheat (Bromue secalinus) Deadnettie, Purple (Lamium purpureum) Downy breme (Bromus tecterum) Jepanese brome (Bromus japonicus) Pennycrees (Thiaspi arvense) Rescuegrass (Bromus catherticus) Shepherdspures (Capselle burse - pastoris)	Breedleaves Fleabene, Rough (Eriperon strigosus) Flixweed (Descureinie sophie) Henbit (Lemium emplexicaule) Kochia (Kochia scoperie) Lambaquarters, Common (Chenopodium album) Marestail (Horseweed) (Hippuris vulgaris) Meedow Salaify (Tragopogon pretensis) Musterd, Blue (Chorispore tenelle) Musterd, Jim Hilt (tumble) (Sisymbrium altissimum) Musterd, Teney (Descureinie pinnete) Pepperweed (Lepidium virginicum)	Breadlasvee (Centinued) Pigweed, Redroot (Amerenthus retroflexus) Prickly Lettuce (Lectuce serriole) White Cockle (Melandrium album) Wild Buckwheet (Polygonum convolvulus) Yellow Rocket (Berberee vulgeris) Gresses Foxteil, Green (Setarie viridis) Little Berley (Hordeum pusillum) Smooth Brome (Bromus inermis) Wild Oate (Avene fetue)	Breedleaves Chickweed, Mousear (Cerastium vulgatum) Dandelium (Taraxacum officinale) Ragweed, Common (Ambrosie artemisiifolia)	Gresses Barnyardgrass (Echinochlos crus-gall) Bluegrass (Pos annue) Foxtail Barley (Hordeum jubatum)

Weeds Partially Controlled: At the rate of 1 1/3 lb/acre SENCOR DF may be used to reduce the competition from curly dock (Rumex crispus).

At 2/3 to 1 1/3 lb/acre, SENCOR DF may be used to reduce the competition of German Moss or knawel (Scleanthus annus).

ALFALFA AND SAINFOIN (California Only) (Including Mixed Stands With Grasses)

SENCOR DF is recommended for use in aerial or ground spray equipment as a broadcast surface application to dormant established crops of alfalfa and sainfoin.

APPLICATION: SENCOR DF is recommended for use in aerial or ground spray equipment as a broadcast surface application to dormant established crops of alfalfa and sainfoin for control of certain grass and broadleaf weeds. Do not apply SENCOR DF after growth begins in the spring or before growth ceases in the fall. Do not apply to either alfalfa or sainfoin during the first growing season after seeding.

For information on applying SENCOR DF in fluid fertilizer solutions to alfalfa, refer to the appropriate section of this label.

For information on Commercial impregnation and application of SENCOR DF on dry bulk fertilizer, refer to the appropriate section of this label.

	Weeds Controlled:				
1/2 to 2/3 Lb SENCOR DF/acre	2/3 to 1 1/3 Lb SEI	NCOR DF/Acre	1 1/3 Lb SENCOR DF/Acre		
Cheetgrees (downy breme) (Bremus secolinus)	Broadleaves Chickweed, Common (Stallaria media) Flixweed (Descurainia sophia) Henbit (Lamium amplexicaula) Kochia (Kochia scoperia) Meadow Salsity (Tregopogon pratensis) Mustard, Blue (Chlorispora tenella) Mustard, Tansy (Descurainia pinneta) Pepperweed, Virginia (Lapidium virginicum) Shapherdapursa (Capsalla bursa-pastoris) White Cockle (Melandrium album) Wild Buckwhest (Polygonum convolvulus) Yellow Rocket (Barberse vulgaris)	Grasses Smooth Brome (Stellerie media) Wild Osts (Avena fatue)	Breadleavee Dandelion (Taraxacum officinale)	Graces Barnyardgrase (Echinochlos crus-galli) Bluegrase (Poe annue) Foxtail Barley (Hordeum jubatum)	

	RECOMMENDED BROADCAST APPLICATIONS				
CROP	SENCOR DF Lb/Acre	REMARKS			
Alfalfa and Sainfoin (California Only)	1/2 to 1 1/3	Select the proper dosage according to weeds known to be present in the field to be treated. Apply specified dosage in 20 to 40 gallons of water per acre with ground spray equipment or 3 to 10 gallons of water per acre with aerial spray equipment fitted with nozzles suitable for broadcast applications of herbicides. Treat only dormant established crops of alfalfa and sainfoin. Injury may occur to alfalfa if SENCOR DF is applied earlier than 12 months after seeding. Do not apply after Spring growth begins or before growth ceases in in the Fall. Do not graze or harvest within 28 days after application. At the 1 1/3 lb/acre rate, SENCOR DF may be used for suppression of curly dock.			

FOR USE ON MIXED STANDS OF ALFALFA AND GRASSES: Rates of 2/3 to 1-1/3 lb of SENCOR DF per acre will provide partial reduction of forage grass stands. These rates may be used to reduce forage grass stands to prevent crowding out of alfalfa. Higher rates will severely reduce forage grass stands.

Do not apply with aerial spray equipment when wind speed is greater than 10 mph. Do not apply when weather conditions favor spray drift and/or when sensitive cool season crops, such as cole crops, onions, peas, or strawberries, are present in adjacent fields. Applications should not be made when weather conditions favor spray drift, especially in areas where wheat is growing on coarse textured soils in adjacent fields, or injury may occur.

ALFALFA SENCOR plus Gramoxone Tank Mix

Colorado, Idaho, Montana, Nevada, Oregon, Utah, Washington, Wyoming and the following California counties: Del Norte, Lassen, Modoc, Nevada, Plumas, Shasta, Sierra, and Siskiyou.

APPLICATION: SENCOR DF plus Gramoxone Extra herbicide tank mix application is recommended for use, during the dormant season, in aerial or ground spray equipment as a broadcast surface application to established alfalfa for the control of certain grass and broadleaf weeds. Do not apply SENCOR/Gramoxone tank mix to growth that is more than 2 inches tall. Apply once per season. Do not apply following cuttings during growing season. Use a minimum of 10 gallons of water per acre with aerial spray equipment and a minimum of 20 gallons of water per acre with ground spray equipment. Add a non-ionic spreader at label rates to the spray solution.

Weeds Controlled: SENCOR DF plus Gramoxone Extra (1-1/5 to 1-3/5 pt/acre) tank mix application will control established weeds. Gramoxone controls weeds by contact activity.

1/3 to 1/2 Lb of SENCOR DF Per Acre Common Chickweed

1/2 to 1 Lb of SENCOR DF Per Acre
Bluegrass
Downy brome
Henbit
Japanese brome
Cheat
Shepherdspurse
Rescuegrass
Field pennycress

Use SENCOR DF at 2/3 to 1 Lb/Acre for control of the following weeds:

Ryegrass Sow thistle Groundsel Smooth brome Wild oats Blue mustard Tansy mustard Flixweed Kochia Meadow salsify Pepperweed
Jim Hill mustard
Green foxtail
Yellow rocket
White cockle

Wild buckwheat Prickly lettuce Little barley Redroot pigweed

Common lambsquarters Marestail (Horseweed) Rough fleabane

	RECOMMENDED APPLICATIONS				
DOSAGE/ACRE	REMARKS				
SENCOR DF 1/3 to 1 Lb	Apply specified dosages of SENCOR and Gramoxone in at least 10 gallons of water per acre with aerial equipment or at least 20 gallons of water per acre with ground equipment. Do not apply this tank mix to alfalfa growth if more than 2 inches tall. For best weed control, apply when				
Plus	broadleaf weeds and grasses are 1-6 inches tall and are actively growing. Care should be taken to avoid overlaps. Do not apply more than 2/3 lb of SENCOR DF per acre on loamy sand soils.				
Gramoxone Extra	Reduced weed control may occur when extended dry conditions follow application of SENCOR.				
1 1/5 to 1 3/5 Pt	Crop injury may occur if alfalfa is under stress conditions such as diseases, insect infestations, drought or winter injury or if SENCOR is applied to alfalfa earlier than 12 months after seeding.				

FOR USE ON MIXED STANDS OF ALFALFA AND GRASSES: Rates of 2/3 to 1 lb of SENCOR DF per acre will provide partial reduction of forage grass stands. These rates may be used to reduce forage grass stands to prevent crowding out of alfalfa.

Do not graze or harvest within 42 days after application.

In areas west of the Rockies, avoid the use of SENCOR on soils with calcareous surface, soils with high levels of lime or sodium, and with a pH greater than 8.2.

Do not apply when weather conditions favor spray drift. Aerial application should not be made when wind speed is greater than 10 mph.

Do not use on sand soil.

Refer to the Gramoxone Extra label for additional directions, weed species controlled and precautions.

Post Dormant Application of SENCOR Impregnated on Dry Fertilizer Only

SENCOR DF may be applied after dormancy has broken, but prior to three inches of new alfalfa shoot growth, only when impregnated on dry fertilizer in Connecticut, Illinois, Indiana, Iowa, Kansas, Kentucky, Michigan, Minnesota, Nebraska, New Mexico, New York, Ohio, Oklahoma, Pennsylvania, South Dakota, Tennessee,

Texas and Wisconsin. Apply at rates of 1 to 1 1/3 lb per acre as directed on this label for application during dormancy. Apply only when alfalfa foliage is dry or crop injury may occur. When using this application method, do not harvest or graze treated alfalfa for 60 days after application.

ALFALFA Non-Dormant, Non-Winter Hardy Varieties (Arizona Only)

SENCOR DF is recommended as a broadcast surface application to established crops of non-dormant alfalfa varieties for preemergence and postemergence control of

certain winter annual weeds following either a fall or winter sheep grazing/green-chop harvest.

Weeds Controlled:

Mouse barley
Nettleleaf goosefoot
(Malva) Prickly lettuce
Spiny sowthistle

Silversheath knotweed London rocket (mustard) Shepherdspurse Field pepperweed Lambsquarters
Little mallow (cheeseweed)
Littleseed canarygrass

	RECOMMENDED APPLICATIONS				
CROP SENCOR DF		REMARKS			
Alfalfa Non-Dormant, Non-Winter Hardy Varieties	1/2 to 2/3	Apply specified dosage by aerial or ground spray equipment in 7 to 40 gallons of water per acre. Treat established alfalfa stubble after fall or winter sheep grazing or green-chop harvest and prior to the time regrowth is 2" tall. Alfalfa foliage present at time of application can exhibit yellowing. Injury may occur to alfalfa in areas of high salt concentration where the crop is stunted and/or has a poorly developed root system, or if alfalfa is under stressed growing conditions such as diseases, insect infestations, or drought. For most effective post-emergence weed control, treatment should be made before weeds are 2" tall or before leaf rosettes are 2" wide. For maximum control, rainfall (1/4" or more) or irrigation is necessary within 30 days of treatment, however, do not flood irrigate within 2 days after treatment. Use 1/2 lb SENCOR on sand soil when only mustard, goosefoot, lambsquarters, or canary grass are the weeds to be controlled. Do not apply earlier than 6 months after seeding. Do not graze or harvest within 28 days after application.			

SPECIAL PRECAUTIONS: Maintain continuous mechanical agitation in the spray tank to insure a uniform spray mixture.

Do not apply with aerial spray equipment when wind speed is greater than 10 mph. Do not apply when weather conditions favor spray drift and/or when sensitive cool

season crops, such as cole crops, onions, peas or strawberries, are present in adjacent fields. Applications should not be made when weather conditions favor drift especially in areas where wheat is growing on coarse textured soils in adjacent fields, or injury may occur.

ASPARAGUS (Established)

SENCOR DF is recommended for use in aerial or ground spray equipment or sprinkler irrigation (center pivot, lateral move, or solid set) systems as a single preemergence broadcast application or as a split application consisting of a preemergence broadcast application followed by a post harvest broadcast application.

Refer to the "General Information" section of this label for directions.

Weeds Controlled: SENCOR DF, applied to established asparagus according to directions, will effectively control:

Broadleaves:

Grasses:

Chickweed, Common

(Stellaria media)

Crabgrass (Digitaria spp.)

Jimsonweed

Foxtails

(Datura stramonium)
Lambsquarters

(Setaria spp.) Sandbur, Field

(Chenopodium album)

(Cenchrus pauciflorus)

Pigweed, Redroot

(Amaranthus retroflexus)

Ragweed, Common (Ambrosia artemisiifolia)

Smartweed, Pennsylvania (Polygonum pensylvanicum)

Sorrel, Red

(Rumex acetosella)

Velvetleaf

(Abutilon theophrasti)

CROP	SENCOR DF Lb/Acre	REMARKS
Asparagus	1 1/3 to 2 2/3	PREEMERGENCE APPLICATION ONLY Make a single surface application in early Spring before asparagus spears of ferns emerge. If the field is to be disked, apply SENCOR DF after disking but before the crop emerges. Use the lower rate for control of the broadleaf weeds listed above. Use the higher rate in fields with a history of severe infestations of grasses and for maximum residual control. Do not apply within 14 days of harvest.
	2/3 to 1 1/3 preemergence plus 1 1/3 to 2	SPLIT APPLICATION PREEMERGENCE AND POST HARVEST Preemergence Application: Apply before asparagus spears or ferns emerge If the field is to be disked, apply after disking but prior to crop emergence Do not apply within 14 days of harvest.
	post harvest	Post Harvest Application: Apply after last harvest of the season but prio to emergence.
		The lower combination rates may be used for control of common ragweed lambsquarters, redroot pigweed, and red sorrel. Use the highe combination rates for other ends listed or in fields with severe grast infestations or for maximum post harvest control of emerged weeds.

SPECIAL PRECAUTIONS (Asparagus): Do not use on newly seeded asparagus nor on young plants during the first growing season after setting crowns.

DO NOT APPLY POST HARVEST APPLICATIONS UNTIL AFTER THE LAST HARVEST OF SPEARS.



CARROTS

Special Conditions of Sale Provision for Use on Carrots: The following directions for use were developed under the direction of IR-4 (government minor crops use program). As such the testing was done independently from the testing program of Miles, Inc. Buyer is advised that Miles makes no assurances regarding satisfaction with the product and all risks of crop injury or product performance are assumed by the Buyer.

Apply SENCOR herbicide with ground equipment as specified below under "Recommended Applications". For effective control of broadleaf weeds with postemergence applications, apply SENCOR before weeds are 1 inch in height or diameter. Thorough spray coverage is essential for adequate weed control.

Do not use air blast or other high pressure spray equipment to make postemergence applications of SENCOR. Refer to the appropriate section of this label for additional information regarding spray equipment, dilution rates, mixing, sprayer cleanup, restrictions, container disposal and cautions.

Refer to "Mixing" under the "General Information" section on the front of this label.

specific application information *General Information" and "Application" sections at the front of this label.

WEEDS CONTROLLED: SENCOR DF applied to carrots according to directions will effectively control:

Carpetweed (Mullugo verticillata) Galinsoga (Galinsoga parviflora) Horseweed (Conyza canadensis) Lambsquarters, Common Shepherdspurse

(Chenopodium album) Mustard, Wild

(Sinapis arveasis)

Pigweed, Redroot (Amaranthus retroflexus) Pigweed, Smooth 'Amaranthus hybridus) Prickly Lettuce (Lactuca serriola)

(Capsella bursa-pastoris)

Pineappleweed

(Matricaria matricarioides)

RECOMMENDED APPLICATIONS					
CROP SENCOR DF Lb/Acre		REMARKS			
Carrots	1/3	Apply specified dosage per acre as a broadcast spray over the tops of carro plants. Application should be made after carrots have formed 5-6 true leave but before weeds are 1 inch in height or diameter. If needed, a second application may be made after an interval of at least 3 weeks. Application may be made up to 60 days of harvest.			

SPECIAL PRECAUTIONS: Do not apply to carrots grown for seed.

Do not apply within 3 days after periods of cool, wet or cloudy weather or crop injury will occur.

Do not apply SENCOR within 3 days of any other chemical unless specified on this label.

Do not apply on very hot days or excessive crop injury will result.

Do not apply until carrots have at least 5-6 true leaves. Earlier applications will result in excessive crop damage.

Crop injury or delayed maturity may result from applications of SENCOR if carrots are growing under stress conditions such as periods of drought or cool, wet and cloudy weather preceding application.

Following an application of SENCOR DF, chlorosis (yellowing) and burning of the leaf tissue may occur.

For newly introduced varieties of carrots with unknown tolerance to SENCOR, treat only a small area to determine if SENCOR can be used without injury to the crop.

FIELD CORN

(IOWA KANSAS, MISSOURI, NEBRASKA, AND SOUTH DAKOTA ONLY)

SENCOR DF is recommended for the added effect on the control of certain broadleaf weeds in corn when applied preemergence in a tank mix combination with labeled rates of Lasso plus atrazine, Lasso plus Bladex[®], Dual plus atrazine, or Dual plus Bladex. Refer to the appropriate product labels for weeds controlled by these combinations.

SENCUR DF in each of the tank mix combinations will control the following weeds:

Lambsquarters
(Chenopodium album)
Pigweed, Redroot (carelessweed)
(Amaranthus retroflexus)
Smartweed, Pennsylvania
(Polygonum pensylvanicum)
Velvetleaf
iAbutilun theophrasti)

MIXING: Select proper dosages based on soil type shown below. Fill the spray tank 1/4 to 1/3 full with clean water and add SENCOR DF to the spray tank first. Mix thoroughly and then add atrazine or Bladex to the spray tank. Add water to fill spray tank to desired level. Mix thoroughly and then add Lasso or Dual to the spray tank. Maintain sufficient agitation during mixing and spraying operations to insure a uniform spray mixture.

APPLICATION: For specific application information see the "General Information" section in the front of this label.

RATES PER ACRE:		ENDED BROADO					
SOIL TEXTURE	SENCOR DF	LASSO 4EC	or	DUAL 8EC	ATRAZINE 4L or 80 WP	or	BLADEX 4L or 80 WP
MEDIUM (Loam, silt loam, silt, sandy clay, sandy clay loam)	1/3 Lb	1.5 to 2.0 Qt		1.5 to 2.0 Pt	0.75 to 1.5		1.25 to 2.5 Qt of 4L or 1.5 to 3.1 L of 80 WP
FINE (Silty clay, silty clay loam) clay, clay loam)	1/3 Lb	2.0 to 2.5 Qt		2.0 to 2.5 Pt	0.75 to 1.5 Qt of 4L or 0.95 to 1.9 Lb of 80 WP		1.5 to 3.0 Qt of 4L or 1.75 to 3.79 Lb of 80 WI

Follow the Lasso, Dual, Bladex, or atrazine labels for use rates on specific soil textures and organic matter content. Not recommended for use on muck soils as reduced weed control may result.

SPECIAL PRECAUTIONS (Field Corn): Not for use on coarse textured soils or soils containing less than 2% organic matter content.

Do not use on soils having a calcareous surface or high in lime or sodium and/or a pH of 7.0 or higher.

Corn seed should be planted 1-1/2 inches deep.

Use in hybrid seed corn production fields only if both parents are known to be tolerant to SENCOR DF and other herbicides used.

Observe all cautions and limitations on labeling of all products used in mixtures.

GARBANZO BEANS (Chickpeas) ideho, Oregon and Washington Only

Special Conditions of Sale for Use on Garbanzo Beans (Chickpeas): The following directions for use were developed under the direction of IR-4 (government minor crops use program). As such the testing was done independently from the testing program of Miles Inc. Buyer is advised that Miles makes no assurances regarding satisfaction with the product and that all risks of crop injury or product performance are assumed by the Buyer.

SENCOR herbicide is recommended as a preemergence application for the suppression of certain broadleaf weeds in garbanzo beans.

WEEDS SUPPRESSED:*

Common Chickweed Dog Fennel (Mayweed) Field Pennycress

Henbit

Shepherdspurse Wild Mustard Pigweed

Common Lambsquarters

*Suppression is a reduction in weed size and growth compared to a non-treated area in the same field. SENCOR used alone will not control triazine resistant weed species.

RECOMMENDED APPLICATIONS					
CROP SENCOR DF Lb/Acro		REMARKS			
Garbanzo beans	1/3 to 1/2	Apply specified dosage in a single preemergence application using 10 to 40 gallons of water per acre with ground spray equipment. Apply before or after planting but before crop emergence. Thorough incorporation, either by rainfall or by mechanical means, is essential for weed suppression. Under dry conditions, incorporate SENCOR into the top 1 to 2 inches of soil with spike harrows, or similar shallow incorporation equipment, then cross harrow to insure uniform soil incorporation. Where soil surface is moist at the time of application and rain follows before weed emergence, a broadcast application should provide adequate weed suppression. Use the higher rate on fine textured soils (high in clay or organic matter) and in fields with a history of high weed populations.			

SPECIAL PRECAUTIONS: Crop injury may result if crop is under stress conditions caused by cold weather, poor soil fertility, disease or insect damage.

Crop injury may result if application is followed by heavy rain. Avoid application of more than 1/2 inch of irrigation within one month after application of SENCOR, or crop injury may occur.

Do not use on coarse-textured soils, sandy soils or any soil with less than 1.5% organic matter. Do not use on clay knobs or poorly covered subsoils.

Do not apply preemergence on shallow seedings less than 2 inches deep.

Do not graze or feed treated vines to livestock within 40 days after application.

Maintain continuous spray tank agitation to keep material in suspension. Avoid overlapping of spray swaths and shut off spray booms while turning, slowing or stopping, or crop injury will occur.

NOTE: This treatment may cause some chlorosis or minor necrosis. Because garbanzo bean varieties may vary in their susceptibility to SENCOR, determine crop tolerance prior to adoption as a field scale practice to prevent possible injury.

LENTILS AND DRY FIELD PEAS (Idaho, Montana, Oregon and Washington)

SENCOR herbicide is recommended as a preemergence and postemergence application for the suppression of certain broadleaf weeds in lentils and dry field peas.

WEEDS SUPPRESSED*
Common Chickweed**
Lambsquarters
Dog Fennel
Shepherdspurse**
Field Pennycress
Wild Mustard
Henbit**

*Suppression is a reduction in weed size and growth compared to a non-treated area in the same field.

* * Preemergence application only.

PREEMERGENCE APPLICATION

Make a single preemergence application of SENCOR DF at 1/3 to 1/2 lb per acre per crop year. Apply in 20 or more gallons of water per acre with ground spray equipment or in 5 or more gallons of water per acre with aerial spray equipment. Apply SENCOR DF before or after planting, BUT BEFORE CROP GERMINATES. Thorough incorporation, either by rainfall or by mechanical means, is essential for weed suppression. Under dry conditions, incorporate SENCOR DF into the top 1 to 2 inches of soil with spike harrows, or similar shallow incorporation equipment, then cross harrow to insure uniform soil application. Where soil surface is moist at the time of application and rain follows before weed emergence, a broadcast application should provide adequate weed suppression.

Use the higher rate on fine-textured soils (high in clay or organic matter) and in fields with a history of high weed populations.

POSTEMERGENCE APPLICATION

Use 1/6 to 1/4 lb of SENCOR DF per acre on lentils and spring peas. On winter peas, use 1/4 to 1/3 lb of SENCOR DF per acre. For suppression of dog fennel, use 1/3 lb SENCOR DF per acre. Apply specified dosage in 20 or more gallons of water per acre with ground spray equipment or in 5 or more gallons of water per acre with aerial spray equipment. Do not exceed 40 psi with ground spray equipment. Apply as a broadcast spray when weeds are small (less than 2 inches in height or diameter) and before crop is 6 inches tall.

One postemergence application may be made per seasop

Temporary chlorosis of crop may occur. There is an abused risk of crop injury if a posternergence application is made following a previous metribuzin application.

Do not apply over very moist soils or wet crop foliage. Do not apply postemergence applications within 3 days after periods of cool, wet, or cloudy weather or crop injury may occur.

Do not apply within 24 hours of treatment with other pesticides.

SPECIAL PRECAUTIONS (All Applications): Crop injury may result if crop is under stress conditions caused by cold weather, low fertility, disease or insect damage.

Crop injury may also result is application is followed by heavy rain.

Do not use on coarse-textured soils, sandy soils or any soil with less than 1.5% organic matter.

Do not apply to "Estin" lentils.

Do not use on clay knobs or poorly covered subsoils.

Do not apply on shallow seedings less than 2" glosp (preemergence only).

Do not apply within 50 days of harvest of peas, or within 75 days of harvest of lentils. Do not graze or feed treated vines to livestock within 40 days after application.

Maintain continuous spray tank agitation to keep material in suspension. Avoid overlapping and shut off spray booms while turning, slowing or stopping, or crop injury will occur.

NOTE: This treatment may cause some chlorosis or minor necrosis. Because lentil and pea varieties may vary in their susceptibility to SENCOR DF, determining crop tolerance prior to adoption as a field scale practice is suggested to prevent possible injury. For additional precautions, restrictions, limitations, and sprayer clean-up information refer to the appropriate sections of this label.

LENTILS (North Dakota Only)

SENCOR herbicide is recommended as a preemergence and postemergence application for the suppression of certain broadleaf weeds in lentils.

WEEDS SUPPRESSED*

Common Chickweed**
Lambsquarters
Dog Fennel**
Shepherdspurse**
Field Pennycress
Wild Mustard
Henbit**

*Suppression is a reduction in weed size and growth compared to a non-treated area in the same field.

PREEMERGENCE APPLICATION

A single preemergence application at 1/3 to 1/2 lb of SENCOR DF per acre in 20 to 40 gallons of water per acre with ground spray equipment may be made per crop year. Apply SENCOR DF before or after planting, BUT BEFORE CROP GERMINATES. Thorough incorporation, either by rainfall or by mechanical means, is essential for weed suppression. Under dry conditions, incorporate SENCOR DF into the top 1 to 2 inches of soil with spike harrows, or similar shallow incorporation equipment, then cross harrow to insure uniform soil incorporation. Where soil surface is moist at the time of application and rain follows before weed emergence, a broadcast application should provide adequate weed suppression.

Use the higher rate on fine-textured soils (high in clay or organic matter) and in fields with a history of high weed populations.

POSTEMERGENCE APPLICATION

Apply 1/6 to 1/4 lb of SENCOR DF in 20 to 40 .gallons of water per acre and not over 40 psi with ground spray equipment as a broadcast spray when weeds are small (less than 2 inches in height or diameter) and before crop is 6 inches tall.

One postemergence application may be made per season.

Temporary chlorosis of crop may occur. There is an added risk of crop injury if a postemergence application is made following a previous metribuzin application.

Do not apply over very moist soils or wet crop foliage. Do not apply postemergence within 3 days after periods of cool, wet, or cloudy weather or crop injury may occur.

Do not apply within 24 hours of treatment with other pesticides.

SPECIAL PRECAUTIONS (All Applications)

Crop injury may result if crop is under stress conditions caused by cold weather, low fertility, disease or insect damage.

Crop injury may also result if application is followed by heavy rain.

Do not use on correctextured soils, sandy soils, or any soil with less than 1.0% organic matter.

Do not apply to "Estin" lentils.

Do not use on clay knobs or poorly covered subsoils.

Do not apply on shallow seedings less than 2" deep (preemergence only).

Do not apply within 75 days of harvest. Do not graze or feed treated vines to livestock within 40 days after application.

Maintain continuous spray tank agitation to keep material in suspension. Avoid overlapping and shut off spray booms while turning, slowing or stopping, or crop injury will occur.

NOTE: This treatment may cause some chlorosis or minor necrosis. Because lentil varieties may vary in their susceptibility to SENCOR DF, determining crop tolerance prior to adoption as a field scale practice is suggested to prevent possible injury.

For additional precautions, restrictions, limitations, and sprayer clean-up information refer to the appropriate sections of this label.

^{* *} Preemergence application only.

SUGARCANE (Hawaii Only)

SENCOR, a selective herbicide, is effective as a preemergence and an early postemergence broadcast application for control of certain grass and broadleaf weeds. When applied as a spot treatment, it also provides excellent control of perennial grasses and broadleaves.

Ground Application: SENCOR DF should be mixed by filling the spray tank half full of clean water. Then add the recommended amount of SENCOR DF to suit the total tank capacity and the rate of application per acre (preferably 25 to 35 gallons per acre). Complete filling the tank and maintain sufficient agitation during mixing and spraying to insure a uniform spray mixture.

Aerial Application: SENCOR DF is recommended for use in aerial spray equipment as a preemergence or postemergence application to irrigated sugarcane. Aerial spray equiption should be calibrated to apply the proper amount of SENCOR DF in 7 to 10 gallons of spray mixture per acre.

SENCOR DF applied preemergence or postemergence to the sugarcane as a broadcast spray or spot treatment will effectively control the following when weeds are less than 3 inches in height.

Weeds Controlled in Irrigated and Non-irrigated Sugarcane:

Broadleaves
Amaranth, Spiny
(Amaranthus spinosus)
Euphorbia, Wild
(Euphorbia spp.)
Fireweed
(Erechtites hieracifolius)
Floras paintbrush
(Emilia sonochifolia)
Spurge, Garden
(Euphorbia hirta)

(Euphorbia glomerifera)

Spurge, Graceful

Grasses
Crabgrass
(Digitaria spp.)
Guineagrass
(Panicum maximum)
Plushgrass
(Chloris radiata)
Ricegrass
(Oryzopsis hymenoides)
Wiregrass
(Eleusine indica)

Weeds Controlled in Irrigated Sugarcane Only:

Broadleaves
Amaranth, Spleen
(Amaranthus dubius)
Haole Koa
(Leucaena leucocephala)
Hialoa
(Waltheria americana)
Hilahila
(Mimosa pudica)
Purslane, Common
(Portulaca oleracea)
Rattlepod
(Crotalaria spectabilis)

Grasses
Alexandergrass
(Brachiaria plantaginea)
Bristly foxtail
(Setaria verticillata)

Weeds Controlled in Non-irrigated Sugarcane Only:

Broadleaves
Ageratum
(Ageratum conyzoides)
Richardia
(Richardia brasiliensis)
Tarweed
(Cuphea carthagenesis)

SUGARCANE (Hawaii Only) Continued

RECOMMENDED BROADCAST APPLICATIONS				
CROP	SENCOR DF Lb/Acre	REMARKS		
Sugarcane (Hawaii Only)	2 2/3 to 5 1/3 (non-irrigated) 5 1/3 to 8 (irrigated)	PREEMERGENCE (Irrigated and non-irrigated sugarcane): Apply specified dosage per acre as a broadcast spray to the soil surface. Applications should be made within two weeks after planting prior to cane emergence or shortly after emergence (spike stage). OR		
		EARLY POSTEMERGENCE (Irrigated and non-irrigated sugarcane): Apply specified dosage per acre as a broadcast spray over the cane. Application may be delayed as long as 4 to 6 weeks after planting provided weeds are less than 3 inches in height.		
		OR		
	2 2/3 to 5 1/3	POSTEMERGENCE: Apply specified dosage per acre as a broadcast spray to control weeds prior to "close in" time when cane shades out the weed growth.		
	3 1/3 to 6 2/3	SPOT TREATMENT: Apply specified dosage in 30 to 50 gallons of finished spray per acre. Spot treatments may be used to control weeds in missed areas, corners of fields, or areas of hard to control weeds.		

NOTE: Do not apply more than 10-2/3 lb of SENCOR DF (8 lb active ingredient)/ acre per crop cycle regardless of the method of application. The last application may be made up to 17 months of harvest.

SPECIAL PRECAUTIONS: Do not use treated foliage for feed or forage.

SUGARCANE (Louisiana and Texas Only)

Preemergence and postemergence applications of SENCOR DF with aerial or ground spray equipment are recommended for control of the following weeds in sugarcane in Louisiana and Texas:

Broadleaves

Amaranth, Spiny
(Amaranthus spinosus)
Bindweed, Field

(Convolvulus arvensis)

Chickweed

(Cerastium vulgatum)

Henbit

(Lamium amplexicaule)

Lambsquarters

(Chenopodium album)

London rocket (Sisymbrium Irio)

Marestail

(Conyza canadensis)

Mustard, Wild

(Brassica kaber)

Pigweeds

(Amaranthus spp.)

Purslane

(Printulaca oleracea)

Scwthistle

(Sonchus spp.)

<u>Grasses</u>

Broadleaf Signalgrass

(Brachiaria platyphylla)

Crabgrass

(Digitaria spp.)

Foxtails

(Setaria spp.)

Johnsongrass, Seedling

(Sorghum haleperise)

Oats, Winter

(Avena spp.)

Wof 72.

SUGARCANE (Louisiana and T.exas Only) Continued

RECOMMENDED APPLICATIONS				
CROP	SENCOR DF Lb/Acre	REMARKS		
Sugarcane (Louisiana and Texas only)	2 to 4	BROADCAST: Apply specified dosage per acre using 20 to 30 gallons of water with ground equipment or 5 gallons of water with aircraft spray equipment. Apply as a broadcast spray during the Fall after planting or to the stubble after harvest. Make a second application early in the Spring.		
	1 to 2	BAND: Apply specified dosage in 10 to 20 gallons of water per acre in a 30 to 36 inch band over the row during the Fall after planting or to the stubble after harvest. Make a second application early in the Spring.		

SPECIAL PRECAUTIONS (Louisiana and Texas only): Do not use treated foliage for feed or forage.

Use the higher rate on heavy clay soil and soil with a high percentage of organic matter. If necessary, a third application may be made in late Spring at layby. Do not apply within 60 days of harvest.

SUGARCANE (Florida Only)

Postemergence over-the-top or directed spray applications of SENCOR DF are recommended for the control of the following weeds in sugarcane in Florida.

Broadleaves	Grasses
Amaranth, Spiny (seedling) (Amaranthus spinosus) Butterweed (Cressleaf groundsel) (Senecio glabellus)	 Crabgrass, large (Digitaris sanguinalis) Foxtail, bristlegrass (Setaria magna) Goosegrass
Cudweed (Gnaphalium spp.)	(<i>Eleusine indica</i>) Panicum, broadleaf
Pursiane (Portulaca oleracea)	(<i>Panicum adspersum</i>) Signalgrass, Broadleaf (<i>Brachiaria platyphylla</i>)

^{*}Best control is achieved when applications are made when this weed is less than 4" in diameter.

RECOMMENDED BROADCAST APPLICATIONS					
CROP	SENCOR DF Lb/Acre	REMARKS			
Sugarcane (Florida Only)	1 1/3 to 2 2/3	GROUND APPLICATION: SENCOR DF may be used in one or two applications with a minimum of 14 days between each application. Apply when weeds are less than 6 inches tall in 10 to 40 gallons of spray mixture per acre. POSTEMERGENCE BROADCAST OR BAND: Apply over the top of stubble or plant cane while sugarcane is less than 14 inches tall. POSTEMERGENCE DIRECTED SPRAY: Apply to sugarcane that is a minimum of 14 inches tall and before row closing.			
	1 1/3 to 2	AERIAL APPLICATION: Apply when weeds are less than 4 inches tall in 5 to 10 gallons of spray mixture per acre. Apply to stubble or plant cane while the sugarcane is less than 14 inches tall.			

SENCOR PLUS Atrazine TANK MIX: SENCOR DF may be used with atrazine as a preemergence or postermergence (before row closing) application to sugarcane. Rates for SENCOR DF are 1 to 2 2/3 lb/acre and atrazine 80% WP (4L) are 2 1/2 to 5 lb/acre (2 to 4 qt/acre). For additional information on precautions, instructions, limitations, application, and weeds controlled, refer to this label and the atrazine label.

SPECIAL PRECAUTIONS (Florida only): Do not use more than 2 2/3 to per acre in a single growing season.

Do not use on sand soils.

Spray contact with sugarcane foliage may result in minor leaf margin chlorosis and/or necrosis.

Do not apply within 60 days of harvest. Do not use treated crop for feed or forage.

Avoid spray overlaps or variations in application speed that may result in insufficient or excessive rates of application.

TOMATOES

Apply SENCOR herbicide with ground equipment to seeded and transplanted tomatoes as specified below under "Recommended Applications".

For effective control of grasses and broadleaf weeds with postemergence applications, apply SENCOR DF before weeds are 1-inch tall. Thorough spray coverage on weed foliage is essential for adequate control with posternergence applications.

Do not use air blast or other high pressure spray equipment to make postemergence applications of SENCOR DF. Refer to the appropriate section of this label for additional information regarding spray equipment, dilution rates, mixing, sprayer cleanup, restrictions, container disposal and cautions.

For specific application information see the "General Information" section in the front of this label.

WEEDS CONTROLLED: PREPLANT INCORPORATED APPLICATIONS - TRANSPLANT TOMATOES ONLY

Broadleaves
Galinsoga
(Galinsoga spp.)

Lambsquarters (Chenopodium album)

*Pigweed, Redroot
(Amaranthus retroflexus)

*Purslane, Common (Portulaca oleracea)

Grasses
*Goosegrass
(Eleusine indica)

Preplant incorporated applications applied as directed will suppress foxtails, panicums and barnyardgrass.

SENCOR/Treflan Tank Mix: This tank mix combination applied preplant incorporated as directed on this label will control the weeds listed above plus those weeds listed on the Treflan label.

POSTEMERGENCE APPLICATIONS--ESTABLISHED TOMATOES

For effective control of weeds with postemergence applications, apply SENCOR DF before weeds are 1-inch tall.

Broadcast Sprays - 1/3 to 1/2 Lb SENCOR DF/Acre

Directed Sprays 2/3 to 1 1/3 Lb SENCOR DF/Acre

<u>Broadleaves</u>

Carpetweed

(Mollugo verticillata)

Fumitory

(Fumaria officinalis)

Galinsoga

(*Galinsoga* spp)

*Jimsonweed

(Datura stramonium)

*Ladysthumb

(Polygonum persicaria)

Lambsquarters

(Chenopodium album)

Mustard, Wild

(Brassica kaber)

Pigweeds

(Amaranthus spp.)

Pursiane

(Portulaça oleracea)

*Ragweed, Common

(Ambrosia artemisiifolia)

*Smartweed, Pennsylvania

(Polygonum pensylvanicum)

Toadflax

(Linaria spp.)

* Velvetleaf

(Abutilon theophrasti)

Grasses

*Foxtail, Yellow

(Setaria glauca)

Goosegrass

(Eleusine indica)

Plus Weeds Listed Under Broadcast

Sprays

*For optimum control of these weeds, use the highest rate recommended on the label for the type of application to be made. Repeat postemergence applications may be needed for best control.

TOMATOES (Continued)

Postemergence applications as directed on this label will suppress barnyardgrass and crabgrass when these weeds are less than 1-inch tall.

RECOMMENDED BROADCAST APPLICATIONS			
CROP	SENCOR DF *Lb/Acre	REMARKS	
Tomatoes 1/3 to 2/3		PREPLANT INCORPORATEDTRANSPLANT TOMATOES ONLY (EXCEPT CALIFORNIA): Apply specified dosage in 10 to 40 gallons of water per acre as a broadcast spray to the soil surface immediately before transplanting. Incorporate to a depth of 2 to 4 inches with equipment capable of uniformly mixing the chemical into the soil. This application may be made alone or in a tank mix combination with Treflan E.C. Refer to the Treflan labe for specific rate of application and for additional precautions and restrictions for tomatoes.	
	1/3 to 1/2	POSTEMERGENCE BROADCAST SPRAY-ESTABLISHED TOMATOES: Apply specified dosage in 20 to 75 gallons of water per acre as a broadcast spray, or apply in 1/4 to 3/4 inch of water (use 1/4 to 1/2 inch of water or sandy soils) per acre as a continuous injection in center pivot and lateral move systems or in the last 15 to 30 minutes of set in permanent solid set sprinkler systems, over the plants in single or multiple applications with a minimum of 14 days between treatments. For transplanted tomatoes do not apply within 14 days of transplanting. Transplants must have recovered from transplant shock and new growth evident. Do not apply to tomatoes within 24 hours of application of other pesticides. Do not tank mix with other pesticides. (See "Special Precautions" below.)	
	2/3 to 1-1/3	POSTEMERGENCE DIRECTED SPRAYESTABLISHED TOMATOES: Apply specified dosage in 20 to 75 gallons of water per acre as a directed spray in single or multiple applications with a minimum of 14 days between treatments. Avoid contacting tomato foliage with spray. This method of treatment is recommended for use in fields with a history of severe weed pressure or in fields infested with hard-to-control weeds. For transplanted tomatoes, do not apply within 14 days of transplanting. Transplants must have recovered from transplant shock and new growth evident. Do not apply to tomatoes within 24 hours of application of of other pesticides. (See "Specia Precautions" below.) When banding see the appropriate section in the front of this label.	

SPECIAL PRECAUTIONS (Tomatoes): Do not apply more than a total of 1 1/3 to SENCOR DF per crop season.

Do not apply the total amount of 1 1/3 lb SENCOR DF within a time span of less than 35 days, except in the case of directed sprays.

Allow at least 14 days between applications, regardless of dosage or method of application.

Do not apply within 7 days of harvest.

Do not apply within 3 days after periods of cool, wet or cloudy weather, or crop injury will occur.

Do not use hot caps on tomatoes within 7 days before or at any time after application of SENCOR DF. Do not treat seeded tomatoes until plants have reached the 5 to 6 leaf stage.

Crop injury or delayed maturity may result from broadcast or directed spray applications if tomatoes are growing under stress conditions such as periods of drought or cool, wet and cloudy weather preceding application.

For newly introduced tomato varieties with unknown tolerance to SENCOR, treat only a small area to determine if SENCOR DF can be used without injury to the crop.

DO NOT USE SENCOR DF ON TOMATOES IN KERN COUNTY, CALIFORNIA.

. CEREALS

(Spring and Winter Barley and Winter Wheat)

For suppression or control of certain grass and broadleaf weeds, apply SENCOR DF herbicide postemergence to barley (Winter and spring) and Winter wheat (see the appropriate section of this label for geographic limitations):

- 1. Barley (Spring and Winter) and Winter Wheat in Idaho, Montana, Nevada, Oregon, Utah, and Washington.
- 2. Dryland (Non-irrigated) Winter wheat in Kansas, Oklahoma and Texas.
- 3. Dryland (Non-irrigated) Winter wheat only (Arkansas, Georgia, Kentucky, Louisiana, Mississippi, Tennessee and Missouri "Bootheel").

Mixing: See the "General Information" section in the front of this label for specific mixing procedures. Do not tank mix SENCOR DF with pesticides other than those specified below. When tank-mixing, carefully follow the instructions on this label. Refer to the other product label registered for use on barley and wheat for additional directions, rates, weeds controlled and restrictions.

Application: Refer to the "General Information" section in the front of this label for detailed information on the application of SENCOR DF. Do not exceed the rates specified below.

Apply SENCOR DF when crop is healthy and actively growing. Weed control may not be observed for 2 to 4 weeks after application; under very dry conditions, weed control may not be apparent for 4 to 6 weeks. Moisture (at least 1/2 inch) is needed within 2 to 3 weeks after application to move SENCOR into the weed root zone. Lack of adequate moisture after application may result in poor control. Control or suppression of listed weeds is dependent on weed size. Control or suppression can be reduced if broadleaf weeds are taller than 1 inch or grasses have more than 2 leaves.

If SENCOR DF is applied more than once per crop season, allow at least 45 days between applications.

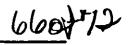
SENCOR DF may be tank mixed with Ally, Amber, Finesse, Glean, Harmony, Harmony Extra, 2,4-D, MCPA, Igran, Banvel, Bronate, or Buctril herbicides. Refer to the other product labels registered for use on cereals for additional directions, rates, and weed species controlled. Observe all cautions and limitations on labeling of all products used in mixtures.

Grazing and Harvesting Treated Crops: Wheat may be grazed 14 days following application, but do not harvest grain within 21 days after last application. Do not graze or harvest barley before crop maturity.

SPECIAL PRECAUTIONS (Cereals)

Crop injury may occur if SENCOR DF is applied:

- 1. When the crop is under stress such as Winter kill, frost damage, disease, drought or excessive moisture, or when these conditions follow the application.
- 2. In combination with fluid fertilizer.
- 3. Prior to the growth stage specified on this label.
- 4. To soils high in lime or sodium, a pH greater than 7.7, calcareous, gravelly, thinly covered or exposed subsoil areas.
- 5. Temporary chlorosis may occur after application to wheat, especially if frost occurs.



BARLEY AND WINTER WHEAT Idaho, Montana, Nevada, Oregon, Utah, and Washington

SENCOR DF herbicide is recommended for post-emergence application in Winter and Spring barley and Winter wheat.

Varieties approved for use of SENCOR herbicide include: Winter Wheat: Basin, Batum, Centurk, Cheyenne, Daws, Dusty, Faro, Gaines, Hatton, Hill 81, Hyak, Hyslop, Lewjain, Luke, Madsen, Malcom, McDermid, Moro, Neely, Norstar, Nugaines, Paha, Peck, Redwin, Sprague, Stephens, Tyee, Wanser, Weston, and Winalta.

Barley: Advance, Boyer, Clark, Compana, Hannchen, Hector, Hesk, Hudson, Lud, Luther, Kamiak, Klages, Olympic, Piroline, Steptoe and Triumph.

The following varieties have proven to be sensitive SENCOR and should not be treated: Winter Wheat: Wings, Winridge, and Yamhill. Avoid use on Spring wheat and Durum wheat varieties.

Glenn, Morex, Moravian 3, Larker, Summit. Bracken, Anheuser Busch 82601 and varieties with Morex parentage.

Varieties not listed: To avoid possible crop injury, contact a Miles representative or herbicide expert for a recommendation before treating any unlisted variety.

WEEDS CONTROLLED:

Broadleaves

Annual Polemonium (Jacob's Ladder) (Polemonium micranthum)

Chickweed, Common (Stellaria media) Conical Catchfly (Silene conica) Corncockie

(Agrostemma githago) Tarweed, Fiddleneck (Amsinckia lycopsoides)

Gromwell

(Lithospermum officinale)

Henhit

(Lamium amplexicaule) Ivyleaf Speedwell (Veronica hederifolia) Knotweed, Prostrate (Polygonum aviculare) Lambsquarters, Common (Chenopodium album) Madwort (Catchweed)

(Asperugo procumbens)

Mayweed (dog fennel)

(Eupatorium capillifoium)

Miners Lettuce (Claytonia perfoliata) Mustard, Jim Hill (tumble) (sisymbrium altissimum) Mustard, Wild

(Brassica kaber) Pennycress, Field (Thlaspi arvense) Pineappleweed

(Matricaria matricarioides)

Prickly Lettuce (Lactuca serriola) Pigweeds, Annual (Amaranthus spp.) Redstem Filaree (Erodium cicutarium) Shepherdspurse

(Capsella bursa-pastoris)

WEEDS SUPPRESSED: Control of these weeds varies from poor to excellent depending on timing of application, stage of growth at the time of application, temperatures, and soil moisture conditions following treatment. For maximum effect on these weeds use the highest recommended rate for growth stage, soil texture, and percent organic matter. Suppression is a reduction in weed size and growth compared to a non-treated area in the same field.

<u>Broadleaves</u>

Cowcockle

(Vaccaria pyramidata) Kochia (Kochia scoparia) Mustard, Tansy (Descurainia pinnata)

Russian Thistle (Salsola iberica) Wild Buckwheat

(Polygonum convolvulus)

<u>Grasses</u>

Blackgrass (Black twitchgrass) (Alopecurus myosuroides)

Bluegrass, Annual (Pos annus) Bluegrass, Bulbous (Pos bulbosa) Cheatgrass (Bromus secalinus)

Downy Brome (Bromus tectorum)

Foxtails (Setaria spp.) Rescuegrass

(Bromus catharticus) Ripgut Brome

(Bromus diandrus) Ryegrass, Italian (Lolium multiflorum)

Wild Barley

(Hordeum leporinum)

Wild Oats (Avena fatua) Windgrass

(Apera spica-venti)

SPRING AND WINTER.BARLEY - WINTER WHEAT (Continued)

RECOMMENDED APPLICATIONS SPRING AND WINTER BARLEY - WINTER WHEAT (Idaho, Montana, Nevada, Oregon, Utah and Washington)

	Ounces SENCOR DF/Acre			
SOIL TYPE ¹	2-Leaf -	4 Tiller ²	Over 4 Tillers ³	
	% Organic Matter		% Organic Matter	
	0.75 - 2.0	Over 2.0	0.75 - 2.0	Over 2.0
COARSE (Sandy loam, loamy sand)	1 - 2	1 - 3	4 - 6	5 - 8
MEDIUM (Loam, silt loam, sandy clay, sandy clay loam)	1 - 3	2 - 3	4 - 8	5 - 8
FINE (Silty clay, silty clay loam, clay, clay loam)	2 - 3	2 - 4	5 - 8	8 - 10 2/3

¹ Do not use on soils containing less than 0.75% organic matter.

Do not apply more than a total of 8 oz active ingredient, regardless of formulation, per acre per year.

On irrigated cereals, do not apply more than 1/2 inch of

water for the first irrigation; the maximum amount for each additional irrigation should not exceed 1 inch. Allow at least 14 days between the first irrigation following treatment and subsequent irrigations.

DRYLAND (NON-IRRIGATED) WINTER WHEAT Kansas, Oklahoma and Texas

FOR USE ONLY ON THE VARIETIES GARST 64, HAWK, LARNED, NEWTON, PIONEER 2157, STALLION, TAM W101, TAM 105, VICTORY, AND WRANGLER.

WEEDS CONTROLLED:

Broadleaves	Grasses	
Annual Polemonium (Jacob's Ladder)	Lambsquarters	*Cheatgrass
(Polemonium micranthum)	(Chenopodium album)	(Bromus secalinus)
Chickweed, Common	*Mustard, Blue	*Downy Brome
(Stellaria media)	(Chorispora tenella)	(Bromus tectorum)
Tarweed, Fiddleneck	*Mustard, Jim Hill	*Foxtails
(Amsinckia lycopsoides)	(Sisymbrium altissimum)	(<i>Setaria</i> spp.)
Henbit	*Mustard, Wild	*Rescuegrass
(Lamium amplexicaule)	(Brassica kaber)	(Bromus catharticus)
*Kochia	Pigweeds	
(Kochia scoparia)	(Amaranthus spp.)	

*For control of these weeds, use the highest rate recommended for soil texture and percent organic matter.

Hard to Control Weeds: *Italian ryegrass (Lolium multiflorum), *wild oats (Avena fatua), and *wild buckwheat (Polygonum convolvulus).

NOTE: Control of these weeds may be variable, ranging from poor to excellent depending on timing of application,

stage of growth at time of application, temperatures and soil moisture conditions following treatment.

² Use these rates on crops with secondary roots smaller than 1 inch. SENCOR DF may be used in combination with other herbicides listed under "Application" for early season control of broadleaf weeds and suppression of downy brome.

³ Use only when plants have more than 4 tillers and after secondary roots have developed and are larger than 1 inch in length.

DRYLAND (NON IRRIGATED) WINTER WHEAT (Continued)

	SENCOR DF Lb/Acre % Organic Matter¹				REMARKS		
SOIL TYPE							
	Fall		Spring]		
	1 to 2%	Over 2%	1 to 2%	Over 2%	Apply specified dosage per acre with aerial or ground spray equipment		
COARSE (Sandy loam, loamy sand)	1/3	1/3	1/3	1/3 to 1/2	ground spray equipment as a broadcast post- emergence spray. For Fall or Spring application,		
MEDIUM (Learn, silt learn, silt, sandy clay, sandy clay learn)	1/3 to 1/2	1/2	1/2 to 2/3	1/2 to 5/6	refer to "Application" in the beginning of this Cereals section for		
FINE (Silty clay, silty clay loam ² , clay, clay loam)	1/2	1/2 to 2/3	1/2 to 5/6	2/3 to 1	information on timing of application and growth restrictions.		

Silty clay loam soils are transitional soils and may be classified as medium textured soils in some regions of the U.S.

SENCOR in Combination with Other Herbicides: SENCOR may be applied as directed above or may be tank mixed with those herbicides listed under "Application."

DRYLAND (NON-IRRIGATED) WINTER WHEAT Arkansas, Georgia, Kentucky, Louisiana, Mississippi, Tennessee and Missouri "Bootheel"

Weeds Controlled:

Bittercress
(Cardamine spp.)
*Buttercup
(Ranunculus spp.)
Carolina Geranium
(Geranium carolinianum)
Chickweed, Common
(Steffaria media)
Chickweed, Mousear
(Cerastium vulgatum)
Cutleaf Evening Primrose
(Oenothera laciniata)
Henbit
(Lamium amplexicaule)
*Kochia
(Kochia scoparia)
Lambsquarters, Common
(Chenopodium album)
Mayweed (dog fennel)
(Eupatorium capillifolium)
Mustard, Wild
(Brassica kaber)

Broadleaves Pepperweed, Virginia (Lepidium virginicum) **Pigweeds** (Amarenthus spp.) Shepherdspurse (Capsella bursa-pastoris) Wild Turnip (Brassica rapa) Wild Radish (Raphanus raphanistrum)

Bluegrass, Annual (Poa annua) *Cheatgrass (Bromus secalinus) *Downy Brome (Bromus tectorum) Little Barley (Hordeum pusillum) *Rescuegrass (Bromus catharticus) *Ryegrass, Italian (Lollum multiflorum) Whitiowgrass, Vernal (Draba verna)

Grasses

DRYLAND (NON-IRRIGATED) WINTER WHEAT (Continued)

*For control of these weeds on fine soils, use SENCOR DF at 2/3 lb/acre.

Note: Control of wild buckwheat (*Polygonum convolvulus*) and winter vetch (*Vicia* spp.) may be variable with SENCOR DF, ranging from poor to excellent depending on stage of growth at time of application, temperatures and moisture conditions following application.

Recommended for use only on the following wheat varieties:

Abe, Arthur 71, Caldwell, Coker 747, Coker 762, Coker 797, Coker 68-15, Doublecrop, Florida 302, Hunter, McNair 1003, McNair 1813, Magnum, Nelson, Oasis, Omega 78, Pike, Pioneer 2550, Pioneer 2555, Saluda, Southern Belle, Stacy, Traveler, Twain, and Tyler.

RECOMMENDED BROADCAST APPLICATIONS					
SOIL TEXTURE	SENCOR DF1 Lb/Acre	REMARKS			
COARSE (Sandy loam, loamy sand)	1/3	Apply specified dosage per acre as a broadcast postemergence spray. For w coming out of winter dormancy, allow a least two weeks for plants to recover be application. If wheat has been grazed			
MEDIUM (Loam, silt loam, silt, sandy clay, sandy clay loam)	1/2	during the winter, allow at least two weeks for recovery before application. Do not apply before 75 days after planting. Apply only after wheat has 4 tillers, but before jointing.			
FINE (Silty clay, silty clay loam ² , clay, clay loam)	1/2 to 2/3 ³	Georgia Only: Wheat must be planted before November 15 in the Piedmont area and northern part of the state, and before December 1 in the Coastal Plain area.			

¹ Do not use on coarse soils containing less than 1% organic matter or on Medium or Fine textured soils containing less than 0.5% organic matter.

SENCOR in Combination with other Herbicides: SENCOR DF may be applied as directed above or may be tank mixed with those herbicides listed under "Application."

² Silty clay loam soils are transitional soils and may be classified as Medium textured soils in some regions of the U.S.

³ Use 2/3 lb per acre for control of weed species designated with an asterisk under "Weeds Controlled".

FOR WEED CONTROL IN A WHEAT/FALLOW/WHEAT ROTATION (Idaho, Oregon, Utah and Washington Only)

SENCOR DF may be applied to provide weed control during the fallow period after wheat harvest or in the Spring before winter wheat is planted. Winter wheat can be seeded 4 months (120 days) after Spring application. Mechanical tillage or the application of a contact herbicide may be required to control weeds germinating prior to seeding of winter wheat. Best results will be obtained where straw and chaff are evenly distributed across the field.

For specific application information see the "General Information" section in the front of this label.

Where weed growth is present at application time, SENCOR DF should be applied with Gramoxone or other contact herbicide. Refer to the other product label registered for additional directions, rates, and weed species controlled.

WEEDS CONTROLLED:

Broadleaves

Chickweed, Common (Stellaria media)

Henbit

(Lamium amplexicaule)

*Kochia

(Kochia scoparia)

Lambsquarters

(Chenopodium album)

Mustard, Blue or Purple

(Chorispora tenella)

Mustard, Jim Hill

(Sisymbrium altissimum)

Mustard, Tansy

Mustard, Treacle

(Eyrsimum repandum)

Pigweeds

*Russian thistle

(Salsola iberica)

*Wild Sunflower

(Descurainia pinnata)

<u>Grasses</u>

Cheatgrass

(Bromus secalinus)

Downy Brome

(Bromus tectorum)

*Wheat, Volunteer (Triticum spp.)

Mustard, Wild

(Brassica kaber)

Pennycress, Field (Fanweed)

(Thiaspi arvense)

(Amaranthus spp.)

(Helianthus spp.)

*Note: Since control of these weeds may be vagidepending on moisture following application, the fi labelled rate is recommended.

After Harvest Application (Fall Fallow): SENCOR DF may be applied to wheat stubble after harvest in the Fall. Apply 2/3 to 5/6 lb per acre broadcast before weeds emerge. Use higher rate for longer weed control or for weeds designated as requiring the higher rate for control. Rainfall (1/2 inch or more) is necessary for herbicide activation.

Do not plant crops in treated areas for at least 10 months following Fall applications.

SENCOR DF may be applied at 2/3 to 5/6 lb per acre as directed above for a Fall application. If other vegetation is present at the time of application use a contact herbicide.

Spring Application (Summer Fallow): SENCOR DF may be applied to wheat stubble in the Spring. Apply 1/2 to 2/3 lb per acre broadcast before weeds emerge in the Spring. Use higher rate for longer weed control or weeds designated as requiring higher rate for control. Rainfall (1/2 inch or more) is necessary for herbicide activation.

Precautions and Restrictions: Do not graze treated fields.

Do not plant Spring seeded cereals following Fall fallow applications of SENCOR.

Where SENCOR was applied in the Fall, do not apply SENCOR in the Spring.

FOR WEED CONTROL IN A FALLOW ROTATION WITH BARLEY AND WHEAT (Colorado, Kansas, Montana, Nebraska, and Wyoming Only)

SENCOR DF may be applied to provide weed control during the fallow period after wheat or barley harvest or in the Spring before planting of Winter wheat or barley. Mechanical tillage or the application of a contact herbicide may be required to control weeds germinating prior to seeding of Winter wheat or barley.

For specific application information see the "General Information" section in the front of this label.

Where weed growth is present at application time, SENCOR DF should be applied with Gramoxone, Roundup, or other contact herbicide. Refer to the other product label registered for additional directions, rates, and weed species controlled. Do not plant crops in treated areas earlier than 10 months following Fall applications.

WEEDS CONTROLLED:

Broadleaves

Chickweed, Common (Stellaria media)
Cowcockle (Vaccaria pyramidata)
Henbit (Lamium amplexicaule)
*Kocnia (Kochia scoparia)
Lambsquarters (Chenopodium album)
Mustard, Blue or Purple (Chorispora tenella)
Mustard, Jim Hill (Sisymbrium altissimum)

Mustard, Tansy (Descurainia pinnata) Mustard, Treacle (Eyrsimum repandum) Mustard, Wild
(Brassica kaber)
Pennycress, Field (fanweed)
(Thlaspi arvense)
Pigweeds
(Amaranthua spp.)
Russian thistle
(Salsola iberica) Wild
Sunflower
(Helianthus spp.)

Cheatgrass
(Bromus secalinus)
Downy Brome
(Bromus tectorum)
*Foxtail, Green
(Setaria viridis)
*Wheat, Volunteer
(Triticum spp.)
*Wild Oats
(Avena fatua)

Grasses

*Note: Since control of these weeds may vary depending on moisture following application, use the higher rate recommended below.

AFTER HARVEST APPLICATION (Fall Fallow): SENCOR DF may be applied to the stubble after harvest in the Fall. Apply 5/6 to 1 lb per acre broadcast before weeds emerge. Use the higher rate for longer weed control or for weeds designated as requiring the higher rate for control. Rainfall (1/2 inch or more) is necessary for herbicide activation.

SPRING APPLICATION (Summer Fallow): SENCOR DF may be applied to the stubble in the Spring. Apply 1/2 to 2/3 lb per acre broadcast before weeds emerge in the Spring. Use the higher rate for longer weed control or weeds designated as requiring the higher rate for control. Rainfall (1/2 inch or more) is necessary for herbicide activation. Wheat or barley can be seeded 120 days after Spring application.

Precautions and Restrictions: Do not graze treated fields.

Do not plant Spring seeded cereals following Fall applications for fallow.

Where SENCOR was applied in the Fall, do not apply SENCOR in the Spring.

CROP ROTATION RECOMMENDATIONS

Waiting Period After SENCOR Herbicide Application

4 Months	8 Months	12 Months	18 Months
Alfalfa	Barley	Other Crops	Sugar Beets
Barley ²	Cotton	not listed	Onions
Asparagus	Lentils	{except	And Other
Corn	Peas	root crops)	root crops
Forage Grasses	Rice	·	•
Potatoes	Wheat		
Sainfoin			
Soybeans			
Sugarcane			
Tomatoes			
Wheat ²			

¹ Cover crops for soil building or erosion control may be planted any time, but do not graze or harvest for food or feed. Stand reductions may occur in some areas.

STORAGE AND DISPOSAL

Pesticide Disposal: Do not contaminate water, food or feed by storage or disposal.

Wastes resulting from the use of this product may be disposed of on site or at an approved waste disposal facility.

Container Disposal: Triple rinse (or equivalent). Then offer for recycling or reconditioning, or puncture and dispose of in a sanitary landfill, or incineration, or, if allowed by state and local authorities, by burning. If burned, stay out of smoke.

Store in a cool, dry place and in such a manner as to prevent cross contamination with other pesticides, fertilizers, food, and feed. Store in original container and out of the reach of children, preferably in a locked storage area.

Handle and open container in a manner as to prevent spillage. If the container is leaking or material spilled for any reason or cause, carefully sweep material into a pile. Refer to Precautionary Statements on label for hazards associated with the handling of this material. Do not walk through spilled material. Dispose of pesticide as diffusion above. In spill or leak incidents, keep unauthorized people away. You may contact the Miles Emergency Response Team for decontamination procedures or any other assistance that may be necessary. The Miles Kansas City Emergency Response Telephone No. is 816-242-2582, or contact Chemtrec at 800-424-9300.

Amiben is a Reg. TM of Union Carbide Agricultural Products Co., Inc.

Banvel is a Reg. TM of Velsicol Chemical Corp.

Bronate and Buctril are Reg. TM's of Rhone-Poulenc Chemical Co.

Command and Commence are Reg. TM's of FMC Corp.

Amber, Dual and Igran are Reg. TM's of Ciba-Geigy.

Ally, Bladex, Canopy, Finesse, Glean and Harmony are Reg. TM's of E. I. duPont de Nemours and Co.

Gramoxone is a Reg. TM of ICI Americas, Inc.

Cannon, Freedom, Lasso and Roundup are Reg. TM's of Monsanto Co.

Pursuit, Prowl and Scepter are Reg. TM's of American Cyanamid Co.

Sonalan, Surflan, and Treflan are TM's of DowElanco Products Co.

X-77 is a Reg. TM of Valent USA Corp.

Miles, Inc.
Crop Protection Products
Box 4913, Kansas City, MO 64120-0013

² Following peas, lentils or soybeans.