





# Amarok V6 Range

## Standard equipment Amarok Core 4x4

#### Exterior

- · 16-inch 'Korama' alloy wheels
- · Halogen headlights with LED daytime running lights
- · Park distance control rear with reverse camera
- · Black rear bumper with step

#### Interior

- Austin cloth seat upholstery
- · Instrument cluster with multi-function Plus display
- · Leather-covered multi-function steering wheel
- · Cruise control
- Single zone air conditioning system
- · Composition Media audio system
- · App-Connect~ USB interface
- Rear parking sensors with Rear View Camera\*
- Multi-Collision Braking system\*

## Standard equipment Amarok Core V6

#### Exterior

- 17-inch Posadas alloy wheels
- · Radiator grille with chrome element
- Extended wheel arches
- Front fog lights

#### Interior

- Austin cloth seat upholstery
- Instrument cluster with multi-function Plus display
- · Leather-covered multi-function steering wheel
- Cruise control
- · Single zone air conditioning system
- · Composition Media audio system
- App-Connect<sup>~</sup> USB interface
- Rear parking sensors with Rear View Camera\*
- Multi-Collision Braking system\*

# Standard equipment Amarok Sportline V6

#### Core V6, plus:

#### Exterior

- 18-inch Manaus alloy wheels
- Radiator grille with chrome elements
- · Comfort closing lockable rear tailgate
- · Colour-coated exterior mirrors, partially chromed
- · Rear privacy glass
- · Rear bumper, chromed, with integrated step
- Tinted tail lights

#### Interior

- · Salipra cloth seat upholstery
- · Dash panel with decorative inserts in bright silver
- · Dual-zone Climatronic air conditioning system
- Four 12V sockets, (three in cabin and one in tray)
- Front and rear parking sensors with Rear View Camera\*



## **Standard Equipment** Amarok Highline V6 TDI580

Sportline V6, plus:

#### Exterior

- 18-inch Rawson alloy wheels
- Bi-xenon headlights with LED daytime running lights
- Stainless steel styling bar
- Stainless steel side steps
- Front fog lights with cornering function

#### Interior

- · Discover Media navigation system
- · Alarm with interior monitoring
- · Safelock (deadlocking) system

## Standard equipment **Amarok Aventura V6 TDI580**

Highline V6 580, plus:

#### Exterior

- · Silver 20-inch Talca alloy wheels
- · Moulded styling bar (body coloured)
- Stainless steel side steps with illumination
- · Special cargo area coating

#### Interior

- · Nappa leather appointed upholstery# in black
- ergoComfort seats for driver and front passenger (14-way electric, 2-way manual)
- Instrument cluster with Premium Colour multi-function display
- · Leather-covered multi-function steering wheel with paddle shifters
- Stainless steel pedals
- Tailored carpet mats



# When Power Is Everythir

The legendary Volkswagen
2.0L TDI engine
The 2.0L TDI 4-cylinder engine

With up to 132kW of power and 420Nm of torque, the 2.0 TDI has proven itself as worksite and bush trail ready. With not one but two turbo-chargers, this Bi-turbo unit delivers power and torque from super low revs ensuring a smoother and more enjoyable driving experience.

# 2.0L TDI400 (132kW, 400Nm)

Fuel consumption 8.4L / 100km\*\*

CO<sub>2</sub> emissions: 220 g/km

# 2.0L TDI420 (132kW, 420Nm)

Fuel consumption 8.9L / 100km\*\*

CO<sub>2</sub> emissions: 234 g/km



# 3.0L TDI500 (165kW, 500Nm) Overboost function up to 180kW

Fuel consumption: 9.7L / 100km\*\*

CO<sub>2</sub> emissions: 254 g/km

# 3.0L TDI550 (165kW, 550Nm) overboost function up to 180kW

Fuel consumption: 9.1L / 100km\*\*

CO<sub>2</sub> emissions: 240 g/km

# 3.0L TDI580 (190kW, 580Nm) overboost function up to 200kW

Fuel consuption 9.5L / 100km\*\*

CO<sub>2</sub> emissions: 250 g/km

Powerful like no other The V6 3.0L TDI engine

Available in three power outputs producing 165kW and 550Nm of torque (500Nm for manual transmissions) or 190kW and 580Nm of torque. The V6 turbodiesel engine has more than enough power reserves even in the most demanding situations. With Overboost, you can ramp up the power even more when you need it most with a quick burst of either up to 180kW or 200kW, depending on your engine, while also prolonging maximum torque delivery. Optimised in 3rd and 4th gear, the Overboost function increases the engine's output for up to ten seconds, making it ideal for overtaking.





**01 Permanent 4x4**. This always-on 4x4 system with Torsen differential excels on all surfaces. Torque is mechanically distributed from front to rear (40:60) with the ability to drive distribution to each wheel optimised by traction control intervention (available with automatic transmission only).

**O2** Selectable 4x4. The 4x4 drive system with a transfer case enables the front wheels to be electrically engaged and disengaged while driving. On steep inclines or longer stretches of challenging terrain an additional reduction gear set can also be engaged (available with manual transmission only).



03 8-speed automatic gearbox. The Amarok is the only vehicle in its class that offers the flexibility and performance of the 8-speed automatic transmission. The 1st gear is designed for off-road driving, whereas the 8th gear is optimised for economy driving at highway speeds.

04 6-speed manual gearbox and Selectable 4x4 4MOTION (not illustrated). The robust 6-speed manual gearbox offers responsive and smooth gear changes for all driving conditions. The manual transmission is combined with the dual range Selectable 4x4 system (available on Core models only).









- **O1** Side slope angle. The broad track of the Amarok provides enormous stability even when driving along slopes with up to a 50° incline.<sup>1</sup>
- **D2 High-climbing ability.** The Amarok handles 100% (45°) grades with up to maximum payload.<sup>1</sup>
- **Off-road ABS.** Once activated, the wheels lock when braking on loose surfaces with a larger interval, essentially creating a wedge which significantly reduces the braking distance. This noticeably increases the driving safety.
- **Q4** Approach/departure angle and wading depth. The maximum slope angle for the Amarok is 28.0° at the front and 23.6° at the rear. It can handle pools with a wading depth of 500 mm.

# King

100% incline, 50° gradient and off-road ABS Outstanding all terrain performance

Asphalt, dirt, gravel. In the Amarok you will experience the ultimate in driving capability on almost any terrain. It combines high ground clearance with rigid body stability along with the proven 4MOTION all-wheel drive system. This vehicle also comes into its own on the road, with the Torsen® differential significantly increasing traction while cornering.



1 Figures may vary depending on the equipment line and engine type. Please note that these are statically calculated figures.









#### **01** Composition Media system

The crystal clear 6.33" colour touch screen is packed with the latest multimedia functions, including App-Connect~ and Bluetooth®. For added convenience the telephone functions can be voice activated.

| CE | CE6 | SL |



#### 03 Discover Media navigation system.

In addition to the functions of the Composition Media radio system with six loud speakers, there is a second integrated SD-card slot which is compatible with the SD-card with the map data. | HL | AV |



# 02 App-Connect<sup>~</sup>

With this function, selected apps are mirrored from your smart phone to the touch screen of the radio or navigation system display via the USB port and controlled using the touchscreen.

|CE|CE6|SL|HL|AV|



#### 04 Voice Control.

You are free to operate the telephone and audio functions without taking your hands off the steering wheel. Furthermore, you can call up virtually all menus and notifications on the radio using voice control.

| CE | CE | CE6 | SL | HL | AV |

2-zone temperature control for the driver and front passenger. Depending on the intensity of the sun's rays and the outside temperature, the air conditioning adds more or less cool air accordingly.

^App-Connect is compatible for selected apps with the latest smartphone versions of iOS and Android, active data service, and connection cable (sold separately).



Cargo area coating. The UV-resistant special coating in anthracite provides excellent protection against mechanical and chemical wear.



**O2** Load light. The exterior load light helps illuminate the tray, ideal for early starts or late finishes.

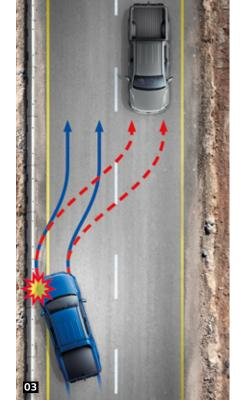
|CE|CE6|SL|

**The smoothest moving tailgate.** The comfort feature makes opening and closing the tailgate a breeze, while still rated to carry up to 200kg. | SL | HL | AV |

12V socket (not illustrated). A 12V socket is fitted on the inside of the left side panel.









## Safety systems\*.



**Q3** Automatic Post-Collision Braking System. Triggers braking after a collision, with the aim of preventing secondary collisions. After a short delay, the vehicle begins phased braking action down to 10 km/h. | CE | CE6 | SL | HL | AV |



Electronic Stability Programme (not illustrated). Prevents under or over-steering via targeted braking of individual wheels. | CE | CE6 | SL | HL | AV |



Front and head/thorax airbags (not illustrated) for the driver and front passenger. CE | CE6 | SL | HL | AV |



Height-adjustable head restraints (not illustrated) and 3-point seatbelts are featured throughout, with pretensioners on the front seats. | CE | CE6 | SL | HL | AV |

332mm disc brakes in the front, 300mm disc brakes in the rear (not illustrated). Offer an optimum performance during high brake loads. | CE6 | SL | HL | AV |

Trailer Stabilisation (not illustrated). Configured for the Genuine Volkswagen tow bar wiring to compliment the Electronic Stability Programme, helping to reduce trailer sway. |CE|CE6|SL|HL|AV|



## Driver assistance systems\*.



**O4** Static cornering light. Ensures optimal visibility in poor weather conditions. The fog light nearest to the corner illuminates the roadside when turning. | HL | AV |



**05** Rear View Camera. Simplifies reversing by showing a limited view of the area behind the vehicle on the display. Static guidelines facilitate the parking process. | CE | CE6 | SL | HL | AV |

Hill Start Assist (not illustrated). Prevents the vehicle from rolling back on inclines and makes it easier to start off on uphill slopes. | CE | CE6 | SL | HL | AV |



Hill Descent Assist (not illustrated). Allows you to drive down slopes in a safe, controlled way by governing the engine speed and applying the brakes, if necessary. | CE | CE6 | SL | HL | AV |



Park Pilot (not illustrated). Emits audible warnings when obstacles are detected behind the vehicle when parking.

Emits audible warnings at the front and rear of the vehicle when parking. | SL | HL | AV |



Cruise control (not illustrated). As of a speed of 30 km/h, it maintains the set speed depending on uphill and downhill inclines. | CE | CE6 | SL | HL | AV |



Tyre Pressure Monitoring System (not illustrated). Warns when there is a deviation in tyre pressure and indicates the driver to check tyre pressure as soon as possible. | HL | AV |



Mechanical rear differential lock (not illustrated). When activated ensures both rear wheels receive the same amount of power and rotations. This offers optimal traction on sandy or slippery surfaces. | CE | CE6 | SL | HL | AV |







# **Technical Specifications - 4 Cylinder Range**

Engine	TDI400 4x4	TDI420 4x4	
Туре	4 cylinder Bi-turbo diesel, DOHC, 16 valve		
Cubic capacity, litres/cc	2.0 / 1,968		
Max power, kW @ rpm	132 @ 4,000	132 @ 4,000	
Max torque, Nm @ rpm	400 @ 1,500 - 2,250	420 @ 1,750	
Compression ratio	16.01:1		
uel system	Common Rail Direct Injection		
xhaust emission control	Water-cooled exhaust gas recirculation (EGR), catalytic	converter and diesel particulate filter (DPF)	
uel type (Recommended)	Diesel EN 590		
Transmission	6 Speed Manual	8 Speed Automatic	
Oriven wheels	4x4 (4MOTION) Selectable	4x4 (4MOTION) Permanent	
Gear Ratios	Final Drive: 4.10	Final Drive: 3.70	
	1st Gear: 3.583	1st Gear: 4.714	
	2nd Gear: 1.889	2nd Gear: 3.143	
	3rd Gear: 1.114	3rd Gear: 2.106	
	4th Gear: 1.00	4th Gear: 1.667	
	5th Gear: 0.564	5th Gear: 1.285	
	6th Gear: 0.473	6th Gear: 1.00	
		7th Gear: 0.839	
		8th Gear: 0.667	
	Reverse Gear: 3.250	Reverse Gear: 3.300	
Fuel consumption**			
Combined, L/100km	8.4	8.9	
Jrban, L/100km	10.1	11.0	
Extra Urban, L/100km	7.4	7.7	
	220	234	
uel tank capacity, litres	80	80	
Towbar Capacity≠			
Braked, kg	3000		
Inbraked, kg	750		
owball load limit, kg	300		

<sup>\*\*</sup>Fuel consumption figures according to Australian Design Rules (ADR) 81/02 derived from laboratory testing. Factors including but not limited to driving style, road and traffic conditions, environmental influences, vehicle condition and accessories fitted, will in practice in the real world lead to figures which generally differ from those advertised. Advertised figures are meant for comparison amongst vehicles only.

<sup>#</sup>When fitted with Volkswagen Genuine Tow Bar. Towing capacities are applicable to Volkswagen Genuine Accessory Tow Bar. Towing capacity figures are maximum figures and actual towing capacity depends on factors including the laden mass of the vehicle, driving conditions and fitment of any accessories. Volkswagen Group Australia does not endorse or will not be held liable for any claim, loss or damage arising from the use or fitment of electronic trailer brakes.

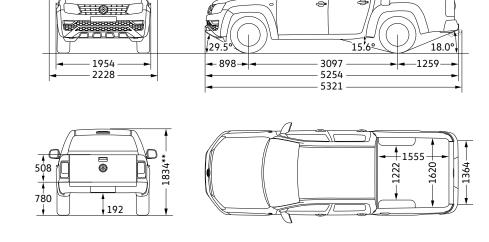
# **Technical Specifications - 4 Cylinder Range**

Running Gear	2.0 litre, 4 cylinder TDI		
Suspension			
Front axle	Transverse link with A-frame arm double wishbo	ne and anti-roll bar	
Rear axle	Multi-layer rigid axle with leaf spring and stabilis	er bar	
Steering	Power assisted rack & pinion steering		
Brake systems	Anti-lock Braking System (ABS) with Electronic Bral	ce-pressure Distribution (EBD), Brake Assist and Electronic Stabilisation Program (ESP)	
Brakes			
Front / Rear, mm	303, Ventilated Discs / 295, Drum		
Brake systems	ESP, off-road ABS, ASR, EDL, Hill Holder, Brake Assist, Traction Control and Off-Road ABS including Hill Descent		
Turning circle, m	12.95		
Weights	TDI400 4x4 Core	TDI420 4x4 Core	
Unladen Mass, kg	2,007	2,022	
Payload, kg	1,033	1,018	
Gross Vehicle Mass (GVM) kg	3,040	3,040	
Gross Combined Mass (GCM) kg	5,550	5,550	
Roof load, kg	100	100	

# **Dimensions**

Exterior Dimensions	TDI400 Core 4x4	TDI420 Core 4x4
Overall length mm	5,254	5,254
Width mm	1,944	1,954
Width incl. mirrors mm	2,228	2,228
Height mm	1,834	1,878^
Wheelbase mm	3,095	3,095
Ground clearance mm	226	226
Entry angle	28.0	28.0
Departure angle	23.6	23.6
Ramp angle	23.0	23.0
Wading depth, mm	500	500
Tray Dimensions		
Length, mm	1,555	
Width, mm (Max.)	1,620	
Width, mm (between wheel arches)	1,222	
Tailgate opening, mm (Max.)	1,364	
Height (tailgate), mm	508	
Height from ground, mm	780	

#### **Amarok Dual Cab**



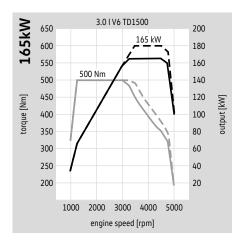
<sup>†</sup>Payload is defined as the Gross Vehicle Mass (GVM) minus the Kerb Mass. Payload is the maximum combined weight of occupants, cargo, added structures and tow ball down weight (when towing). GVM must not be exceeded.

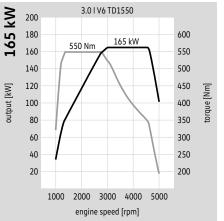
<sup>\*\*</sup>Height shown without sports bar.

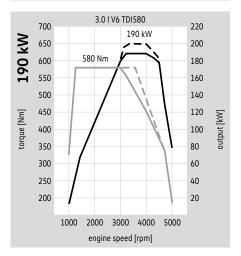
# **Technical Specifications - 6 Cylinder Range**

Engine	3.0 litre V6 TDI500	3.0 litre V	5 TD1550		3.0 litre V6 TDI580
Туре	6 cylinder turbo diesel, 24 valve	6 cylinder turbo diesel, 24 valve		alve	6 cylinder turbo diesel, 24 valve
Cubic capacity, litres/cc	3.0 / 2,967	3.0 / 2,967			3.0 / 2,967
Max power, kW @ rpm	165 @ 3,250 - 4,500	165 @ 2,5	00 - 4,500		190 @ 3,250 – 4,500
Max torque, Nm @ rpm	500 @ 1,250 - 3,000	550 @ 1,5	00 - 2,500		580 @ 1,400 - 3,000
Compression ratio	17.0:1	17.0:1			17.0:1
Fuel system	Bosch EDC17 electronic engine control unit	Bosch EDC	17 electronic eng	ne control unit	Bosch EDC17 electronic engine control unit
Exhaust emission control	Water-cooled exhaust gas recirculation (EGR), catalytic converter and diesel particulate filter (DPF)	(EGR), cata	led exhaust gas i alytic converter a e filter (DPF)		Water-cooled exhaust gas recirculation (EGR), catalytic converter and diesel particulate filter (DPF)
Fuel type (Recommended)	Diesel EN 590	Diesel EN	590		Diesel EN 590
Transmission	6 Speed Manual	8 Speed A	utomatic		8 Speed Automatic
Driven wheels	4x4 (4MOTION) Selectable	4x4 (4MOT	TON) Permanent		4x4 (4MOTION) Permanent
Gear Ratios	1st Gear: 5.070	1st Gear: 4	.714		1st Gear: 4.714
	2nd Gear: 2.614	2nd Gear:	3.143		2nd Gear: 3.143
	3rd Gear: 1.524	3rd Gear: 2	2.106		3rd Gear: 2.106
	4th Gear: 1.000	4th Gear: 1	1.667		4th Gear: 1.667
	5th Gear: 0.770	5th Gear: 1	1.285		5th Gear: 1.285
	6th Gear: 0.657	6th Gear: 1	1.00		6th Gear: 1.00
	Reverse Gear: 4.823	7th Gear: (	0.839		7th Gear: 0.839
		8th Gear: 0	0.667		8th Gear: 0.667
		Reverse G	ear: 3.317		Reverse Gear: 3.317
Performance#					
0 - 100km/h, seconds	xx	7.9			7.3
Fuel consumption**					
Combined, L/100km	9.7	9.1			9.5
Urban, L/100km	11.4	10.6		_	11.4
Extra Urban, L/100km	8.6	8.3			8.4
CO₂ emissions, g/km	254	240			250
Fuel tank capacity, litres	80	80			80
Towbar Capacity≠	Core V6 Manual	Core V6	Sportline V6	Highline V6	Aventura V6
Braked kg	3,000	3,500	3,500	3,500	3,500
Unbraked, kg	750	750	750	750	750
Towball load limit, kg	300	300	300	300	300

<sup>#</sup>Please note figures are sourced from overseas data where equipment levels by model variant may vary.







<sup>\*\*</sup>Fuel consumption figures according to Australian Design Rules (ADR) 81/02 derived from laboratory testing. Factors including but not limited to driving style, road and traffic conditions, environmental influences, vehicle condition and accessories fitted, will in practice in the real world lead to figures which generally differ from those advertised. Advertised figures are meant for comparison amongst vehicles only.

#When fitted with Volkswagen Genuine Tow Bar. Towing capacities are applicable to Volkswagen Genuine Accessory Tow Bar. Towing capacity figures are maximum figures and actual towing capacity depends on factors including the laden mass of the vehicle, driving conditions and fitment of any accessories. Volkswagen Group Australia does not endorse or will not be held liable for any claim, loss or damage arising from the use or fitment of electronic trailer brakes.

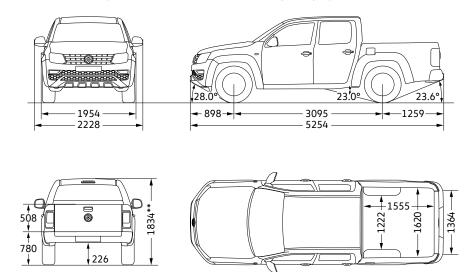
# **Technical Specifications - 6 Cylinder Range**

Suspension					3.0 litre V6 TDI580
			·		
Front axle	Transverse link with A-frame arm, double wishbone and anti-roll bar	Transverse link anti-roll bar	Transverse link with A-frame arm, double wishbone and anti-roll bar		Transverse link with A-frame arm, double wishbone and anti-roll bar
Rear axle	Multi-layer rigid axle with leaf spring and stabiliser bar	Multi-layer rigi	d axle with leaf spring	and stabiliser bar	Multi-layer rigid axle with leaf spring and stabiliser bar
Steering	Power assisted rack & pinion steering	Power assisted	I rack & pinion steering		Power assisted rack & pinion steering
Brakes					
Front / Rear, mm	Ventilated, 332 / Ventilated, 300	Ventilated, 332 / Ventilated, 300			Ventilated, 332 / Ventilated, 300
Brake systems	ESP, ABS, ASR, EDL, Hill Holder, Brake Assist, Traction Control and Off-Road ABS including Hill Descent	ESP, ABS, ASR, EDL, Hill Holder, Brake Assist, Traction Control and Off-Road ABS including Hill Descent		•	ESP, ABS, ASR, EDL,Hill Holder, Brake Assist, Traction Control and Off-Road ABS including HillDescent
Turning circle, m	12.95	12.95			12.95
Weights	Core V6 Manual	Core V6	Sportline V6	Highline V6	Aventura V6
Unladen Mass, kg	2,076	2,091	2,104	2,147	2,244
Payload, kg ‡	1,004	989	976	933	836
Gross Vehicle Mass (GVM), kg	3,080	3,080	3,080	3,080	3,080
Gross Combined Mass (GCM), kg	5,550	6,000	6,000	6,000	6,000
Roof load, kg	100	100	100	100	100

# **Dimensions**

Exterior Dimensions	3.0 litre V6 TDI500	3.0 litre V6 TDI550	3.0 litre V6 TDI580
Overall length, mm	5,254	5,254	5,254
Width, mm	1,954	1,954	1,954
Width incl. mirrors, mm	2,228	2,228	2,228
Height, mm (HL)	1,878	1,878	1,878
Height, mm (UL)	1,834	1,834	1,834
Wheelbase, mm	3,095	3,095	3,095
Ground clearance, mm	192	192	192
Entry angle	28.0°	28.0°	28.0°
Departure angle	23.6°	23.6°	23.6°
Ramp angle	23.0°	23.0°	23.0°
Wading depth, mm	500	500	500
Track Front/Rear, mm	1,654 / 1,658	1,654 / 1,658	1,654 / 1,658
Tray Dimensions			
Length, mm	1,555	1,555	1,555
Width, mm (Max.)	1,620	1,620	1,620
Width, mm (between wheel arches)	1,222	1,222	1,222
Tailgate opening, mm (Max.)	1,364	1,364	1,364
Height (tailgate,) mm	508	508	508
Height from ground, mm	780	780	780

#### Amarok Dual Cab (with wheel arch flares and rear step bumper)



<sup>°</sup> Track figures are based on rim off-set of 45

<sup>‡</sup>Payload is defined as the Gross Vehicle Mass (GVM) minus the Kerb Mass. Payload is the maximum combined weight of occupants, cargo, added structures and tow ball down weight (when towing). GVM must not be exceeded.

<sup>\*\*</sup>Height shown without sports bar.

# **Volkswagen Accessories**

Volkswagen Genuine Accessories ensures your Amarok remains 100% Volkswagen. The extensive range of Amarok Genuine Accessories provides you with the opportunity to adapt your Amarok even more precisely to your individual needs. From interior to exterior solutions, styling options, Volkswagen Genuine Accessories perfectly compliments your Amarok.

For the full range, please visit www.volkswagen.com.au





**Q1 20" Nazare alloy wheel**Part.no 2H6071490NQ9 (Gloss black)



**02 18" Durban alloy wheel**Part.no 2H6071498Z98 (matte black)



**17" Rocadura alloy wheel**Part.no 2H0071497AFZZ (gloss machined)



**Q4** Roof bars
Part.no VGA071126AM17 (Flush mount)
Part.no VGA071126AM17C (Commercial)



**05** Black Side steps with integrated LED lighting



Part.no 2H6071691041 (wiring harness also required Part no. 2H6071970)



07 Towbar

Part.no 2H6092134 (3.5 Tonne towbar for Amarok V6 auto only - MY18 onwards) Part.no 2H0092134A (3.0 Tonne towbar for Amarok with bumper) Part.no 2H0092134B



08 Amarok Platform system

Part.no VGA2H6421AM17



09 Amarok bonnet protector

Part.no VGA82301M (matte black) Part.no VGA823010 (clear)



10 Slimline weathershields (tinted)

Part.no VGA845015S



11 Premium Roll Cover

Part.no 2H7071774GNP1
Part.no 2H7071774ENP1 (Aventura model only)



12 Amarok Bed Divider system

Part.no VGABDVW80A01



13 Premium Canopy



14 Amarok Alloy tray range



Front body underbody styling element (black/silver)

Part.no 2H6071003



16 Amarok self-lowering tailgate system

Part.no VGA2H00ED0800 (with torsion bar)
Part.no VGA2H00ED0300 (without torsion bar)



17 Amarok modular tub liner

Part.no VGA2H7061164



18 Tonneau cover range

Part.no VGA2H7071778 (to suit without sports bars) Part.no VGA2H7071778A (to suit with highline sports bars)


## **Seat upholstery**











- 01 Austin cloth seat upholstery in Titanium Black and Moon Rock Grey | CE | CE6 |
- 02 Salipra cloth seat upholstery in Palladium | SL | HL |
- 03 Art velour seat upholstery in black | HL|
- 04 Vienna leather seat upholstery# in Palladium | HL|
- **05** Nappa leather seat upholstery# in Black with seams in Ceramique | AV |

## Wheels











- **06** Korama alloy wheel, 6.5 J x 16. With 245/70 R 16 tyres. | **CE** |
- **07 Posadas** alloy wheel, 8.0 J x 17. With 245/65 R 17 tyres. | **CE6** |
- **08** Manaus alloy wheel, 7.5 J x 18. With 255/60 R 18 tyres. | **SL** |
- **09 Rawson** alloy wheel 7.5 J x 18 with 255/60 R 18 tyres. | **HL**|
- **10** Talca alloy wheel, 8.0 J x 20. With 255/50 R 20 tyres. | **AV** |

<sup>#</sup>Leather appointed seats have a combination of genuine and artificial leather, but are not wholly leather.

### **Paint finishes**













O1 Candy White Solid | B4B4 | | CE | CE6 | SL | HL | AV |

02 Mojave Beige Metallic | | 1B1B | | CE | CE6 | SL | HL |

03 Atlantic Blue Metallic | I H7H7 | | CE | CE6 | SL | HL | AV |

04 Indium Grey Metallic | X3X3 | | CE | CE6 | SL | HL | AV |

05 Deep Black Pearl Effect | 1 2T2T | | CE | CE6 | SL | HL | AV |

06 Pyrit Silver Metallic | K2K2 | CE | CE6 | SL | HL | AV |

#Leather appointed seats have a combination of genuine and artificial leather, but are not wholly leather.

Please note that Metallic and Pearl affect paint are optional at additional cost. The print process does not allow for exact reproduction of the exterior or the upholstery colours. Not all colours are available with optional body coloured bumpers and/or roof height increases. Please contact your Volkswagen Dealer for further information on colours and upholstery combinations.





# **5 years**Unlimited Kilometre Warranty

At Volkswagen, we pride ourselves on the highest quality standards that come with German engineering.

We back this commitment with a 5 year unlimited kilometre warranty on all new Volkswagen vehicles\*.



# **1 year**Roadside Assist

Every new Volkswagen comes with a 1 year Roadside Assist membership.

That's 24 hour roadside assistance, emergency accommodation, car rental and towing as well as property and other assistance, all included for added peace of mind.



# Volkswagen Care Plans

Volkswagen Care Plans† have you covered for your first 3 or 5 scheduled services, providing you savings off the total Assured Service Pricing RRP. It's convenient, hasslefree scheduled servicing easily available for purchase at your local Volkswagen Dealer.



# **Assured**Service Pricing

Assured Service Pricing<sup>#</sup> gives you the transparency of knowing how much your service will cost up front.

Our Volkswagen Dealers have access to the latest diagnostic equipment and tools. Plus, they use Volkswagen Genuine Parts® to ensure your Volkswagen stays a Volkswagen.

You're in safe hands at your Volkswagen Dealer when it comes to servicing.

#Assured Service Pricing applies to the first 5 standard scheduled services of your vehicle which are scheduled to occur at every 15,000 km/12 month interval (whichever occurs first) or for Volkswagen Crafter models only, 20,000 km/12 month interval (whichever occurs first). On or before 31 December each year, Volkswagen will publish the maximum price for a specified Scheduled Service that will be applicable from, and remain fixed for, the following calendar year only. For details on the Eligible Model List, pricing, items not included and for full terms and conditions, please see https://www.volkswagen.com.au/app/locals/service-pricing-guide.

<sup>\*</sup>Conditions and exclusions apply, see https://www.volkswagen.com.au/en/owners-service/warranty.html. Your rights under this warranty are provided in addition to, and in some cases overlap with, consumer guarantees under the Australian Consumer Law and do not limit or replace them.

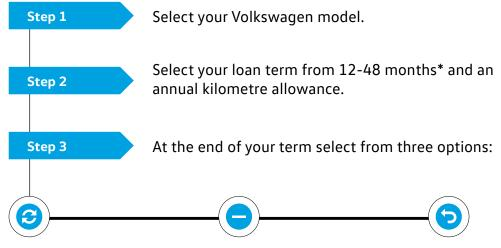
<sup>^</sup>Volkswagen Roadside Assist is provided by AWP Australia Pty Ltd ABN 52 097 227 177 trading as Allianz Global Assistance, under an arrangement with Volkswagen Group Australia Pty Limited ABN 14 093 117 876. Conditions and exclusions apply, see https://www.volkswagen.com.au/en/owners-service/roadside-assist.html.

<sup>†</sup>Volkswagen Care Plans are available at participating Volkswagen Dealers for all models and covers standard items as contained in each scheduled service interval only. These Care Plans can only be purchased prior to the first scheduled service and up to 22,500 km/15 months (whichever occurs first) for all models except Volkswagen Crafter models, which is 30,000 km/15 months (whichever occurs first). The time frame takes effect from when the vehicle is first reported in our system as 'sold'. Discount structure varies by model. For details of what is not included in a scheduled service, see https://www.volkswagen.com.au/en/owners-service/care-plans.html.

# **Volkswagen Choice**

Naturally we understand that your Volkswagen represents a valuable investment, so we understand that you want to maintain it in premium condition. Volkswagen Choice' is a finance program tailored to the requirements of Volkswagen owners by providing assurance around your Volkswagen's future value, whilst offering simple monthly instalment financing options.

Whether you are selecting your new Volkswagen for business or personal use, you can choose the contract term that best suits your requirements. Enjoy the confidence that comes from having locked in a minimum value up front to be attributed to your vehicle at the end of your contract<sup>^</sup>. There are also no account keeping fees with a fixed interest rate.



#### Trade in

Simply return your vehicle to your preferred Volkswagen Dealer. If the trade-in value is higher than the Guaranteed Future Value (GFV), you can use this equity towards your new Volkswagen.

#### Retain

If you want to keep your Volkswagen for longer, you can payout or refinance the GFV amount or enjoy your Volkswagen for longer.

#### Return

Return your vehicle to your preferred Volkswagen Dealer. Provided it meets kilometre and fair wear and tear requirements^, you have no further liability.

<sup>\*</sup>GFV terms offered subject to change.

<sup>^</sup>Volkswagen Guaranteed Future Value consists of an option to return your vehicle to Volkswagen Financial Services (VFS) ABN 20 097 071 460, Australian Credit Licence 389344, at the end of the term and requires VFS to purchase the vehicle at an agreed price determined by VFS, known as the Guaranteed Future Value (GFV). At the end of the term, you can elect to: (1) trade-in; (2) return; or (3) retain the vehicle by paying the GFV, which is a lump sum owed to VFS at the end of the loan term after all repayments have been made. You will be liable for any loan contract deficit and additional charges if you exceed the nominated kilometre allowance and/or the vehicle is not in an acceptable condition. Available on new and demonstrator Volkswagen vehicles for selected models. Contact your Official Volkswagen Dealer to verify eligible vehicles for this program. Fleet, government, rental buyers, hire car and chauffeur companies excluded.

# The Amarok

Volkswagen Group Australia Pty Ltd 24 Muir Road Chullora NSW 2190 ABN 14 093 117 876

Printed in Australia November 2020 www.volkswagen.com.au

Publication: VWCAMARMY21

#### Important information

Apple CarPlay® is a registered trade mark of Apple Inc. Android Auto™ is a registered trade mark of Google Inc. MirrorLink® is a registered trade mark of Car Connectivity Consortium LLC. Bluetooth® is a registered trade mark of Bluetooth SIG Inc.

Volkswagen distributed by Volkswagen Group Australia Pty Ltd (ABN 14 093 117 876) of 24 Muir Road Chullora, NSW 2190. Specifications are as planned at November 2020, for Model Year 2021 and are subject to change without notice or obligation. All information is this brochure are correct at the time of publication, however variations may occur from time to time and Volkswagen, in so far as it is permitted by law to do so, shall not be liable in any way as a result of any reliance by any person on anything contained in this brochure. Authorised Volkswagen Dealers will provide up-to-date information on model application, design feature, prices, and availability on request.



# **Features and Specifications**

Safety and Security	Amarok Dual Cab Core 4x4
Airbags	
Driver and front passenger airbags	•
Driver and front passenger side (head & thorax) airbags	•
Seat Belts	
3 point seat belts for all passengers	<u> </u>
Front height adjustable seat belts with pre-tensioners and belt force limiters	<u> </u>
Outer rear seat belt pre-tensioners	•
Visual and acoustic warning for driver and front passenger seat belt not fastened	<u>•</u>
Child Restraints	
Child seat top tether anchorage points (3)	•
ISOFIX child seat anchorage points, outer rear seats	
Brakes and Traction Control	
Automatic flashing brake lights activated in emergency braking situation	•
Electronic Stability Programme (ESP)	•
Electronic Brake-pressure Distribution (EBD)	•
Anti-lock Braking System (ABS)	•
Brake Assist	•
Anti-Slip Regulation (ASR)	•
Electronic Differential Lock (EDL)	•
Auto Hold function	•
Trailer Sway Stability Control (only with genuine tow bar wiring kit)	•
Mechanical Differential Lock	•
Multi-collision brake	•
Active Roll-over Prevention	<u> </u>
Driver Assistance Technology*	
Off-road mode with optimised ABS, ESP, transmission and hill descent control	•
Parking distance sensors, rear with acoustic warning	•
Optical Parking System (OPS) in audio display	•
Rear View Camera (RVC) with static guidance lines	•
Dusk sensing headlight function	0
Rain sensing wipers	0

<sup>\*</sup>Safety technologies are designed to assist the driver, but should not be used as a substitute for safe driving practices.

Cafaty and Cagurity	Amarok Dual Cab	_
Safety and Security		
	Core 4x4	
Lighting		
Halogen headlamps	•	
Front fog lights	0	
Coming / leaving home function	0	
Internal headlight range adjustment	•	
Rear high mount stop light, LED	•	
Rear fog lamp	•	
Locking		
Electronic engine immobiliser	•	
Remote central locking with folding key (3)	•	
Lockable glovebox	•	
Head Restraints		
Rear head restraints height adjustable (3)		
Exterior Equipment / Styling		
Exterior Equipment / Styring		
Roof		
Roof gutter inserts (Black)	•	
Roof bar mounting points	•	
Roof bars	A	_
Bicycle, kayak, ski, surfboard and snowboard holders	A	
Towbar		
Towbar with removable tongue	A	
Wiring Kit - 7-pin flat trailer connector	A	
Windows		
Power front / rear, with roll-back function and one touch up-down	•	
Remote operated convenience close and open feature	•	
Heat insulating tinted glass	•	

Exterior Equipment / Styling	Amarok Dual Cab
	Core 4x4
Body Enhancements	
Body coloured front bumper bar	•
Matte black rear step bumper	•
Styling Bar (Matte Black) - Standard type	A
Side Steps (Matte Black)	A
Side Steps (Stainless Steel)	A
Styling Bar (Stainless Steel) - Standard type	A
Rolling cover (lockable)	A
Hard tonneau cover (lockable)	A
Soft tonneau cover	A
Canopy with side windows and rear door	A
Protection	
Underbody protection (Engine) - Plate type	
Underbody protection (Engine) - Bar type	A
Mudflaps - front and rear	
Slimline weather shields (set of 4)	A
Slimline bonnet protector - clear or tinted	A
Tubliner - Under rail plastic	A
Underbody protection (Fuel tank)	A
Wheels and Tyres	
Alloy wheels (Korama) 16 x 6.5" with 245/70 R16	
Full size steel spare wheel	

Comfort & Convenience	Amarok Dual Cab Core 4x4
Air Conditioning  Clouds a real of the state	
Single zone air-conditioning	•
Cruise Control	
Cruise Control with stork mounted controls	•
In-Car Entertainment and Technology	
Composition Media audio system 6.33"	
6.33" colour touch screen display, AM/FM radio with phase diversity tuner, CD player (MP3/WMA compatible), AUX and SD card slot and external USB input. Car menu with convenience and service settings. Includes display for park distance control (if fitted).	•
App-Connect <sup>~</sup> USB interface for Apple CarPlay <sup>®</sup> , Android Auto <sup>™</sup> and MirrorLink <sup>®</sup> in centre console	•
Audio, Telephone and Multi-Function Display controls mounted on steering wheel	•
Auxiliary input audio socket in centre console	•
Bluetooth® phone connectivity with contacts display, operation via touch screen audio unit or Multi-Function Display and Bluetooth® audio streaming	•
Speakers - front and rear (6)	•
Voice operation, telephone system functions can be operated using voice commands	•
Instrumentation	
Speedometer & tachometer, electronic odometer and tripmeter, digital clock, fuel and coolant gauges, ambient temperature display, transmission gear indicator	•
Multi-Function Display (MFD Plus) monochrome display – driving time, trip length, average and current speed, average and current fuel consumption, distance till empty, speed warning function, vehicle status, audio, telephone, navigation and convenience menus	•
12 V Socket	
Centre console	•
Interior Lighting	
Interior lights - door operated	•
Reading lights - rear	•

Comfort & Convenience	Amarok Dual Cab
	Core 4x4
Interior Trims	
Shadow chrome-look decorative dashboard insert	•
Leather covered steering wheel and gearshift knob	•
Rubber floor covering in cab	•
Carpet mats - front and rear with decorative stitching	A
Rubber mats - front and rear	A
Mirrors	
Electric adjusted door mirrors with heating function	•
Steering Wheel	
3 spoke leather covered steering wheel	•
Audio, Telephone and Multi-Function Display controls	•
Height and reach adjustable steering wheel	•
Seating	
Cloth seat upholstery - Austin trim	•
Manual height adjustment - front	•
Lumbar support - front	0
Rear seat backrest forward folding	•
Rear seat base split folding (60/40)	•
Grab Handles	
Roof line folding grab handles (4)	•
A-pillar fixed grab handle (1)	•

Storage  Centre console armest with storage compartment Dour packets - front and rear Driver's and passenger's side vanity mirrors Compartment with lid in roof console Buttle holders in front and rear door packets  Tay Body Lashing rings for load restraining (4) Cargo area light Mechanical Mechanical Differential Lock - speed Manual Transmission Bespeed Automatic Transmission Bespeed Automatic Transmission (Standard with Manual) Permanent 4MOTION Transmission (Standard with Auto)  Optional Equipments  Options Finnt fog lamps Alloy wheels (Korama) 16 x 6.5" with 245/70 R16  Paint Metalic or Pearl Effect paint finish Options versus and additional 12 y socket  Optiors packs  Optiors packs Finnt four lumbar support, automatic headilights, rain sensing wipers and additional 12 y socket  Optiors packs  Optiors packs  Optiors packs  Optiors packs Opti	Comfort & Convenience	Amarok Dual Cab
Centre console armrest with storage compartment   ●   ○   ○   ○   ○   ○   ○   ○   ○   ○		Core 4x4
Centre console armrest with storage compartment   ●   ○   ○   ○   ○   ○   ○   ○   ○   ○		
Dor pockets - front and rear Driver's and passenger's side vanity mirrors Compartment with lid in roof console Bottle holders in front and rear door pockets  Tray Body Lashing rings for load restraining (4) Cargo area light  Mechanical Mechanical Differential Lock 6-speed Manual Transmission 8-speed Automatic Transmission 9-consolated with Manual) Permanent 4MOTION Transmission (Standard with Manual) Permanent 4MOTION Transmission (Standard with Auto)  Options Front feg Jamps Alloy wheels (Korama) 16 x 6.5" with 245/70 R16  Paint Metallic or Pearl Effect paint finish Option Packs	Storage	
Driver's and passenger's side vanity mirrors Compartment with lid in roof console Bottle holders in front and rear door pockets  Tray Body Lashing rings for load restraining (4) Cargo area light  Mechanical Mechanical Differential Lock 6-speed Manual Transmission Selectable 4MOTION Transmission (Standard with Manual) Permanent 4MOTION Transmission (Standard with Auto)  Optional Equipments  Options Front fog lamps Alloy wheels (Korama) 16 x.6.5" with 245/70 R16  Paint Metallic or Pearl Effect paint finish Option Packs	Centre console armrest with storage compartment	•
Compartment with lid in roof console ●   Bottle holders in front and rear door pockets ●   Tray Body ●   Lashing rings for load restraining (4) ●   Mechanical Wechanical   Mechanical Differential Lock ●   6-speed Manual Transmission ●   8-speed Automatic Transmission (5andard with Manual) ●   Permanent 4MOTION Transmission (Standard with Auto) ●   Optional Equipments   Options   Front fog lamps ●   Alloy wheels (Korama) 16 x 6.5" with 245/70 R16 ●   Paint Metallic or Pearl Effect paint finish ●	Door pockets - front and rear	•
Bottle holders in front and rear door pockets  Tray Body  Lashing rings for load restraining (4) Cargo area light  Mechanical  Mechanical Differential Lock 6-speed Manual Transmission 8-speed Automatic Transmission 9-Selectable AMOTION Transmission (5tandard with Manual) Permanent 4MOTION Transmission (Standard with Auto)  Optional Equipments  Options Front fog lamps Alloy wheels (Korama) 16 x 6.5° with 245/70 R16  Paint Metallic or Pearl Effect paint finish Option Packs	Driver's and passenger's side vanity mirrors	•
Tray Body  Lashing rings for load restraining (4)  Cargo area light  Mechanical  Mechanical Differential Lock  6-speed Manual Transmission  Selectable 4MOTION Transmission (Standard with Manual)  Permanent 4MOTION Transmission (Standard with Auto)  Optional Equipments  Options  Front fog lamps  Alloy wheels (Korama) 16 x 6.5° with 245/70 R16  Option Packs	Compartment with lid in roof console	•
Lashing rings for load restraining (4) Cargo area light  Mechanical  Mechanical Differential Lock  6-speed Manual Transmission 8-speed Automatic Transmission 9-speed Automatic Transmission (Standard with Manual) 9-remanent 4MOTION Transmission (Standard with Manual) Permanent 4MOTION Transmission (Standard with Auto)  Optional Equipments  Options Front fog lamps Alloy wheels (Korama) 16 x 6.5" with 245/70 R16  Paint Metallic or Pearl Effect paint finish O Option Packs	Bottle holders in front and rear door pockets	•
Lashing rings for load restraining (4) Cargo area light  Mechanical  Mechanical Differential Lock  6-speed Manual Transmission 8-speed Automatic Transmission 9-speed Automatic Transmission (Standard with Manual) 9-remanent 4MOTION Transmission (Standard with Manual) Permanent 4MOTION Transmission (Standard with Auto)  Optional Equipments  Options Front fog lamps Alloy wheels (Korama) 16 x 6.5" with 245/70 R16  Paint Metallic or Pearl Effect paint finish O Option Packs		
Cargo area light         Mechanical         Mechanical Differential Lock       •         6-speed Manual Transmission       •         8-speed Automatic Transmission (Standard with Manual)       •         Selectable 4MOTION Transmission (Standard with Auto)       •         Optional Equipments         Options         Front fog lamps       •         Alloy wheels (Korama) 16 x 6.5° with 245/70 R16       •         Paint         Metallic or Pearl Effect paint finish       •         Option Packs       •	Tray Body	
Mechanical ●   6-speed Manual Transmission ●   8-speed Automatic Transmission ○   Selectable 4MOTION Transmission (Standard with Manual) ●   Permanent 4MOTION Transmission (Standard with Auto) ○    Optional Equipments  Options  Front fog lamps Alloy wheels (Korama) 16 x 6.5° with 245/70 R16  Paint  Metallic or Pearl Effect paint finish ○ Option Packs	Lashing rings for load restraining (4)	•
Mechanical Differential Lock 6-speed Manual Transmission 8-speed Automatic Transmission Selectable 4MOTION Transmission (Standard with Manual) Permanent 4MOTION Transmission (Standard with Auto)  Optional Equipments  Options Front fog lamps Alloy wheels (Korama) 16 x 6.5" with 245/70 R16  Paint Metallic or Pearl Effect paint finish  Option Packs	Cargo area light	<u> </u>
Mechanical Differential Lock 6-speed Manual Transmission 8-speed Automatic Transmission Selectable 4MOTION Transmission (Standard with Manual) Permanent 4MOTION Transmission (Standard with Auto)  Optional Equipments  Options Front fog lamps Alloy wheels (Korama) 16 x 6.5" with 245/70 R16  Paint Metallic or Pearl Effect paint finish  Option Packs		
6-speed Manual Transmission 8-speed Automatic Transmission Selectable 4MOTION Transmission (Standard with Manual) Permanent 4MOTION Transmission (Standard with Auto)  Optional Equipments  Options Front fog lamps Alloy wheels (Korama) 16 x 6.5" with 245/70 R16  Paint Metallic or Pearl Effect paint finish  Option Packs	Mechanical	
8-speed Automatic Transmission  Selectable 4MOTION Transmission (Standard with Manual)  Permanent 4MOTION Transmission (Standard with Auto)  Optional Equipments  Options  Front fog lamps Alloy wheels (Korama) 16 x 6.5" with 245/70 R16  Paint Metallic or Pearl Effect paint finish  Option Packs	Mechanical Differential Lock	•
Selectable 4MOTION Transmission (Standard with Manual)  Permanent 4MOTION Transmission (Standard with Auto)  Optional Equipments  Options Front fog lamps Alloy wheels (Korama) 16 x 6.5" with 245/70 R16  Paint Metallic or Pearl Effect paint finish  Option Packs		<u> </u>
Permanent 4MOTION Transmission (Standard with Auto)  Optional Equipments  Options Front fog lamps Alloy wheels (Korama) 16 x 6.5" with 245/70 R16  Paint Metallic or Pearl Effect paint finish Option Packs		
Optional Equipments  Options Front fog lamps Alloy wheels (Korama) 16 x 6.5" with 245/70 R16  Paint Metallic or Pearl Effect paint finish  Option Packs		<u>•</u>
Options   Front fog lamps ○   Alloy wheels (Korama) 16 x 6.5" with 245/70 R16   Paint   Metallic or Pearl Effect paint finish ○   Option Packs	Permanent 4MOTION Transmission (Standard with Auto)	
Options   Front fog lamps ○   Alloy wheels (Korama) 16 x 6.5" with 245/70 R16   Paint   Metallic or Pearl Effect paint finish ○   Option Packs		
Options   Front fog lamps ○   Alloy wheels (Korama) 16 x 6.5" with 245/70 R16   Paint   Metallic or Pearl Effect paint finish ○   Option Packs	Optional Equipments	
Front fog lamps Alloy wheels (Korama) 16 x 6.5" with 245/70 R16  Paint Metallic or Pearl Effect paint finish  Option Packs  Option Packs		
Front fog lamps Alloy wheels (Korama) 16 x 6.5" with 245/70 R16  Paint Metallic or Pearl Effect paint finish  Option Packs  Option Packs		
Front fog lamps Alloy wheels (Korama) 16 x 6.5" with 245/70 R16  Paint Metallic or Pearl Effect paint finish  Option Packs  Option Packs	Options	
Alloy wheels (Korama) 16 x 6.5" with 245/70 R16  Paint  Metallic or Pearl Effect paint finish  Option Packs		0
Metallic or Pearl Effect paint finish  Option Packs		•
Metallic or Pearl Effect paint finish  Option Packs		
Option Packs	Paint	
·	Metallic or Pearl Effect paint finish	0
·		
Drivers pack - Front lumbar support, automatic headlights, rain sensing wipers and additional 12v socket	Option Packs	
	Drivers pack - Front lumbar support, automatic headlights, rain sensing wipers and additional 12v socket	0

# **Technical Specifications**

Engine	TDI400 4x4	TDI420 4x4
Туре	4 cylinder Bi-turbo diesel, DOHC, 16 valve	
Cubic capacity, litres/cc	2.0 / 1,968	
Max power, kW @ rpm	132 @ 4,000	132 @ 4,000
Max torque, Nm @ rpm	400 @ 1,500 - 2,250	420 @ 1,750
Compression ratio	16.01:1	
Fuel system	Common Rail Direct Injection	
Exhaust emission control	Water-cooled exhaust gas recirculation (EGR), catalytic converter and diesel particulate filter (DPF)	
Fuel type (Recommended)	Diesel EN 590	
Transmission	6 Speed Manual	8 Speed Automatic
Driven wheels	4x4 (4MOTION) Selectable	4x4 (4MOTION) Permanent
Gear Ratios	Final Drive: 4.10	Final Drive: 3.70
	1st Gear: 3.583	1st Gear: 4.714
	2nd Gear: 1.889	2nd Gear: 3.143
	3rd Gear: 1.114	3rd Gear: 2.106
	4th Gear: 1.00	4th Gear: 1.667
	5th Gear: 0.564	5th Gear: 1.285
	6th Gear: 0.473	6th Gear: 1.00
		7th Gear: 0.839
		8th Gear: 0.667
	Reverse Gear: 3.250	Reverse Gear: 3.300
Fuel Consumption**		
Combined, L/100km	8.4	8.9
Urban, L/100km	10.1	11
Extra Urban, L/100km	7.4	7.7
CO <sub>2</sub> emissions, g/km	220	234
Fuel tank capacity, litres	80	
Towbar Capacity*		
Braked kg	3,000	
Unbraked, kg	750	
Towball load limit, kg	300	

<sup>\*\*</sup>Fuel consumption figures according to Australian Design Rule (ADR) 81/02 derived from laboratory testing. Factors including but not limited to driving style, road and traffic conditions, environmental influences, vehicle condition and accessories fitted, will in practice in the real world lead to figures which generally differ from those advertised. Advertised figures are meant for comparison amongst vehicles only.

<sup>#</sup>When fitted with Volkswagen Genuine Tow Bar. Towing capacities are applicable to Volkswagen Genuine Accessory Tow Bar. Towing capacity figures are maximum figures and actual towing capacity depends on factors including the laden mass of the vehicle, driving conditions and fitment of any accessories. Volkswagen Group Australia does not endorse or will not be held liable for any claim, loss or damage arising from the use or fitment of electronic trailer brakes.

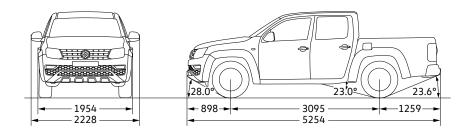
# **Technical Specification**

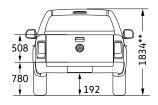
#### Chassis

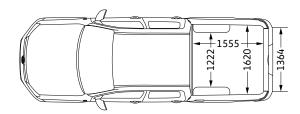
Full-length ladder frame chassis in high strength steel Fully galvanised body with 6 year anti-corrosion perforation warranty

Running Gear	2.0 litre, 4 cylinder TDI	
Suspension		
Front axle	Transverse link with A-frame arm double wishbone and anti-roll bar	
Rear axle	Multi-layer rigid axle with leaf spring and stabiliser bar	
Steering	Power assisted rack & pinion steering	
Brake systems		
Front, mm	303, Ventilated Discs	
Rear, mm	295, Drum	
Brake systems	ESP, off-road ABS, ASR, EDL, Hill Holder, Brake Assist, Traction Control and Off-Road ABS including Hill Descent	
Turning circle, metres	12.95	

# **Measurements and Dimensions**







<sup>\*\*</sup>Maximum height excludes styling bar fitment

# **Measurements and Dimensions**

Weights#	TDI400 4x4	TDI420 4x4
Unladen Mass Kg`s - Core	2,007	2,007
Payload <sup>‡</sup> kg - Core	1,033	1,033
Gross Vehicle Mass (GVM) kg	3,040	3,040
Gross Combined Mass (GCM) kg	5,550	5,550
Roof load, kg	100	100
Exterior Dimensions#		
Overall length mm	5,254	5,254
Width mm	1,954	1,954
Width incl. mirrors mm	2,228	2,228
Height, mm	1,834	1,834
Wheelbase mm	3,095	3,095
Ground clearance, mm	226	226
Entry angle	28°	28°
Departure angle	23.6°	23.6°
Ramp angle	23.0°	23.0°
Wading depth, mm	500	500
Tray Dimensions#		
Length, mm	_1,555	
Width mm (Max.)	1,620	
Width mm (between wheel arches)	1,222	
Tail gate opening mm (Max.)	1,364	
Height (tail gate) mm	508	
load area m	2.52t	
Height from ground mm	780	

# **Colours and Upholstery**

# Solid paint finishes



Candy White | Solid paint finish | B4B4

# Metallic and Pearlescent paint finishes



Mojave Beige | Metallic paint finish | 1B1B



Indium Grey | Metallic paint finish | X3X3



Pyrit Silver | Metallic paint finish | 8E8E



Atlantic Blue | Metallic paint finish | H7H7



Deep Black | Pearl paint finish | 2T2T

## Seat upholstery



Austin Cloth seat upholstery I Titanium Black and Moon Rock Grey

# The Amarok

Volkswagen Group Australia Pty Ltd 24 Muir Road Chullora NSW 2190 ABN 14 093 117 876

Printed in Australia October 2020 www.volkswagen.com.au

Publication: VWCAMA4CYLMY21

#### Important information

Apple CarPlay®is a registered trade mark of Apple Inc. Android Auto™ is a registered trade mark of Google Inc. MirrorLink® is a registered trade mark of Car Connectivity Consortium LLC. Bluetooth® is a registered trade mark of Bluetooth SIG Inc.

Volkswagen is distributed by Volkswagen Group Australia Pty Ltd (ABN 14 093 117 876) of 24 Muir Road Chullora, NSW 2190. Specifications are as planned at October 2020, for Model Year 2021 and are subject to change without notice or obligation. All information is this brochure are correct at the time of publication, however variations may occur from time to time and Volkswagen, in so far as it is permitted by law to do so, shall not be liable in any way as a result of any reliance by any person on anything contained in this brochure. Authorised Volkswagen Dealers will provide up-to-date information on model application, design feature, prices, and availability on request.