Description and Installation Instructions for Quicklaw[®] *for* Microsoft[®] Office

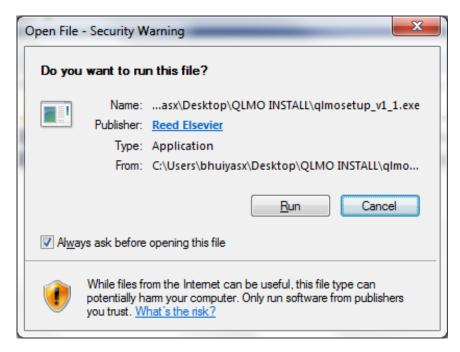
Description of Quicklaw for Microsoft Office File

File Name:	qlmosetup_v1_1.exe
File Description:	Installer for Quicklaw [®] for Microsoft [®] Office
File Type:	Executable
File Size:	80872 KB (78.9 MB)
File Version:	1.1.0.0

Installation Instructions

To install the Quicklaw for Microsoft Office Installer:

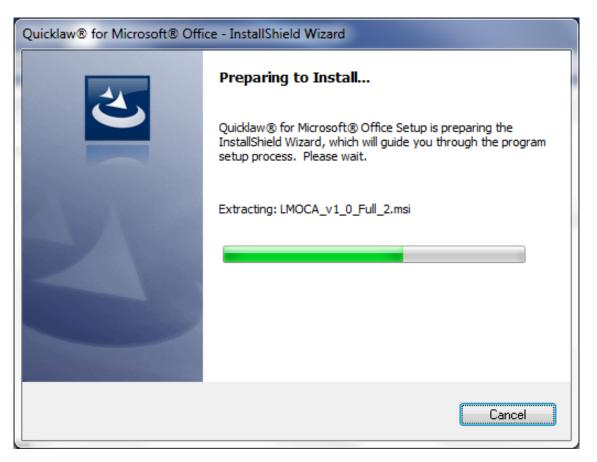
- 1. Double-click the **qlmosetup_v1_1.exe** desktop icon.
- 2. Click Run to launch the Quicklaw for Microsoft Office InstallShield Wizard.



LexisNexis[®]

www.lexisnexis.ca/quicklaw-office | 1-800-255-5174

3. The installer extracts the setup file on your computer and displays the following window briefly





www.lexisnexis.ca/quicklaw-office | 1-800-255-5174

4. Select the I Accept the terms in the License Agreement radio button and then click Next.

🖞 Quicklaw® for Microsoft® Office - Installation Wizard		
Welcome to This wizard will install the Quicklaw® for Microsoft® Office on your computer. To continue, click Next.		
License Agreement		
Canada Version QUICKLAW® FOR MICROSOFT® OFFICE ARGE LAW ADDENDUM This Quicklaw® for Microsoft® Office ("Lexis for Microsoft Office") Addendum ("Addendum") amends and supplements the terms of the Subscription Agreement either previously or simultaneously executed between LexisNexis Canada Inc. ("LN") and ("Subscriber"), including any amendment thereto for a fixed rate, minimum term or custom billing arrangement (collectively the "Agreement").		
I Accept the terms in the License Agreement Do Not Accept the terms in the License Agreement InstallShield		
< <u>B</u> ack <u>N</u> ext > Cancel		



www.lexisnexis.ca/quicklaw-office | 1-800-255-5174

5. The setup wizard will identify your version of Microsoft Office and display the following window. Click **Next**.

🛃 Quicklaw® for Microsoft® Office - Installation Wizard	
	LexisNexis*
	Install Quicklaw® for Microsoft® Office for the following Microsoft Office applications.
	Microsoft Outlook 2010
	Microsoft Word 2010
	Microsoft Outlook 2007
	Microsoft Word 2007
	< <u>B</u> ack Next > Cancel



www.lexisnexis.ca/quicklaw-office | 1-800-255-5174

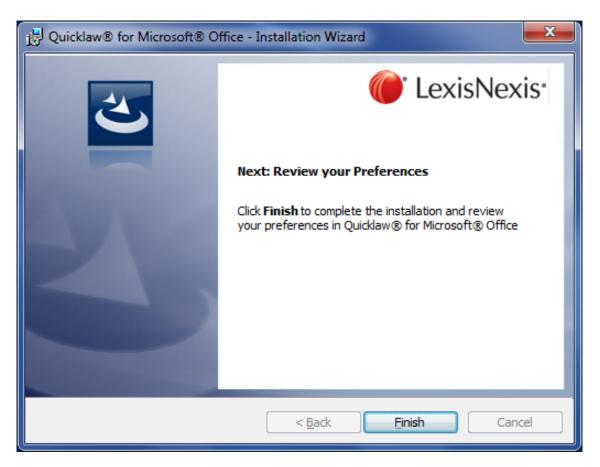
6. The installer will continue the installation process:





www.lexisnexis.ca/quicklaw-office | 1-800-255-5174

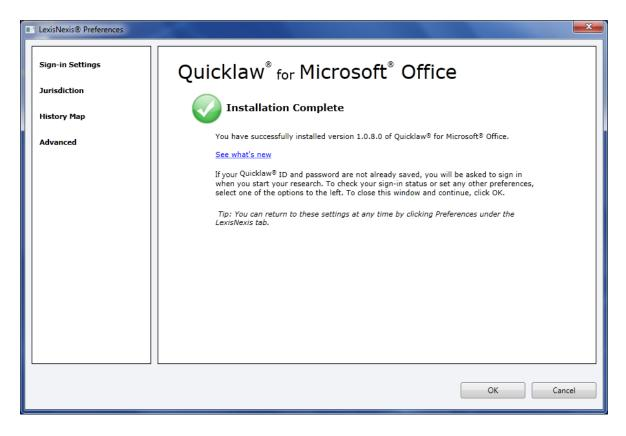
7. Once setup finishes, it will show the following window. Click **Finish**.





www.lexisnexis.ca/quicklaw-office | 1-800-255-5174

8. Once installation is done you can click **OK** on the following window:





www.lexisnexis.ca/quicklaw-office | 1-800-255-5174