QGov & Self Service Portal

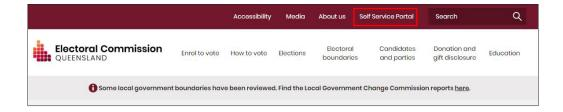
Frequently Asked Questions



I HAVE AN EXISTING QGov ACCOUNT

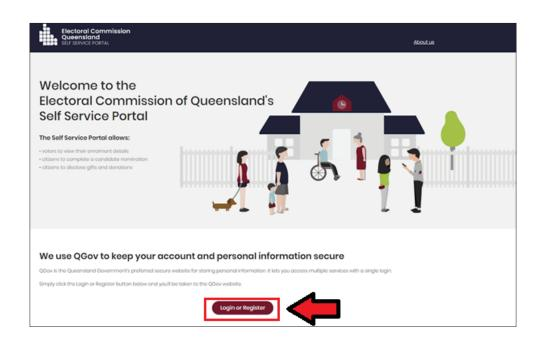
Q. How do I link my QGov account to my EOI?

1. Go to the ECQ's website at https://www.ecq.qld.gov.au/ and click on the 'Self Service Portal' button at the top of the screen.



You can also access the ECQ's Self Service Portal directly at https://selfserv.elections.qld.gov.au/

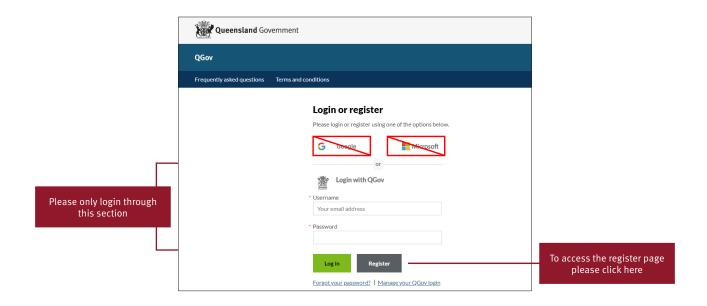
2. From the Self Service Portal, click on the 'Login or Register' button at the bottom of the page, which will allow you to login using QGov.





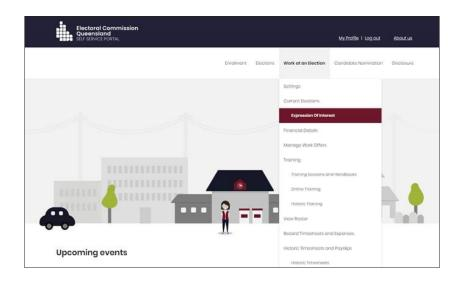
I HAVE AN EXISTING QGov ACCOUNT

3. Enter your username (email address) and password, click 'Log in'.



Note: Make sure the email address you are using is the same one you used to create your initial EOI.

4. You will be redirected back to the Self Service Portal home page. From there if you hover over the 'Work at an election' button and click on the 'Expression of Interest' tab you will be able to view your application.



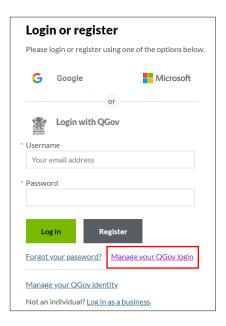


I HAVE AN EXISTING QGov ACCOUNT

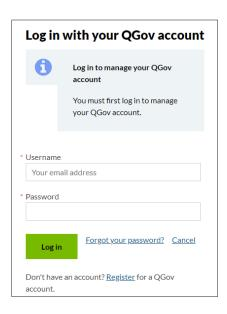
Q. I have an existing QGov account – but the email is different to my EOI email?

If you already have a QGov account but want to amend that email to the one used in your EOI, you can change your username through the 'Manage your QGov login' link on the login page.

1. Click on 'Manage your QGov login'.



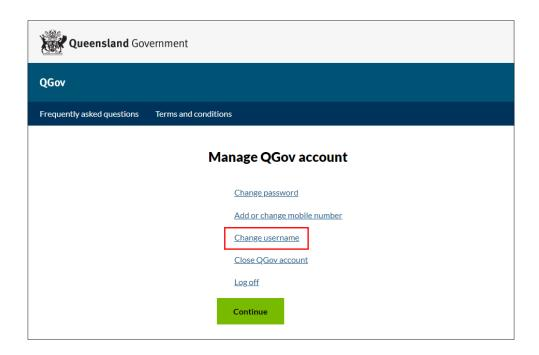
2. This will ask you to enter your existing QGov login details.





I HAVE AN EXISTING QGOV ACCOUNT

3. Once you are logged in you can select to change your username. Change the username email to the email used for your EOI.



Q: I can see on the login page of QGov that I can register/login via my Google or Microsoft account – can I use this?

A: You can login to QGov using your Google or Microsoft account providing the email address you login with is the same as your EOI. If you use a different email address for your Google or Microsoft account you will not be able to see your EOI details. If you are unsure what your Google or Microsoft account details are we recommend you create a username and password and continue to use these login details every time you login to your ECQ Self Service Portal.

Q: Why won't my QGov account link to my ECQ EOI?

A: The email for your QGov account will need to be the same as the one submitted in your EOI for the two accounts to link. If you have checked that the email addresses are the same and you still can't see your EOI please contact ECQ on 1300 881 665 or at staffing@ecq.qld.gov.au and we will check your account details.