# **ACR Research Operations Infrastructure**

### **ACR CRI Services**

Services of a full clinical CRO

### **Funding**

**Grants and Commercial Sponsors** 

#### **Project Development**

Study Design and Contracting

# Study Execution & Operational Management

Image Collection + QC, Data Collection + QC, QA + Regulatory, Reviewer Contracting & Mgmt.

#### **Study Document Creation**

Protocol, Charter, Imaging
Manual, Data Management Plan,
Blinded Read Manual

### **Analysis**

Image Central Review, Validation, Analytic Tools + Pipelines, Statistical Analysis, Data Transfer

#### **Site Services**

Site Selection & Qualification, Subject Recruitment Mgmt., Site/Reader/CRO Training, IT Informatics Solutions



### **Research Project Types**

Clinical trial services to support all project types

- Screening/Detection
- Therapeutic/Response Trials
- Radiation Therapy
- Novel Imaging Methods
- Biomarker
  Development/Validation
- Central Reader Studies

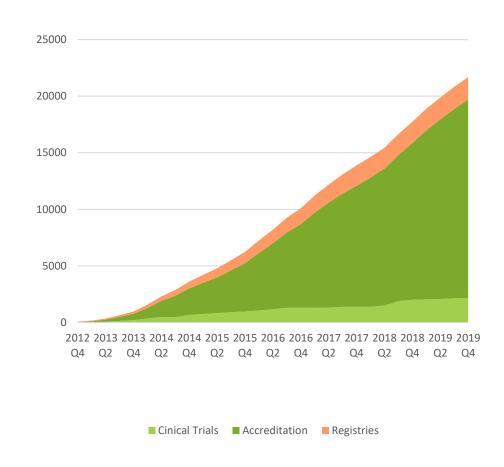
- Reader Education / Truther / Testing
- Software/Hardware Validation
- Registries
- Al Algorithm Development / Validation
- Socio-Economic Research



# **ACR Research Clinical Systems**

## TRIAD - <u>Transfer of Images and Data</u>

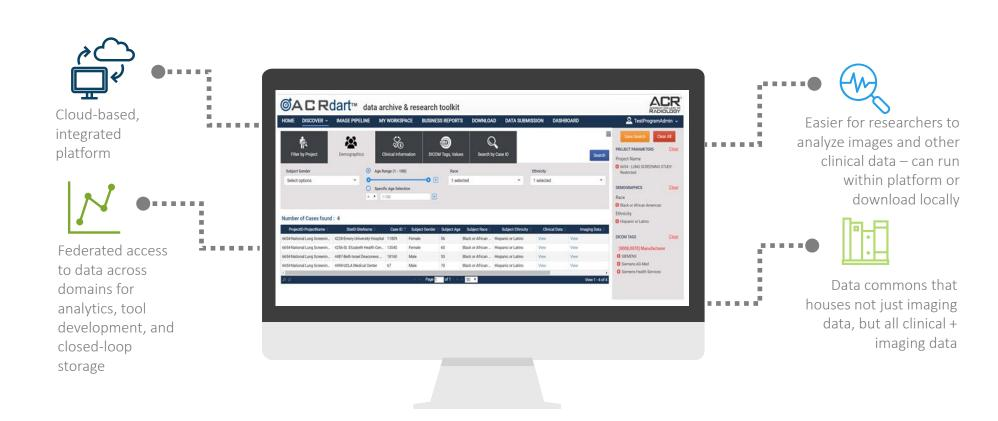
- Developed to support image-sharing and workflow needs
- Standards-friendly (DICOM, IHE) and FDA Compliant (CFR 21 Part 11)
- Broad Portfolio
  - Supports Data Workflow for Research, Education, and Quality Programs
  - Over 10 Years Serving Diagnostic and Radiation Therapy Clinical Trials
  - All ACR Accreditation image submissions received through TRIAD
  - Web-based uploading (e.g. AIRP)
  - ACRConnect, as the next generation, provides a vendor-neutral infrastructure, making it easier for collaborations and expansion
- Anonymization
  - Unique profiles configured by Administrator
    - Flexibility to assign at the trial, site, submission parameters or DICOM tag level
  - Applied automatically locally prior to ingestion and/or outbound



## **TRIAD-Connect**

https://acr-1.wistia.com/medias/yark5c83be

## DART - <u>Data Archive and Research Toolkit</u>

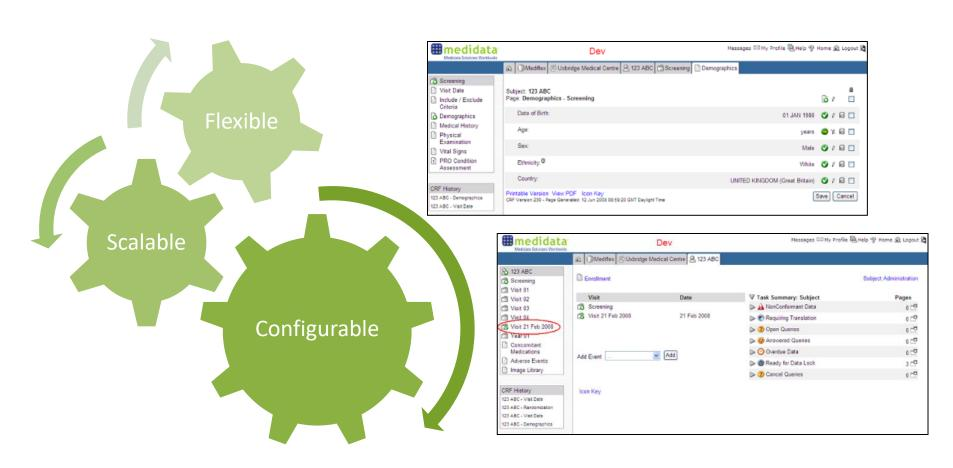


# **DART**

https://acr-1.wistia.com/projects/1uile69d9a

### **Medidata RAVE**

 Industry's leading solution for capturing, managing, and reporting patient data



### **Core Lab – Imaging Applications**

- Volumetric Measurements/Segmentation
  - MiM Vista FDA Cleared
  - OsiriX\* FDA Cleared
  - Velocity FDA Cleared
- DICOM Viewer/QC
  - IQ View\* FDA Cleared
  - Clear Canvas\*
  - Sante\*
  - DICOM Works
  - MiM Vista for PET QC FDA Cleared
  - Velocity
  - TRIAD
- RECIST Evaluation
  - IQ View\*
  - CEDARA
  - OsiriX\* FDA Cleared
  - Mirada FDA Cleared

- Angiography/CTA
  - Aquarius iNtuition- Tera Recon\*
- SUV Measurements
  - GE
  - SIEMENS
  - PHILIPS
  - MiM Vista
  - Velocity
  - MatLab/SPM\*
- Fusion
  - MiM Vista
  - Velocity
  - MatLab/SPM\*
- Dynamic Contrast MRI
  - Apollo MIStar
- MR Spectroscopy
  - Acorn NUTS





