



PV-LOK™ Series PWPF for PVC Fitting Restraint (CIOD)





Cross Section of PV-LOK illustrates directional grip of serrations to maximize restraint of PVC pipe.





Features & Advantages:

The PV-LOK™ Series PWPF restrainer incorporates a series of machined serrations that effectively engage PVC pipe walls, to provide positive joint security and full support of the pipe. The directional gripping action maximizes restraint during increased line pressures such as those resulting from surges and water hammers. The Series PWPF incorporates a PV-LOK clamping ring, restraining rods, and two piece beveled back up ring for the PVC fitting to provide the necessary joint restraint.

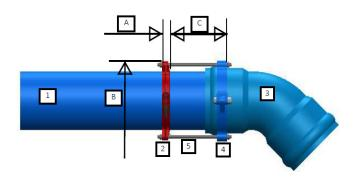
Sample Specification:

Restraint devices for joining plain end PVC pipe to gasketed PVC pressure fittings shall consist of a split clamping ring that incorporates a series of machined serrations (not "as cast"), providing positive restraint, exact fit and full support of the pipe wall. Restraining rods and nuts shall connect the restrained pipe end to a two-piece, beveled backup ring that seats comfortably behind the PVC gasketed fitting bell. In applicable sizes, the interlocking ear or two piece design on the back-up ring shall provide tongue-and-groove seating to eliminate flexing under increased pressure and surges. In applicable sizes, the multi-part back-up ring shall utilize side clamping bolts to assemble behind the fitting bell. Devices shall carry a minimum 2:1 safety factor and meet or exceed the recognized testing standards for restrained joints on PVC pressure pipe and offer factory certification and independent test results. Restraint devices for joining PVC pipe to PVC gasketed pressure fittings shall be SIGMA PV-LOKTM Series PWPF or approved equal.

Material:

- Serrated Clamping Ring and beveled backup ring: ASTM A536 65-45-12 Ductile Iron with standard coating or epoxy based e-coat.
- Side Clamping Bolts and Hex Nuts: ASTM A449 with high strength steel standard zinc-plated or Stainless Steel or Cor-Blue
- Restraining Rods and Hex Nuts: High strength low alloy steel (AWWA/ANSI C111/ A21.11) or Stainless Steel or Cor-Blue
- Epoxy based e-coat is called CORRSAFE (A cationic epoxy base coating applied using a time tested electrodeposition process)
- Cor-Blue is Fluoropolymer fastner coating process

K™ Series PWPF for PVC Fitting Restraint (CIOD)



- 1. Plain End PVC Pipe
- 2. PV-LOK Restrainer Clamp
- 3. PVC Fitting
- 4. PWPF Beveled Back-up Ring
- 5. Restraining Rod

Dimensions in Inches, Weights in Pounds:

Size	Part #	PVC Pipe OD	DIMENSIONS			BACK UP RING					SERRATED RING					HARDWARE					
			А	В	С	Part#	QTY	Clamping Bolt Size	QTY	Clamping Bolt Torque	Part #	QTY	Clamping Bolt Size	QTY	Clamping Bolt Torque	Restraining Rod Size	QTY	NUT SIZE	QTY	"Washer (D x L x W X T)"	QTY
4	PWPF-C4	4.80	1.25	9.13	10.0	PWPF-C4R	1	NA	NA	NA	PW-C4	1	5/8 x 3 3/8	2	85 ft-lbs	3/4 x 12	2	3/4	4	NA	NA
6	PWPF-C6	6.90	1.25	11.75	10.0	PWPF-C6R	1	NA	NA	NA	PW-C6	1	5/8 x 3 3/8	2	85 ft-lbs	3/4 x 12	2	5/8	4	NA	NA
8	PWPF-C8	9.05	1.75	12.81	10.0	PWPF-C8R	1	NA	NA	NA	PW-C8	1	3/4 x 3 7/8	2	100 ft-lbs	3/4 x 12	2	5/8	4	NA	NA
10	PWPF-C10	11.10	1.75	16.88	15.0	PWPF-C10R	1	3/4 x 3 1/4	2	125 ft-lbs	PW-C10	1	7/8 x 4 3/8	2	125 ft-lbs	3/4 x 17	4	3/4	8	NA	NA
12	PWPF-C12	13.20	1.75	19.12	15.0	PWPF-C12R	1	3/4 x 3 1/4	2	125 ft-lbs	PW-C12	1	7/8 x 4 3/8	2	125 ft-lbs	3/4 x 17	4	3/4	8	NA	NA
14	PWPF-C14	15.30	3.50	21.1	22.0	PWPF-C14R	1	3/4 x 4 1/2	4	130 ft-lbs	PW-C14	1	7/8 x 6 1/4	4	130 ft-lbs	3/4 x 24	6	3/4	12	7/8 x 2 x 2 x 1/4	12
16	PWPF-C16	17.40	3.50	23.58	22.0	PWPF-C16R	1	3/4 x 4 1/2	4	130 ft-lbs	PW-C16	1	7/8 x 6 1/4	4	130 ft-lbs	3/4 x 24	6	3/4	12	7/8 x 2 x 2 x 1/4	12
18	PWPF-C18	19.50	4.25	25.8	22.0	PWPF-C18R	1	3/4 x 5 1/2	4	130 ft-lbs	PW-C18	1	1 x 6 1/4	4	130 ft-lbs	3/4 x 24	8	3/4	16	7/8 x 2 x 2 x 1/4	16
20	PWPF-C20	21.60	5.00	29.06	30.0	PWPF-C20R	1	1 1/4 x 8 1/2	4	130 ft-lbs	PW-C20	1	1 1/4 x 6 1/2	4	130 ft-lbs	3/4 x 36	8	3/4	16	7/8 x 2 x 2 x 1/4	16
24	PWPF-C24	25.80	5.00	34.64	30.0	PWPF-C24R	1	1 1/4 x 8 1/2	4	130 ft-lbs	PW-C24	1	1 1/4 x 6 1/2	4	130 ft-lbs	3/4 x 36	10	3/4	20	7/8 x 2 x 2 x 1/4	20
30	PWPF-C30	32.00	5.50	41.8	36.0	PWPF-C30R	1	1 1/4 x 8 1/2	4	130 ft-lbs	PW-C30	1	1 1/4 x 8 1/2	4	130 ft-lbs	1 x 40	10	1	20	1 1/8 x 2 1/2 x 2 1/2 x 5/16	20
36	PWPF-C36	38.30	5.50	49.04	36.0	PWPF-C36R	1	1 1/4 x 8 1/2	4	130 ft-lbs	PW-C36	1	1 1/4 x 8 1/2	4	130 ft-lbs	1 x 40	12	1	24	1 1/8 x 2 1/2 x 2 1/2 x 5/16	24
42	PWPF-C42	44.50	6.26	57.18	44.0	PWPF-C42R	1	1 1/2 x 9	6	175 ft-lbs	PW-C36	1	1 1/2 x 9	4	175 ft-lbs	1 1/4 x 48	16	1 1 /4	32	1 3/8 x 3 x 3 x 3/8	32
48	PWPF-C48	50.80	6.26	63.48	44.0	PWPF-C48R	1	1 1/2 x 9	4	175 ft-lbs	PW-C36	1	1 1/2 x 9	4	175 ft-lbs	1 1/4 x 48	16	1 1 /4	32	1 3/8 x 3 x 3 x 3/8	32


Note: PV-LOK products are rated with a working pressure equal to that of the PVC pipe to which they are applied.

Pressure Rating:


	Part #	Pressure Rating													
Nominal Pipe Size						ASTM D2241									
0126		DR14	DR17	DR18	DR21	DR25	DR27.5	DR32.5	DR41	DR51	SDR17	SDR21	SDR26	SDR32.5	SDR41
4	PWPF-C4	-	-	-	-	-	-	-	-	-	250	200	160	125	100
6	PWPF-C6	305	250	235	200	165	150	-	-	-	250	200	160	125	100
8	PWPF-C8	305	250	235	200	165	150	-	-	-	250	200	160	125	100
10	PWPF-C10	305	250	235	200	165	150	-	-	-	250	200	160	125	100
12	PWPF-C12	305	250	235	200	165	150	-	-	-	250	200	160	125	100
14	PWPF-C14	305	250	235	200	165	150	-	-	-	250	200	160	125	100
16	PWPF-C16	-	250	235	200	165	150	125	100	-	-	-	-	-	-
18	PWPF-C18	-	250	235	200	165	150	125	100	-	-	-	-	-	-
20	PWPF-C20	-	250	235	200	165	150	125	100	80	-	-	-	-	-
24	PWPF-C24	-	250	235	200	165	150	125	100	80	-	-	-	-	-
30	PWPF-C30	-	250	235	200	165	150	125	100	80	-	-	-	-	-
36	PWPF-C36	-	250	235	200	165	150	125	100	80	-	-	-	-	-
42	PWPF-C42	-	250	235	200	165	150	125	100	80	-	-	-	-	-
48	PWPF-C48	-	-	-	200	165	150	125	100	80	-	-	-	-	-

Installation instructions PWPF-C


1. Assemble the plain end PVC pipe and PVC fitting according to manufacturer's installation instructions.




2.Install the beveled back up ring (non-serrated, two piece interlocking ring) set behind the gasketed bell of the PVC fitting, allowing the ring to seat evenly against the fitting bell. Direction of the ring to be installed to be noted from the arrows in the sticker.



3. Insert the restrainer rods through the retainer ear back toward the pipe and mark a reference line approximately 2 inches from the rod end, maintaining the "C" dimension. Install the serrated clamping ring (PV-LOK) at this mark, making sure the protrusions on the restrainer ears face toward the fitting bell to the fitting bell to ensure proper direction of the angled serrations (Please read the arrows in the sticker). Tighten the clamping bolts to recommended torque.





4. Insert the restrainer rods provided and snug the retaining nuts behind the ears on both the clamping ring (against the flat surface) and back-up ring. Do not over-tighten retaining nuts, approximately one turn with a wrench.





SIGMA

LOCATIONS

Northeast Region

Cream Ridge, New Jersey (HQ) 700 Goldman Drive Cream Ridge, NJ 08514 Phone (800) 999-2550 crmcsr@sigmaco.com

REPCO

51 Rue Gingras Warwick, QC J0A 1M0 Phone (888) 744-6262 iboucher@repco.ca

Concord Supply

2353 Bowman Street Innisfil, Ontario L9S 3V6 Phone (877) 436-3800 tanya@concordsupply.ca

Midwest Region

Sauk Village, Illinois

21699 Torrence Avenue Sauk Village, IL 60411 Phone (888) 999-0420 chicsr@sigmaco.com

Denver, Colorado

22700 I-76 Frontage Rd Brighton, CO 80603 Phone (888) 999-0420 dbrugger@sigmaco.com

Southeast Region

Alexander City, Alabama

1500 Highway 22 W Alexander City, AL 35010 Phone (800) 824-4513 alxcsr@sigmaco.com

Southwest Region

Houston, Texas

5000 Askins Lane Houston, TX 77093 Phone (800) 999-0109 htncsr@sigmaco.com

Western Region

Ontario, California

4652 E. Guasti Road Ontario, CA 91761 Phone (800) 688-6230 ontcsr@sigmaco.com

Auburn, Washington (Branch)

902 W Main Street Auburn, WA 98001 Phone (800) 688-6230 ontcsr@sigmaco.com

AWWA Ductile Iron Fittings



- 2-64" C153 Ductile Iron Mechanical Joint Fittings
- 2-48" C110 Ductile Iron Mechanical Joint Fittings
- 2-64" C110 Ductile Iron Flanged Fittings
- · 3-24" C153 Ductile Iron Push-On Fittings
- 4-24" C110 Ductile Iron Push-On Fittings
- 3-36" Ductile Iron Mechanical Joint Connector • C116 Fusion Bonded Epoxy Lining Available
- PROTECTO 401® Ceramic Epoxy Lining Available

Visit our website for available special coatings. https://www.sigmaco.com/project/fittings-coatings-linings/

Mechanical Joint Accessories



- Prepackaged and Loose Mechanical Joint Accessories
- SIGMASEAL™ Improved Mechanical Joint Gasket
- Snap-On Multi-Purpose Gasket for Ductile Iron or PVC Pressure Pipes
- OMNI-SLEEVE™ Improved Wall Penetration Sleeve
- · Specialty Bolts and Nuts for Mechanical Joint Assemblies

ONE-LOK[™] Wedge Action Restraints



- 3-48" ONE-LOK D-SLDE Domestic Wedge Restraint for Ductile Iron Pipe
- 3-64" ONE-LOK SLDE Wedge Restraint for Ductile Iron Pipe (Import)
- 4-48" ONE-LOK T-SLDE Tandem Wedge Restraint for High Pressure Ductile Iron Pipe
- 3-36" ONE-LOK D-SLCE Domestic Wedge Restraint for PVC Pipe
- 3-12" ONE-LOK SLC Wedge Restraint for PVC Pipe (Import)
- 3-60" ONE-LOK SLCE Wedge Restraint for PVC Pipe (Import)
- 3-80 ONE-LOK SLOE Wedge Restraint for Vol. 150 (III.)
 3-42" ONE-LOK SLDEH Wedge Harness Restraint for Ductile Iron Pipe
 4-12" /16" /20" ONE-LOK SLDM Wedge Restraint for Oversized Cast Iron Pipe
- 4-48" ONE-LOK SSLD Split Wedge Restraint for Installed Ductile Iron Pipe & Fitting
 4-36" ONE-LOK SSLDH Split Wedge Harness Restraint for Installed Ductile Iron Pipe
- 4-12" ONE-LOK SLCEH Wedge Harness Restraint for AWWA C900 PVC Pipe

Visit our website for available special coatings. https://www.sigmaco.com/download/corrsafe-alternative-coating-forenhanced-exterior-corrosion-protection-on-wedge-and-serration-type-restrainers/

PV-LOK™ Serration Lock Restraints



- 4-48" PV-LOK PWM Serrated Restraint for Ductile Iron Fitting & AWWA C900/905 PVC Pipe
- 4-48" PV-LOK PWP Serrated Bell Joint Restraint for AWWA C900/905 PVC Pipe
- 4-12" PV-LOK D-PWP Domestic Serrated Bell Joint Restraint for AWWA C900 PVC Pipe
- 4-12" PV-LOK PWPF Restraint for AWWA C900/905 PVC Pipe & PVC Fitting
- 4-12" PV-LOK PWH Serrated Harness Restraint for AWWA C900 PVC Pipe
- 2-12" PV-LOK PVM Serrated Restraint for Ductile Iron & IPS OD PVC pipe
- 2-12" PV-LOK PVP Serrated Bell Joint Restraint for IPS OD PVC Pipe
- 2-8" PV-LOK PVPF Serrated Restraint for IPS OD PVC Pipe & PVC Fitting

• 4-12" PV-LOK PWP Serrated Bell Joint Restraint for Ductile Iron Pipe

Visit our website for available special coatings. https://www.sigmaco.com/download/corrsafe-alternative-coating-forterior-corrosion-protection-on-wedge-and-serration-type-restrainers/

HDPE (Raven) Products



- Rotational Molded Meter Boxes & Pits
- Optional White Interior Available
- · Light & Medium Duty Load Capacities
- Extensive Nationwide Inventory
- · Rotational Molded Oil-Water Separators
- OEM Service Available

Municipal Construction Castings



- Manhole Rings and Covers
- Curb and Meter Boxes
- · Frames and Grates
- Storm Inlets
- · Valve Boxes, Risers, and Extensions

Products for the Ductile Iron Fabricator



- · 3-64" High Hub Threaded Flanges
- 3-48" Tapped High Hub Threaded Flanges
- 3-36" Extra Heavy 250lb Drilled Threaded Flanges
- 3-48" Threaded MJ Bell Adapters • 3-48" MJ x PE Bell adapter
- 3-48" Anchor Flanges
- 3-16" Filler Flanges

Extended Range Products



- Flange-Pak™ Prepackaged Flange Accessory Sets
- · Polyethylene Encasement for Ductile Iron Pipe
- Copper Tubing Products
- Tracer Wire & Detectable/Non-Detectable Marking Tape
- Pipe Joint Lubricant & Hydraulic Cement
- · Socket Clamps and Tie Rod Accessories · Boxlok Valve Box Alignment Device
- · Cast Iron Companion Flanges

Flange Adapters



- 3-36" SIGMAFLANGE Flange Adapter Sleeve for PVC and Ductile Iron Pipe
- 2-48" ZIP FLANGE Set Screw Style Flange Adapter
- 3-36" SIGMAFLANGE Universal Joint for Flanged Fittings, Flanged Pipes & Valves

www.sigmaco.com

Terms and Conditions of Sales available at our website