

25
24

K-STATE
MEN'S BASKETBALL



ARTHUR KALUMA



R.J. JONES



MACALEAB RICH



CAM CARTER



DAI DAI AMES



TAJ MANNING



JERRELL COLBERT



TAYMONT LINDSEY



DAVID N'GUESSAN



QUES GLOVER



DORIAN FINISTER



WILL MCNAIR JR.



TYLOR PERRY



JEROME TANG
HEAD COACH

K-STATE MEN'S BASKETBALL



11.1
EMPORIA ST.



11.6
USC



11.10
BELLARMINE



11.13
SOUTH DAKOTA ST.



11.17
PROVIDENCE



11.19
GEORGIA OR
MIAMI (FLA.)



11.22
CENTRAL
ARKANSAS



11.28
ORAL ROBERTS



12.2
NORTH ALABAMA



12.5
VILLANOVA



12.9
LSU



12.17
NEBRASKA



12.21
WICHITA ST.



1.2
CHICAGO ST.



1.6
UCF



1.9
WEST VIRGINIA



1.13
TEXAS TECH



1.16
BAYLOR



1.20
OKLAHOMA ST.



1.24
IOWA ST.



1.27
HOUSTON



1.30
OKLAHOMA



2.3
OKLAHOMA ST.



2.5
KU



2.10
BYU



2.17
TCU



2.19
TEXAS



2.24
BYU



2.26
WEST VIRGINIA



3.2
CINCINNATI



3.5
KU



3.9
IOWA ST.



HOME
AWAY
NEUTRAL

2023-24 SEASON GUIDE

Table on Contents

2023-24 Preview [2-12]

Media Information | Department Directory 2-3
 2023-24 Schedule 7
 2023-24 Roster | TV/Radio Speed Chart 8-9
 2023-24 Preseason Notes 10-11
 2023 Summer Trip (Israel-Abu Dhabi) 12

Coaching Staff [13-30]

Head Coach Jerome Tang 14-17
 Associate Head Coach Ulric Maligi 18-19
 Assistant Coach Jareem Dowling 20
 Assistant Coach Rodney Perry 21
 Assistant Coach/Chief of Staff Marco Borne 22
 Assistant Coach/Special Assistant Anthony Winchester 23
 Staffers Bailey Bachamp/Austin Carpenter/Franklin Miskelly 24
 Support Staff 25-27, 30
 President Richard M. Linton 28
 Athletics Director Gene Taylor 29

Meet the Wildcats [31-56]

Senior Ques Glover 32-34
 Senior Will McNair Jr 35-37
 Senior David N'Guessan 38-40
 Senior Tylor Perry 41-43
 Senior Nae'Qwan Tomlin 44-45
 Junior Cam Carter 46-47
 Junior Arthur Kaluma 48-49
 Redshirt Sophomore Jerrell Colbert 50
 Senior Taymont Lindsey 51
 Redshirt Freshman Dorian Finister 52
 Redshirt Freshman Taj Manning 52
 Freshman Dai Dai Ames 53
 Freshman R.J. Jones 53
 Freshman Macaleab Rich 54

2022-23 Season Review [57-78]

2022-23 Review 58
 2022-23 Results | Season Statistics 59-64
 2022-23 Recaps | Boxcores 67-77
 2022-23 Big 12 Conference Review 78

Results [79-132]

Annual Team Results | Miscellaneous Records 80-83
 Streaks/Margins | K-State in Opener 84-85
 Record vs. Opponents | Record vs. Conferences 86-87
 2023-24 Opponents | Series Histories | Tournament History 88-101
 Attendance | Overtime | Comebacks | Buzzer Beaters | Polls 102-109
 Bramlage Coliseum | Other Home Venues 110-113
 Year-by-Year Results | Exhibition History 114-132

Records [133-172]

Annual Team Results | Statistics 134-137
 Scoring | 1,000-Point Club 138-147
 Top Performances | Double-Doubles | Statistical Categories 148-171
 The Last Time 172

Honors [173-186]

Honored Wildcats | All-Americans 174-186

Postseason [187-202]

Conference Championship (Big Eight | Big 12) 188-189
 Postseason History | Records 190-193
 NCAA Tournament Boxscores 194-201

History [203-228]

A Championship Tradition 204-207
 Coaching History 208-209
 All-Time Lettermen | Jersey Numbers 210-213
 Career Statistics 214-226

Credits

The 2023-24 Kansas State University Men's Basketball Media Guide is a product of the Athletics Communications Office, published by K-State Athletics, Inc.

MANAGING EDITOR AND PRINCIPLE DESIGN:

Tom Gilbert, Director of Men's Basketball Communications

RESEARCH: Special thanks to previous SIDs/student assistants

COVER DESIGNS: Principle design by Ryan Barten, Director of Creative - Graphic Design


PHOTOGRAPHY: Action photos by Pete Aiken, Lathé Cobb (headshots and mock action), Chandler Mixon and Scott Weaver.

PRINTING: Sun Graphics [Parsons, Kan.] www.sun-graphics.com. Special thanks to John Hohenshell and the staff of Sun Graphics.



Tom Gilbert
 Director of Men's Basketball Communications

National Honor



The 2021-22 Kansas State men's basketball media guide was judged "Best in the Nation" by the College Sports Communicators (CSC). It was the first "Best in the Nation" distinction and the seventh time since

2010 that the guide has finished among the nation's Top 10. The 2022-23 game notes were judged eighth nationally by the organization.

2023-24 Quick Facts

General Information

Name Kansas State University
 City/Zip Manhattan, KS 66502
 Founded 1863
 Enrollment 19,745 (Fall 2023)
 Nickname Wildcats
 School Fight Song Wildcat Victory
 Arena (Year Opened)/Capacity Bramlage Coliseum (1988)
 Capacity 11,010
 President Dr. Richard H. Linton (Virginia Tech '88)
 Director of Athletics Gene Taylor (Arizona State '80)
 Faculty Representative Dr. Shawna Jordan (K-State '96)

Men's Basketball History

First Year of Basketball 1902
 Overall All-Time Record 1,721-1,223 (.585)
 Conference Championships (Last) 19 (2019)
 Overall Postseason Record 46-44 (.511)
 Years in NCAA Tournament 32
 All-Time Record 40-36 (.526)
 Final Four Appearances (Last) 4 (1964)
 Elite Eight Appearances (Last) 13 (2023)
 Sweet 16 Appearances (Last) 18 (2023)
 Regional Titles (Last) 3 (1964)
 Last Appearance 2023 NCAA East Regional Finals
 Result Lost to FAU, 79-76
 Years in National Invitational Tournament (NIT) 7
 All-Time Record 6-8 (.429)
 Final Four Appearances (Last) 1 (1994)
 Last Appearance 2009 NIT Second Round
 Result Lost to San Diego State, 70-52
 Conference Tournament Titles (Last) 2 (1980)
 All-Time Conference Tournament Record 37-44 (.457)
 Big 12 Championship Record 17-26 (.395)
 Last Appearance 2023 Big 12 Championship Quarterfinals
 Result Lost to TCU, 80-67

Men's Basketball Staff

Head Coach Jerome Tang (Charter Oak State College '07)
 Record at School/Years 26-10/Second Year
 Career Record/Years 28-10*/Second Year
 *2 wins came in his stint as interim head coach at Baylor
 Associate Head Coach Ulric Maligi (Howard '06)
 Assistant Coach Jareem Dowling (Maryland-Eastern Shore '05)
 Assistant Coach Rodney Perry (Missouri State '94)
 Assistant Coach/Chief of Staff Marco Borne (Dillard '03)
 Assistant Coach/Special Assistant Anthony Winchester (WKU '06)
 Director of Operations Bailey Bachamp (Kansas State '11)
 Director of Development Austin Carpenter (Oklahoma '20)
 Strength Coach Phil Baier (Springfield College '13)
 Athletic Trainer Luke Sauber (Kansas State '05)
 Graduate Student Managers Nate Awbrey (Manhattan Christian '22)
 Brandon Branch (Memphis '17), Jaycee Cruz (McMaster '17)
 Chris Eretuei (Maine '20), Jarad Hollis (North Texas '23)

Team Information

	Total	Home	Away	Neutral
2022-23 Overall Record	26-10	16-1	4-7	6-2
2022-23 Big 12 Record	11-7	8-1	3-6	—
Big 12 Finish				t-3rd
Starters Returning/Lost				3/4
Letterwinners Returning/Lost				4/7
Newcomers				8
Roster Breakdown (Sr./Jr./So./Fr.)				6/3/1/4

Personnel Picture

Starters Returning (3)
 ■ Nae'Qwan Tomlin (6-10, 210, Sr.-TR, W)
 10.4 ppg., 5.9 rpg., 1.0 bpg. (36 GP, 36 GS)
 ■ Cam Carter (6-3, 190, Jr.-1L, G)
 6.5 ppg., 3.0 rpg., 1.4 apg., 26.3 mpg. (36 GP, 36 GS)
 ■ David N'Guessan (6-9, 215, Sr.-1L, W)
 6.4 ppg., 3.5 rpg., 0.5 bpg., 19.5 mpg. (29 GP, 18 GS)

Other Lettermen Returning (3)

- Dorian Finister (6-5, 190, So.-1L, G) redshirt in 2022-23
 12.3 ppg., 6.8 rpg., 3.0 apg., at Carver (La.) HS in 2021-22
 - Jerrell Colbert (6-10, 235, So.-RS, F) redshirt in 2022-23
 0.5 ppg., 1.3 rpg., 0.5 apg., at LSU in 2021-22
 - Taj Manning (6-7, 220, Fr.-RS, W) redshirt in 2022-23
 8.9 ppg., 5.3 rpg. at La Lumiere [Ind.] in 2021-22
- Newcomers (8) alphabetical order
 ■ Dai Dai Ames (6-1, 185, Fr.-HS, G)
 21.4 ppg., 3.1 rpg., 4.3 apg., at Kenwood Academy in 2022-23
 Jordan Brand All-American
 ■ Ques Glover (6-0, 185, Sr.-TR, G)
 14.7 ppg., 2.5 rpg., 2.1 apg., at Samford in 2022-23
 ■ R.J. Jones (6-3, 190, Fr.-HS, G)
 11.9 ppg., 2.8 rpg., 5.2 apg., at Wasatch [Utah] Academy in 2022-23
 ■ Arthur Kaluma (6-7, 225, Jr.-TR, W)
 11.8 ppg., 6.0 rpg., 1.7 apg., at Creighton in 2022-23
 ■ Will McNair Jr. (6-11, 265, Sr.-TR, F)
 3.3 ppg., 3.3 rpg., 0.5 bpg., at Mississippi State in 2022-23
 ■ Tylor Perry (5-11, 180, Sr.-TR, G)
 17.3 ppg., 3.4 rpg., 2.1 apg., at North Texas in 2022-23
 2022-23 C-USA Player of the Year, 2023 NIT Most Outstanding Player
 ■ Macaleab Rich (6-7, 240, Fr.-HS, W)
 20 ppg., 9.1 rpg., at East Saint Louis HS in 2022-23
 ■ Taymont Lindsey (5-8, 170, Sr.-TR, G) walk-on transfer from MCCC

Starters Lost (4)

- Markquis Nowell (5-8, 160, Sr., G)
 17.6 ppg., 8.3 apg., 3.5 rpg., 2.6 spg., 36.9 mpg. (36 GP, 36 GS)
 2022-23 Second Team All-American, 2023 Bob Cousy Award winner, All-Big 12 First Team, Big 12 All-Defensive Team
- Keyontae Johnson (6-6, 230, Sr., F)
 17.4 ppg., 6.8 rpg., 2.1 apg., 34.1 mpg. (36 GP, 36 GS)
 2022-23 Third Team All-American, 2023 Julius Erving Award finalist, All-Big 12 First Team, Big 12 Newcomer of the Year
- Abayomi "Baybe" Iyiola (6-10, 220, Sr., G)
 3.4 ppg., 2.8 rpg., 0.3 apg., 11.3 mpg. (31 GP, 9 GS)
- Desi Sills (6-2, 200, Sr., G)
 8.7 ppg., 3.5 rpg., 2.2 apg., 29.5 mpg. (35 GP, 9 GS)

Covering K-State Men's Basketball

Thank you for your interest in Kansas State men's basketball. The K-State Athletics Communications Office has produced the 2023-24 media guide to assist in your coverage of the Wildcats.

Please feel free to contact **Director of Communications Tom Gilbert** with questions, requests or concerns. We look forward to working with you throughout the 2023-24 season.

Media Availability

Jerome Tang Availability
Head coach **Jerome Tang** will be available for interviews twice weekly during the season (in-person and/or via Zoom). Most of these media availabilities are on Monday and/or Friday mornings depending on the daily practice schedule. Please contact **Tom Gilbert** for dates and times of this availability.

Player Availability

All player interviews should be arranged through **Tom Gilbert** in the Athletics Communications office. During the season, Wildcat players are available to the media twice a week, typically Mondays and/or Tuesdays and Thursdays during the season. To arrange an interview before or after practice, please call **Tom Gilbert** at least one day in advance.

Practices

All K-State practices are closed to both the general public and media.

Gameday Information

Working Credentials
Media outlets interested in covering K-State men's basketball on either a season or individual-game basis are requested to submit all applications for credentials to Gilbert. Single-game passes may be picked up at the northeast entrance of Bramlage Coliseum on gameday. Individuals picking up passes will be required to furnish proper identification.

Media Parking

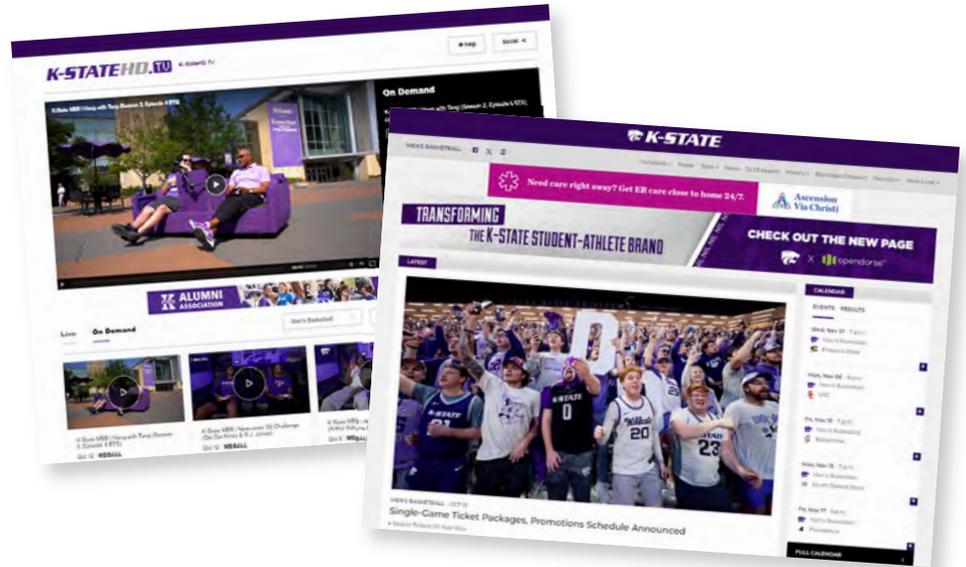
Parking passes at Bramlage Coliseum will be issued upon request and are available only to accredited media. Press parking is located in the VIP parking lot on the East side through Gate 8.

Visiting Radio

To inquire about access to existing radio courtesy lines (ISDN as well as analog lines), visiting radio stations should contact **Matt Brown** of Learfield Communications at mbrown@learfield.com.

Media Services

The Seaton Media Room will be open for the 2023-24 season. In addition, media will be provided with packets including pregame notes, flipcards, programs and in some cases, media guides at their seat locations.



Websites of K-State Athletics

On November 1, 2023, **K-State Athletics** and **SIDEARM Sports** -- one of the leading sports technology providers -- unveiled a new-look **k-statesports.com**, which provides fans with industry-leading features and enhanced mobile and video experiences. Serving more than 1,000 partners, SIDEARM Sports -- a LEARFIELD company since June 2014 -- is the nation's leading digital provider in college athletics, and its easy-to-use interface allows schools to customize their content streams and digital presence. The company will play host to nearly 225 Division I university athletics sites during the 2023-24 season, including 41 schools in the Power 5 Conferences. SIDEARM Sports provides the software and technology that powers websites, mobile applications, live stats, social presence and video streaming for its athletic partners. Launched in 2011, **K-StateHD.TV** is an exclusive high-definition online network providing K-State a world-wide connection for live athletics and academics, classic games, press conferences, original programming plus much more. **ALL K-StateHD.TV content is FREE**, including live press conferences and athletic events not selected by the school's television partners, in addition to all on-demand content.

Halftime and final boxscores, a running play-by-play and postgame notes and quotes from head coaches and players of the teams will be provided digitally and will be posted on **www.kstatesports.com** following the game. Live statistics will also be available via **kstate.statbroadcast.com**.

Postgame Policy

Kansas State's locker room is closed. Media will be asked to submit a list of player requests to **Tom Gilbert** with five minutes remaining in the game. Head coach **Jerome Tang** and requested players will be available in the designated interview room in Bramlage Coliseum. Requested players will be made available for a short period time. Tang will be available following his postgame radio obligations.

Visiting Team Policy

The opposing coach and selected players will be given the option to hold their postgame press conference in-person in the interview room or via Zoom in the Seaton Media Room. Please check with the visiting media relations representative(s) for their list of policies. A list of contacts with e-mail addresses and phone numbers can be found on the opposite page.

Internet Access

The press area as well as the Seaton Media Room in Bramlage Coliseum is equipped with high-speed wireless internet. Please contact a member of the athletics communications staff for instructions relating to the network. It is a password-protected wireless network.

CREDENTIAL POLICY

Credentials and working space for media members are issued at the sole and exclusive discretion of the K-State Athletic Communications Office, based on the following priorities and guidelines:

1. Originating radio and television personnel involved in a live broadcast.
2. Daily newspapers regularly covering K-State, the current-game opponent or another Big 12 school. Wire services, regional and national publications are also afforded this priority.
3. Non-originating radio and television personnel producing reports on the game. Only local radio stations with a full-time sports director conducting a regular sports show receive consideration for credentials.
4. Officially recognized Kansas State student publications or student electronic media outlets.
5. Non-daily newspapers or publications reporting on the game.

Other Credential Guidelines

- With the exception of beat writers covering Kansas State daily, all passes are issued on a game-by-game basis with consideration of available working space.
- Passes are non-transferable and are subject to immediate revocation if transferred to non-working media members.
- Kansas State University and the NCAA prohibit the issuance of credentials to representatives of an organization that regularly publishes gambling information, such as "tout" or "tip" sheets.
- Kansas State University reserves the right to deny media credentials to any individual whose website is not affiliated with a recognized news-gathering organization.
- All persons picking up credentials will be required to furnish positive identification. All credentials are non-transferable.
- Spouses, dates, non-workers and anyone under 16 years of age are not permitted in the working press area.

- Restrictions have been made on the usage of internet video of K-State Athletic events. Highlights of game action and/or press conference from K-State events are limited to and cannot exceed three (3) minutes in length per event.



External Communications [Athletics Communications/Creative Services/Video Services]

The Kansas State University Athletics Communications Office is located on the Dev Nelson Press Level (sixth floor) of the West Stadium Center at Bill Snyder Family Stadium. To access the office, please enter through Gate B near the Bill Snyder statue and proceed to the south elevator tower to the sixth floor. Men's basketball contact **Tom Gilbert** is generally available in his office on gamedays until three hours prior to tipoff.

Office Phone: 785.532.6735
Address: 1800 College Avenue, West Stadium Center, 6th Floor
 Manhattan, KS 66502

Executive Associate AD/Communications: Kenny Lannou
Office Phone: 785.532.7977 | **Cell:** 785.587.7867
Email: klannou@kstatesports.com

Associate Athletics Director/Communications: Ryan Lackey
Office Phone: 785.532.7708 | **Cell:** 785.587.7865
Email: rlackey@kstatesports.com

Director of Men's Basketball Communications: Tom Gilbert
Office Phone: 785.532.7979 | **Cell:** 785.587.7868
Email: tgilbert@kstatesports.com

Director of Women's Basketball/Soccer Communications: Randy Peterson
Email: rpeterson@kstatesports.com

Associate Director: Jordyn Ballard (Women's Volleyball, Baseball)
Email: jballard@kstatesports.com

Athletics Communications Assistant: Kaitlyn Sanders
 (Track & Field, Cross Country, Women's Tennis, Women's Rowing)
Email: ksanders@kstatesports.com

Office Manager: Mandi McKinley (Credentials)
Office Phone: 785.532.6735 | **Cell:** 785.565.1392
Email: mmckinley@kstatesports.com

Senior Director of Creative Services: Kayla Knight
Email: kknight@kstatesports.com

Director of Creative Services - Publications: Ryan Barten
Email: rbarten@kstatesports.com

Director of Creative Services - Graphic Design: TBA
Email: TBD

Director of Social Media and Digital Strategy: Regina Bolin
Email: rbolin@kstatesports.com

Assistant Director of Social Media: Addison Jarecki
Email: ajarecki@kstatesports.com

Athletics Photographer: Lathe Cobb
Office Phone: 785.532.6735 | **Cell:** 316.765.1441
Email: lcobb@kstatesports.com

Opponent SID Contacts

School	Contact	Email
Emporia State	Don Weast	dweast@emporia.edu
USC	David Tuttle	davidtut@usc.edu
Bellarmine	John Spugnardi	jspugnardi@bellarmine.edu
South Dakota State	Andrew Pedersen	Andrew.Pedersen@sdstate.edu
Providence	Arthur Parks	aparks@providence.edu
Miami (Fla.)	Megan Barnes	meganbarnes@miami.edu
Georgia	Mike Mobley	mmobley@sports.uga.edu
Central Arkansas	Steve East	seast@uca.edu
Oral Roberts	Jarrett Hardwick	jhardwick@oru.edu
North Alabama	Mike Ezekiel	dezekiell@una.edu
Villanova	Mike Sheridan	michael.sheridan@villanova.edu
LSU	C. Kent Lowe	clowe@lsu.edu
Nebraska	Shamus McKnight	smcknight@huskers.com
Wichita State	Weston Pletcher	wpletcher@goshockers.com
Chicago State	Jim Christman	jchris24@csu.edu
Baylor	Matt Roberts	WM_Roberts@baylor.edu
BYU	Tyson Jex	tyson_jex@byu.edu
UCF	Ken Landis	klandis@athletics.ucf.edu
Cincinnati	David Cohen	David.Cohen@uc.edu
Houston	Jeff Conrad	jaconrad@central.uh.edu
Iowa State	Ryan Workman	rworkman@iastate.edu
Kansas	Chris Theisen	theisen@ku.edu
Oklahoma	Brent Beerends	beerends@ou.edu
Oklahoma State	Bryan Holmgren	bryan.holmgren@okstate.edu
TCU	Steven Schoon	s.schoon@tcu.edu
Texas	Scott McConnell	sm@utexas.edu
Texas Tech	Wes Bloomquist	wes.bloomquist@ttu.edu
West Virginia	Bryan Messerly	Bryan.Messerly@mail.wvu.edu
Big 12	Joni Lehman	Joni@Big12Sports.com



Kenny Lannou
 Executive Associate AD
 Communications/
 Public Relations



Ryan Lackey
 Associate Athletics Director/
 Communications



Tom Gilbert
 Director of
 Men's Basketball
 Communications



Randy Peterson
 Director of Women's
 Basketball and Soccer
 Communications



Jordyn Ballard
 Associate Director of
 Communications
 (Volleyball, Baseball)



Kaitlyn Sanders
 Communications Assistant
 [Cross Country/Track & Field/
 Women's Tennis, Rowing]



Mandi McKinley
 Office Manager
 (Credentials)



Kayla Knight
 Senior Director/
 Creative Services



Ryan Barten
 Director of Creative
 Services/Publications



Regina Bolin
 Director of Social Media/
 Digital Strategy



Addison Jarecki
 Assistant Director of
 Social Media/
 Digital Strategy



D. Scott Fritchen
 Creative Writing Specialist
 K-State Sports Extra



Brian Smoller
 Senior Director of
 Video Services



Andy Liebsch
 Director of
 Video Services



Will Rizza
 Assistant Director of
 Video Services



Preston Koerner
 Video Producer

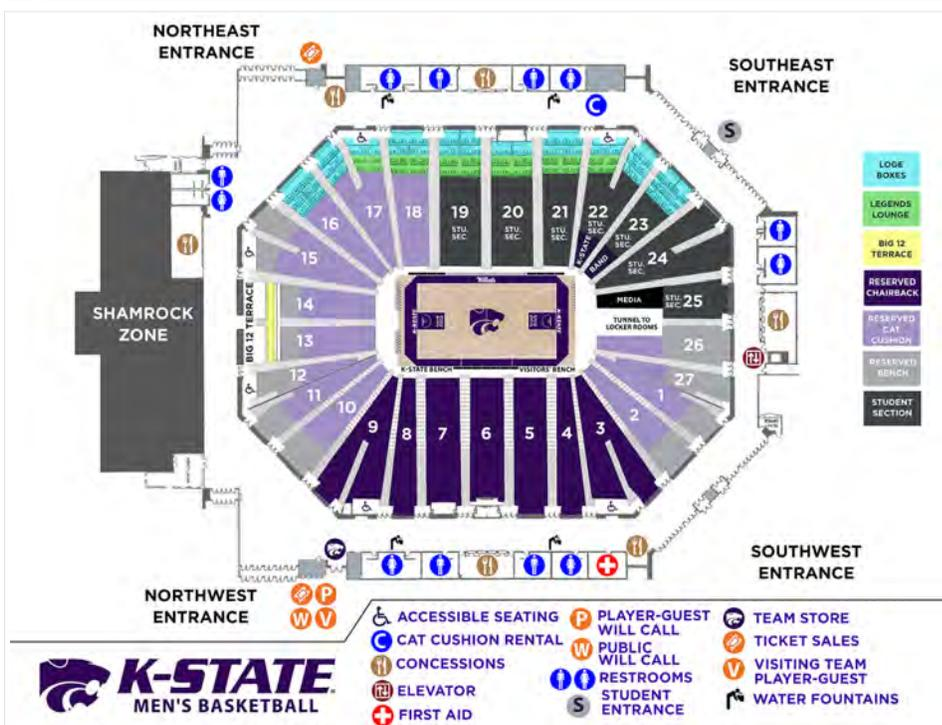


Cameron Bradley
 Video Producer



Lathe Cobb
 Staff Photographer

Bramlage Coliseum Diagram



Important Locations In Bramlage Coliseum

- Media Will Call/Entrance:** Single-game passes will be available for pick up at the Northeast Entrance of Bramlage Coliseum.
- Press Row:** Located in the bottom of Section 25 adjacent to the tunnel. May enter off the concourse or via the tunnel at the court level.
- Media Room:** Located at court level in the south tunnel. | **Interview Room:** Located at the top of the tunnel in Bramlage Coliseum.
- Media Restrooms:** There are no specific media restrooms. All media must use the concourse restrooms.

November

6	North Carolina Central at Kansas (Big 12 Now)	7 p.m.
	Green Bay at Iowa State (Big 12 Now)	7 p.m.
	Incarnate Word at Texas (LHN)	7 p.m.
	UL-Monroe at Houston (Big 12 Now)	7 p.m.
	Central Michigan at Oklahoma (Big 12 Now)	7 p.m.
	Houston Christian at BYU (Big 12 Now)	8 p.m.
	UC at Cincinnati (Big 12 Now)	8 p.m.
	Abilene Christian at Oklahoma State (Big 12 Now)	8 p.m.
	Southern at TCU (Big 12 Now)	8 p.m.
	Missouri State at West Virginia (Big 12 Now)	8 p.m.
	K-State vs. USC (TNT)	9 p.m.
	FIU at UCF (Big 12 Now)	9 p.m.
7	Baylor vs. Auburn (ESPN)	8 p.m.
8	Texas A&M-Commerce at Texas Tech (Big 12 Now)	7 p.m.
9	Omaha at TCU (Big 12 Now on ESPN+)	7 p.m.
	Lindenwood at Iowa State (Big 12 Now)	7 p.m.
10	UCF at Miami (Big 12 Now)	6 p.m.
	Detroit at Cincinnati (Big 12 Now)	6 p.m.
	Manhattan at Kansas (Big 12 Now)	7 p.m.
	Bellarmine at K-State (Big 12 Now)	7 p.m.
	Mississippi Valley State at Oklahoma (Big 12 Now)	7 p.m.
	Delaware State at Texas (LHN)	7 p.m.
	Monmouth at West Virginia (Big 12 Now)	8 p.m.
	San Diego State at BYU (Big 12 Now)	8 p.m.
11	TAMUCC at Houston (Big 12 Now)	tbd
12	Eastern Washington at Cincinnati (Big 12 Now)	11 a.m.
	Idaho State at Iowa State (Big 12 Now)	Noon
	San Jose State at Texas Tech (Big 12 Now)	1 p.m.
	Sam Houston at Oklahoma State (Big 12 Now)	2 p.m.
	Gardner Webb at Baylor (Big 12 Now)	4 p.m.
13	South Dakota State at K-State (Big 12 Now)	7 p.m.
	Stetson at Houston (Big 12 Now)	tbd
14	Kansas City at Baylor (Big 12 Now)	11 a.m.
	UTRGV at TCU (Big 12 Now)	7 p.m.
	Jacksonville State at West Virginia (Big 12 Now)	7 p.m.
	Kansas vs. Kentucky (ESPN)	tbd
	Texas State at Oklahoma (Big 12 Now)	tbd
15	SE Louisiana at BYU (Big 12 Now)	8 p.m.
	Rice at Texas (LHN)	8 p.m.
16	Houston vs. Towson (ESPN2/U)	5:30 p.m.
	Oklahoma State vs. Notre Dame (ESPN)	5:30 p.m.
	TAMUCC at Texas Tech (Big 12 Now)	7 p.m.
	Cal State Fullerton at UCF (Big 12 Now)	8 p.m.
17	Oklahoma State vs. Auburn/Notre Dame (ESPN2/U)	3:30/6 p.m.
	K-State vs. Providence (CBSSN)	5 p.m.
	Mississippi Valley State at TCU (Big 12 Now)	7 p.m.
	Houston vs. Utah/Wake Forest	tbd
	UTRGV at Oklahoma (Big 12 Now)	tbd
18	Morgan State at BYU (Big 12 Now)	tbd
19	K-State vs. Georgia/Miami [Fla.] (CBSSN)	11 a.m./1:30 p.m.
	Grambling State at Iowa State (Big 12 Now)	Noon
	Northern Kentucky at Cincinnati (Big 12 Now)	1 p.m.
	Texas vs. Louisville (ESPN)	2:30 p.m.
	UCF vs. South Dakota State	7 p.m.
	Houston vs. TBA	tbd

20	Texas vs. UConn/Indiana (ESPN)	3:30/6 p.m.
	New Orleans at Oklahoma State (Big 12 Now)	7 p.m.
	West Virginia vs. SMU (FS1)	7:30 p.m.
	Kansas vs. Chaminade (ESPN)	8 p.m.
	UCF vs. Charlotte/George Mason	tbd
21	Kansas vs. Marquette/UCLA	tbd
	Alcorn State at TCU (Big 12 Now)	7 p.m.
22	Texas Tech vs. Villanova (ESPN/2)	1:30 p.m.
	West Virginia vs. Virginia/Wisconsin (FS1)	5/7:30 p.m.
	Baylor vs. Oregon State (ESPN2)	6 p.m.
	Georgia Tech at Cincinnati (Big 12 Now)	6 p.m.
	Central Arkansas at K-State (Big 12 Now)	7 p.m.
	Kansas vs. TBA (Maui Invitational)	tbd
23	Iowa State vs. VCU (ESPN2)	4:30 p.m.
	BYU vs. Arizona State (ESPN2)	11 p.m.
	Oklahoma vs. Seton Hall	tbd
	Texas Tech vs. TBA	tbd
24	Iowa State vs. Boise State/Virginia Tech	4:30/7 p.m.
	Houston Christian at Oklahoma State (Big 12 Now)	7 p.m.
	Baylor vs. Florida/Pitt	tbd
	BYU vs. NC State/Vanderbilt (ESPN2)	tbd
	Montana at Houston (Big 12 Now)	tbd
	Oklahoma vs. USC/Seton Hall	tbd
	Texas Tech vs. TBA	tbd
26	Wyoming at Texas (Big 12 Now)	2 p.m.
	Stetson at UCF (Big 12 Now)	3 p.m.
	Bellarmine at West Virginia (Big 12 Now)	4 p.m.
	Iowa State vs. TBA (ESPN/2/U)	tbd
27	Houston Christian at TCU (Big 12 Now)	7 p.m.
28	Nicholls State at Baylor (Big 12 Now)	7 p.m.
	Eastern Illinois at Kansas (Big 12 Now)	7 p.m.
	Oral Roberts at K-State (Big 12 Now)	7 p.m.
	Cincinnati at Howard	8 p.m.
30	Texas Tech at Butler (FS1)	5:30 p.m.
	Creighton at Oklahoma State (ESPN2)	8 p.m.
	Texas State at Texas (LHN)	8 p.m.
	UAPB at Oklahoma (Big 12 Now)	tbd

December

1	Houston at Xavier (FS1)	5:30 p.m.
	St. John's at West Virginia (ESPN2)	6 p.m.
	Iowa State at DePaul (FS1)	7:30 p.m.
	UConn at Kansas (ESPN2)	8 p.m.
	BYU vs. Fresno State (Big 12 Now)	8 p.m.
2	North Alabama at K-State (Big 12 Now)	1 p.m.
	TCU at Georgetown (FS1)	4:30 p.m.
	Northwestern State at Baylor (Big 12 Now)	5 p.m.
	Lipscomb at UCF (Big 12 Now)	5 p.m.
3	FGCU at Cincinnati (Big 12 Now)	1 p.m.
5	Villanova at K-State (ESPN2)	6 p.m.
	Providence at Oklahoma (ESPN)	6 p.m.
	Kansas City at Kansas (Big 12 Now)	7 p.m.
	Seton Hall at Baylor (ESPN2)	8 p.m.
	Evansville at BYU (Big 12 Now)	8 p.m.
	Oklahoma State at Southern Illinois	tbd

Covering the Big 12

Big12Sports.com

The Big 12 Conference maintains its website at **Big12Sports.com**. Complete information on the league and the member schools is available.

The site boasts original content from throughout the Conference, including regular video updates, a weekly podcast and written content. In men's basketball, condensed game highlights of numerous contests will be available via the **Big 12 Digital Network**, within 72 hours of a game's completion. Many parts of the Big 12 Digital Network - including video - are also available via an application on various mobile platforms. Comprehensive live coverage of media day in October and the 2024 Phillips 66 Big 12 Men's Basketball Championship in March is also available.

In men's basketball, scores throughout the league, standings and box scores are updated as games are final. Big 12 conference and team statistics are updated no later than the following morning, with weekly award winners posted each Monday. An archive of conference and team-by-team statistics for every season in league history is included as well.

Big 12 on Social Media

The Big 12 maintains a presence on Facebook ([facebook.com/Big12](https://www.facebook.com/Big12)), X and Instagram ([@Big12Conference](https://www.instagram.com/Big12Conference)), and YouTube ([youtube.com/Big12Conference](https://www.youtube.com/Big12Conference)). Regular updates are posted, including selected game updates and other conference-related information. The official hashtag for Big 12 Men's Basketball and the 2024 Phillips 66 Big 12 Men's Basketball Championship is **#Big12MBB**.

Phillips 66 Weekly Awards

A Big 12 Player and Rookie of the Week will be chosen each Monday, beginning November 12. Nominations are submitted by the school communications offices and winners are selected by a panel of media voters who cover the league on a regular basis. This year marks the 28th year for Phillips 66 as a sponsor of the Big 12 Conference.

Big 12 Communications

400 East John Carpenter Freeway
Irving, Texas 75062
Big12Sports.com
X: @Big12Conference
Instagram: @Big12Conference
Facebook: Big12



Bob Burda
Vice President/
Communications



Joni Lehmann
Senior Director/
Media Services

Vice President/Communications: Bob Burda
bob@Big12Sports.com

Senior Director/Media Services: Joni Lehmann
joni@Big12Sports.com

Senior Director/Television, Digital and Technology: Justin Nusser
jnusser@Big12Sports.com

Associate Director/Media Services: David Waxman
dwaxman@Big12Sports.com

Assistant Director/Media Services: Joshua Conrad
jconrad@Big12Sports.com

Will Hancock Communications Assistant: Unique Beaver
ubeaver@Big12Sports.com

Will Hancock Communications Assistant: Adam Keyrouze
akeyrouze@Big12Sports.com



HEAD COACH JEROME TANG AT BIG 12 MEDIA DAY

December (cont.)

6	Texas at Marquette (FS1)	7 p.m.
	Omaha at Texas Tech (Big 12 Now)	7 p.m.
	Pitt at West Virginia (ESPN2/U)	8 p.m.
	Jacksonville at UCF (Big 12 Now)	8 p.m.
	Rice at Houston (Big 12 Now)	tbd
7	Iowa at Iowa State (ESPN2)	7 p.m.
9	K-State at LSU (SEC Network)	12:30 p.m.
	Houston Christian at Texas (LHN)	2 p.m.
	Oklahoma vs. Arkansas (ESPN2)	3 p.m.
	TCU vs. Clemson (FS1)	3 p.m.
	Drexel at West Virginia (Big 12 Now)	3 p.m.
9	Missouri at Kansas (ESPN)	4:15 p.m.
	Cincinnati at Xavier (FS1)	5:30 p.m.
	BYU at Utah (Pac-12 Network)	6 p.m.
	Jackson State at Houston (Big 12 Now)	tbd
10	Prairie View A&M at Iowa State (Big 12 Now)	Noon
	Ole Miss at UCF (Big 12 Now)	3 p.m.
	Oklahoma State vs. Tulsa (ESPN2)	5:30 p.m.
12	Bryant at Cincinnati (Big 12 Now)	6 p.m.
	ORU at Texas Tech (Big 12 Now)	8 p.m.
13	Denver at BYU (Big 12 Now)	8 p.m.
16	Texas vs. LSU (ESPN2)	11:00 a.m.
	Kansas at Indiana (CBS)	11:30 a.m.
	Houston vs. Texas A&M (ESPN2)	1:30 p.m.
	Texas Tech vs. Vanderbilt (Big 12 Now)	6:30 p.m.
	West Virginia vs. UMass (ESPN2)	6:30 p.m.
	Georgia State at BYU (Big 12 Now)	8 p.m.
	Baylor vs. Michigan State (FOX)	8 p.m.
	Cincinnati vs. Dayton (Hoops Classic)	tbd
	Green Bay at Oklahoma (Big 12 Now)	tbd
	TCU vs. Arizona State (ESPN2)	tbd
17	Nebraska at K-State (Big 12 Now)	2 p.m.
	ORU at Oklahoma State (Big 12 Now)	4 p.m.
	Florida A&M at Iowa State (Big 12 Now)	5 p.m.
18	Maine at UCF (Big 12 Now)	6 p.m.
19	Merrimack at Cincinnati (Big 12 Now)	6 p.m.
20	Baylor vs. Duke (ESPN)	6 p.m.
	Radford at West Virginia (Big 12 Now)	6 p.m.
	Wofford at Oklahoma State (Big 12 Now)	7 p.m.
	Oklahoma vs. North Carolina	tbd
21	UTA at Texas Tech (Big 12 Now)	1 p.m.
	TCU vs. Old Dominion (ESPN2)	5 p.m.
	Florida A&M at UCF (Big 12 Now)	6 p.m.
	Eastern Illinois at Iowa State (Big 12 Now)	7 p.m.
	Wichita State vs. K-State (Big 12 Now)	7:30 p.m.
	Texas State at Houston (Big 12 Now)	tbd
22	TAMUCC at Texas (LHN)	2 p.m.
	Mississippi Valley State at Baylor (Big 12 Now)	6 p.m.
	Stetson at Cincinnati (Big 12 Now)	6 p.m.
	Yale at Kansas (Big 12 Now)	7 p.m.
	Bellarmine at BYU (Big 12 Now)	8 p.m.
	TCU vs. TBA (ESPN2)	tbd
23	Toledo at West Virginia (Big 12 Now)	12 p.m.
24	TCU vs. TBA (ESPN2)	tbd
28	Sam Houston at Texas Tech (Big 12 Now)	7 p.m.
	Central Arkansas at Oklahoma (Big 12 Now)	tbd
29	Evansville at Cincinnati (Big 12 Now)	6 p.m.
	Bethune-Cookman at UCF (Big 12 Now)	6 p.m.
	UNC Greensboro at Texas (LHN)	7 p.m.
30	Kansas vs. Wichita State (ESPN2)	3 p.m.
	Wyoming at BYU (Big 12 Now)	5 p.m.
	West Virginia vs. Ohio State (FOX)	6 p.m.
	Penn at Houston (Big 12 Now)	tbd
31	New Hampshire at Iowa State (Big 12 Now)	Noon
	South Carolina State at Oklahoma State (Big 12 Now)	2 p.m.
	Monmouth at Oklahoma (Big 12 Now)	tbd

January

1	North Alabama at Texas Tech (Big 12 Now on ESPN+)	1:00 p.m.
	TAMU Commerce at TCU (Big 12 Now on ESPN+)	3:00 p.m.
	UTA at Texas (LHN)	tbd
2	Cornell at Baylor (Big 12 Now)	7 p.m.
	Chicago State at K-State (Big 12 Now)	7 p.m.
3	Chicago State at Oklahoma State (Big 12 Now)	6 p.m.

Start of Big 12 Play

6	West Virginia at Houston (Big 12 Now)	1 p.m.
	TCU at Kansas (CBS)	1 p.m.
	Baylor at Oklahoma State (Big 12 Now)	2 p.m.
	UCF at K-State (ESPN2/U)	5 p.m.
	Iowa State at Oklahoma (Big 12 Now)	5 p.m.
	Texas Tech at Texas (ESPN2)	7 p.m.
	Cincinnati at BYU (ESPN2/U)	9 p.m.
9	Texas at Cincinnati (Big 12 Now)	6 p.m.
	Houston at Iowa State (ESPN2)	6 p.m.
	K-State at West Virginia (Big 12 Now)	6 p.m.
	Oklahoma State at Texas Tech (Big 12 Now)	7 p.m.
	BYU at Baylor (Big 12 Now)	8 p.m.
10	Kansas at UCF (Big 12 Now)	6 p.m.
	Oklahoma at TCU (ESPN2/U)	8 p.m.
13	Oklahoma at Kansas (Big 12 Now)	1 p.m.
	K-State at Texas Tech (ESPN2/U)	3 p.m.
	BYU at UCF (Big 12 Now)	3 p.m.
	Texas at West Virginia (Big 12 Now)	5 p.m.
	Oklahoma State at Texas Tech (Big 12 Now)	5 p.m.
	Houston at TCU (ESPN)	6 p.m.
	Cincinnati at Baylor (ESPN2)	7 p.m.
16	TCU at Cincinnati (Big 12 Now)	6 p.m.
	Baylor at K-State (Big 12 Now)	7 p.m.
	Kansas at Oklahoma State (ESPN)	8 p.m.
	Iowa State at BYU (Big 12 Now)	8 p.m.
17	West Virginia at Oklahoma (Big 12 Now)	7 p.m.
	UCF at Texas (LHN)	7 p.m.
	Texas Tech at Houston (ESPN2)	8 p.m.
20	Oklahoma at Cincinnati (Big 12 Now)	Noon
	UCF at Houston (Big 12 Now)	1 p.m.
	Kansas at West Virginia (Big 12 Now)	3 p.m.
	Oklahoma State at K-State (Big 12 Now)	6 p.m.
	Iowa State at TCU (ESPN2/U)	tbd
	Baylor at Texas (ESPN2/U)	tbd
	BYU at Texas Tech (ESPN2/U)	tbd
22	Cincinnati at Kansas (ESPN)	8 p.m.
23	Texas at Oklahoma (ESPN2)	6 p.m.
	West Virginia at UCF (Big 12 Now)	6 p.m.
	Houston at BYU (Big 12 Now)	8 p.m.
	TCU at Oklahoma State (ESPN2)	8 p.m.
24	K-State at Iowa State (ESPN2/U)	8 p.m.
27	K-State at Houston (ESPN2)	11 a.m.
	Kansas at Iowa State (CBS)	12:30 p.m.
	Texas Tech at Oklahoma (Big 12 Now)	1 p.m.
	Texas at BYU (ESPN2)	1 p.m.
	West Virginia at Oklahoma State (Big 12 Now)	1 p.m.
	TCU at Baylor (ESPN2)	3 p.m.
	UCF at Cincinnati (Big 12 Now)	6 p.m.
29	Houston at Texas (ESPN)	8 p.m.
30	Texas Tech at TCU (ESPN2)	6 p.m.
	Oklahoma at K-State (Big 12 Now)	7 p.m.
	Oklahoma State at Kansas (ESPN)	8 p.m.
31	Baylor at UCF (Big 12 Now)	6 p.m.
	Cincinnati at West Virginia (Big 12 Now)	6 p.m.

February

3	K-State at Oklahoma State (Big 12 Now)	1 p.m.
	Texas at TCU (ESPN2)	1 p.m.
	Houston at Kansas (ESPN)	3 p.m.
	Oklahoma at UCF (Big 12 Now)	3 p.m.
	Cincinnati at Texas Tech (Big 12 Now)	5 p.m.
	BYU at West Virginia (Big 12 Now)	5 p.m.
	Iowa State at Baylor (ESPN2)	7 p.m.
5	Kansas at K-State (ESPN)	8 p.m.
6	Oklahoma State at Houston (ESPN2)	6 p.m.
	Iowa State at Texas (LHN)	7 p.m.
	BYU at Oklahoma (Big 12 Now)	7 p.m.
	Texas Tech at Baylor (ESPN2)	8 p.m.
10	TCU at Iowa State (ESPN2)	1 p.m.
	West Virginia at Texas (LHN)	2 p.m.
	Houston at Cincinnati (ESPN2)	3 p.m.
	UCF at Texas Tech (Big 12 Now)	3 p.m.
	Baylor at Kansas (ESPN)	5 p.m.
	Oklahoma State at Oklahoma (Big 12 Now)	6 p.m.
	K-State at BYU (ESPN2/U)	9 p.m.

12	West Virginia at TCU (Big 12 Now)	7 p.m.
	Kansas at Texas Tech (ESPN)	8 p.m.
13	Iowa State at Cincinnati (ESPN2/U)	6 p.m.
	UCF at BYU (Big 12 Now)	8 p.m.
	Oklahoma at Baylor (ESPN2/U)	8 p.m.
17	Texas Tech at Iowa State (Big 12 Now)	11 a.m.
	TCU at K-State (ESPN2/U)	11 a.m.
	Texas at Houston (CBS)	Noon
	BYU at Oklahoma State (Big 12 Now)	1 p.m.
	Kansas at Oklahoma (ESPN)	3 p.m.
	Cincinnati at UCF (Big 12 Now)	3 p.m.
	Baylor at West Virginia (ESPN2)	5 p.m.
19	Iowa State at Houston (ESPN2)	6 p.m.
	K-State at Texas (ESPN)	8 p.m.
20	UCF at West Virginia (ESPN2/U)	6 p.m.
	TCU at Texas Tech (ESPN2/U)	8 p.m.
	Baylor at Texas Tech (ESPN2/U)	8 p.m.
21	Oklahoma State at Cincinnati (Big 12 Now)	6 p.m.
24	Houston at Baylor (CBS)	11 a.m.
	West Virginia at Iowa State (ESPN2)	1 p.m.
	BYU at K-State (Big 12 Now)	1 p.m.
	Cincinnati at TCU (Big 12 Now)	2 p.m.
	Oklahoma at Oklahoma State (ESPN2)	3 p.m.
	Texas Tech at UCF (Big 12 Now)	3 p.m.
	Texas at Kansas (ESPN)	5 p.m.
26	West Virginia at K-State (ESPN2)	6 p.m.
	Baylor at TCU (ESPN)	8 p.m.
27	Cincinnati at Houston (ESPN2/U)	6 p.m.
	BYU at Kansas (Big 12 Now)	7 p.m.
	Texas at Texas Tech (ESPN2/U)	8 p.m.
28	Oklahoma at Iowa State (Big 12 Now)	7 p.m.
	UCF at Oklahoma State (Big 12 Now)	7 p.m.

March

2	Kansas at Baylor (ESPN)	11 a.m.
	Oklahoma State at Texas (ESPN2)	1 p.m.
	Iowa State at UCF (Big 12 Now on ESPN+)	3 p.m.
	Texas Tech at West Virginia (ESPN2/U)	5 p.m.
	K-State at Cincinnati (Big 12 Now on ESPN+)	6 p.m.
	Houston at Oklahoma (ESPN2)	7 p.m.
	TCU at BYU (Big 12 Now on ESPN+)	8 p.m.
4	Texas at Baylor (ESPN)	8 p.m.
5	Cincinnati at Oklahoma (Big 12 Now)	7 p.m.
	Texas Tech at Oklahoma State (Big 12 Now)	7 p.m.
	K-State at Kansas (ESPN2)	8 p.m.
6	Houston at UCF (Big 12 Now)	6 p.m.
	BYU at Iowa State (Big 12 Now)	7 p.m.
	TCU at West Virginia (ESPN2/U)	8 p.m.
9	West Virginia at Cincinnati (Big 12 Now)	1 p.m.
	Oklahoma at Texas (ESPN)	1 p.m.
	Iowa State at K-State (ESPN2)	1:30 p.m.
	Kansas at Houston (ESPN)	3 p.m.
	UCF at TCU (Big 12 Now)	4 p.m.
	Baylor at Texas Tech (ESPN2)	5 p.m.
	Oklahoma State at BYU (Big 12 Now)	8 p.m.

Schedule, times and television listings are subject to change.

2022-23 Big 12 Points of Pride

- No. 1 seed Kansas and No. 2 seed Texas highlighted a nation-high 70 percent of Big 12 teams in the 2023 NCAA Tournament.
- Seven Big 12 teams played in the Big Dance for the seventh time since 2010, including six of the last nine tournaments played.
- No. 2 seed Texas and No. 3 seed K-State concluded the Big 12's 2022-23 season in the NCAA Elite Eight. The conference has a total of 32 Regional finals appearances.
- For the second straight year, the Big 12 finished first in conference NET average at 30.2 in 2022-23. The Big 12 has led the nation in NET/RPI (prior to 2019) ratings in seven of last 10 seasons.
- The Big 12 was the only conference with all teams in the final 70 of the NET, including seven in the top 27.
- The Big 12 also led all conferences in strength of schedule (21.1).



Wyatt Thompson

Voice of the Wildcats | 22nd Season

A seven-time Kansas Sportscaster of the Year -- including five of the last six years -- and a 2022 Kansas Association of Broadcasters Hall of Fame inductee, play-by-play announcer **Wyatt Thompson** serves as the anchor of the Kansas State Sports Network and returns for his 22nd season behind the mike as "Voice of the Wildcats". The department's Senior Director of Sportscasting, he also serves as host of the **Chris Klieman** and **Jerome Tang** shows on both television and radio. In addition, he is involved in various Catbacker Club,

alumni and athletic department functions throughout the state of Kansas, frequently serving as a keynote speaker.

Thompson came to Kansas State from Colorado State, where he was the play-by-play voice for the Rams' football and men's basketball teams for five years. An accomplished broadcaster, he won the Colorado Broadcasting Association award for best play-by-play in 2000. In addition, he was a sports reporter for Clear Channel Denver and the "Countdown to Kickoff" host for the Denver Broncos on KOA Radio.

Thompson started his broadcasting career in 1976 as a sportscaster for various high schools and colleges in Kansas, spending time at stations in Hays and Goodland. The winner of the 1989 Oscar Stauffer Sportscaster of the Year Award, he will be inducted into the Kansas Association of Broadcasters Hall of Fame in October 2022. A native of Soloman, Kansas, Thompson married the former **Karen Bitler** in July 2012. He has a son, **Dustin**.



Stan Weber

TV/Radio Analyst | 37th Season

Providing the color commentary for men's basketball games on the K-State Sports Network as well as Big 12 Now on ESPN+ is former Wildcat signal-caller **Stan Weber**. Now in his 37th year providing color analysis for the network on football games, he passed legendary play-by-play announcer **Dev Nelson**, who called games for 25 years, for the longest tenure of a K-State radio broadcaster.

A Goddard, Kansas native, Weber served as captain of the 1984 team and led the team in rushing while earning Academic All-America honors. Weber, who graduated magna cum laude, received his bachelor's and master's degrees in accounting from Kansas State and was inducted into the school's Accounting Hall of Fame in 2009. In addition to his broadcasting duties, he currently serves as President of Tower Properties. Weber and his wife, **Nancy**, a former K-State cheerleader, have four children (**Brittani**, **Stanton**, **McKenzi** and **Landry**) and reside in Lenexa, Kansas. All four children graduated from K-State, while sons - **Stanton** and **Landry** - both played football - and daughter - **McKenzi** - played on the volleyball team.



Matt Walters

Radio Analyst | 19th Season

Matt Walters is in his 19th year with the K-State Sports Network, where he serves as a color commentator for men's basketball in addition to his duties as the football sideline reporter and host of the network's pregame and postgame shows. He also has duties as the play-by-play announcer for many home women's basketball games and is a 29-year veteran of K-State baseball broadcasts. He previously served as co-host of the popular "Powercat Gameday" football pregame show on News Radio 1350 KMAN.

A 1992 graduate of K-State and native of Russell, Kansas, Walters has been the Vice President/Commerical Product Specialist for Commerce Bank in Manhattan since 2014. He was selected the Kansas Sportscaster of the Year by the National Sportscasters and Sportswriters Association (NSSA) in 2013, while he received the prestigious Oscar Stauffer Sportscaster of the Year in 2005. He and his wife, **Janelle**, and son, **Jaydon**, live near St. George.



Ben Boyle

TV Play-by-Play | 29th Season

After spending 19 years in the athletics department at Kansas State, **Ben Boyle** is in his 20th year in the management of K-State Sports Network, including his 18th as the General Manager of K-State Sports Properties. The property took home three trophies in 2016, including Property of the Year at the company's annual awards show, the CLYDES. Boyle received the Coach of the Year Award, given annually to one of the top general managers, while he also received the Keystone Account of the Year Award.

Boyle has been the play-by-play voice for the men's basketball television package since 1994 and was color analyst on the radio network from 1991 to 2005. He has also done freelance television play-by-play work.

A 1989 graduate of Nebraska, Boyle and his wife, **Carrie** have two sons, **Jackson** and **Alex**.

K-State Basketball On the Air

The 2023-24 men's basketball season marks the 19th year of the K-State Sports Network, a joint venture of K-State Athletics and LEARFIELD. The partnership between K-State Athletics, Inc., and LEARFIELD grants K-State Sports Properties the exclusive marketing and broadcast rights for all Wildcat athletic teams. The network distributes its digital-quality audio stream via satellite to affiliates across the state.



Jerome Tang Radio Show

Affiliates on the K-State Sports Network will carry the **Jerome Tang** Show during the season. The show is scheduled to originate from Union Station by JP's on the first floor of the K-State Student Union from 7-8 p.m. during the season and is open to the public. The show schedule for 2023-24 is as follows: **Thursdays:** Nov. 9, Nov. 30, Dec. 14, Jan. 4, Jan. 18, Jan. 25, Feb. 1, Feb. 8, Feb. 15, Feb. 22, Feb. 29, March 7.

Network Affiliates [as of June 27, 2023]

Beloit	KVSV [105.5 FM/1190 AM]	Manhattan	KMAN [93.3 FM/93.7 FM/1350 AM]
Chanute	KINZ [95.3 FM]	Manhattan	KMKF [101.5 FM]
Clay Center	KCLY [100.9 FM]	Marysville	KNDY [94.1 FM/1570 AM]
Coffeyville	KGGF [690 AM]	Medicine Lodge	KQZQ [98.3 FM]
Colby/Goodland	KRDO [100.3 FM]	Norton	KQNK [106.7 FM/1530 AM]
Concordia	KNCK [98.3 FM/1390 AM]	Phillipsburg	KKAN [1490 AM]
Dodge City	KAHE [95.5 FM]	Phillipsburg	KQMA [92.5 FM]
Emporia	KVOE [101.7 FM]	Russell	KRSL [98.1 FM/990 AM]
Great Bend	KZRS [107.9 FM]	Salina	KSAL [1150 AM]
Hays/Ness City	KKDT [93.5 FM]	Scott City	KSXL [94.5 FM]
Hiawatha	KNZA [103.9 FM]	Seneca	KMZA [92.1 FM]
Hutchinson/Wichita	KHMY [93.1 FM]	Topeka	WIBW [94.5 FM/104.9 FM/580 AM]
Junction City	KJCK [1420 AM]	Wichita	KKGQ [92.3 FM]
Kansas City	KCSP [610 AM]	Winfield/Wichita	KWLS [107.9 FM]
Liberal	KSMW [1470 AM]		

Big 12 Now on ESPN+

As part of the Big 12 Conference and ESPN media rights deal which runs through 2030-31, over 1,000 Big 12 sports events will be distributed annually on the ESPN+ digital platform, under the Big 12 Now designation. For K-State, these events include football, men's and women's basketball, volleyball, baseball, soccer, and a few Olympic sports Big 12 Championships.



What does this mean for fans?

- In men's basketball, all regular season games from the Big 12 that are not distributed on ESPN's traditional linear television networks (ESPN/ESPN2/ESPNU/ESPN News) are on **Big 12 Now on ESPN+**.
- Due to existing rights agreements, the Longhorn Network (Texas) is considered a traditional linear television network and therefore is the only school that does not provide home events on ESPN+ for the 2023-24 season. Starting in 2024-25, all 16 Big 12 schools will provide home events not on linear platforms to Big 12 Now on ESPN+.

How do I sign-up to ESPN+ and what does it cost?

- **Big 12 Now on ESPN+** is accessible to subscribers through the latest version of the ESPN App, ESPN.com, iPhone, iPad, AppleTV (Generation 3 & 4), Android Handset, Roku, Chromecast, FireTV, Xbox, Playstation, Oculus Go and Samsung connected TVs (Tizen). ESPN+ is available for \$9.99/month or \$99.99 per year or as part of the Disney Bundle starting at \$12.99/month and can be canceled at any time.

Jerome Tang TV Show

The Jerome Tang Television Show airs on Big 12 Now on ESPN+, YUR View Kansas (Cox), as well as on K-State Athletics' social and video platforms. For more information, visit kstatesports.com.



K-STATE HD.TV is the Emmy Award-winning video production arm of K-State Athletics, providing third-party broadcast, in-house videoboard, and K-State Athletics social/recruiting video production via full-time staff, freelancers, and graduate/undergraduate students. Nationally recognized as an industry leader, K-STATE HD.TV was the first school production unit in the Big 12 to be distributed by a linear network, the first to provide an all-female broadcast production of a Power 5 conference live event, and the first to be used by ESPN to produce a football game in-house for Big 12 Now on ESPN+.

DAY	DATE	OPPONENT [2022-23 RECORD]	LOCATION	TIME / TV	LAST MEETING/RESULT	SERIES
Wednesday	Nov. 1	[^] Emporia State [23-9]	Manhattan [Bramlage Coliseum]	7 p.m. / Big 12 Now	2019/W, 86-49	K-State leads 5-0

HALL OF FAME SERIES LAS VEGAS

DAY	DATE	OPPONENT [2022-23 RECORD]	LOCATION	TIME / TV	LAST MEETING/RESULT	SERIES
Monday	Nov. 6	vs. USC [22-11]	Las Vegas, Nev. [T-Mobile Arena]	9 p.m. / TNT	2008/W, 80-67	K-State leads 4-1

DAY	DATE	OPPONENT [2022-23 RECORD]	LOCATION	TIME / TV	LAST MEETING/RESULT	SERIES
Friday	Nov. 10	Bellarmine [15-18]	Manhattan [Bramlage Coliseum]	7 p.m. / Big 12 Now	—	First meeting
Monday	Nov. 13	South Dakota State [19-13]	Manhattan [Bramlage Coliseum]	7 p.m. / Big 12 Now	1963/W, 87-59	K-State leads 3-0

BAHA MAR HOOPS BAHAMAS CHAMPIONSHIP

The field includes Georgia, K-State, Miami, Providence

DAY	DATE	OPPONENT [2022-23 RECORD]	LOCATION	TIME / TV	LAST MEETING/RESULT	SERIES
Friday	Nov. 17	vs. Providence [21-12]	Nassau, The Bahamas [Baha Mar Convention Center]	5 p.m. / CBSSN	1977/W, 87-80	K-State leads 1-0
Sunday	Nov. 19	vs. Miami [Fla.] [29-8]/Georgia [16-16]	Nassau, The Bahamas [Baha Mar Convention Center]	11 a.m. or 1:30 p.m. / CBSSN	—	First meeting/K-State leads 3-1

DAY	DATE	OPPONENT [2022-23 RECORD]	LOCATION	TIME / TV	LAST MEETING/RESULT	SERIES
Wednesday	Nov. 22	Central Arkansas [9-22]	Manhattan [Bramlage Coliseum]	7 p.m. / Big 12 Now	2013/W, 87-54	K-State leads 1-0
Tuesday	Nov. 28	Oral Roberts [30-5]	Manhattan [Bramlage Coliseum]	7 p.m. / Big 12 Now	2017/W, 77-68	K-State leads 4-2
Saturday	Dec. 2	North Alabama [18-15]	Manhattan [Bramlage Coliseum]	1 p.m. / Big 12 Now	—	First meeting

BIG 12 / BIG EAST BATTLE

DAY	DATE	OPPONENT [2022-23 RECORD]	LOCATION	TIME / TV	LAST MEETING/RESULT	SERIES
Tuesday	Dec. 5	Villanova [17-17]	Manhattan [Bramlage Coliseum]	6 p.m. / ESPN2	1940/L, 34-51	Villanova leads 1-0

DAY	DATE	OPPONENT [2022-23 RECORD]	LOCATION	TIME / TV	LAST MEETING/RESULT	SERIES
Saturday	Dec. 9	@LSU [14-19]	Baton Rouge, La. [Maravich Center]	12:30 p.m. / SEC Network	2022/W, 61-59	K-State leads 1-0
Sunday	Dec. 17	Nebraska [16-16]	Manhattan [Bramlage Coliseum]	2 p.m. / Big 12 Now	2022/W, 71-56	K-State leads 128-93

WILDCAT CLASSIC

DAY	DATE	OPPONENT [2022-23 RECORD]	LOCATION	TIME / TV	LAST MEETING/RESULT	SERIES
Thursday	Dec. 21	Wichita State [17-15]	Kansas City, Mo. [T-Mobile Center]	7:30 p.m. / Big 12 Now	2022/W, 55-50	K-State leads 22-11

DAY	DATE	OPPONENT [2022-23 RECORD]	LOCATION	TIME / TV	LAST MEETING/RESULT	SERIES
Tuesday	Jan. 2	Chicago State [11-20]	Manhattan [Bramlage Coliseum]	7 p.m. / Big 12 Now	2009/W, 99-68	K-State leads 2-0

BIG 12 CONFERENCE

DAY	DATE	OPPONENT [2022-23 RECORD]	LOCATION	TIME / TV	LAST MEETING/RESULT	SERIES
Saturday	Jan. 6	UCF* [19-15]	Manhattan [Bramlage Coliseum]	5 p.m. / ESPN2/U	2007/W, 73-71	K-State leads 2-0
Tuesday	Jan. 9	@West Virginia* [19-15]	Morgantown, W.Va. [WVU Coliseum]	6 p.m. / Big 12 Now	2022/L, 81-89	WVU leads 16-10
Saturday	Jan. 13	@Texas Tech* [16-16]	Lubbock, Texas [United Supermarkets Arena]	3 p.m. / ESPN2	2023/L, 63-71	K-State leads 26-22
Tuesday	Jan. 16	Baylor* [23-11]	Manhattan [Bramlage Coliseum]	7 p.m. / Big 12 Now	2023/W, 75-65	Tied 25-25
Saturday	Jan. 20	Oklahoma State* [20-16] <i>DH w/WBB</i>	Manhattan [Bramlage Coliseum]	6 p.m. / Big 12 Now	2023/W, 65-57	K-State leads 85-58
Wednesday	Jan. 24	@Iowa State* [19-14]	Ames, Iowa [Hilton Coliseum]	8 p.m. / ESPN2/U	2023/L, 76-80	K-State leads 145-92
Saturday	Jan. 27	@Houston* [33-4]	Houston, Texas [Fertitta Center]	11 a.m. / ESPN/2	1974/W, 91-90	K-State leads 5-3
Tuesday	Jan. 30	Oklahoma* [15-17]	Manhattan [Bramlage Coliseum]	7 p.m. / Big 12 Now	2023/W, 85-69	OU leads 113-104
Saturday	Feb. 3	@Oklahoma State* [20-16]	Stillwater, Okla. [Gallagher-Iba Arena]	1 p.m. / Big 12 Now	2023/W, 73-68	K-State leads 85-58
Monday	Feb. 5	Kansas* [34-6]	Manhattan [Bramlage Coliseum]	8 p.m. / ESPN	2023/W, 83-82 (OT)	Kansas leads 204-95
Saturday	Feb. 10	@BYU* [19-15]	Provo, Utah [Marriott Center]	9 p.m. / ESPN2/U	2010/W, 84-72	K-State leads 4-3
Saturday	Feb. 17	TCU* [22-13] <i>DH w/WBB</i>	Manhattan [Bramlage Coliseum]	11 a.m. / ESPN/2/U	2023/W, 82-61	K-State leads 21-12
Monday	Feb. 19	@Texas* [29-9]	Austin, Texas [Moody Center]	8 p.m. / ESPN	2023/W, 116-103	K-State leads 24-22
Saturday	Feb. 24	BYU* [19-15] <i>DH w/Base</i>	Manhattan [Bramlage Coliseum]	1 p.m. / Big 12 Now	2010/W, 84-72	K-State leads 4-3
Monday	Feb. 26	West Virginia* [19-15]	Manhattan [Bramlage Coliseum]	6 p.m. / ESPNU	2023/W, 82-76 (OT)	WVU leads 16-10
Saturday	March 2	@Cincinnati* [23-13]	Cincinnati, Ohio [Fifth Third Arena]	6 p.m. / Big 12 Now	2017/L, 61-75	Cincinnati leads 7-1
Tuesday	March 5	@Kansas* [34-6]	Lawrence, Kan. [Allen Fieldhouse]	8 p.m. / ESPN/2	2023/L, 78-90	Kansas leads 204-95
Saturday	March 9	Iowa State* [19-14] <i>DH w/Base</i>	Manhattan [Bramlage Coliseum]	1:30 p.m. / ESPNU	2023/W, 61-55	K-State leads 145-92

PHILLIPS 66 BIG 12 CHAMPIONSHIP

DAY	DATE	OPPONENT	LOCATION
Tues.-Sat.	March 12-16	TBA	Kansas City, Mo. [T-Mobile Center]

NCAA TOURNAMENT

DAY	DATE	OPPONENT	LOCATION
Tues.-Wed.	March 19-20	NCAA First Four	Dayton, Ohio [Dayton Arena]
Thurs.-Sun.	March 21-24	NCAA First/Second Rounds	Various Sites**
Thurs.-Sun.	March 28-31	NCAA Regionals	Various Sites***
Sat.-Mon.	April 5-8	NCAA Final Four	Phoenix, Ariz. [State Farm Stadium]



**March 21 and 23: Spectrum Center [Charlotte, N.C.] | CHI Health Center [Omaha, Neb.] | PPG Paints Arena [Pittsburgh, Pa.] | Vivint Smart Home Arena [Salt Lake City, Utah]
 **March 22 and 24: Barclays Center [Brooklyn, N.Y.] | Gainbridge Fieldhouse [Indianapolis, Ind.] | Spokane Veterans Memorial Arena [Spokane, Wash.] | FedEx Forum [Memphis, Tenn.]
 ***March 28 and 30: TD Garden [Boston, Mass.] | Crypto.com Arena [Los Angeles, Calif.]
 ***March 29 and 31: American Airlines Center [Dallas, Texas] | Little Caesars Arena [Detroit, Mich.]

[^]Exhibition Game | *Big 12 Conference game | All Dates and Times are subject to change

Numerical

No	Name	Pos	Ht	Wt	Yr-Exp	Hometown (Schools)
0	Ques Glover	G	6-0	185	Gr.-TR	Knoxville, Tenn. (Bearden/Florida/Samford)
1	David N'Guessan	W	6-9	220	Sr.-1L	De Lier, The Netherlands (Mt. Zion Prep [Md.]/Virginia Tech)
2	Taylor Perry	G	5-11	180	Gr.-TR	Fort Coffee, Okla. (Spiro/Coffeyville CC/North Texas)
3	Dorian Finister	G	6-4	195	Fr.-RS	New Orleans, La. (Carver)
4	Darrin [Dai Dai] Ames Jr.	G	6-1	185	Fr.-HS	Chicago, Ill. (Kenwood Academy)
5	Cam Carter	G	6-3	185	Jr.-1L	Donaldsonville, La. (Oak Hill Academy/Mississippi State)
8	Robert [R.J.] Jones Jr.	G	6-3	180	Fr.-HS	Denton, Texas (Wasatch Academy [Utah])
10	Taymont Lindsey*	G	5-8	170	Gr.-TR	Kerens, Texas (Kerens/Manhattan Christian College)
13	Will McNair Jr.	F	6-11	265	Gr.-TR	Philadelphia, Pa. (Martin Luther King/New Mexico State/Mississippi State)
15	Taj Manning	W	6-7	230	Fr.-RS	Grandview, Mo. (La Lumiere School [Ind.])
20	Jerrell Colbert	F	6-10	235	So.-RS	Houston, Texas (Houston [Tenn.]/LSU)
23	Macaleab Rich	W	6-7	240	Fr.-HS	East St. Louis, Ill. (East St. Louis)
24	Arthur Kaluma	W	6-7	225	Jr.-TR	Glendale, Ariz. (Dream City Christian/Creighton)
35	Nae'Qwan Tomlin	W	6-10	210	Sr.-1L	Harlem, N.Y. (Urban Assembly School/Chipola (Fla.) College)

Alphabetical

No	Name	Pos	Ht	Wt	Yr-Exp	Hometown (Schools)
4	Darrin [Dai Dai] Ames Jr.	G	6-1	185	Fr.-HS	Chicago, Ill. (Kenwood Academy)
5	Cam Carter	G	6-3	195	Jr.-1L	Donaldsonville, La. (Oak Hill Academy/Mississippi State)
20	Jerrell Colbert	F	6-10	235	So.-RS	Houston, Texas (Houston [Tenn.]/LSU)
3	Dorian Finister	G	6-4	195	Fr.-RS	New Orleans, La. (Carver)
0	Ques Glover	G	6-0	185	Gr.-TR	Knoxville, Tenn. (Bearden/Florida/Samford)
8	Robert [R.J.] Jones Jr.	G	6-3	190	Fr.-HS	Denton, Texas (Wasatch Academy [Utah])
24	Arthur Kaluma	W	6-7	225	Jr.-TR	Glendale, Ariz. (Dream City Christian/Creighton)
10	Taymont Lindsey*	G	5-8	170	Gr.-TR	Kerens, Texas (Kerens/Manhattan Christian College)
15	Taj Manning	W	6-7	230	Fr.-RS	Grandview, Mo. (La Lumiere School [Ind.])
13	Will McNair Jr.	F	6-11	265	Gr.-TR	Philadelphia, Pa. (Martin Luther King/New Mexico State/Mississippi State)
1	David N'Guessan	W	6-9	220	Sr.-1L	De Lier, The Netherlands (Mt. Zion Prep [Md.]/Virginia Tech)
2	Taylor Perry	G	5-11	180	Gr.-TR	Fort Coffee, Okla. (Spiro/Coffeyville CC/North Texas)
23	Macaleab Rich	W	6-7	240	Fr.-HS	East St. Louis, Ill. (East St. Louis)
35	Nae'Qwan Tomlin	W	6-10	210	Sr.-1L	Harlem, N.Y. (Urban Assembly School/Chipola (Fla.) College)

Coaching Staff

Head Coach: Jerome Tang (Charter Oak State College '07), Second Season Overall [28-10] and at K-State [26-10]
Associate Head Coach: Ulric Maligi (Howard '06), Second Season
Assistant Coach: Jareem Dowling (Maryland-Eastern Shore '05), Second Season
Assistant Coach: Rodney Perry (Missouri State '94), Second Season
Assistant Coach/Chief of Staff: Marco Borne (Dillard '03), Second Season
Assistant Coach/Special Assistant to the Head Coach: Anthony Winchester (Western Kentucky '06), Second Season

Support Staff

Director of Operations: Bailey Bachamp (Kansas State '11), 12th Season (Second season as director of operations)
Director of Player Development: Austin Carpenter (Oklahoma '20), Second Season
Director of Video and Analytics: Franklin Miskelly (Mississippi State '21, '23), First Season
Strength and Conditioning Coach: Phil Baier (Springfield [Mass.] College '13), Second Season
IFBC Sports Medicine Coordinator/Athletics Trainer: Luke Sauber (Kansas State '05), 10th Season
Graduate Student Manager: Nate Awbrey (Manhattan Christian College '22), First Season
Graduate Student Manager: Brandon Branch (Memphis '17), Second Season
Graduate Student Manager: Jaycee Cruz (McMaster University '17; Arkansas '20), Second Season
Graduate Student Manager: Chris Efreteui (Maine '20), First Season
Graduate Student Manager: Jarad Hollis (North Texas '23), First Season

Pronunciation Guide

JAREEM Dowling	JAH-reem
Phil BAIER	BAY-err
Chris EFRETUEI	EFF-ruh-TOO-ee
Dorian FINISTER	FIN-is-ter
QUES Glover	KWEZ
Arthur KALUMA	Kah-LOO-muh
ULRIC MALIGI	YUR-ick MAL-uh-ghee
David N'GUESSAN	Guh-SAHN
MACALEAB Rich	muh-CALEB
NAE'QWAN Tomlin	NAY-KUAN

*Walk-on

NOTE: Kansas State has elected to advance players' classification even though the 2020-21 season did not affect eligibility. Those that wish to take advantage of the extra year will be listed as a senior again after their original eligibility would have been exhausted.

Returning/Lost

Starters Returning (3)	Cam Carter [36], Nae'Qwan Tomlin [36], David N'Guessan [18]
Starters Lost (4)	Keyontae Johnson [36], Markquis Nowell [36], Abayomi Iyiola [9], Desi Sills [9]
Lettermen Returning (3)	Cam Carter, David N'Guessan, Nae'Qwan Tomlin
Redshirts Returning (3)	Dorian Finister, Jerrell Colbert, Taj Manning
Seniors Lost (6)	Nate Awbrey, Tykei Greene, Abayomi Iyiola, Keyontae Johnson, Markquis Nowell, Desi Sills
Other Lettermen Lost (1)	Ish Massoud
Others Lost (2)	Peyton Ackerman, Anthony Thomas
Newcomers (8)	Dai Dai Ames, R.J. Jones, Ques Glover, Arthur Kaluma, Taymont Lindsey*, Will McNair Jr., Tylor Perry, Macaleab Rich

By Class

Freshmen (3)	Dai Dai Ames, R.J. Jones, Macaleab Rich
Redshirt Freshmen (2)	Dorian Finister, Taj Manning
Sophomores (1)	Jerrell Colbert
Juniors (2)	Cam Carter, Arthur Kaluma
Seniors (2)	David N'Guessan, Nae'Qwan Tomlin
Graduate (4)	Ques Glover, Taymont Lindsey, Will McNair Jr., Tylor Perry

By State/Country

Arizona (1)	Arthur Kaluma
Illinois (2)	Dai Dai Ames, Macaleab Rich
Louisiana (2)	Cam Carter, Dorian Finister
Missouri (1)	Taj Manning
The Netherlands (1)	David N'Guessan
Oklahoma (1)	Tylor Perry
Pennsylvania (1)	Will McNair Jr.
New York (1)	Nae'Qwan Tomlin
Tennessee (1)	Ques Glover
Texas (3)	Jerrell Colbert, R.J. Jones, Taymont Lindsey

By Birthday

January 17	Tylor Perry
March 1	Arthur Kaluma
March 17	Cam Carter
May 25	Will McNair Jr.
June 2	Dai Dai Ames
June 12	David N'Guessan
June 19	Ques Glover
August 27	Jerrell Colbert
September 10	R.J. Jones
September 21	Taymont Lindsey
September 26	Macaleab Rich
November 7	Dorian Finister
November 20	Taj Manning
December 19	Nae'Qwan Tomlin

By Height

6'-11"	Will McNair Jr.
6'-10"	Jerrell Colbert Nae'Qwan Tomlin
6'-9"	David N'Guessan
6'-7"	Arthur Kaluma Taj Manning Macaleab Rich
6'-4"	Dorian Finister
6'-3"	Cam Carter R.J. Jones
6'-1"	Dai Dai Ames
6'-0"	Ques Glover
5'-11"	Tylor Perry
5'-8"	Taymont Lindsey



0 @quesglover

QUES GLOVER

KWEZ
Guard
6-0 // 185 // Gr.-TR
Knoxville, Tenn.



1 @DavidNGuessan1

DAVID N'GUESSAN

Guh-SAHN
Wing
6-9 // 220 // Sr.-1L
De Lier, The Netherlands



2 @TimarPerry

TYLOR PERRY

Guard
5-11 // 180 // Gr.-TR
Fort Coffee, Okla.



3 @doo4three

DORIAN FINISTER

FIN-is-ter
Guard
6-5 // 190 // Fr.-RS
New Orleans, La.



4 @daidai3k

DARRIN [DAI DAI] AMES JR.

prefers Dai Dai
Guard
6-1 // 185 // Fr.-HS
Chicago, Ill.



5 @camryncarter23

CAMRYN [CAM] CARTER

prefers Cam
Guard
6-3 // 185 // Jr.-1L
Donaldsonville, La.



8 @RJJones2023

ROBERT [R.J.] JONES JR.

prefers R.J.
Guard
6-3 // 180 // Fr.-HS
Denton, Texas



10 @Tada_Head15

TAYMONT LINDSEY

Guard
5-8 // 170 // Gr.-TR
Kerens, Texas



13 @TajManning

WILL McNAIR JR.

Forward
6-11 // 265 // Gr.-TR
Philadelphia, Pa.



15 @TajManning

TAJ MANNING

Wing
6-7 // 230 // Fr.-RS
Grandview, Mo.



20 @realthegoat

JERRELL COLBERT

Forward
6-10 // 235 // So.-RS
Houston, Texas



23 @macaleb

MACALEAB RICH

Muh-CALEB
Wing
6-7 // 240 // Fr.-HS
East St. Louis, Ill.



24 @__kingart

ARTHUR KALUMA

Kah-LOO-muh
Wing
6-7 // 225 // Jr.-TR
Glendale, Ariz.



35 @Nae_Ratty

NAE'QWAN TOMLIN

nay-KUAN
Wing
6-10 // 210 // Sr.-1L
Harlem, N.Y.

Coaching / Support Staff



JEROME TANG
Head Coach
2nd season



ULRIC MALIGI
Ast. Head Coach
2nd season



JAREEM DOWLING
Assistant Coach
2nd season



RODNEY PERRY
Assistant Coach
2nd season



MARCO BORNE
Chief of Staff
2nd season



ANTHONY WINCHESTER
Special Assistant
2nd season



BAILEY BACHAMP
Dir. of Operations
12th season



AUSTIN CARPENTER
Dir. of Development
2nd season



FRANKLIN MISKELLY
Video/Analytics
1st season



PHIL BAIER
Strength Coach
2nd season



LUKE SAUBER
Athletic Trainer
10th season

Wildcats™



REVIEW

- 2022-23 Season Recap // 58
- 2022-23 Results // 59
- 2022-23 Game-by-Game Totals // 60
- 2022-23 Statistics // 61
- 2022-23 Departed Players // 62-63
- 2022-23 Specialty Stats // 64
- 2022-23 Superlatives // 65
- 2022-23 Miscellaneous Stats // 66
- 2022-23 Boxscores // 67-77
- 2022-23 Big 12 Review // 78

MARKQUIS NOWELL



FEELING ELITE

The Wildcats advance to their 13th Elite Eight in head coach Jerome Tang's first season

Overview

- K-State concluded the 2022-23 campaign with a 26-10 overall record, including a tie for third place in the Big 12 standings with an 11-7 mark, and the school's 32nd appearance in the NCAA Tournament. The Wildcats advanced to the Sweet 16 for the 18th time after wins over Montana State and Kentucky in the first two rounds then made it to the Elite Eight for the 13th time after their victory over Michigan State on March 23. A trip to the Final Four fell just short with a 79-76 loss to FAU in the regional final.
- The 26 wins are the third-most in school history, trailing the school-record 29 in 2009-10 and the 27 in 2012-13, and just the eighth 25-win season.
- First-year head coach **Jerome Tang** was named Big 12 Coach of the Year by the league coaches and The Associated Press, while he was selected as the Naismith Men's College Coach of the Year. Senior **Markquis Nowell** capped his K-State career by becoming the first Wildcat to ever win the Bob Cousy Award as the nation's top point guard, while he was named the NCAA East Regional's Most Outstanding Player after his memorable performance in the NCAA Tournament, in which, he averaged 23.5 points and 13.5 assists.
- Nowell was joined on several All-America teams by teammate **Keyontae Johnson**. The duo became the first Wildcat tandem to each earn All-America honors from the AP in the same season when they were selected to the Third Team. Johnson, who was named to the NCAA East Regional All-Tournament, was the unanimous Big 12's Newcomer of the Year, while both were selected to the All-Big 12 First Team by the league coaches and the AP.
- All this success came on the heels of being picked 10th in the preseason Big 12 poll with just two returning players (**Nowell** and **Ismael Massoud**) in Tang's first campaign.

Nowell Leads Special Season

- With his heart over height mantra, senior **Markquis Nowell** sparked the Wildcats' special season, as he became the school's single-season leader in total assists (297) and steals (92), assists/game (8.3 apg.) and total minutes (1,328) while collecting a school-record 10 points/assists double-doubles. He finished second nationally in assists/game, total assists and total steals, while he ranked among the top-15 nationally in 4 other categories.
- Nowell saved his best for last, as he averaged 23.5 points, 13.5 assists and 4.0 steals during his memorable 4-game NCAA Tournament run, including 25 points and 15.5 assists in the games against Michigan State and FAU in his hometown of New York City at Madison Square Garden. He became the school's first Regional Most Outstanding Player since 1975.
- After dishing out a tournament and school-record 19 assists in the win over the Spartans, Nowell finished his career with just the second 30-point, 10-assist game in school history, as he led the way with game-highs in points (30), assists (12) and steals (5) in playing all 40 minutes against the Owls. He is the first player with at least 25 points and 10 assists in a game in the Elite Eight or later since Marquette's **Dwyane Wade** in 2003.

Miracle Man

- Senior **Keyontae Johnson** had his own special season after missing much of the 2020-21 and 2021-22 seasons due to a medical emergency. The Florida transfer was one of just 2 players in the Big 12 to rank in the Big 12's top-5 in scoring and rebounding in all games and Big 12-only games. He led the league in field goal percentage (51.6), while ranking fourth in scoring (17.4 ppg.) and fifth in rebounding (6.8 rpg.). His 34 double-digit scoring games tied for the second-most in school history, while totaling 6 double-doubles, including 3 games of 20 points and 10 rebounds.

2022-23 at a Glance

- **Overall Record:** 26-10 [11-7 Big 12/t-3rd]
- **Home Record:** 16-1 [15-1 in Bramlage Coliseum/8-1 in Big 12]
- **Road Record:** 4-7 [3-6 in Big 12]
- **Neutral Site Record:** 6-2
- **Phillips 66 Big 12 Championship [No. 3 seed]:** Lost to No. 6 seed TCU, 80-67, quarterfinals at the T-Mobile Center in Kansas City, Mo.
- **NCAA Tournament [No. 3 seed]:** Defeated 14-seed Montana State, 77-65, NCAA East Regional First Round; Defeated 6-seed Kentucky, 75-69, NCAA East Regional Second Round; Defeated 7-seed Michigan State, 98-93, in overtime, NCAA East Regional Semifinals; Lost to No. 9 seed Florida Atlantic, 79-76, NCAA East Regional Finals.
- **Individual Honors:** **Markquis Nowell** [NCAA East Regional Most Outstanding Player; Bob Cousy Award; Second Team All-American (CBS Sports, *Rush the Court*); Third Team All-American (AP, *Bleacher Report*, *The Sporting News*, NABC, USBWA)]; All-Big 12 First Team (coaches and AP), Big 12 All-Defensive Team (coaches); NABC First Team All-District 8; USBWA All-District VI; NCAA March Madness National Player of the Week (1/9/23); Naismith Trophy National Player of the Week (1/9/23); Oscar Robertson Trophy National Player of the Week (1/9/23), 3-time Big 12 Player of the Week (11/28/22, 1/9/23 & 2/27/23), Cayman Island Classic MVP), **Keyontae Johnson** [NCAA East Regional All-Tournament Team; Third Team All-American (AP, NABC); Julius Erving Small Forward finalist; All-Big 12 First Team (coaches and AP), Big 12 Newcomer of the Year (coaches); NABC First Team All-District 8; USBWA All-District VI; NCAA March Madness National Player of the Week (11/14/22); 5-time Big 12 Newcomer of the Week (11/14/22, 12/19/22, 1/9/23, 1/23/23, 2/27/23), Cayman Island Classic All-Tournament), **Nae'Qwan Tomlin** [Big 12 co-Newcomer of the Week (12/26/22)], **Jerome Tang** [Werner Ladder Naismith Men's College Coach of the Year; Big 12 Coach of the Year (coaches/AP), NABC/USBWA District Coach of the Year]

Overall Record: 26-10 (Home: 16-1, Away: 4-7, Neutral: 6-2)

Big 12 Record: 11-7 (Home: 8-1, Away: 3-6)

Date	Rk	Opponent	W/L	Score	Record [Big 12]	High Scorer	High Rebounds	High Assists	High Steals	High Blocks	Attend.
Nov. 1	—/—	WASHBURN	W	76-49	—	Carter (13)	Tomlin (7)	Sills (7)	Carter (3)	Colbert (5)	6,800
Nov. 7	—/—	UTRGV	W	93-59	1-0	Nowell, Tomlin (14)	Tomlin (8)	Nowell (7)	Nowell (4)	Carter, Tomlin (1)	7,635
Nov. 11	—/—	@California	W	63-54	2-0	Johnson (16)	Johnson (9)	Nowell (7)	Nowell (3)	Tomlin (2)	3,607
Nov. 17	—/—	KANSAS CITY	W	69-53	3-0	Johnson (19)	Johnson, Tomlin (7)	Johnson, Nowell (6)	Nowell, Tomlin (3)	N'Guessan (1)	7,376
Nov. 21	—/—	vs. Rhode Island	W	77-57	4-0	Tomlin (15)	N'Guessan (7)	Nowell (12)	Sills (3)	Tomlin (5)	1,250
Nov. 22	—/—	vs. Nevada	W	96-87 [OT]	5-0	Nowell (29)	Johnson (9)	Nowell (11)	Carter, Johnson (1)	N'Guessan (2)	1,200
Nov. 23	—/—	vs. LSU	W	61-59	6-0	Nowell (18)	Carter (7)	Sills (5)	Six players (1)	Iyiola (1)	2,400
Nov. 30	—/—	@Butler	L	64-76	6-1	Johnson (20)	Johnson (12)	Nowell (8)	Three players (2)	N'Guessan, Massoud (1)	7,660
Dec. 3	—/—	WICHITA STATE	W	55-50	7-1	Johnson (17)	N'Guessan, Tomlin (6)	Nowell (7)	Nowell (3)	Tomlin (2)	8,957
Dec. 6	—/—	ABILENE CHRISTIAN	W	81-64	8-1	N'Guessan (23)	Tomlin (8)	Nowell (12)	Nowell (3)	N'Guessan (2)	7,136
Dec. 11	—/—	UIW	W	98-50	9-1	Johnson (18)	Tomlin (9)	Nowell (8)	Johnson (3)	—	7,042
Dec. 17	—/—	NEBRASKA	W	71-56	10-1	Johnson (23)	Johnson (11)	Nowell (7)	Johnson (4)	Tomlin (2)	13,184
Dec. 21	—/—	RADFORD	W	73-65	11-1	Tomlin (26)	Tomlin (9)	Nowell (11)	Nowell, Sills (2)	Iyiola, Tomlin (2)	6,939
Dec. 31	—/—	24/24 WEST VIRGINIA*	W	82-76 [OT]	12-1 [1-0]	Nowell (23)	Iyiola (8)	Nowell (10)	Nowell (7)	Iyiola (1)	8,199
Jan. 3	—/—	@6/6 Texas*	W	116-103	13-1 [2-0]	Nowell (36)	Johnson (9)	Nowell (9)	Nowell (3)	—	10,763
Jan. 7	—/—	@19/16 Baylor*	W	97-95 [OT]	14-1 [3-0]	Nowell (32)	Johnson (9)	Nowell (14)	Four players (1)	Tomlin (3)	9,211
Jan. 10	11/13	OKLAHOMA STATE*	W	65-57	15-1 [4-0]	Nowell (20)	Iyiola, Tomlin (7)	Nowell (7)	Three players (2)	Tomlin (3)	11,000
Jan. 14	11/13	@17/17 TCU*	L	68-82	15-2 [4-1]	Johnson (18)	Tomlin (10)	Tomlin (5)	Three players (2)	Four players (1)	5,884
Jan. 17	13/15	2/2 KANSAS*	W	83-82 [OT]	16-2 [5-1]	Johnson, Sills (24)	Tomlin (10)	Nowell (7)	Nowell (4)	Three players (1)	11,000
Jan. 21	13/15	TEXAS TECH*	W	68-58	17-2 [6-1]	Nowell (23)	Johnson (11)	Nowell (5)	Nowell (2)	Carter (2)	11,000
Jan. 24	5/5	@12/13 Iowa State*	L	76-80	17-3 [6-2]	Nowell (23)	Johnson (10)	Nowell (9)	Nowell (3)	—	14,267
Jan. 28	5/5	FLORIDA	W	64-50	18-3	Johnson, Nowell (13)	Johnson (11)	Nowell (8)	Five players (2)	—	11,000
Jan. 31	7/6	@8/8 Kansas*	L	78-90	18-4 [6-3]	Nowell (23)	Johnson (12)	Nowell (4)	Nowell (2)	Iyiola, Sills (1)	16,300
Feb. 4	7/6	10/9 TEXAS*	L	66-69	18-5 [6-4]	Johnson (16)	Iyiola, Nowell (6)	Nowell, Sills (3)	Tomlin (4)	Tomlin (1)	11,000
Feb. 7	12/11	17/19 TCU*	W	82-61	19-5 [7-4]	Nowell (18)	Greene (9)	Nowell (7)	Three players (2)	Three players (1)	8,667
Feb. 11	12/11	@Texas Tech*	L	63-71	19-6 [7-5]	Nowell (18)	Johnson (8)	Nowell (4)	Nowell (4)	Iyiola (1)	12,973
Feb. 14	12/14	@Oklahoma*	L	65-79	19-7 [7-6]	Tomlin (17)	Tomlin (10)	Nowell (6)	Johnson, Nowell (3)	Iyiola, Tomlin (1)	5,167
Feb. 18	12/14	19/18 IOWA STATE*	W	61-55	20-7 [8-6]	Nowell (20)	Three players (6)	Nowell (5)	Five players (1)	N'Guessan (2)	11,000
Feb. 21	14/16	9/10 BAYLOR*	W	75-65	21-7 [9-6]	Johnson (25)	Carter, Tomlin (8)	Nowell (10)	Carter, Nowell (2)	Carter (1)	11,000
Feb. 25	14/16	@Oklahoma State*	W	73-68	22-7 [10-6]	Nowell (22)	Johnson, Nowell (5)	Nowell (8)	Nowell (4)	Greene, N'Guessan (1)	11,124
March 1	11/11	OKLAHOMA*	W	85-69	23-7 [11-6]	Tomlin (19)	Sills (9)	Nowell (10)	Johnson, Nowell (3)	Tomlin (2)	11,000
March 4	11/11	@West Virginia*	L	81-89	23-8 [11-7]	Johnson, Nowell (24)	Greene, Johnson (6)	Nowell (8)	Nowell (6)	Carter, Iyiola (1)	14,111
March 9	12/12	vs. 22/23 [6 seed] TCU	L	67-80	23-9	Johnson, Sills (14)	Tomlin (9)	Nowell (5)	Tomlin (3)	Sills (4)	17,476
March 17	15/13	vs. [14 seed] Montana State	W	77-65	24-9	Johnson (18)	Johnson (8)	Nowell (14)	Nowell (3)	Three players (1)	17,150
March 19	15/13	vs. [6 seed] Kentucky	W	75-69	25-9	Nowell (27)	Tomlin (6)	Nowell (9)	Nowell (3)	Tomlin (4)	16,517
March 23	15/13	vs. [7 seed] Michigan State	W	98-93 [OT]	26-9	Johnson (22)	Tomlin (7)	Nowell (19)	Nowell (5)	Tomlin (2)	19,624
March 25	15/13	vs. [9 seed] Florida Atlantic	L	76-79	26-10	Nowell (30)	Tomlin (6)	Nowell (12)	Nowell (5)	Tomlin (1)	19,680

- 1 – Exhibition (Bramlage Coliseum, Manhattan, Kan.)
- 2 – Cayman Islands Classic (John Gray Gym, Grand Cayman, Cayman Islands)
- 3 – BIG EAST/Big 12 Battle (Hinkle Fieldhouse, Indianapolis, Ind.)
- 4 – Wildcat Classic (T-Mobile Center, Kansas City, Mo.)
- 5 – SEC/Big 12 Challenge (Bramlage Coliseum, Manhattan, Kan.)
- 6 – Phillips 66 Big 12 Conference Tournament (T-Mobile Center, Kansas City, Mo.)
- 7 – NCAA East Regional First/Second Rounds (Greensboro Coliseum, Greensboro, N.C.)
- 8 – NCAA East Regional Semifinals/Finals (Madison Square Garden, New York City, N.Y.)
- * – Big 12 Conference game

Attendance / Record Summary

► Overall

Site	G	W-L	Total	Avg.	High
Home	17	16-1	163,135	9,596	13,184 vs. Nebraska (12/17/22)
Away	11	4-7	111,067	10,097	16,300 at Kansas (1/31/23)
Neutral	8	6-2	95,297	11,912	19,680 vs. Florida Atlantic (3/25/23)
Total	36	26-10	369,499	10,264	19,680 vs. Florida Atlantic (3/25/23)

Win/Loss Margin

	1	2	3	4	5	6	7	8	9	10	11	12	13	14	15	16	17	18	19	20-24	25+
Wins (26)	1	2			3	3		2	2	2		1	1	1	1	2	1			2	2
Losses (10)			2	1				2				2	1	2							

Largest Leads / Deficits

► When Leading

Largest Margin of Victory	48 vs. UIW (12/11/22)
Largest Overall Lead	52 vs. UIW (12/11/22)
Largest Halftime Lead	26 vs. UTRGV (11/7/22)
Largest Lead in a Loss	14 vs. Texas (2/4/23)
Largest Halftime Lead in a Loss	11 vs. Texas (2/4/23)
Largest K-State Run	27 vs. UIW (12/11/22)

► Big 12

Site	G	W-L	Total	Avg.	High
Home	9	8-1	93,866	10,430	11,000 8 times
Away	9	3-6	99,800	11,089	16,300 at Kansas (1/31/23)
Neutral	0	—	—	—	—
Total	18	11-7	193,666	10,759	16,300 at Kansas (1/31/23)

► When Trailing

Largest Margin of Defeat	14, twice [at TCU (1/14/23) and at Oklahoma (2/14/23)]
Largest Overall Deficit	25 at TCU (1/14/23)
Largest Halftime Deficit	14 at TCU (1/14/23)
Largest Deficit Overcome in a Win	14, twice [Abilene Christian (12/6/22) and West Virginia (12/31/22)]
Largest Halftime Deficit in a Win	11 vs. Texas (2/4/23)
Largest Opponent Run	13, 3 times [California (11/11/22), Butler (11/30/22) and Kentucky (3/19/23)]



Markquis Nowell

guard // 5-8 // 160 // harlem, n.y. [the patrick school/little rock] // 2021-23

2023 NCAA East Regional Most Outstanding Player... 2023 Bob Cousy Point Guard Award Winner... 2023 Second Team All-American (CBS Sports/Rush the Court)... 2023 Third Team All-American (AP, Bleacher Report, The Sporting News, NABC, USBWA)... 2023 All-Big 12 First Team... 2022 All-Big 12 Honorable Mention... 2022, 2023 Big 12 All-Defensive Team... 2023 NABC All-District First Team... 2023 USBWA All-Region First Team... Consensus National Player of the Week (1/9/23)... 3-time Big 12 Player of the Week (11/28/22, 1/9/23, 2/27/23)... 2022 Cayman Islands Classic MVP... 2023 Academic All-Big 12 Second Team.

Year	GP	GS	Min	Avg	FG	FGA	Pct	3FG	3FGA	Pct	FT	FTA	Pct	Off	Def	Tot	Avg	PF	FO	A	TO	Blk	Stl	Pts	Avg
2021-22 (Jr.)	27	21	821	30.4	112	290	.386	43	140	.307	68	82	.829	11	82	93	3.4	66	1	136	69	1	59	335	12.4
2022-23 (Sr.)	36	36	1328	36.9	180	466	.386	88	248	.355	185	208	.889	13	113	126	3.5	73	0	297	132	2	92	633	17.6
Totals	63	57	2148	34.1	292	756	.386	131	388	.338	253	290	.872	24	195	219	3.5	139	1	433	201	3	151	968	15.4



Keyontae Johnson

wing // 6-6 // 230 // norfolk, va. [oak hill academy/florida] // 2022-23

2023 NCAA East Regional All-Tournament Team... 2023 Third Team All-American (AP/NABC)... 2023 Honorable Mention All-American (USBWA)... 2023 All-Big 12 First Team... 2023 Big 12 Newcomer of the Year... 2023 NABC All-District First Team... 2023 USBWA All-Region First Team... NCAA March Madness National Player of the Week (11/14/22)... 5-time Big 12 Newcomer of the Week (11/14/22, 12/19/22, 1/9/23, 1/23/23, 2/27/23)... One of 2 Big 12 players to rank in the Big 12's top-5 in scoring and rebounding in all games and Big 12-only games... Ranked in the Big 12's top-15 in 7 categories, including the best field goal percentage.

Year	GP	GS	Min	Avg	FG	FGA	Pct	3FG	3FGA	Pct	FT	FTA	Pct	Off	Def	Tot	Avg	PF	FO	A	TO	Blk	Stl	Pts	Avg
2022-23 (Sr.)	36	36	1228	34.1	236	457	.516	47	116	.405	108	151	.715	54	191	245	6.8	87	2	77	106	7	37	627	17.4



Ismael Massoud

wing // 6-9 // 225 // east harlem, n.y. [the macduffie school/wake forest] // 2021-23

Played in 63 games with 18 starts in his 2 seasons at K-State... Scored 385 points on 37.4 percent shooting, including 37.2 from long range... Posted 16 double-digit scoring games... Had the game-winning play twice in 2022-23, hitting the game-winning 3-pointer with 32 seconds left in the overtime win at No. 19/17 Baylor while he had the game-winning steal in the waning seconds in the overtime win over No. 2/2 Kansas... Hit a clutch jumper with 17 seconds left in the overtime win over Michigan State to cap a 15-point effort... Graduated in May 2023... Transferred to Georgetown for his final year of eligibility in 2022-23.

Year	GP	GS	Min	Avg	FG	FGA	Pct	3FG	3FGA	Pct	FT	FTA	Pct	Off	Def	Tot	Avg	PF	FO	A	TO	Blk	Stl	Pts	Avg
2021-22 (Jr.)	31	18	752	24.3	70	193	.363	36	108	.333	35	40	.875	17	70	87	2.8	60	0	10	24	11	23	211	6.8
2022-23 (Sr.)	32	0	490	15.3	55	141	.390	38	91	.418	26	29	.897	23	31	54	1.7	58	2	15	15	5	7	174	5.4
Totals	63	18	1242	19.7	125	334	.374	74	199	.372	61	69	.884	40	101	141	2.2	118	2	25	39	16	30	385	6.1



Desi Sills

guard // 6-2 // 200 // jonesboro, ark. [jonesboro/arkansas/arkansas state] // 2022-23

Played his fifth and final season of eligibility at K-State in 2022-23... Won 107 games in his career at Arkansas, Arkansas State and K-State, including an Elite Eight appearance with the Razorbacks and Wildcats... Finished his college career with 1,415 points on 43.8 percent shooting... Collected 65 career double-digit scoring games, including 15 in 2022-23... Was a contender for the Big 12 Sixth Man Award coming off the bench in the first 26 games before starting 9 of the last 10 games... Among his 7 double-digit scoring games in Big 12 play was a season-high 24 points in the overtime win over No. 2/2 Kansas.

Year	GP	GS	Min	Avg	FG	FGA	Pct	3FG	3FGA	Pct	FT	FTA	Pct	Off	Def	Tot	Avg	PF	FO	A	TO	Blk	Stl	Pts	Avg
2022-23 (Sr.)	35	9	1031	29.5	102	227	.449	18	79	.228	83	109	.761	16	105	121	3.5	84	2	78	58	12	33	305	8.7



Abayomi Iyiola

center // 6-10 // 220 // ibadan, nigeria [greenforest-mccalep christian/stetson/arkansas/hofstra] // 2022-23

Played his fifth and final season of eligibility at K-State in 2022-23 following stints at Stetson, Arkansas and Hofstra... Saw action in 123 career games with 73 starts, including 31 games and 9 starts at K-State in 2022-23... Finished his career with 962 points on 52.9 percent shooting... Totaled 43 career double-digit scoring games, along with 16 career double-doubles... Was a starter in the first 8 Big 12 games after an injury... Scored in double figures in 4 games in 2022-23 with 3 coming in Big 12 play... Scored 14 points in the overtime win over No. 24/24 West Virginia.

Year	GP	GS	Min	Avg	FG	FGA	Pct	3FG	3FGA	Pct	FT	FTA	Pct	Off	Def	Tot	Avg	PF	FO	A	TO	Blk	Stl	Pts	Avg
2022-23 (Sr.)	31	9	351	11.3	38	68	.559	0	1	.000	30	39	.769	29	57	86	2.8	53	1	10	25	11	10	106	3.4



Tykei Greene

guard // 6-4 // 205 // queens, n.y. [long island lutheran/manhattan/stony brook] // 2022-23

Played his fifth and final season of eligibility at K-State in 2022-23 following stints at Manhattan and Stony Brook... Saw action in 146 career games with 88 starts, including 32 games at K-State... Finished his career with 1,198 points on 42.3 percent shooting... Posted 56 career double-digit scoring games, including 10 games of 20 or more points... Collected 14 career double-doubles... Scored 6 or more points 6 times with a pair of double-digit scoring games against TCU, including a season-high 13 points to go with 9 rebounds in the home win.

Year	GP	GS	Min	Avg	FG	FGA	Pct	3FG	3FGA	Pct	FT	FTA	Pct	Off	Def	Tot	Avg	PF	FO	A	TO	Blk	Stl	Pts	Avg
2022-23 (Sr.)	32	0	339	10.6	35	81	.432	6	30	.200	10	29	.345	29	33	62	1.9	43	0	9	12	4	12	86	2.7



Nate Awbrey

guard // 6-3 // 190 // manhattan, kan. [manhattan/manhattan christian college] // 2022-23

Played his fifth and final season of eligibility as a walk-on at K-State in 2022-23... Transferred after playing 4 seasons at Manhattan Christian College... Won 102 games in his college career at K-State and MCC, including four straight trips to the postseason with a Final Four berth in 2022 and the Elite Eight in 2023... Became the 26th player in MCC history to score 1,000 points, finishing with 1,032... Recovered from the ACL tear suffered at the national tournament during his junior season in 2020-21 to play his senior season in 2021-22... Played in 10 games in 2022-23.

Year	GP	GS	Min	Avg	FG	FGA	Pct	3FG	3FGA	Pct	FT	FTA	Pct	Off	Def	Tot	Avg	PF	FO	A	TO	Blk	Stl	Pts	Avg
2022-23 (Sr.)	10	0	12	1.2	0	6	.000	0	1	.000	3	4	.750	0	0	0	0.0	0	0	1	2	0	0	3	0.3

All Games: (Overall: 26-10 // Home: 16-1 // Away: 4-7 // Neutral: 6-2)

No	Player	TOTAL											3-PTS			REBOUNDS										
		GP	GS	Min	Avg	FG	FGA	Pct	3FG	FGA	Pct	FT	FTA	Pct	Off	Def	Tot	Avg	PF	FO	A	TO	Blk	Stl	Pts	Avg
1	Markquis Nowell	36	36	1328	36.9	180	466	.386	88	248	.355	185	208	.889	13	113	126	3.5	73	0	297	132	2	92	633	17.6
11	Keyontae Johnson	36	36	1228	34.1	236	457	.516	47	116	.405	108	151	.715	54	191	245	6.8	87	2	77	106	7	37	627	17.4
35	Nae'Qwan Tomlin	36	36	981	27.3	147	294	.500	19	69	.275	62	84	.738	80	131	211	5.9	106	4	42	46	35	43	375	10.4
13	Desi Sills	35	9	1031	29.5	102	227	.449	18	79	.228	83	109	.761	16	105	121	3.5	84	2	78	58	12	33	305	8.7
5	Cam Carter	36	36	946	26.3	86	224	.384	35	105	.333	27	38	.711	13	95	108	3.0	78	0	52	54	9	33	234	6.5
3	David N'Guessan	29	18	566	19.5	77	109	.706	5	10	.500	28	60	.467	41	60	101	3.5	61	3	23	25	15	20	187	6.4
25	Ismael Massoud	32	0	490	15.3	55	141	.390	38	91	.418	26	29	.879	23	31	54	1.7	58	2	15	15	5	7	174	5.4
23	Abayomi Iyiola	31	9	351	11.3	38	68	.559	0	1	.000	30	39	.769	29	57	86	2.8	53	1	10	25	11	10	106	3.4
4	Tykei Greene	32	0	339	10.6	35	81	.432	6	30	.200	10	29	.345	29	33	62	1.9	43	0	9	12	4	12	86	2.7
24	Dorian Finister	6	0	52	8.6	5	10	.500	2	2	1.000	0	0	.000	2	12	14	2.3	1	0	7	2	0	2	12	2.0
21	Nate Awbrey	10	0	12	1.2	0	6	.000	0	1	.000	3	4	.750	0	0	0	0.0	0	0	1	2	0	0	3	0.3
TM	TEAM															55	64	119								
	TOTAL	36		7325		961	2083	.461	258	752	.343	562	751	.748	355	892	1247	34.6	644	14	611	498	100	289	2742	76.2
	OPPONENTS	36		7325		878	2070	.424	235	764	.308	524	751	.698	388	833	1221	33.9	659	16	493	541	140	259	2515	69.9

SCORE BY PERIODS:

	1st	2nd	OT	Total
Kansas State	1278	1394	70	2742
Opponents	1184	1284	47	2515

Big 12 Conference Games: (Overall: 11-7 // Home: 8-1 // Away: 3-6)

No	Player	TOTAL											3-PTS			REBOUNDS										
		GP	GS	Min	Avg	FG	FGA	Pct	3FG	FGA	Pct	FT	FTA	Pct	Off	Def	Tot	Avg	PF	FO	A	TO	Blk	Stl	Pts	Avg
1	Markquis Nowell	18	18	698	38.8	94	251	.375	51	141	.362	112	123	.911	7	57	64	3.6	48	0	130	74	1	50	351	19.5
11	Keyontae Johnson	18	18	642	35.7	122	244	.500	25	61	.410	57	80	.713	24	101	125	6.9	46	0	38	57	4	17	326	18.1
35	Nae'Qwan Tomlin	18	18	480	26.6	64	127	.504	7	28	.250	29	39	.744	43	60	103	5.7	61	4	27	27	13	20	164	9.1
13	Desi Sills	17	4	527	31.0	46	103	.447	9	37	.243	46	61	.754	8	58	66	3.9	40	0	38	22	6	17	147	8.6
5	Cam Carter	18	18	463	25.7	40	112	.357	18	51	.353	17	24	.708	9	47	56	3.1	33	0	27	36	5	13	115	6.4
25	Ismael Massoud	18	0	286	15.9	34	89	.382	24	59	.407	15	16	.938	12	19	31	1.7	39	2	10	8	3	3	107	5.9
3	David N'Guessan	11	6	185	16.8	22	30	.733	1	1	1.000	11	23	.478	12	19	31	2.8	19	0	6	11	4	5	56	5.1
23	Abayomi Iyiola	18	8	239	13.3	24	44	.545	0	1	.000	28	36	.778	21	40	61	3.4	35	1	8	13	7	6	76	4.2
4	Tykei Greene	16	0	155	9.7	18	35	.514	1	7	.143	3	11	.273	14	19	33	2.1	24	0	4	5	3	5	40	2.5
21	Nate Awbrey	3	0	2	0.7	0	1	.000	0	0	.000	2	2	1.000	0	0	0	0.0	0	0	0	0	0	0	2	0.7
TM	TEAM															27	27	54								
	TOTAL	18		3675		464	1036	.448	136	386	.352	320	415	.771	177	447	624	34.7	345	7	288	264	46	136	1384	76.9
	OPPONENTS	18		3675		464	1082	.429	121	413	.293	300	420	.714	206	421	627	34.8	348	9	268	248	74	152	1349	74.9

SCORE BY PERIODS:

	1st	2nd	OT	Total
Kansas State	619	727	38	1384
Opponents	634	686	29	1349

NCAA Tournament Games: (Overall: 3-1)

No	Player	TOTAL											3-PTS			REBOUNDS										
		GP	GS	Min	Avg	FG	FGA	Pct	3FG	FGA	Pct	FT	FTA	Pct	Off	Def	Tot	Avg	PF	FO	A	TO	Blk	Stl	Pts	Avg
1	Markquis Nowell	4	4	160	40.0	29	65	.446	13	31	.419	23	25	.920	2	12	14	3.5	7	0	54	16	0	16	94	23.5
11	Keyontae Johnson	4	4	141	35.2	27	54	.500	3	11	.273	5	9	.556	2	18	20	5.0	10	1	7	8	1	1	62	15.5
35	Nae'Qwan Tomlin	4	4	119	29.8	22	37	.595	1	6	.167	5	8	.625	9	11	20	5.0	13	0	3	5	8	6	50	12.5
13	Desi Sills	4	4	119	29.8	12	22	.545	2	9	.222	9	12	.750	1	9	10	2.5	12	1	4	4	0	4	35	8.8
5	Cam Carter	4	4	109	27.1	12	21	.571	4	9	.444	1	2	.500	1	12	13	3.3	9	0	3	1	0	5	29	7.3
3	David N'Guessan	4	0	75	18.8	12	17	.706	1	3	.333	2	5	.400	2	5	7	1.8	15	2	2	1	2	7	27	6.8
25	Ismael Massoud	4	0	75	18.7	7	15	.467	6	11	.545	5	7	.714	0	4	4	1.0	7	0	2	3	0	2	25	6.3
23	Abayomi Iyiola	4	0	16	4.0	2	2	1.000	0	0	.000	0	0	.000	1	1	2	0.5	4	0	0	1	0	2	4	1.0
21	Nate Awbrey	1	0	0+	0.6	0	0	.000	0	0	.000	0	0	.000	0	0	0	0.0	0	0	0	0	0	0	0	0.0
4	Tykei Greene	3	0	11	3.6	0	2	.000	0	2	.000	0	0	.000	1	0	1	0.3	1	0	0	0	0	0	0	0.0
TM	TEAM															4	12	16								
	TOTAL	4		825		123	235	.523	30	82	.366	50	68	.735	23	84	107	26.8	78	4	75	39	11	43	326	81.5
	OPPONENTS	4		825		108	234	.462	32	89	.360	58	78	.744	54	98	152	38.0	64	3	61	67	15	20	306	76.5

SCORE BY PERIODS:

	1st	2nd	OT	Total
Kansas State	144	166	16	326
Opponents	134	161	11	306

Opponent	W/L	1H	2H	OT	TOT	+/-	FGM-A	Pct.	3FM-A	Pct.	FTM-A	Pct.	OR	DR	TOT	+/-	A	TO	TO Mar	BLK	STL	PF
@KANSAS STATE	W	52	41	—	93	+34	30-66	45.5	12-27	44.4	21-29	72.4	14	26	40	+6	25	14	+11	2	9	20
UTRGV		26	33	—	59		20-51	39.2	4-15	26.7	15-22	68.2	8	26	34		9	26		2	5	22
KANSAS STATE	W	36	27	—	63	+9	21-57	36.8	5-19	26.3	16-18	88.9	12	23	35	0	9	15	+7	5	10	18
@California		21	33	—	54		19-47	40.4	5-18	27.8	11-19	57.9	9	26	35		9	22		6	6	20
@KANSAS STATE	W	41	28	—	69	+16	24-58	41.4	7-20	35.0	14-17	82.4	15	19	34	+1	18	14	+8	1	11	13
Kansas City		25	28	—	53		20-49	40.8	4-15	26.7	9-15	60.0	13	20	33		10	22		4	6	17
KANSAS STATE	W	44	33	—	77	+20	28-53	52.8	7-16	43.8	14-18	77.8	10	26	36	+4	20	21	-5	8	8	24
vs. Rhode Island		27	30	—	57		18-55	32.7	2-12	16.7	19-31	61.3	15	17	32		8	16		0	10	15
KANSAS STATE	W	36	44	16	96	+9	33-60	55.0	8-17	47.1	22-28	78.6	13	23	36	+14	21	15	-4	3	2	20
vs. Nevada		38	42	7	87		28-54	51.9	9-22	40.9	22-27	81.5	6	16	22		16	11		4	6	27
KANSAS STATE	W	33	28	—	61	+2	20-48	41.7	4-15	26.7	17-21	81.0	8	22	30	0	13	17	0	1	6	16
vs. LSU		41	18	—	59		23-53	43.4	6-19	31.6	7-14	50.0	9	21	30		10	17		3	9	22
KANSAS STATE	L	25	39	—	64	-12	29-63	46.0	4-20	20.0	2-3	66.7	9	18	27	-4	13	13	+1	2	8	15
@Butler		37	39	—	76		28-51	54.9	8-20	40.0	12-15	80.0	6	25	31		18	14		5	3	9
@KANSAS STATE	W	29	26	—	55	+5	19-53	35.8	4-20	20.0	13-21	69.1	7	26	33	-5	13	8	+8	4	8	14
Wichita State		32	18	—	50		19-49	38.8	4-20	20.0	8-13	61.5	8	30	38		5	16		5	5	17
@KANSAS STATE	W	35	46	—	81	+17	31-53	58.5	3-12	25.0	16-29	55.2	10	26	36	+10	23	12	+1	3	7	13
Abilene Christian		34	30	—	64		25-55	45.5	7-19	36.8	7-12	58.3	7	19	26		14	13		2	6	21
@KANSAS STATE	W	45	53	—	98	+48	39-66	59.1	12-26	46.2	8-14	57.1	10	28	38	+13	26	8	+12	0	11	9
UIW		28	22	—	50		19-50	38.0	7-14	50.0	5-8	62.5	5	20	25		14	20		2	3	12
@KANSAS STATE	W	39	32	—	71	+15	24-60	40.0	10-28	35.7	13-19	68.4	12	28	40	+1	20	14	+4	3	9	15
Nebraska		26	30	—	56		18-56	32.1	4-21	19.0	16-22	72.7	13	26	39		9	18		5	8	18
@KANSAS STATE	W	31	42	—	73	+8	29-59	49.2	5-17	29.4	10-15	66.7	13	28	41	+14	20	12	-4	5	6	14
Radford		28	37	—	65		24-59	40.7	7-20	35.0	10-18	55.6	9	18	27		13	8		2	5	14
@KANSAS STATE	W	21	45	16	82	+6	29-69	42.0	3-16	18.8	21-34	61.8	14	22	36	-14	19	11	+9	1	13	26
West Virginia		32	34	10	76		26-63	41.3	4-18	22.2	20-38	52.6	21	29	50		12	20		4	4	27
KANSAS STATE	W	58	58	—	116	+13	36-60	60.0	13-24	54.2	31-33	93.9	6	27	33	+7	23	12	-3	0	5	19
@Texas		40	63	—	103		35-68	51.5	11-27	40.7	22-26	84.6	7	19	26		18	9		3	6	26
KANSAS STATE	W	47	39	11	97	+2	34-64	53.1	11-25	44.0	18-21	85.7	9	22	31	-5	24	12	0	6	4	25
@Baylor		47	39	9	95		29-65	44.6	8-25	32.0	29-38	76.3	15	21	36		21	12		3	7	21
@KANSAS STATE	W	30	35	—	65	+8	21-59	35.6	9-27	33.3	14-19	73.7	14	28	42	0	15	16	0	5	6	11
Oklahoma State		32	25	—	57		22-66	33.3	5-22	22.7	8-9	88.9	15	27	42		13	16		6	11	17
KANSAS STATE	L	29	39	—	68	-14	28-65	43.1	6-21	28.6	6-7	85.7	13	26	39	0	15	20	-10	4	8	17
@TCU		43	39	—	82		33-71	46.5	3-19	15.8	13-19	68.4	14	25	39		22	10		4	15	8
@KANSAS STATE	W	44	28	11	83	+1	25-60	41.7	7-17	41.2	26-33	78.8	11	27	38	0	12	15	0	3	12	24
Kansas		39	33	10	82		26-60	43.3	6-29	20.7	24-34	70.6	12	26	38		21	15		4	9	25
@KANSAS STATE	W	28	40	—	68	+10	20-47	42.6	8-25	32.0	20-27	74.1	10	27	37	-4	15	14	-2	5	4	13
Texas Tech		33	25	—	58		23-71	32.4	7-29	24.1	5-12	41.7	23	18	41		10	12		2	8	18
KANSAS STATE	L	33	43	—	76	-4	25-48	52.1	9-16	56.3	17-25	68.0	6	14	20	-8	13	14	-1	0	9	22
@Iowa State		31	49	—	80		28-49	57.1	5-16	31.3	19-25	76.0	9	19	28		15	13		5	8	18
@KANSAS STATE	W	37	27	—	64	+14	23-61	37.7	4-17	23.5	14-21	66.7	11	38	49	+13	15	12	+2	0	10	16
Florida		16	34	—	50		18-58	31.0	4-22	18.2	10-16	62.5	6	30	36		12	14		6	6	17
KANSAS STATE	L	37	41	—	78	-12	20-59	33.9	7-21	33.3	31-36	86.1	9	33	42	-2	10	13	-4	2	4	24
@Kansas		49	41	—	90		27-67	40.3	11-27	40.7	25-35	71.4	13	31	44		15	9		9	8	23
@KANSAS STATE	L	36	30	—	66	-3	22-50	44.0	6-19	31.6	16-20	80.0	8	23	31	+1	11	19	-2	1	8	19
Texas		25	44	—	69		23-51	45.1	4-16	25.0	19-24	79.2	9	21	30		16	17		5	8	21
@KANSAS STATE	W	36	46	—	82	+21	28-61	45.9	7-19	36.8	19-23	82.6	13	27	40	+12	19	15	+4	3	9	13
TCU		30	31	—	61		25-57	43.9	3-17	17.6	8-13	61.5	6	22	28		16	19		6	10	18
@KANSAS STATE	L	26	37	—	63	-8	19-54	35.2	6-26	23.1	19-28	67.9	12	24	36	+4	11	23	-5	1	9	22
Texas Tech		33	38	—	71		23-55	41.8	7-25	28.0	18-25	72.0	6	26	32		12	18		4	14	24
KANSAS STATE	L	36	29	—	65	-14	25-58	43.1	4-20	25.0	11-15	73.3	11	20	31	-1	14	14	-3	2	9	20
@Oklahoma		36	43	—	79		25-49	51.0	11-23	47.8	18-28	64.3	7	25	32		13	11		2	8	18
@KANSAS STATE	W	23	38	—	61	+6	18-48	37.5	7-21	33.3	18-22	81.8	7	25	32	-9	13	11	+3	4	5	18
Iowa State		31	24	—	55		19-62	30.6	5-27	18.5	12-17	70.6	18	23	41		10	14		3	9	22
@KANSAS STATE	W	31	44	—	75	+10	28-58	48.3	4-21	19.0	15-21	71.4	9	24	33	-2	20	7	+6	1	5	14
Baylor		34	31	—	65		22-55	40.0	11-28	39.3	10-16	62.5	11	24	35		15	13		3	3	16
KANSAS STATE	W	33	40	—	73	+5	24-49	49.0	8-21	38.1	17-20	85.0	4	29	33	+3	14	16	-5	2	8	23
@Oklahoma State		35	33	—	68		23-56	41.1	5-23	21.7	17-23	73.9	7	23	30		10	11		5	4	17
@KANSAS STATE	W	34	51	—	85	-16	32-60	53.3	9-19	47.4	12-19	63.2	10	27	37	+11	22	12	+1	4	8	14
Oklahoma		25	44	—	69		25-58	43.1	8-20	40.0	11-13	84.6	6	20	26		15	13		1	6	16
KANSAS STATE	L	37	44	—	81	-8	30-67	44.8	12-28	42.9	9-12	75.0	11	22	33	+4	18	20	-4	2	10	23
@West Virginia		39	50	—	89		30-59	50.8	7-22	31.8	22-25	88.0	7	22	29		13	16		5	14	14
KANSAS STATE	L	32	35																			

Individual

Category	Kansas State	Opponent
Points Scored	36 - Markquis Nowell at Texas (1/3/23)	^38 - Jalen Wilson, Kansas (1/17/23)
Field Goals	11 - Nae'Qwan Tomlin vs. Radford (12/21/22) 11 - Keyontae Johnson at Baylor (1/7/23) 11 - Keyontae Johnson vs. Baylor (2/21/23)	12 - Jalen Wilson, Kansas (1/17/23)
Field Goals Attempted	21 - Keyontae Johnson at West Virginia (3/4/23) 21 - Markquis Nowell vs. Florida Atlantic (3/25/23)	25 - Jalen Wilson, Kansas (1/17/23)
Highest FG Percentage (min. 5 made)	100.0 (9-of-9) - Keyontae Johnson at Butler (11/30/22) 100.0 (9-of-9) - David N'Guessan vs. Abilene Christian (12/6/22)	81.8 (9-of-11) - Manny Bates, Butler (11/30/22)
Highest FG Percentage (min. 10 made)	64.7 (11-of-17) - Keyontae Johnson at Baylor (1/7/23) 64.7 (11-of-17) - Keyontae Johnson vs. Baylor (2/21/23)	58.8 (10-of-17) - Marcus Carr, Texas (1/3/23)
3-Point Field Goals Made	6 - Markquis Nowell at Texas (1/3/23) 6 - Markquis Nowell at West Virginia (3/4/23)	6 - Keyonte George, Baylor (2/21/23)
3-Point Field Goals Attempted	12 - Markquis Nowell at West Virginia (3/4/23)	14 - Erik Stevenson, West Virginia (3/4/23)
3-Point Field Goal Percentage (min. 4 made)	60.0 (6-of-10) - Markquis Nowell at Texas (1/3/23)	60.0 (6-of-10) - Keyonte George, Baylor (2/21/23)
Free Throws	12 - Markquis Nowell at Texas (1/3/23) 12 - Markquis Nowell at Baylor (1/7/23)	14 - Kedrian Johnson, West Virginia (3/4/23)
Free Throws Attempted	13 - Markquis Nowell vs. West Virginia (12/31/22) 13 - Markquis Nowell at Baylor (1/7/23)	16 - Keyonte George, Baylor (1/7/23)
Free Throw Percentage (min. 5 made)	100.0 (12-of-12) - Markquis Nowell at Texas (1/3/23) 100.0 (10-of-10) - Markquis Nowell vs. Baylor (2/21/23)	100.0 (8-of-8) - Tyrese Hunter, Texas (1/3/23)
Offensive Rebounds	6 - Nae'Qwan Tomlin vs. Radford (12/21/22)	9 - Oscar Tshiebwe, Kentucky (3/19/23)
Defensive Rebounds	12 - Keyontae Johnson at Kansas (1/31/23)	10 - Tre Mitchell, West Virginia (12/31/22) 10 - Kevin McCullar, Kansas (1/31/23)
Total Rebounds	12 - Keyontae Johnson at Butler (11/30/22) 12 - Keyontae Johnson at Kansas (1/31/23)	18 - Oscar Tshiebwe, Kentucky (3/19/23)
Assists	^19 - Markquis Nowell vs. Michigan State (3/23/23)	11 - Mike Miles, Jr., TCU (1/14/23) 11 - Dajuan Harris, Jr., Kansas (1/17/23)
Blocked Shots	5 - Nae'Qwan Tomlin vs. Rhode Island (11/21/22)	4 - Colin Castleton, Florida (1/28/23)
Steals	7 - Markquis Nowell vs. West Virginia (12/31/22)	6 - Micah Peavy, TCU (2/7/23) 6 - Kedrian Johnson, West Virginia (3/4/23)
Minutes Played	45 - Keyontae Johnson vs. Michigan State (3/23/23)	45 - Jalen Wilson, Kansas (1/17/23)

Team

K-State High	K-State Low	Category	Opponent High	Opponent Low
^116 vs. Texas (1/3/23)	55 vs. Wichita State (12/3/22)	Points Scored	103 by Texas (1/3/23)	50 3 times
39 vs. UIW (12/11/22)	18 vs. Iowa State (2/18/23)	Field Goals	35 by Texas (1/3/23)	18 3 times
69 vs. West Virginia (12/31/22)	47 vs. Texas Tech (1/21/23)	Field Goals Attempted	71 twice	47 by California (11/11/22)
60.0 vs. Texas (1/3/23)	33.9 at Kansas (1/31/23)	FG Percentage	57.1 by Iowa State (1/24/23)	30.6 by Iowa State (2/18/23)
13 vs. Texas (1/3/23)	3 twice	3-Point Field Goals Made	13 by Michigan State (3/23/23)	2 by Rhode Island (11/21/22)
30 vs. TCU (3/9/23)	12 vs. Abilene Christian (12/6/22)	3-Point Field Goals Attempted	29 twice	12 by Rhode Island (11/21/22)
56.3 at Iowa State (1/24/23)	18.8 vs. West Virginia (12/31/22)	3-Point Field Goal Percentage	52.0 by Michigan State (3/23/23)	15.8 by TCU (1/14/23)
31 twice	2 at Butler (11/30/22)	Free Throws	29 by Baylor (1/7/23)	5 twice
36 at Kansas (1/31/23)	3 at Butler (11/30/22)	Free Throws Attempted	38 twice	8 by UIW (12/11/22)
^93.9 vs. Texas (1/3/23)	55.2 vs. Abilene Christian (12/6/22)	Free Throw Percentage	88.9 by Oklahoma State (1/10/23)	41.7 by Texas Tech (1/21/23)
14 3 times	4 twice	Offensive Rebounds	23 by Texas Tech (1/21/23)	5 by UIW (12/11/22)
38 vs. Florida (1/28/23)	14 at Iowa State (1/24/23)	Defensive Rebounds	31 by Kansas (1/31/23)	16 by Nevada (11/22/22)
49 vs. Florida (1/28/23)	20 at Iowa State (1/24/23)	Total Rebounds	50 by West Virginia (12/31/22)	22 by Nevada (11/22/22)
26 vs. West Virginia (12/31/22)	9 vs. UIW (12/11/22)	Fouls	27 twice	8 by TCU (1/14/23)
2 twice	0 25 times	Fouled Out	3 3 times	0 24 times
26 twice	9 at California (11/11/22)	Assists	22 by TCU (1/14/23)	5 by Wichita State (12/3/22)
23 at Texas Tech (2/11/23)	5 vs. Michigan State (3/23/23)	Turnovers	26 by UTRGV (11/7/22)	8 by Radford (12/21/22)
8 vs. Rhode Island (11/21/22)	0 4 times	Blocked Shots	9 by Kansas (1/31/23)	0 by Rhode Island (11/21/22)
13 twice	2 vs. Nevada (11/22/22)	Steals	15 by TCU (1/14/23)	2 by Michigan State (3/23/23)
52 vs. Abilene Christian (12/6/22)	18 vs. Iowa State (2/18/23)	Points in Paint	54 by TCU (1/14/23)	16 twice
31 vs. UTRGV (11/7/22)	8 3 times	Points off Turnovers	28 by Texas Tech (2/11/23)	2 by Michigan State (3/23/23)
16 vs. UTRGV (11/7/22)	0 vs. Oklahoma State (1/10/23)	2nd Chance Points	25 by TCU (3/9/23)	0 by UIW (12/11/22)
24 vs. Oklahoma (3/1/23)	0 vs. TCU (3/9/23)	Fast Break Points	\$32 by TCU (1/14/23)	2 3 times
41 vs. UTRGV (11/7/22)	2 vs. Wichita State (12/3/22)	Bench Points	33 by Texas (2/4/23)	3 twice
58 vs. Texas (1/3/23)	21 vs. West Virginia (12/31/22)	Points/1st Half	49 by Kansas (1/31/23)	16 by Florida (1/28/23)
61.8 vs. Texas (1/3/23)	29.0 vs. West Virginia (12/31/22)	FG Percentage/1st Half	57.1 by Nevada (11/22/22)	20.7 by Florida (1/28/23)
58 vs. Texas (1/3/23)	26 vs. Wichita State (12/3/22)	Points/2nd Half	63 by Texas (1/3/23)	18 twice
70.4 vs. Oklahoma (3/1/23)	31.0 3 times	FG Percentage/2nd Half	66.7 by Texas (1/3/23)	21.9 by Iowa State (2/18/23)
16 3 times	11 twice	Points/Overtime	11 by Michigan State (3/23/23)	7 by Nevada (11/22/22)
83.3 vs. Nevada (11/22/22)	33.3 vs. Kansas (1/17/23)	FG Percentage/Overtime	50.0 twice	28.6 twice

^School record

Biggest Leads/Time in Lead/Speciality Stats

Date	Opponent	W/L	Score	KS Big Lead	Opp Big Lead	Ties	LC	KS in Lead	Opp in Lead	Tied	Paint		Off TOs		2nd Ch		Fast Bk		Bench	
											KS	Opp	KS	Opp	KS	Opp	KS	Opp	KS	Opp
Nov. 7	UTRGV	W	93-59	36	—	—	—	39:29	—	0:31	32	32	31	9	16	9	15	19	41	19
Nov. 11	@California	W	63-54	20	3	6	4	34:43	0:48	4:29	32	24	19	15	9	6	5	10	17	10
Nov. 17	KANSAS CITY	W	69-53	20	2	1	1	35:52	0:22	3:46	32	22	26	11	12	16	12	5	16	7
Nov. 21	vs. Rhode Island	W	77-57	24	—	1	—	38:41	—	1:19	38	28	21	14	10	8	22	8	20	32
Nov. 22	vs. Nevada	W	96-87 [OT]	10	7	16	10	20:50	14:30	9:40	44	30	14	17	16	9	4	6	16	11
Nov. 23	vs. LSU	W	61-59	3	12	4	8	5:22	30:45	3:53	28	28	16	13	1	9	10	3	19	10
Nov. 30	@Butler	L	64-76	3	20	1	3	0:57	38:47	0:56	48	34	12	6	10	7	12	11	21	3
Dec. 3	WICHITA STATE	W	55-50	6	7	4	6	6:53	30:04	3:03	26	18	17	9	9	2	2	6	2	12
Dec. 6	ABILENE CHRISTIAN	W	81-64	17	14	1	6	22:22	16:57	0:41	52	30	23	16	14	9	14	2	12	28
Dec. 11	UIW	W	98-50	52	—	—	—	39:39	—	0:21	48	16	28	10	13	0	16	4	33	16
Dec. 17	NEBRASKA	W	71-56	19	2	0	1	38:40	0:28	0:42	22	28	19	13	13	13	4	9	7	27
Dec. 21	RADFORD	W	73-65	17	5	2	11	30:46	8:40	0:34	46	26	8	18	9	6	12	2	12	32
Dec. 31	24/24 WEST VIRGINIA*	W	82-76 [OT]	8	14	4	3	16:18	25:49	2:53	48	40	22	18	9	24	12	5	16	24
Jan. 3	@6/6 Texas*	W	116-103	20	—	1	—	39:12	—	0:48	42	34	14	9	9	8	13	19	14	27
Jan. 7	@19/16 Baylor*	W	97-95 [OT]	8	6	8	20	28:36	12:19	9:05	38	32	10	16	9	16	15	16	18	21
Jan. 10	OKLAHOMA STATE*	W	65-57	10	5	2	5	28:15	10:01	1:54	20	30	19	10	0	16	11	9	17	24
Jan. 14	@17/17 TCU*	L	68-82	5	25	3	3	3:55	32:47	3:18	40	54	8	26	8	20	13	32	22	16
Jan. 17	2/2 KANSAS*	W	83-82 [OT]	14	2	13	9	35:18	4:38	5:04	32	32	17	20	8	10	8	10	31	8
Jan. 21	TEXAS TECH*	W	68-58	12	8	5	4	21:53	12:07	6:00	20	30	13	18	14	19	6	4	16	9
Jan. 24	@12/13 Iowa State*	L	76-80	4	10	7	13	9:52	26:09	3:59	28	34	13	25	7	17	8	5	15	7
Jan. 28	FLORIDA	W	64-50	23	—	—	—	39:03	—	0:57	32	24	8	12	2	6	12	14	9	3
Jan. 31	@8/8 Kansas*	L	78-90	3	16	2	2	1:02	36:32	2:26	20	28	12	21	6	11	12	21	9	19
Feb. 4	10/9 TEXAS*	L	66-69	14	6	4	8	24:55	12:45	2:20	26	30	19	19	14	13	2	6	22	33
Feb. 7	17/19 TCU*	W	82-61	21	1	—	4	37:23	2:21	0:16	40	38	15	16	11	3	7	10	29	31
Feb. 11	@Texas Tech*	L	63-71	5	9	7	7	10:10	24:21	5:29	26	28	14	28	11	5	11	13	26	26
Feb. 14	@Oklahoma*	L	65-79	4	16	4	10	10:02	25:45	4:13	38	26	12	18	7	3	11	17	20	10
Feb. 18	19/18 IOWA STATE*	W	61-55	9	10	4	6	16:25	19:34	4:01	18	24	19	7	8	14	13	7	11	11
Feb. 21	9/10 BAYLOR*	W	75-65	14	8	7	9	26:36	8:16	5:08	42	16	19	5	7	12	15	9	12	14
Feb. 25	@Oklahoma State*	W	73-68	7	8	5	11	20:51	15:39	3:30	30	32	10	19	7	4	10	4	11	8
March 1	OKLAHOMA*	W	85-69	20	5	1	3	25:33	13:42	0:45	44	32	20	17	9	7	24	10	17	14
March 4	@West Virginia*	L	81-89	10	15	4	5	15:14	22:17	2:29	32	36	20	23	8	8	20	30	7	5
March 9	vs. 22/23 TCU	L	67-80	9	16	5	5	8:40	27:20	4:00	32	24	9	20	15	25	0	7	16	18
March 17	vs. Montana State	W	77-65	16	2	4	4	34:40	1:05	4:15	48	30	12	11	6	9	13	8	14	8
March 19	vs. Kentucky	W	75-69	7	8	12	12	9:44	23:41	6:35	40	40	14	15	7	17	20	8	7	5
March 23	vs. Michigan State	W	98-93 [OT]	9	4	14	16	27:11	8:41	4:08	44	36	16	2	11	15	8	2	26	13
March 25	vs. 25/25 Florida Atlantic	L	76-79	7	8	7	12	12:47	23:30	3:43	30	30	30	15	2	15	12	12	9	15

Individual Points-Rebounds-Assists

Date	Opponent	1		3		4		5		11		12		13		15		20		21		23		24		25		35		43	
		Nowell	N'Guessan	Greene	Carter	Johnson	Thomas	Sills	Manning	Colbert	Awbrey	Iyiola	Finister	Massoud	Tomlin	Ackerman															
Nov. 7	UTRGV	14-0-7	5-6-2	9-2-3	6-3-3	13-2-4	—	10-5-3	—	—	—	—	—	—	—	—	—	—	—	0-0-1	—	—	—	—	—	—	—	—	—	—	—
Nov. 11	@California	13-3-7	2-3-0	8-3-0	4-3-0	16-9-1	—	4-6-0	—	—	—	—	—	—	—	—	—	—	—	—	—	—	—	—	—	—	—	—	—	—	
Nov. 17	KANSAS CITY	9-0-6	3-6-0	2-0-0	16-3-0	19-7-6	—	11-2-5	—	—	—	—	—	—	—	—	—	—	—	—	—	—	—	—	—	—	—	—	—	—	
Nov. 21	vs. Rhode Island	9-5-12	12-7-1	7-3-1	7-1-2	14-5-1	—	6-1-1	—	—	—	—	—	—	—	—	—	—	—	—	—	—	—	—	—	—	—	—	—	—	
Nov. 22	vs. Nevada	29-2-11	8-8-2	2-1-1	6-1-1	28-9-1	—	7-4-3	—	—	—	—	—	—	—	—	—	—	—	—	—	—	—	—	—	—	—	—	—	—	
Nov. 23	vs. LSU	18-4-4	2-1-1	1-1-0	6-7-6	16-4-0	—	16-1-5	—	—	—	—	—	—	—	—	—	—	—	—	—	—	—	—	—	—	—	—	—	—	
Nov. 30	@Butler	13-1-8	8-2-1	2-2-0	2-2-0	20-12-1	—	17-3-1	—	—	—	—	—	—	—	—	—	—	—	—	—	—	—	—	—	—	—	—	—	—	
Dec. 3	WICHITA STATE	11-5-7	8-6-1	2-1-0	3-3-0	17-5-1	—	0-3-4	—	—	—	—	—	—	—	—	—	—	—	—	—	—	—	—	—	—	—	—	—	—	
Dec. 6	ABILENE CHRISTIAN	15-6-12	23-5-1	4-2-0	7-2-3	12-7-3	—	8-2-3	—	—	—	—	—	—	—	—	—	—	—	—	—	—	—	—	—	—	—	—	—	—	
Dec. 11	UIW	10-5-8	12-2-1	6-5-0	10-0-3	18-4-5	—	14-3-4	—	—	—	—	—	—	—	—	—	—	—	—	—	—	—	—	—	—	—	—	—	—	
Dec. 17	NEBRASKA	13-1-7	3-8-3	2-2-0	10-2-2	23-11-2	—	5-4-4	—	—	—	—	—	—	—	—	—	—	—	—	—	—	—	—	—	—	—	—	—	—	
Dec. 21	RADFORD	10-4-11	7-7-2	—	2-5-2	16-7-3	—	10-4-0	—	—	—	—	—	—	—	—	—	—	—	—	—	—	—	—	—	—	—	—	—	—	
Dec. 31	24/24 WEST VIRGINIA*	23-3-10	—	2-5-1	0-4-2	18-6-2	—	9-4-2	—	—	—	—	—	—	—	—	—	—	—	—	—	—	—	—	—	—	—	—	—	—	
Jan. 3	@6/6 Texas*	36-3-9	—	2-0-0	17-8-2	28-9-5	—	8-1-2	—	—	—	—	—	—	—	—	—	—	—	—	—	—	—	—	—	—	—	—	—	—	
Jan. 7	@19/16 Baylor*	32-1-14	—	2-0-0	7-1-2	24-9-2	—	3-4-2	—	—	—	—	—	—	—	—	—	—	—	—	—	—	—	—	—	—	—	—	—	—	
Jan. 10	OKLAHOMA STATE*	20-5-7	—	0-0-1	6-6-2	12-6-2	—	11-3-2	—	—	—	—	—	—	—	—	—	—	—	—	—	—	—	—	—	—	—	—	—	—	
Jan. 14	@17/17 TCU*	16-2-4	—	11-1-0	4-5-0	18-9-2	—	5-3-2	—	—	—	—	—	—	—	—	—	—	—	—	—	—	—	—	—	—	—	—	—	—	
Jan. 17	2/2 KANSAS*	4-4-7	—	1-3-0	5-3-2	24-8-2	—	24-4-0	—	—	—	—	—	—	—	—	—	—	—	—	—	—	—	—	—	—	—	—	—	—	
Jan. 21	TEXAS TECH*	23-8-5	0-0-0	0-1-0	3-0-2	15-11-3	—	4-4-0	—	—	—	—	—	—	—	—	—	—	—	—	—	—	—	—	—	—	—	—	—	—	
Jan. 24	@12/13 Iowa State*	23-2-9	—	2-1-0	15-1-0	1																									

#	PLAYER	Leading Scorer		Leading Rebounder		Assists Leader		Total Dunks		10+ Points		20+ Points		30+ Points		10+ Rebounds		10+ Assists		D-D (Pts/Rebs)		D-D (Pts/Asts)	
		21-22	Career	21-22	Career	21-22	Career	21-22	Career	21-22	Career	21-22	Career	21-22	Career	21-22	Career	21-22	Career	21-22	Career	21-22	Career
1	NOWELL, Markquis	18	27	3	6	34	54	—	—	33	99	14	33	3	6	—	—	11	19	—	—	10	18
3	N'GUESSAN, David	1	1	2	2	—	—	10	10	7	11	1	1	—	—	—	—	—	—	—	—	—	—
4	GREENE, Tykei	—	—	2	2	—	—	9	9	2	56	—	10	—	—	—	17	—	—	—	14	—	—
5	CARTER, Cam	—	1	2	2	—	—	5	5	8	10	—	—	—	—	—	—	—	—	—	—	—	—
11	JOHNSON, Keyontae	15	15	16	16	—	—	26	26	34	72	10	18	—	—	6	21	—	—	6	19	—	—
12	THOMAS, Anthony	—	—	—	—	—	—	—	—	—	7	—	2	—	—	—	—	—	—	—	—	—	—
13	SILLS, Desi	2	2	1	1	2	2	6	6	18	65	1	9	—	—	—	1	—	—	—	1	—	—
15	MANNING, Taj	—	—	—	—	—	—	—	—	—	—	—	—	—	—	—	—	—	—	—	—	—	—
20	COLBERT, Jerrell	—	—	—	—	—	—	—	—	—	—	—	—	—	—	—	—	—	—	—	—	—	—
21	AWBREY, Nate	—	—	—	—	—	—	—	—	—	—	—	—	—	—	—	—	—	—	—	—	—	—
23	IYIOLA, Abayomi	—	—	3	3	—	—	4	4	4	43	—	3	—	—	—	23	—	—	—	16	—	—
24	FINISTER, Dorian	—	—	—	—	—	—	—	—	1	1	—	—	—	—	—	—	—	—	—	—	—	—
25	MASSOUD, Ish	—	1	—	1	—	—	1	7	5	27	—	1	—	1	—	—	—	—	—	—	—	—
35	TOMLIN, Nae'Qwan	5	5	16	16	1	1	43	43	21	21	1	1	—	—	3	3	—	—	2	2	—	—
43	ACKERMAN, Peyton	—	—	—	—	—	—	—	—	—	—	—	—	—	—	—	—	—	—	—	—	—	—



+/- Chart / Starting Lineups / Injuries / Top Performances

+/- CHART

	SEASON	CAREER
Markquis Nowell	+247	—
Keyontae Johnson	+221	—
Nae'Qwan Tomlin	+158	—
Cam Carter	+123	—
David N'Guessan	+100	—
Desi Sills	+82	—
Tykei Greene	+55	—
Ish Massoud	+40	—
Abayomi Iyiola	+32	—
Dorian Finister	+25	—
Nate Awbrey	-4	—

FTs in LAST 5 MINUTES

	SEASON	CAREER
Markquis Nowell	76-82	109-121
Keyontae Johnson	23-27	23-27
Desi Sills	19-22	19-22
Cam Carter	10-12	10-12
Ish Massoud	10-10	22-24
Nae'Qwan Tomlin	7-9	7-9
Abayomi Iyiola	5-6	5-6
David N'Guessan	6-11	6-11
Nate Awbrey	3-4	3-4

CHARGES DRAWN

	SEASON	CAREER
Desi Sills	13	13
Keyontae Johnson	10	10
David N'Guessan	10	10
Abayomi Iyiola	8	8
Tykei Greene	6	6
Cam Carter	5	5
Ish Massoud	5	5
Markquis Nowell	3	4
Nae'Qwan Tomlin	3	3
Dorian Finister	1	1

STARTING LINEUP

	SEASON	CAREER
Nowell, Carter, Johnson, Tomlin, N'Guessan	12-6	12-6
Nowell, Carter, Johnson, Tomlin, Iyiola	7-2	7-2
Nowell, Sills, Carter, Johnson, Tomlin	7-2	7-2

GAMES MISSED

David N'Guessan	7
Abayomi Iyiola	5
Ish Massoud	3
Desi Sills	1

TOP SCORING PERFORMANCES

- 36, Markquis Nowell at Texas (1/3/23)
- 32, Markquis Nowell at Baylor (1/7/23)
- 30, Markquis Nowell vs. Florida Atlantic (3/25/23)
- 29, Markquis Nowell vs. Nevada (11/22/22)
- 28, Keyontae Johnson vs. Nevada (11/22/22)
- 28, Keyontae Johnson at Texas (1/3/23)
- 27, Markquis Nowell vs. Kentucky (3/19/23)
- 26, Nae'Qwan Tomlin vs. Radford (12/21/22)
- 25, Keyontae Johnson vs. Baylor (2/21/23)
- 24, Keyontae Johnson at Baylor (1/7/23)
- 24, Keyontae Johnson vs. Kansas (1/17/23)
- 24, Desi Sills vs. Kansas (1/17/23)
- 24, Keyontae Johnson at West Virginia (3/4/23)
- 24, Markquis Nowell at West Virginia (3/4/23)
- 23, David N'Guessan vs. Abilene Christian (12/6/22)
- 23, Keyontae Johnson vs. Nebraska (12/17/22)
- 23, Markquis Nowell vs. West Virginia (12/31/22)
- 23, Markquis Nowell vs. Texas Tech (1/21/23)
- 23, Markquis Nowell at Iowa State (1/24/23)
- 23, Markquis Nowell at Kansas (1/31/23)
- 22, Keyontae Johnson at Kansas (1/31/23)
- 22, Markquis Nowell at Oklahoma State (2/25/23)
- 22, Keyontae Johnson vs. Michigan State (3/23/23)
- 20, Keyontae Johnson at Butler (11/30/22)
- 20, Markquis Nowell vs. Oklahoma State (1/10/23)
- 20, Markquis Nowell vs. Iowa State (2/18/23)
- 20, Markquis Nowell vs. Michigan State (3/23/23)

TOP REBOUNDING PERFORMANCES

- 12, Keyontae Johnson at Butler (11/30/22)
- 12, Keyontae Johnson at Kansas (1/31/23)
- 11, Keyontae Johnson vs. Nebraska (12/17/22)
- 11, Keyontae Johnson vs. Texas Tech (1/21/23)
- 11, Keyontae Johnson vs. Florida (1/28/23)
- 10, Nae'Qwan Tomlin at TCU (1/14/23)
- 10, Nae'Qwan Tomlin vs. Kansas (1/17/23)
- 10, Keyontae Johnson at Iowa State (1/24/23)
- 10, Nae'Qwan Tomlin at Oklahoma (2/14/23)

TOP ASSIST PERFORMANCES

- 19, Markquis Nowell vs. Michigan State (3/23/23)
- 14, Markquis Nowell at Baylor (1/7/23)
- 14, Markquis Nowell vs. Montana State (3/17/23)
- 12, Markquis Nowell vs. Rhode Island (11/21/22)
- 12, Markquis Nowell vs. Abilene Christian (12/6/22)
- 12, Markquis Nowell vs. Florida Atlantic (3/25/23)
- 11, Markquis Nowell twice
- 10, Markquis Nowell twice

TOP 3-POINT FG PERFORMANCES

- 6, Markquis Nowell at Texas (1/3/23)

TOP STEAL PERFORMANCES

- 7, Markquis Nowell vs. West Virginia (12/31/22)

TOP BLOCK PERFORMANCES

- 5, Nae'Qwan Tomlin vs. Rhode Island (11/21/22)



MARKQUIS NOWELL & KEYONTAE JOHNSON

01 UTRGV

Nov. 7, 2022 | Manhattan, Kan. / Bramlage Coliseum

Scoreboard for UTRGV vs K-STATE showing final scores: UTRGV 26, K-STATE 52.

- K-State ushered in the Jerome Tang era with an emphatic 93-59 victory over UTRGV on Nov. 7 before an energetic crowd of 7,635 fans at Bramlage Coliseum... ► Fifth-year senior Markquis Nowell and junior Nae'Qwan Tomlin each had 14 points to lead the Wildcats (1-0)...

UTRGV (0-1) player statistics table including names like ZDOR, Dima and WILLIAMS, Daylen with points, FG, 3FG, FT, O, D, R, PF, A, TO, S, B, MIN.

Summary statistics for UTRGV: FG 7-24, FG% 29.2, 3FG 4-15, 3FG% 26.7, FT 15-22, FT% 68.2.

K-STATE (1-0) player statistics table including names like NG'GUESSAN, David and JOHNSON, Keyontae.

Summary statistics for K-STATE: FG 17-33, FG% 51.5, 3FG 3-11, 3FG% 27.3, FT 12-19, FT% 63.2.

Officials: Kipp Kissinger, Amy Bonner, Shane Staggs. Attendance: 7,635 | Start Time: 8:01 p.m. | Game Duration: 2:04.

02 AT CALIFORNIA

Nov. 11, 2022 | Berkeley, Calif. / Haas Pavilion

Scoreboard for California vs K-STATE showing final scores: California 21, K-STATE 36.

- Senior Markquis Nowell's 4-point play with just over 5 minutes helped ignite an 8-0 run that lifted K-State to a 63-54 win over California on Nov. 11 before 3,607 fans at Haas Pavilion... ► Nowell hit a 3-pointer from the corner right in front of the Wildcat bench before being knocked to the ground...

CALIFORNIA (0-2) player statistics table including names like KUANYI, Kuany and NEWELL, Grant.

Summary statistics for California: FG 13-48, FG% 27.1, 3FG 3-12, 3FG% 25.0, FT 5-7, FT% 71.4.

K-STATE (2-0) player statistics table including names like NG'GUESSAN, David and JOHNSON, Keyontae.

Summary statistics for K-STATE: FG 12-30, FG% 40.0, 3FG 4-11, 3FG% 36.4, FT 8-9, FT% 88.9.

Officials: Tony Padilla, Amy Bonner, Rodrick Dixon. Attendance: 3,607 | Start Time: 6:02 p.m. | Game Duration: 2:06.

03 KANSAS CITY

Nov. 17, 2022 | Manhattan, Kan. / Bramlage Coliseum

Scoreboard for Kansas City vs K-STATE showing final scores: Kansas City 25, K-STATE 41.

- Senior Keyontae Johnson continued his impressive play to start the year, as he led three Wildcats in double figures with 19 points in helping K-State to a 69-53 win over Kansas City on Nov. 17 before 7,376 fans at Bramlage Coliseum... ► Johnson, who scored in double figures for the third consecutive game, had a stellar all-around night, adding a team-tying 7 rebounds...

KANSAS CITY (1-3) player statistics table including names like MUKEBA, Allen David and NGANDU, Jeff.

Summary statistics for Kansas City: FG 8-24, FG% 33.3, 3FG 1-11, 3FG% 9.1, FT 13-20, FT% 65.0.

K-STATE (3-0) player statistics table including names like JOHNSON, Keyontae and TOMLIN, Nae'Qwan.

Summary statistics for K-STATE: FG 11-29, FG% 37.9, 3FG 2-9, 3FG% 22.2, FT 1-3, FT% 33.3.

Officials: Doug Simons, Marques Pettigrew, Christopher Merlo. Attendance: 7,376 | Start Time: 5:31 p.m. | Game Duration: 2:02.

Points From Off Turnovers Paint 2nd Chance Fast Break Bench Kansas City 11 22 16 5 7 K-State 26 32 12 12 16

07 AT BUTLER

Nov. 30, 2022 | Indianapolis, Ind. / Hinkle Fieldhouse

Score summary for Butler vs K-STATE.

K-State could not quite dig itself out of a first-half deficit, as a hot-shooting Butler hit on nearly 55 percent from the field in a 76-64 win on Nov. 30 in the fourth annual BIG EAST/Big 12 Battle at historic Hinkle Fieldhouse.

Butler (5-3), which came into the game averaging 90 points per game on 60.1 percent shooting in 3 home games this season, stayed hot from the field in handing K-State (6-1) its first loss under first-year head coach Jerome Tang.

The Bulldogs connected on an opponent-high 54.9 percent (28-of-51) from the field, including 60.9 percent (14-of-23) in the second half, while all 5 starters scored in double figures led by Manny Bates' 22 points.

Despite the impressive offensive performance, the Wildcats still had chances to rally from a double-digit deficit twice in the second half. After falling behind by 14 just after halftime, senior Markquis Nowell's first 3-pointer keyed a 13-4 run that closed the deficit to 48-43 with just 14 minutes to play. However, the Bulldogs responded with a 17-2 run that pushed the lead to 20 points.

Down 65-45 with 8:29 remaining, senior Desi Sills helped spark one more attempt at a comeback for K-State, as the reserve scored 13 of his 17 second-half points in a 15-3 run that cut the deficit to 68-60 with just over 4 minutes to play. However, once again, Butler had a response, rattling off 6 in a row to push the lead back to double figures en route to the 12-point victory.

The loss spoiled an impressive night by senior Keyontae Johnson, who collected his first double-double as a Wildcat, pouring in a team-high 20 points on 9-of-9 shooting to go with a season-high 12 rebounds. It was his 14th career double-double, including his sixth with at least 20 points and 10 rebounds. He became the ninth player in school history to go 9-of-9 or better from the field.

Sills came off the bench to provide a big lift in the second half, scoring all 17 of his points after halftime on 8-of-12 shooting. Nowell dished out a game-high 8 assists to go with his 13 points.

For the game, K-State connected on 46 percent (29-of-63), including just 20 percent (4-of-20) from 3-point range. The Wildcats had a season-high 48 points in the paint but posted season-lows in a number of categories, including just 3 free throw attempts while making 2. The team came in averaging 17.3 free throws made per game, which ranked among the top-25 nationally.

Boxscore for Butler vs K-STATE (5-3).

Boxscore for K-STATE (6-1).

Summary statistics for Butler vs K-STATE.

Officials: John Higgins, Clarence Armstrong, Jamie Lusk. Attendance: 7,660 | Start Time: 5:30 p.m. | Game Duration: 1:54. Butler led for 38:47 // K-State led 0:57 // Game was tied for 0:55. Lead Changes: 3 // Times Tied: 1.

Points From Off Turnovers Paint 2nd Chance Fast Break Bench table.

08 WICHITA STATE

Dec. 3, 2022 | Manhattan, Kan. / Bramlage Coliseum

Score summary for Wichita State vs K-STATE.

Senior Markquis Nowell shook off a subpar shooting night to score the game's last 6 points, including a pivotal 3-pointer with 54 seconds, to help lift K-State to a 55-50 win over in-state Wichita State on Dec. 3 before a season-best crowd of 8,957 fans at Bramlage Coliseum.

K-State rebounded from its first loss of the season at Butler on Nov. 30 to earn its fourth straight win over its in-state rival in the first meeting between the schools at Bramlage Coliseum since 2003.

Although he had an off-shooting night, Nowell had a stellar all-around night for the Wildcats, adding a game-high 7 assists, 5 rebounds and 3 steals to his 11 points. He was joined in double figures by fellow senior Keyontae Johnson, who led all scorers with 17 points, and junior Nae'Qwan Tomlin, who kept the team in the game early with 12 of his 14 points coming in the first half.

It marked the second year in a row Nowell proved to be difference in a win against Wichita State. Last season, he scored 5 of his team-high 16 points in a late 7-0 run, including a dagger of a 3-pointer with 1:35 to play, that helped the Wildcats to a 65-59 win over the Shockers at INTRUST Bank Arena in Wichita.

Nowell's heroics helped spark a late rally by K-State, which trailed for more than 30 minutes and appeared to be heading for a loss until senior Desi Sills made perhaps the biggest play of the night with his block of Shammah Scott's breakaway layup with 1:42 to play with the Wildcats trailing 50-49.

Nowell tied the game with a free throw with 1:32 left then forced a steal of senior Craig Porter, Jr., to set up his winning 3-pointer with 54 seconds. After his triple game the Wildcats a 53-50 lead, he forced another bad pass on the next possession before knocking down 2 free throws for the final margin of victory.

K-State had a season-low offense night across the board, scoring a season-low 55 points on 35.8 percent (19-of-53) shooting, including 20 percent (4-of-20) from 3-point range. The Big 12's best free throw shooting team also had an off night from the line, hitting on a season-low 61.9 percent (13-of-21).

It was a tale of two halves for Wichita State, which led by as many as 7 points in the first half on 54.5 percent (12-of-22) shooting before scoring just 18 points in the second half on a mere 25.9 percent (7-of-27) shooting. For the game, the Shockers had just 5 assists on its 19 made field goals with 16 turnovers.

Boxscore for WICHITA STATE (4-4).

Boxscore for K-STATE (7-1).

Summary statistics for Wichita State vs K-STATE.

Officials: Darron George, Marques Pettigrew, Owen Shortt. Attendance: 8,957 | Start Time: 8:01 p.m. | Game Duration: 2:05. WSU led for 30:04 // K-State led 6:53 // Game was tied for 3:03. Lead Changes: 6 // Times Tied: 4.

Points From Off Turnovers Paint 2nd Chance Fast Break Bench table.

09 ABILENE CHRISTIAN

Dec. 6, 2022 | Manhattan, Kan. / Bramlage Coliseum

Score summary for Abilene Christian vs K-STATE.

A 14-4 run to end the first half helped Kansas State dig itself out of a 14-point deficit, as the Wildcats took the lead right before halftime and never looked back in earning an 81-64 win over Abilene Christian on Dec. 6 before 7,136 fans at Bramlage Coliseum.

The Wildcats connected on a season-high 58.5 percent (31-of-53) from the field, including 64 percent (16-of-25) in the second half. They had 23 assists on their 31 made field goals and collected a season-best 52 points in the paint.

Despite playing just 7 players for the majority of the game, four Wildcats scored in double figures led by a career night from junior David N'Guessan, who scored a career-best 23 points on perfect 9-of-9 field goals to go along with 5 rebounds, 2 blocks and an assist. N'Guessan eclipsed his previous career-high with 16 first-half points on perfect 6-of-6 shooting while he added 7 more in the second half to collect his first career 20-point game.

N'Guessan was joined in double figures by senior Markquis Nowell, who posted his second double-double of the season with 15 points and a season-tying 12 assists to go with 6 rebounds and 3 steals in 39 minutes. It was his 10th career double-double, including his fifth such double-double as a Wildcat. His 12 assists tied his previous season-high of 12 vs. Rhode Island on Nov. 21 with both tying for the fourth-most in school history.

Senior Keyontae Johnson and junior Nae'Qwan Tomlin each added 12 points and a combined 15 rebounds.

The other purple Wildcats (5-5) made things difficult for the host, running out to a 14-point lead (28-14) behind an impressive shooting performance, as they made 11 of their first 19 field goal attempts, including 6 of 9 from 3-point range. Behind the performance of N'Guessan, K-State slowly chipped away at the deficit, using a 14-2 run to close to within 30-28 with 4:45 to play before using a 7-1 spurt to end the half to take a 35-34 advantage into the locker room. N'Guessan scored 10 of the Wildcats' 21 points during this stretch.

K-State continued its momentum in the second half, using a 17-7 run out of halftime to build a double-digit lead that it would maintain the rest of the game. ACU got to within 11 points twice in the last 4 minutes, including 73-62 with 2:21 remaining, but could get no closer, as K-State scored 8 of the last 10 points for the 17-point win.

Boxscore for ABILENE CHRISTIAN (5-5).

Summary statistics for Abilene Christian vs K-STATE.

Boxscore for K-STATE (8-1).

Officials: Ray Natili, Bret Smith, Brooks Wells. Attendance: 7,136 | Start Time: 7:01 p.m. | Game Duration: 2:00. ACU led for 16:57 // K-State led 22:22 // Game was tied for 0:41. Lead Changes: 6 // Times Tied: 1.

Points From Off Turnovers Paint 2nd Chance Fast Break Bench table.

13 24/24 WEST VIRGINIA

Dec. 31, 2022 | Manhattan, Kan. / Bramlage Coliseum
24/24 West Virginia 32 34 10 — 76
K-STATE 21 45 16 — 82

► Senior Markquis Nowell scored 21 of his game-high 23 points in the second half and overtime to help K-State rally from a double-digit halftime deficit to hand No. 24/24 West Virginia an 82-76 loss in both teams' Big 12 opener on New Year's Eve before 8,199 fans at Bramlage Coliseum.

► Nowell finished the night 3 steals shy of a triple-double, dishing out a game-high 10 assists to go with a career-tying 7 steals in 43 minutes of action. It was just the sixth 20-point/10-assist game in school history, including the second such game by Nowell after his 29-point, 11-assist effort vs. Nevada on Nov. 22.

► Nowell was joined in double figures by senior Keyontae Johnson, who scored 18 points of 6-of-13 field goals and 6-of-9 free throws, as well as fellow senior Abayomi Iyiola and junior Nae'Qwan Tomlin, who added 14 and 11 points, respectively. Iyiola went 6-of-7 from the field to go with a pair of clutch free throws, along with a team-high 8 rebounds.

► The victory was anything but easy, as the Mountaineers (10-3, 0-1 Big 12) jumped out to a 7-3 lead behind their stellar defense, which held the Wildcats without a field goal for nearly 6 minutes until a layup by Johnson with 14:04 to play before halftime. WVU led by 11 at the half, holding K-State to just 21 points on 29 percent (9-of-31) shooting, including misses on all 8 3-point attempts.

► Nowell sparked the Wildcats to open the second half, scoring the team's first 5 points, as they slowly started to chip away at the double-digit deficit. He tied it at 42-all on a free throw with just over 13 minutes to play before Johnson's layup 13 seconds later gave them their first lead of the contest. Six different Wildcats scored in the 23-10 run out of halftime, including 11 from Nowell.

► Just as the Wildcats had done to start the second half, the Mountaineers made their own comeback, using a 10-4 run to take a 63-62 lead on a layup by senior Tre Mitchell with 1:03 to play. A Johnson jumper and 2 free throws from Iyiola helped K-State take a 66-63 lead with 13 seconds before a wild sequence capped by a 3-pointer from Kedrian Johnson sent the game into overtime.

► The Wildcats grabbed the momentum to start overtime, scoring 11 of the first 15 points to take a 77-70 lead with 1:24 to play. Although the Mountaineers got a 3-pointer from Mitchell on the next possession, Nowell answered with his own 3-point play with 53 seconds for an 80-73 advantage and they were able to salt the game away with 2 more Nowell free throws for the final margin.

WEST VIRGINIA (10-3, 0-1 Big 12)
No. Name PTS FG 3FG FT O D R PF A TO S B MIN
01 MATTHEWS, Jr., Emmitt F 12 5-10 0-4 2-2 0 5 5 2 0 0 1 1 39
03 MITCHELL, Tre F 16 5-12 2-4 4-4 3 10 13 4 2 4 0 0 41
15 BELL, Jr., Jimmy F 8 3-3 0-0 2-8 3 0 3 3 1 3 1 0 18
00 JOHNSON, Kedrian G 9 1-10 1-4 6-8 3 6 9 5 7 3 0 0 37
10 STEVENSON, Kevin G 7 3-10 0-2 1-2 1 1 2 5 1 2 0 0 22
11 WAGUE, Mohamed U 10 3-4 0-0 4-10 8 2 10 2 0 3 1 3 27
05 TOUSSAINT, Joe S 2-5 1-2 0-2 0 1 1 5 1 2 0 0 17
14 WILSON, Seth G 4 2-5 0-2 0-1 1 2 1 0 1 1 0 1 12
02 JOHNSON, Kobe S 5 2-4 0-0 1-2 0 1 1 0 0 2 0 0 13
TEAM 2 2 4 0
TOTALS 76 26-63 4-18 20-38 21 29 50 27 12 20 4 4 225

FG FG% 3FG 3FG% FT FT%
1st Half 12-31 38.7 1-8 12.5 7-16 43.8
2nd Half 11-24 45.8 2-8 25.0 10-16 62.5
OT 3-8 37.5 1-2 50.0 3-6 50.0
GAME 26-63 41.3 4-18 22.2 20-38 52.6
Deadball Rebounds: 11, 1
Biggest Run: 11 (15:21 1H)
Largest Lead: 14 (12:21 1H)
Technical Fouls: Stevenson

K-STATE (12-1, 1-0 Big 12)
No. Name PTS FG 3FG FT O D R PF A TO S B MIN
11 JOHNSON, Keyontae F 18 6-13 0-3 6-9 3 3 6 4 2 1 0 0 34
35 TOMLIN, Nae'Qwan F 11 4-11 0-1 3-8 2 1 3 4 1 0 4 0 36
23 IYIOLA, Abayomi C 14 6-7 0-0 2-2 3 5 8 5 0 1 0 1 22
01 NOWELL, Markquis G 23 6-14 1-5 10-13 1 2 3 1 10 3 7 0 43
05 CARTER, Cam G 0 0-8 0-2 0-0 1 3 4 3 2 1 1 0 22
13 SILLS, Desi J 9 4-9 1-3 0-0 1 3 4 3 2 2 1 0 33
25 MASSOUD, Ismael S 5 2-5 1-2 0-0 1 1 2 5 1 1 0 0 20
04 GREENE, Tykel 2 1-2 0-0 0-2 1 4 5 1 1 0 0 0 14
TEAM 1 0 1 2
TOTALS 82 29-69 3-16 21-34 14 22 26 19 11 13 1 1 225

FG FG% 3FG 3FG% FT FT%
1st Half 9-31 29.0 0-8 0.0 3-7 42.9
2nd Half 16-33 48.5 3-8 37.5 10-18 55.6
OT 4-5 80.0 0-0 0.0 8-9 88.9
GAME 29-69 42.0 3-16 18.8 21-34 61.8
Deadball Rebounds: 9, 1
Biggest Run: 8 (4:46 1H)
Largest Lead: 8 (10:21 2H)
Technical Fouls: None

Officials: Kipp Kissinger, Jeb Hartness, Marques Pettigrew
Attendance: 8,199 | Start Time: 6:01 p.m. | Game Duration: 2:51
WVU led for 25:49 // K-State led for 16:18 // Game was tied for 2:53
Lead Changes: 3 // Times Tied: 4

Points From Off Turnovers Paint 2nd Chance Fast Break Bench
WVU 18 40 24 9 5 24
K-State 22 42 15 12 16

14 AT 6/6 TEXAS

Jan. 3, 2023 | Austin, Texas / Moody Center
6/6 Texas 40 63 — 103
K-STATE 58 58 — 116

► All 5 starters scored in double figures, including a career-best 36 points from senior Markquis Nowell, as K-State broke the school record for points in a 116-103 victory at No. 6/6 Texas on Jan. 3 to hand the Longhorns their first loss in the brand-new Moody Center before a sold-out crowd of 10,763 fans.

► The record point total not only broke the school record, but it also tied the Big 12 record for points scored in a league game, as Baylor scored 116 in a win at Texas A&M on Jan. 23, 2008. It also set the Big 12 record for most combined points.

► The 116 points eclipsed the previous mark of 115, which first came against Delaware State on Dec. 7, 1991, then again vs. Fresno State in the NIT on March 24, 1994. It was also the most-ever in a road game, surpassing the 108 at Iowa State on Jan. 29, 1975, while it was most in a conference game, topping the 114 scored against Nebraska at home on Jan. 10, 1987, and the most in a Big 12 game, surpassing the 111 vs. Missouri at home on Jan. 3, 1998.

► According to ESPN Stats & Info, K-State's 116 points marked the most by an unranked team in a win over a top-10 opponent since Missouri scored 119 against Iowa State in 1988 and most-ever in a road game.

► Nowell led a tremendous all-around effort by the Wildcats, who connected on 36 percent (36-of-59) from the field, including 56.5 percent (13-of-23) from 3-point range, and set a school-record by hitting on 93.9 percent (31-of-33) of their attempts from the free throw line. It marked the first time the team has shot better than 60 percent against a Big 12 opponent since 2018, while the 13 treys tied for the sixth-most made in a conference game.

► Nowell nearly became the first player in school history with a 30-point, 10-assist game, as he dished out a game-high 9 assists to go with 3 steals in 38 minutes. His 36 points came on 9-of-14 field goals, including 6-of-9 from 3-point range, and a perfect 12-of-12 effort from the free throw line. It was the seventh-most points by a Wildcat in a Big 12 game and the most since Barry Brown, Jr., scored 38 points vs. Oklahoma State on Jan. 10, 2018.

► Nowell was joined in double figures by senior Keyontae Johnson, who tied his career-high with 28 points to go with a near double-double himself with a game-high 9 rebounds and 5 assists, along with a career-best 17 points from sophomore Cam Carter, as well as 11 and 10 points, respectively from junior Nae'Qwan Tomlin and senior Abayomi Iyiola.

TEXAS (12-2, 1-1 Big 12)
No. Name PTS FG 3FG FT O D R PF A TO S B MIN
00 ALLEN, Timmy F 10 3-7 0-0 4-5 0 1 1 4 3 1 1 0 25
01 DISU, Dylan F 2 1-2 0-0 0-0 0 2 2 2 2 1 0 1 10
22 MITCHELL, Dillon F 8 4-8 0-0 0-2 2 2 3 1 0 0 0 23
04 HUNTER, Tyrese G 29 8-16 5-9 8-8 0 1 1 11 11 2 3 3 0 35
05 CARB, Marcus G 27 10-17 4-10 3-3 6 6 6 4 6 3 0 0 36
10 RICE, Sir'Jabari B 16 6-10 1-3 3-3 1 5 6 1 2 1 2 1 30
32 BISHOP, Christian S 1-2 0-1 3-4 0 1 1 0 0 0 0 1 7
30 CUNNINGHAM, Brock C 1-4 1-3 0-0 3 2 5 3 2 1 0 0 24
02 MORRIS, Arterio 3 1-2 0-1 1-1 0 0 5 1 0 0 0 0 10
14 ANAMEKWE, Alex 0 0-0 0-0 0-0 0 0 0 0 0 0 0 0 0+
TEAM 1 1 2 2
TOTALS 103 35-68 11-27 22-26 7 19 26 26 18 9 6 3 200

FG FG% 3FG 3FG% FT FT%
1st Half 13-35 37.1 5-15 33.3 9-13 69.2
2nd Half 22-33 66.7 6-12 50.0 13-13 100.0
GAME 35-68 51.5 11-27 40.7 22-26 84.6
Deadball Rebounds: 1, 0
Biggest Run: 10 (11:06 2H)
Largest Lead: 0
Technical Fouls: None

K-STATE (13-1, 2-0 Big 12)
No. Name PTS FG 3FG FT O D R PF A TO S B MIN
11 JOHNSON, Keyontae F 28 10-16 1-4 7-7 0 9 9 2 5 3 1 0 38
35 TOMLIN, Nae'Qwan F 11 4-7 1-2 2-3 1 1 2 4 2 0 1 0 20
23 IYIOLA, Abayomi C 10 4-5 0-0 2-2 2 2 4 3 1 2 0 0 14
01 NOWELL, Markquis G 36 9-15 6-10 12-12 0 3 3 2 9 1 3 0 39
05 CARTER, Cam G 17 6-9 3-3 2-3 2 6 8 1 2 3 0 0 38
25 MASSOUD, Ismael 4 0-4 0-2 4-4 1 3 4 2 2 1 0 0 21
13 SILLS, Desi 8 2-3 2-3 2-2 0 1 1 3 2 1 0 0 27
04 GREENE, Tykel 2 1-1 0-0 0-0 0 2 0 0 2 0 0 0 5
TEAM 2 2 2 1
TOTALS 116 36-60 13-24 31-33 6 27 33 19 23 12 5 0 200

FG FG% 3FG 3FG% FT FT%
1st Half 21-34 61.8 8-14 57.1 8-8 100.0
2nd Half 15-26 57.7 5-10 50.0 23-25 92.0
GAME 36-60 60.0 13-24 54.2 31-33 93.9
Deadball Rebounds: 1, 0
Biggest Run: 9 (16:45 1H)
Largest Lead: 20 (19:49 2H)
Technical Fouls: Tomlin (14:01 2H)

Officials: Doug Simmons, Keith Kimble, Michael Greenstein
Attendance: 10,763 | Start Time: 8:01 p.m. | Game Duration: 2:39
Texas led for 0:00 // K-State led for 39:12 // Game was tied for 0:48
Lead Changes: 0 // Times Tied: 1

Points From Off Turnovers Paint 2nd Chance Fast Break Bench
Texas 9 9 34 8 19 27
K-State 14 42 9 13 14

15 AT 19/16 BAYLOR

Jan. 7, 2023 | Waco, Texas / Ferrell Center
19/16 Baylor 47 39 9 — 95
K-STATE 47 39 11 — 97

► On a night when Markquis Nowell and Keyontae Johnson combined for 56 points, it was reserve Ish Massoud who proved to be the difference, as his 3-pointer with 32 seconds in overtime lifted K-State to a thrilling 97-95 win over No. 19/17 Baylor on Jan. 7 before 9,211 fans at Ferrell Center.

► Baylor's Adam Flagler turned the ball over with 5.3 seconds left and Nowell was fouled immediately, making the first free throw before missing the second – snapping a streak of 29 straight makes – to allow the Bears' one more chance to either win it or force a second overtime, but junior Caleb Lohner's 3-pointer was off the mark, setting off a wild celebration on the Wildcat bench.

► K-State, which is off to its best start to a season in more than 60 years (1958-59), collected its school-record third consecutive Top 25 victory, including its second in a row over Top 20 on the road. Although the Wildcats have won as many as 4 straight games over Top 25 opponents, including as recently as the 2018-19 season, no team had ever done it in 3 straight games.

► A game after combining for 64 points in the win over No. 6/6 Texas in Austin, the tandem of Nowell (32 points) and Johnson (24 points) collectively scored their 56 points on 19-of-35 field goals, including 6-of-11 from 3-point range.

► Nowell starred yet again, posting the first 30-point/10-assist game in school history, dishing out a career-best 14 assists to go with his 32 points. Johnson, who has now scored in double figures in all 15 games, had a near double-double with 24 points and a game-high 9 boards in a career-best 43 minutes. Massoud joined the tandem in double figures with a season-high 13 points on 3-of-4 field goals (all from 3) and a perfect 4-of-4 effort from the line.

► After scoring a career-best 36 points against the Longhorns, Nowell became the first Wildcat with consecutive 30-point games since Michael Beasley did it in 4 consecutive games from Feb. 23-March 4, 2008. Nowell's 14 dimes tied the school record for assists in a conference game, while they tied for the second-most in school history and were the most by any Wildcat in the last 40 years.

► Nowell's 30-point/10-assist game is just the second in Division I in the last 10 seasons, joining Oklahoma's Trae Young who did it against TCU in 2017.

► The Wildcats posted a 50/40/80 line as a team, connecting on 53.1 percent (34-of-64) from the field, including 44 percent (11-of-25) from 3-point range, while hitting on 85.7 percent (18-of-21) from the free throw line.

BAYLOR (10-5, 0-3 Big 12)
No. Name PTS FG 3FG FT O D R PF A TO S B MIN
00 THAMBA, Flo F 14 4-6 0-0 6-8 4 3 7 2 2 3 1 0 33
11 BRIDGES, Jalen F 11 4-7 2-5 1-2 4 3 7 4 0 1 0 2 32
01 GEORGE, Keyonte G 22 5-14 0-5 2-3 5 4 2 3 5 3 3 0 32
04 CRYER, L.J. G 4 1-5 0-3 1-3 0 1 1 1 3 1 1 0 31
10 FLAGLER, Adam G 23 8-15 3-6 4-5 0 1 1 4 7 2 1 1 33
03 BONNER, Dale D 2 0-4 0-1 2-2 0 1 1 2 6 1 0 1 19
15 OJANWANGA, Josh G 6 3-5 0-0 1-0 1 2 3 1 0 0 0 0 12
13 LOVE, Langston 10 3-5 2-2 2-2 0 1 1 1 0 0 0 0 20
33 LOHNER, Caleb 3 1-4 1-3 0-0 2 4 6 1 1 1 0 0 0 13
TEAM 2 2 4 0
TOTALS 95 29-65 8-25 29-38 15 21 36 21 21 12 7 3 225

FG FG% 3FG 3FG% FT FT%
1st Half 15-30 50.0 5-12 41.7 12-15 80.0
2nd Half 12-28 42.9 3-9 33.3 12-17 70.6
OT 2-7 28.6 0-4 0.0 5-6 83.3
GAME 29-65 44.6 8-25 32.0 29-38 76.3
Deadball Rebounds: 7, 1
Biggest Run: 9 (2:50 1H)
Largest Lead: 6 (2:50 1H)
Technical Fouls: TEAM (14:35 2H)

K-STATE (14-1, 3-0 Big 12)
No. Name PTS FG 3FG FT O D R PF A TO S B MIN
11 JOHNSON, Keyontae F 24 11-17 2-4 0-0 1 8 9 2 2 3 1 1 42
35 TOMLIN, Nae'Qwan F 9 4-9 1-3 0-0 2 6 8 5 2 1 1 3 32
23 IYIOLA, Abayomi C 7 3-4 0-0 1-2 3 3 6 4 2 1 1 1 25
01 NOWELL, Markquis G 32 8-16 4-7 12-13 0 1 1 4 14 4 0 0 43
05 CARTER, Cam G 7 3-8 1-5 0-0 1 1 4 2 2 0 0 0 31
13 SILLS, Desi 3 1-4 0-2 1-2 1 3 4 2 2 0 0 0 28
25 MASSOUD, Ismael 13 3-4 0-4 1-4 0 0 0 1 0 1 0 0 16
04 GREENE, Tykel 2 1-2 0-0 0-0 0 0 3 0 0 1 1 1 7
TEAM 2 2 2 0
TOTALS 97 34-64 11-25 18-21 9 22 31 25 24 12 4 6 225

FG FG% 3FG 3FG% FT FT%
1st Half 18-30 60.0 6-12 50.0 5-6 83.3
2nd Half 14-29 48.3 4-10 40.0 7-8 87.5
OT 2-5 40.0 1-3 33.3 6-7 85.7
GAME 34-64 53.1 11-25 44.0 18-21 85.7
Deadball Rebounds: 2, 1
Biggest Run: 9 (19:21 2H)
Largest Lead: 8 (13:21 2H)
Technical Fouls: Nowell (17:12 2H)

Officials: John Higgins, Artinno Petty, Darron George
Attendance: 9,211 | Start Time: 5:01 p.m. | Game Duration: 2:42
Baylor led for 12:19 // K-State led for 28:36 // Game was tied for 4:05
Lead Changes: 20 // Times Tied: 8

Points From Off Turnovers Paint 2nd Chance Fast Break Bench
Baylor 16 38 16 16 16 21
K-State 10 32 9 15 18

19 TEXAS TECH

Jan. 21, 2023 | Manhattan, Kan. / Bramlage Coliseum

Scoreboard showing Texas Tech 33, K-STATE 28 and 25, 40 respectively.

No. 13/15 Kansas State used a 14-2 run late in the second half to break a 50-all tie and pull away from Texas Tech, 68-58, on Jan. 21 before a sold-out crowd of 11,000 at Bramlage Coliseum.

Senior Markquis Nowell led all scorers with a game-high 23 points to go with a season-high 8 rebounds, 5 assists and 2 steals, as K-State continued its strong start to the season. The Wildcats are off to their best start in more than 60 years, while they moved to 6-1 in Big 12 play for the first time since 2007-08.

With the score knotted at 50-all, K-State took control of the game with its late 14-2 run. Senior Abayomi Iyiola started a run of 10 straight points with a free throw just after the third media timeout with 7:27 to play, which was followed by a 3-pointer from senior Keyontae Johnson, layups by senior Desi Sills and junior Ismael Massoud and a pair of free throws from Johnson that gave the Wildcats a 60-50 lead with just under 3 to play.

Although Texas Tech broke the 10-0 run with a bucket from senior Fardaws Aimaq with under 2 minutes remaining, the Red Raiders could get no closer than the rest of the way, as Nowell sealed it with 6 consecutive free throws.

Nowell was joined in double figures by Johnson, who pulled down his third double-double of the season with 15 points and a game-high 11 rebounds, and Massoud, who added 12 points on 5-of-6 field goals, including 2-of-3 from 3-point range. Iyiola added 7 points, 5 rebounds and 2 assists.

The Red Raiders (10-9, 0-7 Big 12), who entered the game 30th nationally in field goal percentage at 48.1 percent shooting, were held to a season-low 32.4 percent (23-of-71) shooting from the field, including 24.1 percent (7-of-29) from 3-point range, while they made just 5 of 12 free throw attempts.

Texas Tech led 33-28 at the half on the strength of a 14-2 run, which was highlighted by a 3-pointer by Isaacs at the buzzer. The Raiders extended their lead to 45-37 with just over 13 minutes to play on a 10-2 run, but the Wildcats were able to answer with an 11-0 run to regain the lead at 48-45 near the midway point of the half before the game was tied up at 50 with 8:46 to play.

After shooting just 34.6 percent from the field in the first half, K-State hit on 52.4 percent (11-of-21) after halftime. For the game, the Wildcats shot 42.6 percent (20-of-47) from the field, including 32 percent (8-of-25) from 3-point range, while making 74.1 percent (20-of-27) from the free throw line.

Box score for Texas Tech (10-9, 0-7 Big 12) listing player stats for GBANOR, Kevin, AIMAQ, FARDAWS, ISAACS, Pop, TYSON, Jaylon, HARMON, De'Von, BATCHO, Daniel, WASHINGTON, Lamar, WALTON, Kerwin, ALLEN, KJ, and TEAM.

Summary statistics for Texas Tech game: FG 58.4%, 3FG 23.7%, FT 72.9%, Deadball Rebounds: 5, 1; Biggest Run: 8 (13:20 2H); Largest Lead: 9 (11:47 1H); Technical Fouls: Batcho

Box score for K-STATE (17-2, 6-1 Big 12) listing player stats for JOHNSON, Keyontae, TOMLIN, Nae'Qwan, IYIOLA, Abayomi, NOWELL, Markquis, CARTER, Cam, MASSOUD, Ismael, SILLS, Desi, NGUESSAN, David, GREENE, Tykei, and TEAM.

Summary statistics for K-STATE game: FG 52.4%, 3FG 17.2%, FT 74.1%, Deadball Rebounds: 5, 0; Biggest Run: 12 (10:04 2H); Largest Lead: 12 (11:03 2H); Technical Fouls: None

Officials: Kipp Kissinger, Bret Smith, Chance Moore. Attendance: 11,000 | Start Time: 1:05 p.m. | Game Duration: 2:17. Tech led for 12:07 // K-State led 21:53 // Game was tied for 6:00. Lead Changes: 4 // Times Tied: 5

Points From Off Turnovers, Paint, 2nd Chance, Fast Break, Bench for Tech and K-State.

20 AT 12/13 IOWA STATE

Jan. 24, 2023 | Ames, Iowa / Hilton Coliseum

Scoreboard showing 12/13 Iowa State 31, 5/5 K-STATE 33 and 49, 43 respectively.

In a game befitting the first top-15 matchup in the 246-game history between the schools, No. 12/13 Iowa State made the right plays at the right moments to hold off a late rally by No. 5/5 Kansas State for 80-76 win on Jan. 24 before a sold-out crowd of 14,267 fans at Hilton Coliseum.

Down 59-49 with 8:12 to play, K-State made a late charge behind the play of senior Markquis Nowell, who scored 5 points in a 10-1 run that closed the deficit to 60-59 at the 5:43 mark. However, senior Caleb Grill made his only shot—a 3-pointer—on the next possession after a big offensive rebound from freshman Tamin Lipsey that gave ISU a 63-59 lead and more breathing room.

Five times down the stretch, the Wildcats closed to within one possession but each time the Cyclones seemed to answer any big shot with one of their own to remain perfect (11-0) at home. Nowell, who continued his stellar play with a game-tying 23 points and a game-high 9 assists, missed a layup with 14 seconds left that would've pulled K-State to within 76-75. Lipsey grabbed the defensive rebound and Grill sink a pair of free throws for a 78-73 lead.

Nowell gave the Wildcats' one last chance at 78-76 with 3 seconds left after he made all 3 free throws after being fouled on a 3-pointer, but senior Jaren Holmes was able to knock down both free throws for the final margin.

Nowell continued his stellar play with another near double-double, scoring a game-tying 23 points to go with a game-high 9 assists in 38 minutes. He has now scored 20 or more points 7 times this season, including on 6 occasions in Big 12 play. He was one of four Wildcats in double figures, as senior Keyontae Johnson grabbed his fourth double-double, including his second straight, with 15 points and 10 rebounds, while sophomore Cam Carter and junior Ismael Massoud finished with 15 and 13 points, respectively.

Both teams shot better than 50 percent from the field in the game, including an opponent-high 57.1 percent (28-of-49) by Iowa State, which finished with advantages in points off turnovers (25-13), points in the paint (34-28) and second-chance points (17-7). K-State was able to hit on 52.1 percent (25-of-48) of its field goals, including a season-best 56.3 percent (9-of-16) from 3-point range. The 76 points were the most allowed this season by the Cyclones.

The loss spoiled the Wildcats' debut as a Top 5 team, which is the highest in more than a decade since also ranking No. 5 on Dec. 6, 2010.

Box score for Iowa State (15-4, 6-2 Big 12) listing player stats for OSUNMIYI, Osum, GRILL, Caleb, LIPSEY, Tamin, HOLMES, Jaren, KALSCHUER, Gabe, KING, Tre, JONES, Robert, WATSON, Demarion, WARD, Hason, and TEAM.

Summary statistics for Iowa State game: FG 80.0%, 3FG 28.4%, FT 51.6%, Deadball Rebounds: 4, 1; Biggest Run: 9 (10:00 1H); Largest Lead: 10 (11:37 2H); Technical Fouls: None

Box score for K-STATE (17-2, 6-2 Big 12) listing player stats for JOHNSON, Keyontae, TOMLIN, Nae'Qwan, IYIOLA, Abayomi, NOWELL, Markquis, CARTER, Cam, MASSOUD, Ismael, SILLS, Desi, GREENE, Tykei, and TEAM.

Summary statistics for K-STATE game: FG 52.1%, 3FG 9.1%, FT 75.3%, Deadball Rebounds: 5, 0; Biggest Run: 7 (5:43 2H); Largest Lead: 4 (14:44 1H); Technical Fouls: None

Officials: Keith Kimble, James Breeding, Kelly Self. Attendance: 14,267 | Start Time: 8:05 p.m. | Game Duration: 2:19. ISU led for 26:09 // K-State led 9:52 // Game was tied for 3:59. Lead Changes: 13 // Times Tied: 7

Points From Off Turnovers, Paint, 2nd Chance, Fast Break, Bench for ISU and K-State.

21 FLORIDA

Jan. 28, 2023 | Manhattan, Kan. / Bramlage Coliseum

Scoreboard showing Florida 16, 5/5 K-STATE 37 and 34, 27 respectively.

No. 5/5 K-State turned up the defensive pressure, holding Florida to a season-low 50 points on 31 percent shooting, as the Wildcats snapped a 4-game losing streak in the SEC/Big 12 Challenge with a 64-50 win over the Gators on Jan. 28 before a sold-out crowd of 11,000 at Bramlage Coliseum.

K-State (18-3) continued its best start to a season in nearly 50 years, as the Wildcats earned their first win in the Challenge series since a 56-51 win over Georgia at home on Jan. 27, 2018. The team also finished its non-conference season at 12-1, which is the best mark since going 13-1 in 2009-10.

After allowing 80 points on 57 percent shooting in the loss to No. 12/12 Iowa State on Tuesday, K-State set the tone for the game in the first half, playing its best defensive half of the season, as the Wildcats allowed just 16 points to the Gators (12-9) on just 20.7 percent (6-of-29) shooting.

K-State, which never trailed in the contest, took advantage of its top-notch defensive effort to build as much as a 21-point advantage in the first half, as the Wildcats ended the half with an 11-0 run. Although Florida opened the second half with a 10-0 run that cut the deficit to 37-26, the lead never dipped below double figures, as K-State put the game away with an 11-1 run that pushed its lead to a game-high 23 points with 5 minutes remaining.

The 50 points tied for an opponent-low, also done in wins over Wichita State and UIW, while it was the lowest field goal percentage by opponent this season.

It was a special night for senior Keyontae Johnson, who recorded his third consecutive double-double, against his former team. He played his first 3 years for the Gators before a medical emergency on Dec. 12, 2020, sidelined him for much of his junior (2020-21) and all of his senior season (2021-22).

Johnson finished with a game-tying 13 points and game-best 11 rebounds for his 18th career double-double and his fifth of the season. He was among 3 Wildcats in double figures, along with senior Markquis Nowell (13 points) and junior Nae'Qwan Tomlin (11 points). In all, five players had at least 9 points.

Nowell flirted with the school's first triple-double, as he collected 13 points, a career-tying 9 rebounds and a game-high 8 assists in 33 minutes. Tomlin added 11 points and 6 rebounds. Sophomore Cam Carter had all-around solid night with 9 points, 5 rebounds, 4 assists and 2 steals in nearly 30 minutes.

Box score for Florida (12-9) listing player stats for CASTLETON, Colin, JONES, Myreon, RICHARD, Will, LOFTON, Kyle, KUGEL, Riley, FUDGE, Alex, REEVES, Kwadwo, BONHAM, Trey, JITOBOKH, Jason, and TEAM.

Summary statistics for Florida game: FG 50.0%, 3FG 18.5%, FT 42.2%, Deadball Rebounds: 2, 0; Biggest Run: 10 (20:00 2H); Largest Lead: None; Technical Fouls: None

Box score for K-STATE (18-3) listing player stats for NGUESSAN, David, JOHNSON, Keyontae, TOMLIN, Nae'Qwan, NOWELL, Markquis, CARTER, Cam, MASSOUD, Ismael, SILLS, Desi, IYIOLA, Abayomi, GREENE, Tykei, AWBREY, Nate, and TEAM.

Summary statistics for K-STATE game: FG 64.0%, 3FG 23.6%, FT 41.7%, Deadball Rebounds: 4, 0; Biggest Run: 11 (0:03 1H); Largest Lead: 23 (5:04 2H); Technical Fouls: None

Officials: Ray Natill, Jeb Hartness, Amy Bonner. Attendance: 11,000 | Start Time: 5:05 p.m. | Game Duration: 2:01. Florida led for 0:00 // K-State led 39:03 // Game was tied for 0:57. Lead Changes: 0 // Times Tied: 0

Points From Off Turnovers, Paint, 2nd Chance, Fast Break, Bench for Florida and K-State.

22 AT 8/8 KANSAS

Jan. 31, 2023 | Lawrence, Kan. / Allen Fieldhouse

Scoreboard for 8/8 Kansas vs 7/6 K-STATE with final scores 49-37 and 41-37.

No. 7/6 K-State could not overcome a poor shooting night, as the Wildcats shot a season-low 33.9 percent from the field in falling 90-78 to No. 8/8 Kansas in the 299th edition of the Dillons Sunflower Showdown on Jan. 31 before a sold-out crowd of 16,300 at Allen Fieldhouse.

In just the 10th meeting as Top 10 opponents, including the first time since 2010, the Jayhawks took control of the game with a 13-3 run over a pivotal stretch late in the first half to take a 49-37 lead into the half. The Wildcats got to within striking distance at 54-48 but just under 16 to play and within single digits at 83-74 with 2:28 left but could get no closer in falling for the 17th consecutive time at Allen Fieldhouse.

The tandem of seniors Keyontae Johnson and Markquis Nowell were impressive despite the loss, combining for 45 points, while Johnson collected his team-leading sixth double-double, including his fourth in a row, with 22 points and 12 rebounds. Nowell earned his team-best eighth 20-point game of the season with a team-best 23 points.

Juniors Nae'Qwan Tomlin and David N'Guessan also registered double figures with 11 and 10 points, respectively. Tomlin had a near double-double for the second consecutive game against the Jayhawks, grabbing 8 rebounds. N'Guessan performed well in his first Big 12 start, scoring his 10 points to go with 6 rebounds in more than 30 minutes. He had missed the first 6 Big 12 games due to injury and only played 4 minutes off the bench vs. Texas Tech.

Kansas (18-4, 6-3 Big 12) got a stellar effort from All-American candidate Jalen Wilson, who had a near double-double with 20 points and 8 rebounds. However, it was two players - junior Dejuan Harris, Jr., and senior Kevin McCullar, Jr. - who had poor games in the previous loss to K-State on Jan. 17 who helped the Jayhawks even the season series. The duo combined for 34 points, including a career-tying 18 from Harris on 7-of-12 shooting while McCullar added a double-double with 16 points and a game-high 13 rebounds.

Neither team shot the ball well, as Kansas hit on 40.3 percent (27-of-67) from the field, including 40.7 percent (11-of-27) from 3-point range, compared to the 33.9 percent (20-of-59) from K-State, including 33.3 percent (7-of-21) from long range. However, each team took advantage of the 47 personal fouls in the game, combining 56 points, as the Wildcats shot 86.1 percent (31-of-36) from the free throw line, while the Jayhawks made 71.4 percent (25-of-35) from the stripe.

KANSAS (18-4, 6-3 Big 12)

Statistical table for Kansas including PTS, FG, 3FG, FT, D, R, PF, A, TO, S, B, MIN for all players and team totals.

Summary table for Kansas game including 1st Half, 2nd Half, and GAME stats for FG, FG%, 3FG, 3FG%, FT, FT%, and Deadball Rebounds.

K-STATE (18-4, 6-3 Big 12)

Statistical table for K-State including PTS, FG, 3FG, FT, D, R, PF, A, TO, S, B, MIN for all players and team totals.

Summary table for K-State game including 1st Half, 2nd Half, and GAME stats for FG, FG%, 3FG, 3FG%, FT, FT%, and Deadball Rebounds.

Officials: John Higgins, Kipp Kissinger, Marques Pettigrew
Attendance: 16,300 | Start Time: 7:02 p.m. | Game Duration: 2:09
Kansas led for 36:32 // K-State led 1:02 // Game was tied for 2:26
Lead Changes: 2 // Times Tied: 2

Points From Off Turnovers, Paint, 2nd Chance, Fast Break, Bench for Kansas and K-State.

23 10/9 TEXAS

Feb. 4, 2023 | Manhattan, Kan. / Bramlage Coliseum

Scoreboard for 10/9 Texas vs 7/6 K-STATE with final scores 25-36 and 44-30.

No. 10/9 Texas rallied from a 14-point deficit with an impressive second-half effort, as the Longhorns handed No. 7/6 K-State its first home loss with a 69-66 win on Feb. 4 before a sold-out crowd of 11,000 at Bramlage Coliseum.

K-State had one last chance to send the game to overtime with 5 seconds left, but junior Ishmael Massoud's 3-pointer was off the mark at the buzzer, as Texas (19-4, 8-2) extended its lead in the Big 12 standings.

Senior Keyontae Johnson led three Wildcats in double figures with a game-high 16 points on 6-of-10 field goals, including 2-of-3 from 3-point range, in 24 minutes. Senior Desi Sills chipped in 11 points, 5 rebounds and 3 assists, while senior Markquis Nowell added 10 points, 6 rebounds and 3 assists.

Down by 14 points in the first half and 11 at halftime after shooting just 30.4 percent (7-of-23) from the field, including 11.1 percent (1-of-9) from 3-point range, the Longhorns came out on fire to start the second half, using a 14-4 run to close the deficit to 40-39 just after the first media timeout.

K-State stayed ahead for the next few minutes before a layup by Christian Bishop and a 3-pointer from Sir Jabari Parker gave Texas the lead for the first time at 51-48 with just over 10 minutes left. Twice, they built the lead to 6 points before K-State rallied to tie the game at 64-64 on a 12-6 spurt that included production from four players, including 4 points from Sills.

The teams traded the lead over the next few minutes, including a floater by Nowell for a 66-65 lead with just over a minute to play before a driving layup by Bishop and two free throws by Parker provided the final margin.

After shooting 30.4 percent in the first half, Texas responded by connecting on 57.1 percent (16-of-28) in the second half, including 42.9 percent (3-of-7) from 3-point range. The Longhorns finished at 45.1 percent (23-of-51) from the field, including 25 percent (4-of-16) from long range. They were stellar from the free throw line, knocking down 79.2 percent (19-of-24).

For the game, K-State hit on 44 percent (22-of-50) from the field, including 31.6 percent (6-of-19) from 3-point range, and made 80 percent (16-of-20) from the line. The Wildcats connected on 46.2 percent (12-of-26) in first half.

The game included 36 combined turnovers with each team scoring 19 points off those miscues, while the teams had 40 combined personal fouls.

TEXAS (19-4, 8-2 Big 12)

Statistical table for Texas including PTS, FG, 3FG, FT, D, R, PF, A, TO, S, B, MIN for all players and team totals.

Summary table for Texas game including 1st Half, 2nd Half, and GAME stats for FG, FG%, 3FG, 3FG%, FT, FT%, and Deadball Rebounds.

K-STATE (18-4, 6-4 Big 12)

Statistical table for K-State including PTS, FG, 3FG, FT, D, R, PF, A, TO, S, B, MIN for all players and team totals.

Summary table for K-State game including 1st Half, 2nd Half, and GAME stats for FG, FG%, 3FG, 3FG%, FT, FT%, and Deadball Rebounds.

Officials: Gary Maxwell, Bret Smith, Chance Moore
Attendance: 11,000 | Start Time: 3:05 p.m. | Game Duration: 2:16
Texas led for 12:45 // K-State led 24:55 // Game was tied for 2:20
Lead Changes: 8 // Times Tied: 4

Points From Off Turnovers, Paint, 2nd Chance, Fast Break, Bench for Texas and K-State.

24 17/19 TCU

Feb. 7, 2023 | Manhattan, Kan. / Bramlage Coliseum

Scoreboard for 17/19 TCU vs 12/11 K-STATE with final scores 30-36 and 31-46.

Five Wildcats scored in double figures, including a game-high 18 points from senior Markquis Nowell, as No. 12/11 K-State snapped a 2-game losing streak with a near wire-to-wire 82-61 victory over No. 19/17 TCU on Feb. 7 before a crowd of 8,667 at Bramlage Coliseum.

Nowell also dish out a game-high 7 assists, giving him 187 for the season, which broke the single-season school record of 186 set by Steve Henson in 1987-88. In addition, his 18 points helped him eclipse 1,700 in his college career.

The Wildcats had five or more players score in double figures for the fourth time this season and the second time in Big 12 play and the first since Texas on Jan. 3. Nowell was joined in double figures by seniors Keyontae Johnson and Desi Sills, who each scored 14 points, while senior reserve Tykei Greene nearly registered a double-double with season-highs in both points (13) and rebounds (9) to go with 10 points from junior David N'Guessan.

Leading 36-30 at the half, K-State took control with an impressive second-half performance, as the Wildcats scored 46 points after halftime on 61.5 percent (16-of-26) shooting with 26 coming in the paint. Despite the offensive output, the game was still in the balance with under 5 minutes to play after TCU cut the deficit to 65-59 after a 6-0 run to force a timeout by head coach Jerome Tang.

The timeout seemed to ignite K-State, as 2 free throws from sophomore Cam Carter started a streak of 15 consecutive points, as the Wildcats ended the game on a 17-2 run to snap a 3-game losing streak to the Horned Frogs at home and a 3-game skid in Big 12 play. Five players contributed to the run, including 5 points from Johnson, 4 from Greene and Nowell and 2 from Carter and Sills.

The Wildcats frustrated the Horned Frogs into 19 turnovers, including 13 in the first half, converting those into 15 points, while holding the nation's top-ranked fast-break team (20.7 ppg.) to just 10. After giving 20 second-chance points on 14 offensive rebounds in the first meeting on Jan. 14, they allowed just 3 second-chance points on 6 offensive rebounds in the rematch.

For the game, K-State hit on 45.9 percent (28-of-61) from the field, including 36.8 percent (7-of-19) from 3-point range, while hitting on 82.6 percent (19-of-23) from the free throw line. The Wildcats had 19 assists on their 28 made field goals with 5 players dishing out at least 2 assists. It was the ninth game of 80 or more points this season, which is the most since posting 11 in 2017-18.

TCU (17-7, 6-5 Big 12)

Statistical table for TCU including PTS, FG, 3FG, FT, D, R, PF, A, TO, S, B, MIN for all players and team totals.

Summary table for TCU game including 1st Half, 2nd Half, and GAME stats for FG, FG%, 3FG, 3FG%, FT, FT%, and Deadball Rebounds.

K-STATE (19-5, 7-4 Big 12)

Statistical table for K-State including PTS, FG, 3FG, FT, D, R, PF, A, TO, S, B, MIN for all players and team totals.

Summary table for K-State game including 1st Half, 2nd Half, and GAME stats for FG, FG%, 3FG, 3FG%, FT, FT%, and Deadball Rebounds.

Officials: Doug Simmons, Antonio Petty, Michael Greenstein
Attendance: 8,667 | Start Time: 8:05 p.m. | Game Duration: 2:05
TCU led for 2:21 // K-State led 37:23 // Game was tied for 0:16
Lead Changes: 4 // Times Tied: 0

Points From Off Turnovers, Paint, 2nd Chance, Fast Break, Bench for TCU and K-State.

Final 2022-23 Big 12 Conference Standings

	Conference					Overall							Versus Top 25	
	W	L	Pct.	Home	Away	W	L	Pct.	Home	Away	Neutral	Streak	Top 10	Top 25
Kansas^\$	13	5	.722	8-1	5-4	28	8	.778	15-1	7-4	6-3	L1	5-2	7-7
Texas#\$	12	6	.667	8-1	4-5	29	9	.763	17-1	4-6	8-2	L1	5-3	10-7
KANSAS STATE\$	11	7	.611	8-1	3-6	26	10	.722	15-1	4-7	7-2	L1	3-2	7-5
Baylor\$	11	7	.611	6-3	5-4	23	11	.676	14-3	5-5	4-3	L1	3-2	5-6
Iowa State\$	9	9	.500	6-3	3-6	19	14	.576	13-3	3-8	3-3	L2	6-3	9-6
TCU\$	9	9	.500	6-3	3-6	22	13	.629	13-4	4-7	5-2	L1	2-4	6-8
Oklahoma State%	8	10	.444	5-4	3-6	20	16	.556	12-6	6-7	2-3	L1	0-7	3-10
West Virginia\$	7	11	.389	5-4	2-7	19	15	.559	13-4	3-8	3-3	L2	0-6	4-8
Texas Tech	5	13	.278	3-6	2-7	16	16	.500	11-6	3-7	2-3	L4	1-4	3-10
Oklahoma	5	13	.278	3-6	2-7	15	17	.469	9-7	2-8	4-2	L1	1-5	4-10

^Big 12 Regular Season Champion | #Phillips 66 Big 12 Champion | \$NCAA Tournament | %NT

2023 All-Big 12 Awards

■ Player of the Year

Jalen Wilson [Kansas] *unanimous*

■ Defensive Player of the Year

Dajuan Harris Jr. [Kansas]

■ Newcomer of the Year

Keyontae Johnson [K-State]

■ Freshman of the Year

Keyonte George [Baylor]

■ Sixth Man Award

Sir Jabari Rice [Texas]

■ Most Improved Player

KJ Adams Jr. [Kansas]

■ Coach of the Year

Jerome Tang [K-State]

■ All-Big 12 First Team

Adam Flagler [Baylor] *unanimous*

Jalen Wilson [Kansas] *unanimous*

Keyontae Johnson [K-State]

Nijel Pack [K-State]

Marcus Carr [Texas]

■ All-Big 12 Second Team

Keyonte George [Baylor]

Gabe Kalscheur [Iowa State]

Gradey Dick [Kansas]

Damion Baugh [TCU]

Mike Miles Jr. [TCU]

■ All-Big 12 Third Team

LJ Cryer [Baylor]

Kevin McCullar Jr. [Kansas]

Kalib Boone [Oklahoma State]

Sir Jabari Rice [Texas]

Erik Stevenson [West Virginia]

■ All-Big 12 Honorable Mention

Jaren Holmes [Iowa State], Osun Osunniyi [Iowa State], KJ Adams Jr. [Kansas],

Dajuan Harris Jr. [Kansas], Jalen Hill [Oklahoma], Grant Sherfield [Oklahoma],

Emanuel Miller [TCU], Timmy Allen [Texas], De'Vion Harmon [Texas Tech], Kevin

Obanor [Texas Tech]

■ All-Defensive Team

Gabe Kalscheur [Iowa State]

Dajuan Harris, Jr. [Kansas]

Kevin McCullar Jr. [Kansas]

Markquis Nowell [K-State]

Moussa Cisse [Oklahoma State]

■ All-Newcomer Team

Keyonte George [Baylor]

Jaren Holmes [Iowa State]

Gradey Dick [Kansas]

Keyontae Johnson [K-State] *unanimous*

Sir Jabari Rice [Texas]

■ All-Freshman Team

Keyonte George [Baylor]

Tamin Lipsey [Iowa State]

Gradey Dick [Kansas]

Milos Uzan [Oklahoma]

Pop Isaacs [Texas Tech]

2023 NCAA Tournament Results

■ South Regional

March 16 - First Round - Birmingham, Ala.

(8) Maryland 67, (9) West Virginia 65

March 17 - First Round - Denver, Colo.

(3) Baylor 74, (14) UC Santa Barbara 56

March 19 - Second Round - Denver, Colo.

(6) Creighton 85, (3) Baylor 76

■ Midwest Regional

March 16 - First Round - Des Moines, Iowa

(2) Texas 81, (15) Colgate 61

March 17 - First Round - Greensboro, N.C.

(11) Pittsburgh 59, (6) Iowa State 41

March 18 - Second Round - Des Moines, Iowa

(2) Texas 71, (10) Penn State 66

March 24 - Sweet 16 - Kansas City, Mo.

(2) Texas 83, (3) Xavier 68

March 26 - Elite Eight - Kansas City, Mo.

(5) Miami (Fla.) 88, (2) Texas 81

■ West Regional

March 16 - First Round - Des Moines, Iowa

(1) Kansas 96, (16) Howard 68

March 17 - First Round - Denver, Colo.

(6) TCU 72, (11) Arizona State 70

March 18 - Second Round - Des Moines, Iowa

(8) Arkansas 72, (1) Kansas 71

March 19 - Second Round - Denver, Colo.

(3) Gonzaga 84, (6) TCU 81

■ East Regional

March 17 - First Round - Greensboro, N.C.

(3) K-State 77, (14) Montana State 65

March 19 - Second Round - Greensboro, N.C.

(3) K-State 75, (6) Kentucky 69

March 23 - Sweet 16 - New York City, N.Y.

(3) K-State 98, (7) Michigan State 93 (OT)

March 25 - Elite Eight - New York City, N.Y.

(9) Florida Atlantic 79, (3) K-State 76

2023 NIT Results

March 15 - First Round - Youngstown, Ohio

Oklahoma State 69, Youngstown State 64

March 19 - Second Round - Stillwater, Okla.

Oklahoma State 71, Eastern Washington 60

March 21 - Quarterfinals - Stillwater, Okla.

North Texas 65, Oklahoma State 59 (OT)

2023 Big 12 Championship Results

T-Mobile Center ■ Kansas City, Mo.

First Round - Wednesday, March 8

Game 1: (8) West Virginia 78, (9) Texas Tech 62

Game 2: (7) Oklahoma State 57, (10) Oklahoma 49

Quarterfinals - Thursday, March 9

Game 3: (5) Iowa State 78, (4) Baylor 72

Game 4: (1) Kansas 78, (8) West Virginia 61

Game 5: (2) Texas 61, (7) Oklahoma State 47

Game 6: (6) TCU 80, (3) K-State 67

Semifinals - Friday, March 10

Game 7: (1) Kansas 71, (5) Iowa State 58

Game 8: (2) Texas 66, (6) TCU 60

Championship - Saturday, March 11

Game 9: (2) Texas 76, (1) Kansas 56

Final Rankings

AP Top 25

(done prior to NCAA Tournament)

No.	School	Record	Pts
1.	Alabama (48)	29-5	1508
2.	Houston (9)	31-3	1404
3.	Purdue (3)	29-5	1367
4.	Kansas	27-7	1303
5.	Texas	26-8	1276
6.	Marquette	28-6	1244
7.	UCLA (1)	29-5	1209
8.	Arizona	28-6	1155
9.	Gonzaga	28-5	1046
10.	UConn	25-8	854
11.	Baylor	22-10	779
12.	Duke	26-8	763
13.	Xavier	25-9	738
14.	Virginia	25-7	711
15.	K-STATE	23-9	709
16.	Miami	25-7	581
17.	Texas A&M	25-9	562
18.	San Diego State	27-6	550
19.	Saint Mary's	26-7	426
20.	Tennessee	23-10	381
21.	Indiana	22-11	332
22.	TCU	21-12	254
23.	Missouri	24-9	171
24.	Memphis	26-8	110
25.	Florida Atlantic	31-3	99

Others receiving votes: Creighton 94, Oral Roberts 58, Kentucky 39, Iowa State 32, VCU 26, Utah State 15, Penn State 11, Charleston 10, Kent State 2, Drake 2, West Virginia 2, Northwestern 2.

USA Today/ESPN Top 25

(done after the NCAA Tournament)

No.	School	Record	Pts
1.	UConn (32)	31-8	800
2.	San Diego State	32-7	688
3.	Miami	29-8	665
4.	Alabama	31-6	629
5.	Florida Atlantic	35-4	615
6.	Houston	33-4	614
7.	Texas	29-9	587
8.	UCLA	31-6	532
9.	K-STATE	26-10	516
10.	Gonzaga	31-6	514
11.	Kansas	28-8	434
12.	Creighton	24-13	426
13.	Purdue	29-6	424
14.	Marquette	29-7	422
15.	Xavier	27-10	332
16.	Tennessee	25-11	284
17.	Arizona	28-7	282
18.	Duke	27-9	232
19.	Baylor	23-11	216
20.	Michigan State	21-13	203
21.	Arkansas	22-14	174
22.	Saint Mary's	27-8	149
23.	Virginia	25-8	112
24.	Indiana	23-12	97
25.	Texas A&M	25-10	88

Others receiving votes: TCU 82, Princeton 54, Kentucky 46, Missouri 42, Penn State 31, North Texas 26, Maryland 25, Northwestern 13, Auburn 10, USC 9, West Virginia 8, Memphis 8, Iowa State 5, Pittsburgh 2, Providence 1, Oral Roberts 1, Fairleigh Dickinson 1, UAB 1

Wildcats™



RESULTS

- Annual Team Results // 80-81
- Team and Individual Success // 82-83
- Streaks and Margins // 84
- K-State in Openers // 85
- Record vs. Opponents // 86-87
- Exhibition History // 88
- Record vs. Conferences // 89
- 2023-24 Opponents // 90-91
- Big 12 Series History // 92-96
- 2024 Big 12 Championship // 97
- Non-Conference History // 98-103
- In-Season Tournaments // 104-105
- Attendance // 106
- Overtime // 107
- Largest Comebacks // 108
- Buzzer Beaters // 109
- Wildcats in the Polls // 110-113
- Bramlage Coliseum // 114-115
- Bramlage Coliseum Records // 116
- Other Home Venues // 117
- Year-by-Year Results // 118-136

History

Exhibition History (73-21)

Home: 56-9 (50-9 at Bramlage Coliseum) | Away: 10-7 | Neutral: 7-5

1/7/1964	K-State 92, Peru 60
11/23/1973	K-State 74, Yugoslavia 62
1/19/1978	K-State 57, Soviet Union 54
11/29/1979	K-State 122, University of Windsor (Canada) 39
7/4/1981	K-State 87, Japan 68*
7/5/1981	K-State 88, Czechoslovakia 70*
7/7/1981	K-State 114, China 80*
7/9/1981	K-State 79, Czechoslovakia 73*
7/11/1981	K-State 99, Japan 64*
7/12/1981	K-State 90, China 60*
11/17/1983	K-State 79, Brandon University (Canada) 48
11/14/1987	K-State 88, Spirit Express 51
11/9/1988	K-State 97, Athletes in Action 91
11/18/1988	K-State 85, Denmark 66
11/9/1989	K-State 101, Brisbane (Australia) 66
11/18/1989	K-State 106, Athletes in Action 94
11/14/1990	K-State 89, Czechoslovakian National Team 80
11/19/1990	K-State 90, Michigan AAU 81
11/7/1991	K-State 63, Ukrainian National Team 57
11/15/1991	K-State 111, Michigan AAU 90
11/18/1992	K-State 92, Fort Hood 77
11/23/1992	K-State 84, Cuban National Team 72
5/15/1993	Finnish National Team 81, K-State 68#
5/16/1993	Finnish National Under-22 Team 82, K-State 74#
5/18/1993	K-State 73, Finnish National Under-22 Team 72#
5/19/1993	Finnish National Team 103, K-State 82#
5/21/1993	Polish National Team 64, K-State 62#
5/22/1993	Swedish National Team 72, K-State 60#
5/23/1993	Czech National Team 89, K-State 58#
11/17/1993	K-State 85, Slovenia National Team 51
11/22/1993	K-State 101, Fort Hood 80
11/8/1994	K-State 99, Russian Select Team 62
11/11/1994	Marathon Oil 89, K-State 83
11/11/1995	K-State 74, Zagreb Club (Croatia) 61
11/18/1995	K-State 92, Pella Windows 86
11/15/1996	Adelaide (Australia) 74, K-State 62
11/8/1996	K-State 80, NBC Thunder 63
11/7/1997	NBC Thunder 85, K-State 73
11/10/1997	K-State 97, California All-Stars 89
11/3/1998	California All-Stars 77, K-State 74
11/7/1998	NBC Thunder 83, K-State 79
11/5/1999	K-State 79, California All-Stars 78
11/11/1999	NBC Thunder 75, K-State 59
11/6/2000	Global Sports 78, K-State 73 (OT)
11/14/2000	K-State 97, California All-Stars 96
11/1/2001	Global Sports 58, K-State 57
11/8/2001	K-State 74, NBC Thunder 64
11/7/2002	EA Sports All-Stars 91, K-State 81
11/13/2002	K-State 95, Athletes First 68
11/6/2003	EA Sports All-Stars 79, K-State 67
11/15/2003	K-State 70, Global Sports 68
10/9/2004	K-State 80, Simon Fraser University 73^
10/10/2004	K-State 68, Langara College 55^
10/10/2004	University of British Columbia 89, K-State 84 (OT)^
10/11/2004	K-State 92, University of Victoria 64^
11/3/2004	K-State 71, EA Sports All-Stars 59
11/11/2004	K-State 88, Pittsburg State 69
11/3/2005	K-State 97, EA Sports All-Stars 53
11/10/2005	K-State 79, Emporia State 75
11/4/2006	K-State 94, Washburn 90 (3 OTs)
11/3/2007	K-State 95, Fort Hays State 59
11/9/2008	K-State 81, Washburn 57
11/8/2009	K-State 89, Pittsburg State 53
11/2/2010	K-State 83, Newman 56
11/7/2010	K-State 90, Washburn 44
11/6/2011	K-State 90, Fort Hays State 60
8/10/2012	Sao Jose dos Campos 81, K-State 67%
8/11/2012	K-State 79, Mogi Das Cruzes 72%
8/12/2012	K-State 59, Pindamonhangaba 42%
8/13/2012	Tijuca 77, K-State 75%
10/30/2012	K-State 81, Washburn 61
11/4/2012	K-State 81, Emporia State 51
11/1/2013	K-State 75, Pittsburg State 54
11/9/2014	K-State 68, Washburn 56
10/30/2015	K-State 80, Emporia State 42
11/6/2015	K-State 70, Fort Hays State 52
8/10/2016	LCC International 82, K-State 75&
8/11/2016	K-State 97, BC Silute 80&
8/13/2016	K-State 90, Italian Select 55&
8/16/2016	Kosovo National Team 85, K-State 74&
8/18/2016	K-State 68, BBC Lausanne 47&
10/28/2016	K-State 85, Pittsburg State 72
11/4/2016	K-State 73, Washburn 58
10/21/2017	K-State 78, Missouri State 62!
10/28/2017	K-State 79, Fort Hays State 56
11/3/2017	K-State 77, Emporia State 44
11/2/2018	K-State 79, Pittsburg State 39
10/25/2019	K-State 86, Emporia State 49
10/30/2019	K-State 66, Washburn 56
11/4/2021	K-State 78, Pittsburg State 59
11/1/2022	K-State 76, Washburn 49
8/15/2023	K-State 94, Israel Select 87+
8/17/2023	Mexico 83, K-State 81+
8/18/2023	K-State 112, Al-Sharjah Club 72+

*The third annual Kirin World Basketball Championships featured games at various locations in Japan.
 K-State, representing the U.S., won the title with a 6-0 record.
 #K-State played seven games at various locations in the Netherlands, Sweden and Finland.
 ^Exhibition tour to Vancouver, British Columbia.
 &Exhibition tour to Sao Paulo and Rio de Janeiro, Brazil.
 !Exhibition tour of Italy and Switzerland.
 !Hurricane Benefit Game
 +Exhibition tour to Israel and Abu Dhabi, UAE.

Game Highs

Most Points

K-State: 122 vs. University of Windsor (11/29/1979)
 Opponent: 103, Finnish National Team (5/19/1993)
 Combined: 201, K-State 111, Michigan AAU 90 (11/15/1991)

Most Points/Half

K-State: 65 (2nd) vs. Michigan AAU (11/15/1991)
 Opponent: 58 (2nd) by Athletes in Action (11/18/1989)

Fewest Points

K-State: 57 vs. Soviet Union (11/19/1978)
 57 vs. Global Sports (11/1/2001)
 Opponent: 39 by University of Windsor (11/29/1979)
 39 by Pittsburg State (11/2/2018)
 Combined: 111, Kansas State 57, Soviet Union 54 (11/19/1978)

Fewest Points/Half

K-State: 25 (2nd) vs. NBC Thunder (11/11/1999)
 Opponent: 12 (1st) vs. Pindamonhangaba (8/12/2012)

Most Field Goals Made

K-State: 47 vs. Michigan AAU (11/15/1991)
 Opponent: 36 by Athletes in Action (11/9/1988)
 36 by Washburn (11/4/2006)

Fewest Field Goals Made

K-State: 19 vs. NBC Thunder (11/11/1999)
 Opponent: 13 by Emporia State (10/30/2015)
 13 by Pittsburg State (11/2/2018)

Most Field Goals Attempted

K-State: 92 vs. Michigan AAU (11/15/1991)
 Opponent: 87 by Washburn (11/4/2006)

Highest Field Goal Percentage

K-State: 60.7 (34-56) vs. Athletes in Action (11/9/1988)
 Opponent: 52.2 (35-67) by EA Sports All-Stars (11/7/2002)

Lowest Field Goal Percentage

K-State: 31.1 (19-61) vs. NBC Thunder (11/11/1999)
 Opponent: 19.2 (13-66) by Pittsburg State (11/2/2018)

Highest Field Goal Percentage/Half

K-State: 65.4 (17/26 2nd) vs. Brandon (11/17/1983)
 Opponent: 60.0 (18/30 2nd) vs. Cuban National Team (11/23/1992)

Lowest Field Goal Percentage/Half

K-State: 25.0 (9/36 1st) vs. NBC Thunder (11/8/2001)
 Opponent: 15.0 (3/20 1st) by Emporia State (10/30/2015)

Most 3-Point Field Goals Made

K-State: 15 vs. Al Sharjah Club (8/18/2023)
 Opponent: 14 by NBC Thunder (10/28/2016)
 14 by EA Sports All-Stars (11/7/2002)
 14 by Washburn (10/30/2019)

Fewest 3-Point Field Goals Made

K-State: 2 vs. NBC Thunder (11/8/2001)
 2 vs. Pittsburg State (11/11/2004)
 Opponent: 1 by Cuban National Team (11/23/1992)

Most 3-Point Field Goals Attempted

K-State: 31 vs. Emporia State (10/25/2019)
 31 vs. Al Sharjah Club (8/18/2023)
 Opponent: 45 by Washburn (10/30/2019)

Fewest 3-Point Field Goals Attempted

K-State: 8 vs. Zagreb Croatia (11/11/1995)
 Opponent: 4 by Cuban National Team (11/23/1992)

Highest 3-Point Field Goal Percentage (minimum 10 attempts)

K-State: 53.8 (7-13) vs. Michigan AAU (11/15/1991)
 Opponent: 57.9 (11-19) by Danish National Team (11/18/1988)

Most Free Throws Made

K-State: 32 vs. Washburn (11/4/2006)
 Opponent: 23 by Washburn (11/9/2008)

Most Free Throws Attempted

K-State: 47 vs. Washburn (11/4/2006)
 Opponent: 37 by Washburn (11/9/2008)

Most Rebounds

K-State: 66 vs. Michigan AAU (11/15/1991)
 Opponent: 62 by Washburn (11/4/2006)

Fewest Rebounds

K-State: 22 vs. Soviet National Team (1/19/1977)
 Opponent: 21 by Danish National Team (11/18/1988)

Most Assists

K-State: 29 vs. Brisbane (11/9/1989)
 Opponent: 27 by Washburn (11/4/2006)

Most Steals

K-State: 18 vs. Fort Hays State (11/3/2007)
 Opponent: 16 by California All-Stars (11/5/1999)

Most Blocks

K-State: 10 vs. Pittsburg State (11/8/2009)
 Opponent: 6 by California All-Stars (11/14/2000)
 6 by EA Sports All-Stars (11/3/2005)
 6 by Fort Hays State (11/3/2007)

Most Points

K-State: 35 by Michael Beasley vs. Fort Hays State (11/3/2007)
 Opponent: 33 by V. Carr, Fort Hood AAU (11/18/1992)

Most Field Goals Made

K-State: 15 by Michael Beasley vs. Fort Hays State (11/3/2007)
 Opponent: 13 by V. Carr, Fort Hood AAU (11/18/1992)

Most Field Goals Attempted

K-State: 25 by Michael Beasley vs. Fort Hays State (11/3/2007)
 Opponent: 25 by T. Duerod, Michigan AAU (11/15/1991)

Most 3-Point Field Goals Made

K-State: 9 by Tylor Perry vs. Al Sharjah Club (8/18/2023)
 Opponent: 8 by Michael Nurse, Global Sports (11/6/2000)

Most 3-Point Field Goals Attempted

K-State: 11 by Tylor Perry vs. Al Sharjah Club (8/18/2023)
 Opponent: 15 by T. Duerod, Michigan AAU (11/15/1991)

Most Free Throws Made

K-State: 10 by Steve Henson vs. Danish National Team (11/18/1988)
 10 by Steve Henson vs. Athletes in Action (11/18/1989)
 10 by Cartier Martin vs. Washburn (11/4/2006)
 10 by Nigel Johnson vs. Pittsburg State (11/1/2013)
 Opponent: 10 by Jason Blair, Global Sports (11/15/2003)

Most Free Throws Attempted

K-State: 14 by Cartier Martin vs. Washburn (11/4/2006)
 Opponent: 11 by Jason Blair, Global Sports (11/15/2003)
 11 by Devon Branch, Pittsburg State (11/1/2013)

Most Rebounds

K-State: 16 by Matt Siebrandt vs. California All-Stars (11/14/2000)
 Opponent: 16 by Devon Branch, Pittsburg State (11/1/2013)

Most Assists

K-State: 13 by Steve Henson vs. Brisbane (11/9/1989)
 Opponent: 11 by Bamforth Scott, Kosovo (8/16/2016)

Most Steals

K-State: 6 by Michael Beasley vs. Fort Hays State (11/3/2007)
 Opponent: 7 by Keven Biggs, Washburn (10/30/2019)

Most Blocks

K-State: 6 by Jordan Henriquez vs. Pittsburg State (11/8/2009)
 Opponent: 4 by V. Savchenko, Ukraine National Team (11/7/1991)

Most Minutes Played

K-State: 50 by Cartier Martin vs. Washburn (11/4/2006)
 Opponent: 40 by J. Hurst, Brisbane (11/9/1989)

America East

Table with columns Opponent, Overall, H, A, N. Rows include Albany (N.Y.), Binghamton (N.Y.), Bryant (R.I.), etc.

American [AAC]

Table with columns Opponent, Overall, H, A, N. Rows include Charlotte, East Carolina, Florida Atlantic (FAU), etc.

Atlantic Coast [ACC]

Table with columns Opponent, Overall, H, A, N. Rows include Boston College, Clemson, Duke, Florida State, etc.

Atlantic Sun [ASun]

Table with columns Opponent, Overall, H, A, N. Rows include Austin Peay, Bellarmine (Ky.), Central Arkansas, etc.

Atlantic 10 [A10]

Table with columns Opponent, Overall, H, A, N. Rows include Davidson, Dayton, Duquesne, Fordham, etc.

Big East

Table with columns Opponent, Overall, H, A, N. Rows include Butler, Connecticut, Creighton, DePaul, etc.

Big Sky

Table with columns Opponent, Overall, H, A, N. Rows include Eastern Washington, Idaho, Idaho State, Montana, etc.

Big South

Table with columns Opponent, Overall, H, A, N. Rows include Charleston Southern, Gardner-Webb (N.C.), High Point (N.C.), etc.

Big Ten

Table with columns Opponent, Overall, H, A, N. Rows include Illinois, Indiana, Iowa, Iowa State, etc.

Big West

Table with columns Opponent, Overall, H, A, N. Rows include Cal Poly, Cal State Bakersfield, Cal State Fullerton, etc.

Coastal [CAA]

Table with columns Opponent, Overall, H, A, N. Rows include Campbell (N.C.), College of Charleston, Delaware, Drexel (Pa.), etc.

Conference USA

Table with columns Opponent, Overall, H, A, N. Rows include FIU, Jacksonville State, Liberty (Va.), Louisiana Tech, etc.

Horizon League

Table with columns Opponent, Overall, H, A, N. Rows include Cleveland State, Detroit, Green Bay, IUPUI, etc.

Ivy League

Table with columns Opponent, Overall, H, A, N. Rows include Brown, Columbia, Cornell, Dartmouth, etc.

Metro Atlantic

Table with columns Opponent, Overall, H, A, N. Rows include Canisius (N.Y.), Fairfield (Conn.), Iona (N.Y.), etc.

Mid-American [MAC]

Table with columns Opponent, Overall, H, A, N. Rows include Akron, Ball State, Bowling Green, Buffalo, etc.

Mid-Eastern Athletic [MEAC]

Table with columns Opponent, Overall, H, A, N. Rows include Coppin State, Delaware State, Howard (D.C.), Morgan State (Md.), etc.

Missouri Valley [MVC]

Table with columns Opponent, Overall, H, A, N. Rows include Belmont, Bradley, Drake, Evansville, Illinois State, etc.

Mountain West

Table with columns Opponent, Overall, H, A, N. Rows include Air Force, Boise State, Colorado State, Fresno State, etc.

Northeast

Table with columns Opponent, Overall, H, A, N. Rows include Central Connecticut State, Fairfield Dickinson (N.J.), Le Moyne (N.Y.), etc.

Ohio Valley [OVC]

Table with columns Opponent, Overall, H, A, N. Rows include Eastern Illinois, Lindenwood (Mo.), Little Rock (UALR), Morehead State, etc.

Pacific-12 [Pac-12]

Table with columns Opponent, Overall, H, A, N. Rows include Arizona, Arizona State, California, Colorado, etc.

Patriot League

Table with columns Opponent, Overall, H, A, N. Rows include American (D.C.), Army West Point, Boston University, Bucknell (Pa.), etc.

Southeastern [SEC]

Table with columns Opponent, Overall, H, A, N. Rows include Alabama, Arkansas, Auburn, Florida, Georgia, Kentucky, etc.

Southern

Table with columns Opponent, Overall, H, A, N. Rows include Chattanooga (Tenn.), East Tennessee State, Furman (S.C.), Mercer (Ga.), etc.

Southland

Table with columns Opponent, Overall, H, A, N. Rows include Houston Baptist, Incarnate Word (Texas), Lamar (Texas), McNeese (La.), etc.

Southwestern Athletic [SWAC]

Table with columns Opponent, Overall, H, A, N. Rows include Alabama A&M, Alabama State, Alcorn State (Miss.), Arkansas-Pine Bluff, etc.

Summit League

Table with columns Opponent, Overall, H, A, N. Rows include Denver, Kansas City (UMKC), North Dakota, North Dakota State, etc.

Sun Belt

Table with columns Opponent, Overall, H, A, N. Rows include Appalachian State, Arkansas State, Coastal Carolina, Georgia Southern, etc.

West Coast [WCC]

Table with columns Opponent, Overall, H, A, N. Rows include Gonzaga (Wash.), Loyola Marymount, Pacific (Calif.), Pepperdine (Calif.), etc.

Western Athletic [WAC]

Table with columns Opponent, Overall, H, A, N. Rows include Abilene Christian, Cal Baptist, Grand Canyon (Ariz.), Seattle, etc.

Independent

Table with columns Opponent, Overall, H, A, N. Rows include Chicago State, Independent Total

EMPORIA STATE Hornets
EXHIBITION
 Wednesday, Nov. 1 at Bramlage Coliseum
 @ESUMensBBall | esuhornets.com

HEAD COACH
 Craig Doty (*Morningside '10*)
 Overall > 127-85 (8th season)
 At Emporia State > 78-64 (6th season)
 Assistant coaches: Evan Lavery, Justin Tucek, Adam Cyrilak, Marquis McCray

TEAM INFO
 2022-23 Record ___23-9 [15-7/t-3rd]
 2022-23 Postseason NCAA DII 2nd Rd.
 Lettermen R/L (Starters R/L) ___6/7 (4/1)
 Newcomers _____7

MEDIA CONTACT
 Don West
 Cell > 620.344.6190
 Email > dwest@emporia.edu

EXHIBITION HISTORY
 Overall _____ K-State leads 5-0
 In Manhattan _____ K-State leads 5-0
 Last meeting _____ K-State won 86-49
 (10/25/2019)

USC Trojans
GAME 1
 Monday, Nov. 6 at T-Mobile Arena in Las Vegas
 @USCBasketball | usctrojans.com

HEAD COACH
 Andy Enfield (*Johns Hopkins '91*)
 Overall > 246-156 (13th season)
 At USC > 205-128 (11th season)
 Assistant coaches: Chris Capko, Eric Mobley, Jay Morris, Desmon Farmer, Kurt Karis

TEAM INFO
 2022-23 Record ___22-11 [14-6/t-2nd]
 2022-23 Postseason ___NCAA 1st Rd.
 Lettermen R/L (Starters R/L) ___8/5 (3/2)
 Newcomers _____5

MEDIA CONTACT
 David Tuttle
 Cell > 213.740.8480
 Email > davidtut@usc.edu

SERIES HISTORY
 Overall _____ K-State leads 4-1
 At Neutral Sites _____ K-State leads 2-1
 Last meeting _____ K-State won 80-67
 (3/20/2008)

BELLARMINE Knights
GAME 2
 Friday, Nov. 10 at Bramlage Coliseum
 @BUKnightsMBB | buknights.com

HEAD COACH
 Scott Davenport (*Louisville '78*)
 Overall > 409-150 (19th season)
 At Bellarmine > 409-150 (19th season)
 Assistant coaches: Doug Davenport, Beau Braden, Al Davis

TEAM INFO
 2022-23 Record ___15-18 [9-9/t-7th]
 2022-23 Postseason _____none
 Lettermen R/L (Starters R/L) ___9/5 (4/1)
 Newcomers _____6

MEDIA CONTACT
 John Spugnardi
 Cell > 502.905.0922
 Email > jspugnardi@bellarmine.edu

SERIES HISTORY
 Overall _____ First meeting
 At Neutral Sites _____ n/a
 Last meeting _____ n/a

SOUTH DAKOTA STATE Jackrabbits
GAME 3
 Monday, Nov. 13 at Bramlage Coliseum
 @GoJacksMBB | gojacks.com

HEAD COACH
 Eric Henderson (*Wayne State '00*)
 Overall > 87-35 (5th season)
 At SDSU > 87-35 (5th season)
 Assistant coaches: Rob Klinckfus, Bryan Peterson, Khyler Marshall

TEAM INFO
 2022-23 Record ___19-13 [13-5/2nd]
 2022-23 Postseason _____none
 Lettermen R/L (Starters R/L) ___7/2 (3/2)
 Newcomers _____6

MEDIA CONTACT
 Andrew Pedersen
 Cell > 605.688.5625
 Email > Andrew.Pedersen@sdstate.edu

SERIES HISTORY
 Overall _____ K-State leads 3-0
 In Manhattan _____ K-State leads 3-0
 Last meeting _____ K-State won 87-59
 (12/3/1963)

PROVIDENCE Friars
GAME 4
 Friday, Nov. 17 at Baha Mar Convention Center
 @PCFriarsmbb | friars.com

HEAD COACH
 Kim English (*Missouri '12*)
 Overall > 34-29 (3rd season)
 At Providence > 0-0 (1st season)
 Assistant coaches: Dennis Felton, Tim Fuller, Nate Tomlinson

TEAM INFO
 2022-23 Record ___21-12 [13-7/t-4th]
 2022-23 Postseason ___NCAA 1st Rd.
 Lettermen R/L (Starters R/L) ___7/5 (3/2)
 Newcomers _____7

MEDIA CONTACT
 Arthur Parks
 Cell > 401.378.7334
 Email > aparks@providence.edu

SERIES HISTORY
 Overall _____ K-State leads 1-0
 At Neutral Sites _____ K-State leads 1-0
 Last meeting _____ K-State won 87-80
 (3/12/1977)

GEORGIA Bulldogs
POSSIBLE GAME 5 OPPONENT
 Sunday, Nov. 19 at Baha Mar Convention Center
 @UGABasketball | georgiadogs.com

HEAD COACH
 Mike White (*Ole Miss '00*)
 Overall > 259-144 (13th season)
 At Georgia > 16-16 (2nd season)
 Assistant coaches: Antonio Reynolds, Dean, Erik Pastrana, Akeem Miskdeen, Patrick Blake

TEAM INFO
 2022-23 Record ___16-16 [6-12/t-1th]
 2022-23 Postseason _____none
 Lettermen R/L (Starters R/L) ___4/7 (1/4)
 Newcomers _____9

MEDIA CONTACT
 Mike Mobley
 Cell > 706.540.7486
 Email > mmobley@sports.uga.edu

SERIES HISTORY
 Overall _____ K-State leads 3-1
 At Neutral Sites _____ K-State leads 1-0
 Last meeting _____ K-State won 56-51
 (1/27/2018)

MIAMI Hurricanes
POSSIBLE GAME 5 OPPONENT
 Sunday, Nov. 19 at Baha Mar Convention Center
 @CanesHoops | miamihurricanes.com

HEAD COACH
 Jim Larranaga (*Providence '71*)
 Overall > 725-483 (40th season)
 At Miami > 255-149 (13th season)
 Assistant coaches: Bill Courtney, DJ Irving, Kotre Kimble

TEAM INFO
 2022-23 Record ___29-8 [15-5/t-1st]
 2022-23 Postseason NCAA Final Four
 Lettermen R/L (Starters R/L) ___7/5 (3/2)
 Newcomers _____6

MEDIA CONTACT
 Megan Barnes
 Cell > 630.651.8801
 Email > meganbarnes@miami.edu

SERIES HISTORY
 Overall _____ First meeting
 At Neutral Sites _____ n/a
 Last meeting _____ n/a

UCA Bears
GAME 6
 Wednesday, Nov. 22 at Bramlage Coliseum
 @UCAMBB | ucasports.com

HEAD COACH
 Anthony Boone (*Ole Miss '98*)
 Overall > 34-73 (5th season)
 At UCA > 34-73 (5th season)
 Assistant coaches: Jeff Price, Brock Widders, John Crawford

TEAM INFO
 2022-23 Record ___9-22 [4-14/13th]
 2022-23 Postseason _____none
 Lettermen R/L (Starters R/L) 7/10 (3/2)
 Newcomers _____11

MEDIA CONTACT
 Steve East
 Cell > 501.450.5743
 Email > seast@uca.edu

SERIES HISTORY
 Overall _____ K-State leads 1-0
 In Manhattan _____ K-State leads 1-0
 Last meeting _____ K-State won 87-54
 (12/1/2013)

ORU Golden Eagles
GAME 7
 Tuesday, Nov. 28 at Bramlage Coliseum
 @ORUMBB | oruathletics.com

HEAD COACH
 Russell Springmann (*Salisbury State '90*)
 Overall > 0-0 (1st season)
 At ORU > 0-0 (1st season)
 Assistant coaches: Sam Patterson, Antonio Bostic, Bill Lewis, Steve Upshaw, Dave Neddalek

TEAM INFO
 2022-23 Record ___30-5 [18-0/1st]
 2022-23 Postseason ___NCAA 1st Rd.
 Lettermen R/L (Starters R/L) ___8/5 (2/3)
 Newcomers _____7

MEDIA CONTACT
 Jarrett Hardwick
 Cell > 918.344.2881
 Email > jhardwick@oru.edu

SERIES HISTORY
 Overall _____ K-State leads 4-2
 In Manhattan _____ K-State leads 4-0
 Last meeting _____ K-State won 77-68
 (11/29/2017)

NORTH ALABAMA Lions
GAME 8
 Saturday, Dec. 2 at Bramlage Coliseum
 @UNA_Basketball | roarlions.com

HEAD COACH
 Tony Pujol (*Sterling College '89*)
 Overall > 61-85 (6th season)
 At UNA > 61-85 (6th season)
 Assistant coaches: Ahmad Smith, Carter Heston, Austin Burnette, Sean Foley, Leo Stern, Landon Travis

TEAM INFO
 2022-23 Record ___18-15 [10-8/6th]
 2022-23 Postseason _____(BI) First Rd.
 Lettermen R/L (Starters R/L) ___8/7 (4/1)
 Newcomers _____8

MEDIA CONTACT
 Mike Ezekiel
 Cell > 256.349.1290
 Email > dezeki@una.edu

SERIES HISTORY
 Overall _____ First meeting
 At Neutral Sites _____ n/a
 Last meeting _____ n/a

VILLANOVA Wildcats
GAME 9
 Tuesday, Dec. 5 at Bramlage Coliseum
 @NovaMBB | villanova.com

HEAD COACH
 Kyle Neptune (*Lehigh '07*)
 Overall > 33-33 (3rd season)
 At Villanova > 17-17 (2nd season)
 Assistant coaches: Mike Nardi, Dwayne Anderson II, Ashley Howard

TEAM INFO
 2022-23 Record 17-17 [10-10/t-6th]
 2022-23 Postseason ___NIT 1st Rd.
 Lettermen R/L (Starters R/L) ___9/4 (2/3)
 Newcomers _____5

MEDIA CONTACT
 Mike Sheridan
 Cell > 610.519.4145
 Email > michael.sheridan@villanova.edu

SERIES HISTORY
 Overall _____ Villanova leads 1-0
 In Manhattan _____ First meeting
 Last meeting _____ Villanova won 51-34
 (12/27/1940)

LSU Tigers
GAME 10
 Saturday, Dec. 9 at Pete Maravich Center
 @LSUBasketball | lsusports.net

HEAD COACH
 Matt McMahon (*Appalachian State '00*)
 Overall > 168-86 (9th season)
 At LSU > 14-19 (2nd season)
 Assistant coaches: Casey Long, Rodney Hamilton, Tim Kaine, Ronnie White, Tasmyn Mitchell

TEAM INFO
 2022-23 Record ___14-19 [2-16/t-14th]
 2022-23 Postseason _____none
 Lettermen R/L (Starters R/L) ___5/9 (1/4)
 Newcomers _____9

MEDIA CONTACT
 C. Kent Lowe
 Cell > 225.578.1864
 Email > clowe@su.edu

SERIES HISTORY
 Overall _____ K-State leads 1-0
 In Manhattan _____ K-State leads 1-0
 Last meeting _____ K-State won 61-59
 (11/23/2022)

NEBRASKA Cornhuskers
GAME 11
 Sunday, Dec. 17 at Bramlage Coliseum
 @HuskerMBB | huskers.com

HEAD COACH
 Fred Hoiberg (*Iowa State '95*)
 Overall > 155-139 (10th season)
 At Nebraska > 40-83 (5th season)
 Assistant coaches: Adam Howard, Nate Loenser, Ernie Zeigler

TEAM INFO
 2022-23 Record 16-16 [9-11/t-11th]
 2022-23 Postseason _____none
 Lettermen R/L (Starters R/L) ___7/6 (3/3)
 Newcomers _____7

MEDIA CONTACT
 Shamus McKnight
 Cell > 402.540.0268
 Email > smcknight@huskers.com

SERIES HISTORY
 Overall _____ K-State leads 128-93
 In Manhattan _____ K-State leads 69-35
 Last meeting _____ K-State won 71-56
 (12/17/2022)

WICHITA STATE Shockers
GAME 12
 Thursday, Dec. 21 at T-Mobile Center
 @GoShockersMBB | goshockers.com

HEAD COACH
 Paul Mills (*Texas A&M '96*)
 Overall > 106-84 (2nd season)
 At Wichita State > 0-0 (1st season)
 Assistant coaches: Kenton Paulino, T.J. Cleveland, Quincy Agy

TEAM INFO
 2022-23 Record ___17-15 [9-9/6th]
 2022-23 Postseason _____none
 Lettermen R/L (Starters R/L) ___5/8 (1/4)
 Newcomers _____7

MEDIA CONTACT
 Weston Pletcher
 Cell > 316.347.1925
 Email > wpletcher@goshockers.com

SERIES HISTORY
 Overall _____ K-State leads 22-11
 In Kansas City _____ First meeting
 Last meeting _____ K-State won 55-50
 (12/3/2022)

CHICAGO STATE Cougars
GAME 13
 Tuesday, Jan. 2 at Bramlage Coliseum
 @ChicagoStateMBB | gocsucougars.com

HEAD COACH
 Gerald Gillion (*Florida State '08*)
 Overall > 18-45 (3rd season)
 At Chicago State > 18-45 (3rd season)
 Assistant coaches: Baronten Terry, Jelani Hewitt

TEAM INFO
 2022-23 Record ___11-20 [Indep.]
 2022-23 Postseason _____none
 Lettermen R/L (Starters R/L) ___8/7 (3/2)
 Newcomers _____5

MEDIA CONTACT
 Jim Christman
 Cell > 773.995.2295
 Email > jchris24@csu.edu

SERIES HISTORY
 Overall _____ K-State leads 2-0
 In Manhattan _____ K-State leads 2-0
 Last meeting _____ K-State won 99-68
 (1/5/2009)

IOWA STATE SERIES CONT.

Table with columns for date, location (h/a), and result (W/L). Rows include 3-1-1943, 2-1-1944, 1-3-1944, 1-6-1945, 2-26-1945, 1-5-1946, 2-18-1946, 1-10-1947, and 2-3-1947.

Big Seven Era [1948-58]

Table with columns for date, location, and result. Rows include 1-19-1948, 2-24-1948, 12-30-1948, 1-17-1949, 3-5-1949, 1-16-1950, 2-17-1950, 1-13-1951, 3-3-1951, 1-19-1952, 3-3-1952, 1-31-1953, 2-9-1953, 12-30-1953, 1-30-1954, 2-13-1954, 12-29-1954, 1-8-1955, 1-22-1955, 12-27-1955, 1-7-1956, 2-25-1956, 12-28-1956, 2-23-1957, 3-2-1957, 1-25-1958, and 2-8-1958.

Big Eight Era [1959-96]

Table with columns for date, location, and result. Rows include 1-5-1959, 1-26-1959, 12-26-1959, 1-18-1960, 2-15-1960, 1-30-1961, 2-11-1961, 12-30-1961, 1-27-1962, 2-26-1962, 2-23-1963, 3-4-1963, 1-11-1964, 3-9-1964, 1-30-1965, 2-6-1965, 2-14-1966, 3-7-1966, 12-28-1966, 1-14-1967, 3-6-1967, 1-13-1968, 3-4-1968, 12-27-1968, 1-4-1969, 2-8-1969, 2-2-1970, 2-9-1970, 2-6-1971, 2-13-1971, 12-29-1971, 1-15-1972, 2-19-1972, 12-29-1972, 2-6-1973, 2-17-1973, 12-28-1973, 1-26-1974, 2-9-1974, 12-28-1974, 1-29-1975, 3-1-1975, 12-26-1975, 1-28-1976, 2-28-1976, 1-12-1977, 2-2-1977, 2-26-1977, 1-11-1978, 2-1-1978, 12-29-1978, 1-13-1979, 2-3-1979, 1-23-1980, and 2-13-1980.

Table with columns for date, location, and result. Rows include 2-26-1980, 1-31-1981, 2-25-1981, 1-13-1982, 2-13-1982, 1-22-1983, 2-12-1983, 2-1-1984, 2-22-1984, 2-2-1985, 2-27-1985, 1-15-1986, 2-15-1986, 1-17-1987, 2-7-1987, 2-3-1988, and 2-24-1988.

First Year of Bramlage Coliseum

Table with columns for date, location, and result. Rows include 2-9-1989, 3-4-1989, 1-6-1990, 2-17-1990, 1-19-1991, 2-9-1991, 1-25-1992, 2-19-1992, 2-10-1993, 3-6-1993, 1-29-1994, 3-6-1994, 1-12-1995, 1-28-1995, 1-6-1996, and 2-28-1996.

Big 12 Era [1997-present]

Iowa State leads 29-28

Table with columns for date, location, and result. Rows include 1-22-1997, 2-15-1997, 1-14-1998, 2-18-1998, 2-6-1999, 2-20-1999, 1-19-2000, 2-2-2000, 2-3-2001, 2-21-2001, 1-19-2002, 2-23-2002, 2-22-2003, 3-8-2003, 2-11-2004, 2-25-2004, 3-11-2004, 1-26-2005, 2-15-2005, 1-7-2006, 2-8-2006, 1-20-2007, 2-17-2007, 1-26-2008, 3-8-2008, 2-3-2009, 2-21-2009, 2-6-2010, 3-6-2010, 2-5-2011, 3-5-2011, 1-31-2012, 2-25-2012, 1-26-2013, 2-9-2013, 1-25-2014, 3-1-2014, 3-13-2014, 1-20-2015, 2-28-2015, 1-16-2016, 2-27-2016, 1-24-2017, 2-15-2017, 12-29-2017, 2-17-2018, 1-12-2019, 2-16-2019, 3-15-2019, 2-8-2020, 3-7-2020, 12-15-2020, 3-6-2021, 2-12-2022, 2-26-2022, 1-24-2023, and 2-18-2023.

In Big 12 Arenas

Table with columns: Arena, K-State's First Game, Result, Record, Streak. Rows include Foster Pavilion (Baylor), Marriott Center (BYU), Fifth Third Arena (Cincinnati), Fertitta Center (Houston), Hilton Coliseum (Iowa State), Allen Fieldhouse (Kansas), Lloyd Noble Arena (Oklahoma), Gallagher-Iba Arena (Oklahoma State), Schollmaier Arena (TCU), Moody Center (Texas), United Supermarkets Arena (Texas Tech), Addition Financial Arena (UCF), and WVU Coliseum (West Virginia).

KANSAS

all-time series



Kansas Leads 204-95

In Manhattan, Kan. 49-81
Bramlage Coliseum 6-29 (6-21 in Big 12 era)
In Lawrence, Kan. 35-94
Allen Fieldhouse 17-52 (1-26 in Big 12 era)
Neutral Sites 11-29
In Kansas City 11-27
At Big 12 Championship 0-10
At T-Mobile Center 0-4
Big 12 Era 7-57 (7-47 regular season)
In Manhattan, Kan. 6-21
In Lawrence, Kan. 1-26

Jerome Tang vs. Kansas

Home: 1-0 Road: 0-1 Big 12 Championship: 0-0

Bill Self vs. K-State 40-7

Home: 19-1 Road: 15-6 Big 12 Championship: 6-0

Jerome Tang vs. Bill Self 1-1

Home: 1-0 Road: 0-1 Big 12 Championship: 0-0

Overtime 7-9

Longest Winning Streak 5 (1972-74, 1982-83)

Longest Losing Streak 31 (1994-2005)

Current Streak Kansas, 1

Last 10 Kansas leads 8-2

Points and Margin table with sub-headers: Most (96), Fewest (39), Biggest Win (29), Biggest Loss (45).

Table with columns for date, location, and result. Rows include 1-25-1907, 2-11-1907, 1-31-1908, 12-14-1908, 1-27-1910, 1-27-1912, 2-29-1912, 1-21-1913, 1-22-1913, 1-30-1913, and 1-31-1913.

Missouri Valley Era [1914-28]

Table with columns for date, location, and result. Rows include 1-22-1914, 1-23-1914, 1-30-1914, 1-31-1914, 1-28-1915, 1-29-1915, 2-10-1915, 2-11-1915, 2-17-1916, 2-18-1916, 1-20-1916, 1-21-1916, 1-23-1917, 1-24-1917, 2-2-1917, 2-3-1917, 1-30-1918, 1-31-1918, 3-4-1918, 3-5-1918, 2-6-1919, 2-7-1919, 2-27-1919, 2-28-1919, and 2-6-1920.

Table with columns for date, location, and result. Rows include 2-7-1920, 3-9-1920, 3-10-1920, 2-4-1921, 2-5-1921, 2-18-1921, 2-19-1921, 2-9-1922, 2-28-1922, 2-7-1923, 2-21-1923, 1-22-1924, 2-12-1924, 1-14-1925, 2-24-1925, 1-13-1926, 3-1-1926, 2-9-1927, 3-4-1927, 12-16-1927, and 3-7-1928.

Big Six Era (1929-47)

Table with columns for date, location, and result. Rows include 2-2-1929, 3-5-1929, 2-5-1930, 2-18-1930, 1-17-1931, 2-17-1931, 12-11-1931, 12-16-1931, 1-15-1932, 2-12-1932, 12-2-1932, 12-7-1932, 1-10-1933, 2-25-1933, 12-12-1933, 12-15-1933, 1-1-1934, 2-24-1934, 12-14-1934, 12-18-1934, 1-11-1935, 1-26-1935, 2-22-1935, 2-23-1935, 12-21-1935, 1-7-1936, 2-15-1936, 1-19-1937, 2-11-1937, 1-11-1938, 2-7-1938, 1-10-1939, 1-28-1939, 1-12-1940, 2-20-1940, 1-20-1941, 1-24-1942, 3-3-1942, 1-20-1943, 3-6-1943, 12-29-1943, 1-18-1944, 2-23-1944, 12-22-1944, 1-30-1945, 2-16-1945, 12-14-1945, 1-9-1946, 1-29-1946, 1-28-1947, and 2-20-1947.

OKLAHOMA SERIES CONT.

Table listing Oklahoma series results from 1-12-1980 to 3-13-1988, including home/away status and scores.

First Year of Bramlage Coliseum

Table listing the first year of Bramlage Coliseum from 2-1-1989 to 1-20-1996, including home/away status and scores.

Big 12 Era [1997-present]

Oklahoma leads 21-19

Table listing Big 12 Era results from 2-8-1997 to 2-19-2011, including home/away status and scores.

Double Round Robin Big 12 Era [2012-23]

Table listing Double Round Robin Big 12 Era results from 1-14-2012 to 3-1-2023, including home/away status and scores.

OKLAHOMA STATE



all-time series

K-State Leads 85-58 (86-58 with forfeit)

Table listing K-State leads from 1929-62, including Manhattan, Kan., Stillwater, Okla., and Neutral Sites.

Big 12 Era 19-23 (16-23 regular season)

Table listing Big 12 Era results from 1929-62, including Manhattan, Kan., Stillwater, Okla., Jerome Tang vs. Oklahoma State, Mike Boynton, Jr. vs. K-State, and Jerome Tang vs. Mike Boynton, Jr.

Table listing longest winning and losing streaks, current streak, and last 10 games.

Table listing points, margin, most, biggest win, fewest, and biggest loss.

Table listing individual game results from 1-21-1922 to 3-15-1958.

Big Eight Era [1959-96]

Table listing Big Eight Era results from 2-14-1959 to 2-16-1977.

Table listing individual game results from 1-18-1978 to 2-27-1988.

First Year of Bramlage Coliseum

Table listing the first year of Bramlage Coliseum from 1-25-1989 to 3-8-1996.

Big 12 Era [1997-present]

Oklahoma State leads 23-19

Table listing Big 12 Era results from 2-5-1997 to 2-18-2011.

Double Round Robin Big 12 Era [2012-23]

Table listing Double Round Robin Big 12 Era results from 1-21-2012 to 2-25-2023.

TCU



all-time series

K-State Leads 21-12

Table listing K-State leads from 1929-62, including Manhattan, Kan., Fort Worth, Texas, and Neutral Sites.

Big 12 Era 18-10 (14-8 regular season)

Table listing Big 12 Era results from 1929-62, including Manhattan, Kan., Fort Worth, Texas, Jerome Tang vs. TCU, Jaime Dixon vs. K-State, and Jerome Tang vs. Jaime Dixon.

Table listing longest winning and losing streaks, current streak, and last 10 games.

Table listing points, margin, most, biggest win, fewest, and biggest loss.

Table listing individual game results from 12-11-1947 to 3-10-1999.

Big 12 Era [1997-present]

Double Round Robin Big 12 Era [2012-23]

K-State leads 18-10

Table listing Big 12 Era results from 1-16-2013 to 3-9-2023.

TEXAS

all-time series



K-State Leads 24-22

In Manhattan, Kan. 11-10
 ■ Bramlage Coliseum 9-10 (9-10 in Big 12 era)
 In Austin, Texas 11-11
 ■ Moody Center 1-0 (1-0 in Big 12 era)
 Neutral Sites 2-1
 ■ In Kansas City 1-0
 ■ At Big 12 Championship 1-1
 ■ At T-Mobile Center 1-0
 Big 12 Era 19-22 (18-21 regular season)
 ■ In Manhattan, Kan. 9-10
 ■ In Austin, Texas 9-11
 Jerome Tang vs. Texas 1-1
 Home: 0-1 ■ Road: 1-0 ■ Big 12 Championship: 0-0
 Rodney Terry vs. K-State 1-1
 Home: 0-1 ■ Road: 1-0 ■ Big 12 Championship: 0-0
 Jerome Tang vs. Rodney Terry 1-1
 Home: 0-1 ■ Road: 1-0 ■ Big 12 Championship: 0-0
 Overtime 1-1
 Longest Winning Streak 5 (1971-84)
 Longest Losing Streak 5 (2020-22)
 Current Streak Texas, 1
 Last 10 Texas leads 7-3

Points	Margin
Most 116	Biggest Win 27
116-103, 1-3-2023	87-60, 12-8-1971
Fewest 41	Biggest Loss 41
41-63, 1-10-2001	63-104, 1-12-1997

12-8-1971	h	W	87 - 60
3-16-1972	n (ames)	W	66 - 55
12-6-1973	a	W	71 - 63
1-8-1983	a	W	51 - 43
1-4-1984	h	W	64 - 54

Big 12 Era [1997-present]

Texas leads 22-19

1-12-1997	a	L	63 - 104
2-11-1998	h	W	81 - 77
1-16-1999	a	L	59 - 65
3-4-2000	h	L	70 - 99
1-10-2001	a	L	41 - 63
1-30-2002	h	W	71 - 70
3-4-2003	a	L	60 - 74
3-6-2004	h	W	58 - 48
2-12-2005	a	L OT	72 - 75
2-22-2006	h	L	64 - 65
2-3-2007	a	W	73 - 72
2-25-2008	h	L	65 - 74
1-31-2009	a	W OT	85 - 81
3-12-2009	n (okc)^	L	58 - 61
1-18-2010	h	W	71 - 62
2-28-2011	a	W	75 - 70

Double Round Robin Big 12 Era [2012-23]

1-18-2012	h	W	84 - 80
2-11-2012	a	L	64 - 75
1-30-2013	h	W	83 - 57
2-23-2013	a	W	81 - 69
3-14-2013	n (kc)^	W	66 - 49
1-21-2014	a	L	64 - 67
2-8-2014	h	W	74 - 57
2-7-2015	h	L	57 - 61
3-7-2015	a	L	49 - 62
1-5-2016	a	L	57 - 60
2-22-2016	h	L	70 - 71
12-30-2016	h	W	65 - 62
2-18-2017	a	W	64 - 61
2-7-2018	a	W	67 - 64
2-21-2018	h	W	58 - 48
1-2-2019	h	L	47 - 67
2-12-2019	a	W	71 - 64
1-11-2020	a	L	50 - 64
2-22-2020	h	L	59 - 70
1-16-2021	a	L	67 - 82
2-9-2021	h	L	77 - 80
1-4-2022	h	L	57 - 70
1-18-2022	a	W	66 - 65
1-3-2023	a	W	116 - 103
2-4-2023	h	L	66 - 69

TEXAS TECH

all-time series



K-State Leads 26-24

In Manhattan, Kan. 18-5
 ■ Bramlage Coliseum 14-5 (14-5 in Big 12 era)
 In Lubbock, Texas 7-16
 ■ United Supermarket Arena 4-14 (4-14 in Big 12 era)
 Neutral Sites 1-1
 ■ In Kansas City 0-0
 ■ At Big 12 Championship 1-1
 ■ At T-Mobile Center 0-0
 Big 12 Era 19-21 (18-20 regular season)
 ■ In Manhattan, Kan. 14-5
 ■ In Lubbock, Texas 4-15
 Jerome Tang vs. Texas Tech 1-1
 Home: 1-0 ■ Road: 0-1 ■ Big 12 Championship: 0-0
 Grant McCasland vs. K-State 0-0
 Home: 0-0 ■ Road: 0-0 ■ Big 12 Championship: 0-0
 Jerome Tang vs. Grant McCasland 0-0
 Home: 0-0 ■ Road: 0-0 ■ Big 12 Championship: 0-0
 Overtime 0-0
 Longest Winning Streak 10 (2009-15)
 Longest Losing Streak 5 (2004-07)
 Current Streak Texas Tech, 1
 Last 10 Texas Tech leads 7-3

Points	Margin
Most 90	Biggest Win 34
90-84, 12-3-1956	94-60, 1-15-2011
Fewest 47	Biggest Loss 25
47-64, 2-4-2015	49-74, 1-6-2002

12-6-1955	h	W	89 - 70
12-3-1956	a	W	90 - 84
12-16-1965	h	W	74 - 68
12-16-1966	a	W	66 - 58
12-7-1974	h	W	88 - 65
11-29-1975	a	L	58 - 66
12-7-1985	h	W	80 - 57
12-4-1986	a	W	73 - 72

Big 12 Era [1997-present]

Texas Tech leads 21-19

1-18-1997	h	L	64 - 73
3-6-1997	n (kc)^	L	57 - 73
1-21-1998	a	L	76 - 79
1-9-1999	h	W	82 - 63
2-26-2000	a	L	64 - 75
2-18-2001	h	W	73 - 54
1-6-2002	a	L	49 - 74
1-11-2003	h	W	68 - 44
2-14-2004	a	L	71 - 82
1-12-2005	h	L	76 - 79
2-15-2006	a	L	56 - 70
3-9-2006	n (dal)^	L	65 - 73
1-8-2007	h	L	52 - 62
3-9-2007	n (kc)^	W	66 - 45
2-13-2008	a	L	75 - 84
2-11-2009	h	W	85 - 73
2-23-2010	a	W	83 - 64
1-15-2011	h	W	94 - 60

Double Round Robin Big 12 Era [2012-23]

1-25-2012	a	W	69 - 47
2-7-2012	h	W	65 - 46
2-5-2013	a	W	68 - 59
2-25-2013	h	W	75 - 55
1-28-2014	h	W	66 - 58
2-25-2014	a	W	60 - 56
1-14-2015	h	W	58 - 51
2-4-2015	a	L	47 - 64
1-12-2016	h	W	83 - 70
3-5-2016	a	L	71 - 80
1-10-2017	a	L	65 - 66
3-4-2017	h	W	61 - 48
1-6-2018	a	L	58 - 74
2-10-2018	h	L	47 - 66
1-5-2019	a	L	57 - 63
1-22-2019	h	W	58 - 45
1-14-2020	h	L	63 - 77
2-19-2020	a	L	62 - 69
1-5-2021	a	L	71 - 82
2-6-2021	h	L	62 - 73
1-15-2022	h	W	62 - 51
2-28-2022	a	L	68 - 73
1-21-2023	h	W	68 - 58
2-11-2023	a	L	63 - 71

WEST VIRGINIA

all-time series



West Virginia Leads 16-10

In Manhattan, Kan. 7-4
 ■ Bramlage Coliseum 7-4 (7-4 in Big 12 era)
 In Morgantown, W.Va. 3-9
 ■ WVU Coliseum 2-9 (2-9 in Big 12 era)
 Neutral Sites 0-3
 ■ In Kansas City 0-2
 ■ At Big 12 Championship 0-2
 ■ At T-Mobile Center 0-2
 Big 12 Era 9-15 (9-13 regular season)
 ■ In Manhattan, Kan. 7-4
 ■ In Morgantown, W.Va. 2-9
 Jerome Tang vs. West Virginia 1-1
 Home: 1-0 ■ Road: 0-1 ■ Big 12 Championship: 0-0
 Josh Eilert vs. K-State 0-0
 Home: 0-0 ■ Road: 0-0 ■ Big 12 Championship: 0-0
 Jerome Tang vs. Josh Eilert 0-0
 Home: 0-0 ■ Road: 0-0 ■ Big 12 Championship: 0-0
 Overtime 1-1
 Longest Winning Streak 3 (2013-14)
 Longest Losing Streak 5 (2014-16)
 Current Streak West Virginia, 1
 Last 10 West Virginia leads 6-4

Points	Margin
Most 84	Biggest Win 22
84-68, 1-18-2020	78-56, 1-18-2014
Fewest 43	Biggest Loss 38
43-65, 2-27-2021	51-89, 2-3-2018

12-12-1949	a	W	49 - 44
12-8-2011	n (wich)	L	20Ts 80 - 85

Big 12 Era [1997-present]

Double Round Robin Big 12 Era [2012-23]
 West Virginia leads 15-9

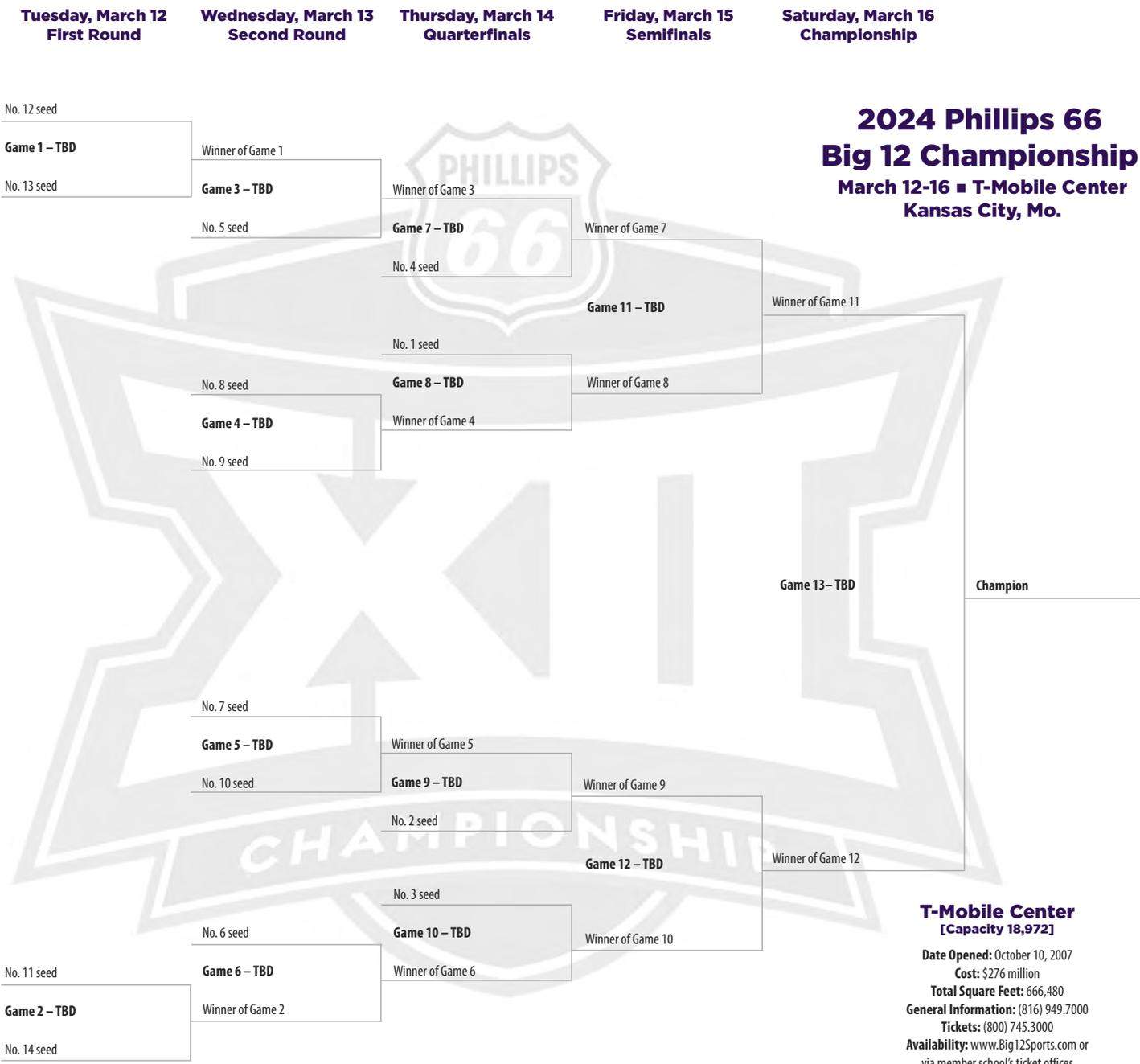
1-12-2013	a	W	65 - 64
2-18-2013	h	W	71 - 61
1-18-2014	h	W	78 - 56
2-1-2014	a	L	71 - 81
1-27-2015	h	L	59 - 65
2-11-2015	a	L	72 - 76
1-2-2016	h	L	20Ts 83 - 87
1-26-2016	a	L	55 - 70
1-21-2017	h	W	79 - 75
2-11-2017	a	L	66 - 85
3-10-2017	n (kc)^	L	50 - 51
1-1-2018	h	L	69 - 77
2-3-2018	a	L	51 - 89
1-9-2019	h	W	71 - 69
2-18-2019	a	W	65 - 51
1-18-2020	h	W	84 - 68
2-1-2020	a	L	57 - 66
1-23-2021	h	L	47 - 69
2-27-2021	a	L	43 - 65
1-8-2022	a	L	68 - 71
2-14-2022	h	W	78 - 73
3-9-2022	n (kc)^	h	67 - 73
12-31-2022	h	W OT	82 - 76
3-4-2023	a	L	81 - 89

KEY

- later forfeited
- + NCAA Tournament
- # NIT
- % Big 6/7/8 Holiday Tournament
- ^ Big 8/12 Championship
- **Used experimental rules (according to AP recaps)

2024 Phillips 66 Big 12 Championship

March 12-16 ■ T-Mobile Center
Kansas City, Mo.



T-Mobile Center [Capacity 18,972]

Date Opened: October 10, 2007
Cost: \$276 million
Total Square Feet: 666,480
General Information: (816) 949.7000
Tickets: (800) 745.3000
Availability: www.Big12Sports.com or via member school's ticket offices

Championship History

Year	Championship Game (seed)	Year	Championship Game (seed)	Year	Championship Game (seed)	Year	Championship Game (seed)
1997	(1) Kansas 87, (10) Missouri 60 MOP: Paul Pierce, Kansas	2006	(2) Kansas 80, (1) Texas 68 MOP: Mario Chalmers, Kansas	2015	(2) Iowa State 70, (1) Kansas 66 MOP: Georges Niang, Iowa State	1997, 1998, 1999, 2006, 2007, 2008, 2010, 2011, 2013, 2016, 2018, 2022	■ Kansas [12]
1998	(1) Kansas 72, (3) Oklahoma 58 MOP: Paul Pierce, Kansas	2007	(1) Kansas 88, (2) Texas 84 (OT) MOP: Kevin Durant, Texas	2016	(1) Kansas 81, (2) West Virginia 71 MOP: Devonte' Graham, Kansas	2000, 2014, 2015, 2017, 2019	■ Iowa State [5]
1999	(3) Kansas 53, (5) Oklahoma State 37 MOP: Jeff Boschee, Kansas	2008	(2) Kansas 84, (1) Texas 74 MOP: Brandon Rush, Kansas	2017	(4) Iowa State 80, (2) West Virginia 74 MOP: Monte Morris, Iowa State	2009, 2012	■ Oklahoma [3]
2000	(1) Iowa State 70, (3) Oklahoma 58 MOP: Marcus Fizer, Iowa State	2009	(3) Missouri 73, (9) Baylor 60 MOP: DeMarre Carroll, Missouri	2018	(1) Kansas 81, (3) West Virginia 70 MOP: Malik Newman, Kansas	2007, 2002, 2003	■ Oklahoma State [2]
2001	(3) Oklahoma 54, (4) Texas 45 MOP: Nolan Johnson, Oklahoma	2010	(1) Kansas 72, (2) K-State 64 MOP: Sherron Collins, Kansas	2019	(5) Iowa State 78, (3) Kansas 66 MOP: Marial Shayok, Iowa State	2004, 2005	■ Missouri [2]
2002	(2) Oklahoma 64, (1) Kansas 55 MOP: Hollis Price, Oklahoma	2011	(1) Kansas 85, (2) Texas 73 MOP: Marcus Morris, Kansas	2020	cancelled due to COVID-19	2009, 2012	■ Texas [2]
2003	(2) Oklahoma 49, (5) Missouri 47 MOP: Hollis Price, Oklahoma	2012	(2) Missouri 90, (4) Baylor 75 MOP: Kim English, Missouri	2021	(3) Texas 91, (5) Oklahoma State 86 MOP: Matt Coleman, Texas	2021, 2023	
2004	(1) Oklahoma State 65, (2) Texas 49 MOP: Tony Allen, Oklahoma State	2013	(1) Kansas 70, (2) K-State 54 MOP: Jeff Withey, Kansas	2022	(1) Kansas 74, (3) Texas Tech 65 MOP: Ochai Agbaji, Kansas		
2005	(3) Oklahoma State 72, (4) Texas Tech 68 MOP: Joey Graham, Oklahoma State	2014	(4) Iowa State 74, (7) Baylor 65 MOP: DeAndre Kane, Iowa State	2023	(2) Texas 76, (1) Kansas 56 MOP: Dylan Disu, Texas		

Future Championship Sites
2025: TBD [T-Mobile Center, Kansas City]
2026: TBD [T-Mobile Center, Kansas City]
2027: TBD [T-Mobile Center, Kansas City]

Annual Home Attendance


Year	Total	Avg.	Gms	Sellouts	Rank\$
1950-51	148,647	11,434	13	n/a	n/a
1951-52	127,541	11,595	11	n/a	n/a
1952-53	117,198	11,720	10	n/a	n/a
1953-54	89,823	9,980	9	n/a	n/a
1954-55	92,684	9,268	10	n/a	n/a
1955-56	89,562	8,956	10	n/a	n/a
1956-57	96,305	8,755	11	n/a	n/a
1957-58	100,458	10,046	10	n/a	n/a
1958-59	118,442	10,767	11	n/a	n/a
1959-60	111,119	9,259	12	n/a	n/a
1960-61	116,586	10,599	11	n/a	n/a
1961-62	112,750	11,209	10	n/a	n/a
1962-63	124,750	11,341	11	n/a	n/a
1963-64	122,622	11,147	11	n/a	n/a
1964-65	124,792	11,345	11	n/a	n/a
1965-66	127,736	11,612	11	n/a	n/a
1966-67	127,945	11,631	11	n/a	n/a
1967-68	129,962	11,815	11	n/a	n/a
1968-69	133,831	12,166	11	n/a	n/a
1969-70	129,668	11,790	11	n/a	10
1970-71	130,652	10,888	12	n/a	—
1971-72	126,663	11,515	11	7	—
1972-73	134,170	11,181	12	9	—
1973-74	142,193	10,937	13	12	—
1974-75	125,837	10,486	12	6	—
1975-76	137,020	10,540	13	9	—
1976-77	143,416	11,032	13	9	—
1977-78	143,715	11,055	13	10	22
1978-79	133,130	10,240	13	10	—
1979-80	172,860	10,804	16	12	21
1980-81	167,560	9,856	17	11	—
1981-82	194,970	10,832	18	12	22
1982-83	151,210	10,081	15	7	—
1983-84	121,420	8,094	15	1	—
1984-85	116,793	7,300	16	0	—
1985-86	108,390	7,742	14	0	—
1986-87	118,936	9,149	13	3	—
1987-88	140,270	10,790	13	7	—
Bramlage Coliseum Era					
1988-89	181,688	12,978	14	9	21
1989-90	187,246	12,483	15	8	—
1990-91	161,641	11,546	14	3	—
1991-92	163,016	9,589	17	1	—
1992-93	153,162	10,211	15	3	—
1993-94	166,957	9,275	18	2	—
1994-95	136,589	9,756	14	1	—
1995-96	100,937	7,210	14	1	—
1996-97	123,724	8,248	15	1	—
1997-98	119,989	8,571	14	1	—
1998-99	156,072	9,181	17	1	—
1999-2000	125,036	8,336	15	1	—
2000-01	107,216	7,148	15	0	—
2001-02	100,557	5,915	17	0	—
2002-03	114,510	7,157	16	2	—
2003-04	117,544	7,347	16	0	—
2004-05	135,176	7,510	18	1	—
2005-06	130,296	7,664	17	2	—
2006-07	209,123	12,301	18	6	26
2007-08	212,987*	12,529	17	9	25
2008-09	172,750*	9,092	19	3	—
2009-10	202,020*	11,884	17	14	31
2010-11	227,738*	12,652	18	15	26
2011-12	204,527*	12,783	16	14	25
2012-13	225,503*	12,528	18	7	24
2013-14	206,123	12,125	17	6	29
2014-15	213,337*	12,549	17	9	26
2015-16	214,252*	11,903	18	4	32
2016-17	195,111*	11,477	17	4	29
2017-18	156,801*	8,711	18	1	—
2018-19	170,232*	10,640	16	3	35
2019-20	143,881*	8,463	17	0	—
^2020-21	12,308	821	18	—	—
2021-22	98,978	6,186	16	0	—
2022-23	163,135*	9,596	17	8	40

SNCAA Attendance Rankings date back to 1970.

*Attendance figures includes a home game at the T-Mobile Center in Kansas City, Mo., and/or INTRUST Bank Arena in Wichita, Kan.

^Attendance for the 2020-21 season was limited due to the COVID-19 pandemic. No general public were allowed for the first 3 games in November 2020, while the attendance was capped at 15% capacity (1,879) for the last 15 home games.

■ Capacity at Bramlage Coliseum has changed over the years due to facility upgrades and changes and is currently listed at 11,000 for the 2022-23 season. It was adjusted to 11,010 after seating changes for the 2023-24 season.



SOLD OUT CROWD AT BRAMLAGE COLISEUM

Single Game

All Games

1.	^39,417	vs. Xavier (3/16/1990)	_____	L, 79-87
Site: Hoosier Dome, Indianapolis, Ind.				
2.	^31,632	vs. Kansas (3/27/1988)	_____	L, 58-71
Site: Silverdome, Pontiac, Mich.				
3.	^31,309	vs. Purdue (3/25/1988)	_____	W, 73-70
Site: Silverdome, Pontiac, Mich.				
4.	23,901	vs. North Carolina (12/23/1989)	_____	L, 63-79
Site: Charlotte Coliseum, Charlotte, N.C.				
5.	22,652	at BYU (12/3/1971)	_____	L, 72-78
Site: Marriott Center, Provo, Utah				
	22,652	vs. Pacific (12/4/1971)	_____	W, 80-75
Site: Marriott Center, Provo, Utah				
7.	22,159	at Saint Louis (2/28/1998)	_____	W, 67-63
Site: Trans World Dome, St. Louis, Mo.				
8.	^19,680	vs. Florida Atlantic (3/25/2023)	_____	L, 76-79
Site: Madison Square Garden, New York City, N.Y.				
9.	^19,624	vs. Michigan State (3/23/2023)	_____	W, 98-93 (OT)
Site: Madison Square Garden, New York City, N.Y.				
10.	19,256	vs. Kansas (3/16/2013)	_____	L, 54-70
Site: T-Mobile Center, Kansas City, Mo.				

All Home Games

1.	+18,422	vs. UNLV (12/21/2010)	_____	L, 59-63
2.	+17,699	vs. Florida A&M (12/17/2007)	_____	W, 87-60
3.	+16,685	vs. Alabama (12/17/2011)	_____	W, 71-58
4.	+16,303	vs. Florida (12/22/2012)	_____	W, 67-61
5.	+14,884	vs. Texas A&M (12/20/2014)	_____	W, 71-64
6.	+14,062	vs. Vanderbilt (12/22/2018)	_____	W, 69-58
7.	14,028	vs. Long Island (1/31/1951)	_____	W, 85-65
8.	13,762	vs. Kansas (2/22/1992)	_____	L, 52-54
9.	13,685	vs. Kansas (1/27/1990)	_____	L, 57-85
10.	13,662	vs. Kansas (2/24/1951)	_____	W, 65-51

All Road Games

1.	22,652	at BYU (12/3/1971)	_____	L, 72-78
2.	22,159	at Saint Louis (2/28/1998)	_____	W, 67-63
3.	17,200	at Kansas (3/6/1974)	_____	L, 55-60
4.	17,000	at Kansas (2/24/1968)	_____	W, 64-61
	17,000	at Kansas (3/7/1970)	_____	L, 79-82
	17,000	at Kansas (1/23/1973)	_____	W, 77-68
7.	16,767	at Memphis (12/30/2000)	_____	L, 58-81
8.	16,727	at Texas (1/31/2009)	_____	W, 85-81 (OT)
9.	16,613	at Louisville (1/5/1980)	_____	L, 73-85
10.	16,687	at Indiana (12/10/1985)	_____	L, 71-78

^NCAA Tournament Game

+Played at the T-Mobile Center in Kansas City, Mo.

Bramlage Coliseum Games

1.	13,762	vs. Kansas (2/22/1992)	_____	L, 52-54
2.	13,685	vs. Kansas (1/27/1990)	_____	L, 57-85
3.	13,597	vs. Missouri (3/1/1989)	_____	W, 76-75
4.	13,586	vs. Kansas (1/18/1989)	_____	L, 74-75 (OT)
5.	13,584	vs. Kansas (1/18/1993)	_____	L, 65-71
6.	13,580	vs. Oklahoma (2/19/1994)	_____	W, 89-76
7.	13,573	vs. Missouri (2/8/1990)	_____	W, 65-58
8.	13,553	vs. Kansas (2/12/1994)	_____	L, 56-65
9.	13,536	vs. Oklahoma State (2/25/1989)	_____	W, 69-62
10.	13,520	vs. Nebraska (3/3/1990)	_____	W, 80-57

Ahearn Field House Games

1.	14,028	vs. Long Island (1/31/1951)	_____	W, 85-65
2.	13,662	vs. Kansas (2/24/1951)	_____	W, 65-51
3.	13,579	vs. Marquette (1/10/1953)	_____	W, 88-72
4.	13,440	vs. Oklahoma (3/5/1951)	_____	W, 87-48
5.	13,201	vs. Colorado (1/27/1951)	_____	W, 63-42
6.	13,111	vs. Kansas (2/14/1970)	_____	W, 71-68
7.	13,106	vs. Kansas (1/14/1956)	_____	L, 86-91
8.	13,068	vs. Kansas (1/26/1952)	_____	W, 81-64
9.	13,031	vs. Nebraska (2/21/1970)	_____	W, 69-62
10.	12,924	vs. Indiana (12/13/1952)	_____	W, 82-80

Highest Total Home Attendance

1.	227,738	2010-11*	_____	18 gms
2.	225,503	2012-13*	_____	18 gms
3.	213,337	2014-15*	_____	17 gms
4.	214,252	2015-16*	_____	18 gms
5.	212,987	2007-08*	_____	17 gms
6.	209,123	2006-07	_____	17 gms
7.	206,123	2013-14	_____	17 gms
8.	204,527	2011-12*	_____	16 gms
9.	202,020	2009-10*	_____	17 gms
10.	195,111	2016-17*	_____	17 gms

Highest Average Home Attendance

1.	12,978	1988-89 [181,688]	_____	14 gms
2.	12,783	2011-12 [204,527]*	_____	16 gms
3.	12,652	2010-11 [227,738]*	_____	18 gms
4.	12,549	2014-15 [213,337]*	_____	17 gms
5.	12,529	2007-08 [212,987]*	_____	17 gms
6.	12,528	2012-13 [225,503]*	_____	18 gms
7.	12,301	2006-07 [209,123]	_____	17 gms
8.	12,166	1968-69 [133,831]	_____	11 gms
9.	12,125	2013-14 [206,123]	_____	17 gms
10.	11,903	2015-16 [214,252]*	_____	18 gms

Largest Comebacks

Largest Deficit Overcome To Win

Table with columns: Rank, Score, Team, Opponent, Result, Date. Lists 26 games where a team overcame a large deficit to win.

■ 11 has been done 14 times (most recently vs. Omaha, 12/29/2020)

At Home

Table listing 17 games where a team overcame a large deficit to win at home.

On the Road

Table listing 17 games where a team overcame a large deficit to win on the road.

At A Neutral Site

Table listing 3 games where a team overcame a large deficit to win at a neutral site.

Largest Halftime Deficit Overtime to Win

Table listing 14 games where a team overcame a large halftime deficit to win in overtime.

At Home

Table listing 7 games where a team overcame a large halftime deficit to win at home in overtime.

On the Road

Table listing 9 games where a team overcame a large halftime deficit to win on the road in overtime.

At A Neutral Site

Table listing 5 games where a team overcame a large halftime deficit to win at a neutral site in overtime.

Largest Halftime Lead

Table listing 19 games where a team held a large halftime lead and maintained it to win.

Largest Halftime Deficit

Table listing 17 games where a team had a large halftime deficit but still won.

Largest Lead Blown in a Loss

Table listing 16 games where a team had a large lead but lost the game.

Largest Halftime Lead Blown in a Loss

Table listing 29 games where a team had a large halftime lead but lost the game.

Buzzer Beaters

Here is a look at games that were decided on a made shot within the final six seconds. Information taken from play-by-plays since 1976-77.

Kansas State 75, Wichita State 74

Dec. 12, 1976, at Manhattan, Kan.
Bob Zender made jumper at :04.0

Oklahoma 56, Kansas State 55

Feb. 2, 1980, at Norman, Okla.
Aaron Curry made tip-in at :03.0

Kansas 48, Kansas State 46

Feb. 16, 1980, at Manhattan, Kan.
Booty Neal made lay-up at :03.0

Louisville 71, Kansas State 69 (OT)

March 8, 1980, at Lincoln, Neb. // NCAA Midwest Second Round
Tony Branch made two free throws at :02.0

Kansas State 47, Arkansas 46

Dec. 27, 1980, at Kansas City, Mo.
Ed Nealy made free throw of a 1-on-1 at :01.0

Kansas State 50, Oregon State 48

March 14, 1981, at Los Angeles, Calif. // NCAA West Second Round
Rolando Blackman made jumper at :02.0

Oklahoma 64, Kansas State 62

Feb. 9, 1983, at Manhattan, Kan.
Wayman Tisdale made jumper at :02.0

Missouri 49, Kansas State 37

March 1, 1983, at Manhattan, Kan.
Jon Sundvold made jumper at :01.0

Indiana 56, Kansas State 53 (OT)

Dec. 21, 1983, at Bloomington, Ind.
Chuck Franz made jumper and free throw at :03.0

Kansas 63, Kansas State 61

Feb. 25, 1984, at Manhattan, Kan.
Carl Henry made jumper at :03.0

Kansas State 41, Nebraska 39

March 7, 1984, at Lincoln, Neb.
Tom Alfaro made jumper at :03.0

Oregon State 56, Kansas State 55

Jan. 12, 1985, at Manhattan, Kan.
Eric Knox made free throw at :02.0

Wichita State 63, Kansas State 60

Dec. 13, 1986, at Wichita, Kan.
Dwight Praylow made lay-up and free throw at :02.0

Kansas State 90, Oklahoma 89

Feb. 27, 1987, at Norman, Okla.
Mitch Richmond made 18-foot jumper at :02.0

Kansas State 65, Nebraska 63

Feb. 6, 1988, at Manhattan, Kan.
Charles Bledsoe made two free throws at :02.0

Kansas State 76, Missouri 75

Mar. 1, 1989, at Manhattan, Kan.
Tony Massop made tip-in at :01.0

Kansas State 71, Florida State 70

Nov. 24, 1989, at Anchorage, Alaska // Great Alaska Shootout
Tony Massop made put-back at :00.0

Kansas State 93, Iowa State 90

Feb. 17, 1990, at Ames, Iowa
Askia Jones made 3-pointer at :01.0

Kansas 54, Kansas State 52

Feb. 22, 1992, at Manhattan, Kan.
Steve Woodberry made 15-foot jumper at :00.0

Kansas State 73, Ohio 72

Dec. 8, 1992, at Manhattan, Kan.
Vincent Jackson banked in 10-foot jumper at :04.0

Kansas State 62, Oklahoma 61

Feb. 3, 1993, at Manhattan, Kan.
Anthony Beane made two free throws at :03.0

Kansas State 68, Iowa State 66

Feb. 10, 1993, at Manhattan, Kan.
Anthony Beane made 12-foot jumper at :01.0

Kansas State 47, Nebraska 45

Mar. 12, 1993, at Kansas City, Mo. // 1993 Big Eight Tournament
Askia Jones made jumper at :01.0

**Kansas State 59, Texas State 58**

Dec. 17, 1993, at Honolulu, Hawaii // Hawai'i Nike Festival
Askia Jones made 12-foot jumper at :02.0

Kansas State 69, Saint Louis 68

Dec. 1, 1999, at Manhattan, Kan.
Tony Kitt made two free throws :03.0

Kansas State 69, Tennessee State 67

Nov. 28, 2000, at Manhattan, Kan.
Phineas Atchison made jumper at :04.0

Kansas State 69, UTRGV 68

Jan. 2, 2001, at Manhattan, Kan.
Matt Siebrandt made free throw at :02.0

Mississippi 67, Kansas State 65

Nov. 24, 2001, at Manhattan, Kan.
Jason Harrison makes both free throws at :01.0

Iowa State 73, Kansas State 71

Feb. 23, 2002, at Ames, Iowa
Omar Bynum made jump shot at :01.0

Kansas State 74, Baylor 73 (OT)

March 7, 2002, at Kansas City, Mo. // 2002 Big 12 Tournament
Matt Siebrandt made free throw at :01.0

Colorado 77, Kansas State 76

March 13, 2003, at Dallas, Texas // 2003 Big 12 Tournament
James Wright made 3-pointer at :01.0

Kansas State 68, Gardner-Webb 65

Nov. 29, 2003, at Manhattan, Kan.
Jarrett Hart made 3-pointer at :01.0

Colorado 82, Kansas State 81

Feb. 7, 2004, at Boulder, Colo.
Jayson Obazuaye made lay-up at :03.0

Kansas State 64, Wyoming 61

Dec. 11, 2004, at Casper, Wyo.
Fred Peete made lay-up and free throw at :01.0

Texas Tech 79, Kansas State 76

Jan. 12, 2005, at Manhattan, Kan.
Curtis Marshall made 3-pointer at :02.0

Oklahoma 69, Kansas State 68

Feb. 19, 2005, at Manhattan, Kan.
Drew Lavender made lay-up at :00.0

Kansas State 84, Oklahoma 82

Jan. 12, 2008, at Norman, Okla.
Michael Beasley made lay-up at :03.0

Iowa 65, Kansas State 63

Nov. 29, 2008, at Las Vegas, Nev. // Las Vegas Invitational
Cyrus Tate made lay-up at :01.0

Kansas State 86, Iowa State 85

Feb. 5, 2011, at Ames, Iowa
Jacob Pullen made lay-up at :02.0

Kansas State 64, Baylor 61

March 2, 2013 at Waco, Texas
Rodney McGruder made 3-pointer at :01.0

Texas 67, Kansas State 64

Jan. 21, 2014 at Austin, Texas
Jonathan Holmes made 3-pointer at :01.0

Texas Southern 58, Kansas State 56

Dec. 28, 2014 at Manhattan, Kan.
Jason Carter made jumper at :00.0

Kansas State 66, Oklahoma 63 (OT)

Jan. 10, 2015 at Norman, Okla.
Marcus Foster made 3-pointer at :04.0

Kansas State 59, Oklahoma 56

Feb. 14, 2015 at Manhattan, Kan.
Marcus Foster made 3-pointer at :05.0

Kansas State 68, Georgia 66

Dec. 4, 2015 at Athens, Ga.
Dean Wade made jumper at :06.0

Maryland 69, Kansas State 68

Nov. 26, 2016 at Brooklyn, N.Y.
Melo Trimble made layup at :06.0

Kansas 90, Kansas State 88

Jan. 3, 2017 at Lawrence, Kan.
Svi Mykhailiuk made layup at :01.0

Kansas State 56, Baylor 54

Feb. 4, 2017 at Waco, Texas
D.J. Johnson block at :01.0

Kansas State 64, Texas 61

Feb. 18, 2017 at Austin, Texas
D.J. Johnson 3-point play at :01.0

Kansas State 58, Iowa State 57

Jan. 12, 2019 at Ames, Iowa
Barry Brown, Jr. made layup at :04.0

TCU 59, Kansas State 57

Jan. 7, 2020 at Manhattan, Kan.
Kevin Samuel made tip-in layup at :02.0

K-State 71, Oklahoma State 68

Feb. 2, 2022 at Manhattan, Kan.
Nijel Pack made 3-pointer at :02.0

Oklahoma State 82, K-State 79 (OT)

Feb. 19, 2022 at Stillwater, Okla.
Avery Anderson III made 3-pointer at :03.0

K-State 61, LSU 59 (OT)

Nov. 23, 2022, at George Town, Cayman Islands // Cayman Islands Classic
Keyontae Johnson jumper at :05.0

Weekly Rankings in The Associated Press Poll [1949-present]

Following is a look at Kansas State's week-by-week ranking in The Associated Press poll since it began in January 20, 1949 with an original poll of 20 teams. From the 1961-62 season through 1967-68 season, there was only a Top 10. It expanded again to 20 teams from 1968-69 through 1988-89. The Top 25 began in 1989-90, and it has stayed at that number ever since.

Year	PS	1	2	3	4	5	6	7	8	9	10	11	12	13	14	15	16	17	18	19	Dates
1949-50	NP	20	-	13	12	11	10	14	13	12											Jan. 5-Mar. 7
1950-51	NP	20	-	9	9	10	9	7	4	3	5	4	4								Dec. 19-Mar. 7
1951-52	NP	5	5	8	9	7	9	7	2	2	2	2	3	3							Dec. 10-Mar. 4
1952-53	NP	2	5	1	1	1	4	5	5	10	8	9	8	8	12						Dec. 16-Mar. 24
1953-54	NP	8	-	-	-	-	-	-	-	-	-	-	-	-	-						Dec. 8-Mar. 23
1955-56	NP	-	-	-	-	-	-	-	-	-	-	-	-	17	-						Dec. 6-Mar. 6
1956-57	NP	14	10	-	-	-	-	-	-	-	-	17	12	-	-						Dec. 11-Mar. 12
1957-58	NP	5	3	3	3	4	2	3	4	4	1	1	1	1	3						Dec. 10-Mar. 11
1958-59	NP	3	3	4	3	4	4	3	3	3	3	4	2	2	1						Dec. 9-Mar. 9
1959-60	NP	-	-	-	-	-	-	15	-	-	-	-	-	-	-						Dec. 22-Mar. 8
1960-61	NP	20	12	12	-	9	10	-	10	7	6	8	7	4							Dec. 13-Mar. 7
1961-62	8	4	5	4	5	4	4	4	4	4	4	3	3	6							Dec. 19-Mar. 13
1964-65	8	-	-	-	-	-	-	-	-	-	-	-	-	-	-						Dec. 8-Mar. 9
1965-66	10	-	-	-	-	-	-	-	-	-	-	-	-	-	-						Dec. 7-Mar. 8
1969-70	-	-	-	-	-	-	-	17	19	18	-	18	17	16	-						Dec. 9-Mar. 10
1972-73	17	16	20	17	16	18	17	14	18	18	18	15	13	16	11	9					Dec. 5-Mar. 13
1973-74	-	13	15	13	18	-	-	-	-	-	-	-	18	-	-	-	-	-	-	-	Dec. 4-Mar. 27
1974-75	-	-	-	-	-	-	-	-	-	-	-	-	-	-	-	17	15	15			Dec. 3-Apr. 2
1975-76	14	18	-	-	-	-	-	-	-	-	-	-	-	-	-	-	-	-	-	-	Dec. 2-Mar. 16
1976-77	-	-	-	-	-	-	-	-	-	-	-	-	-	-	-	-	-	16			Nov. 30-Mar. 15
1977-78	-	-	-	19	-	-	-	-	-	-	-	-	-	-	-	-	-	-	-	-	Nov. 29-Mar. 13
1979-80	-	-	-	-	-	-	-	-	20	-	19	-	-	-	-	-	-	-	-	-	Dec. 4-Mar. 4
1981-82	-	-	-	-	-	-	-	18	14	19	15	18	-	17	-	-	-	-	-	-	Dec. 1-Mar. 9
1987-88	-	-	-	-	-	-	-	-	-	-	-	14	-	-	-	-	20				Dec. 1-Mar. 15
1992-93	-	-	-	-	-	-	-	-	-	-	-	-	23	-	-	-	-	-	-	-	Nov. 23-Mar. 15
2007-08	25	22	18	25	-	-	-	-	-	-	-	-	22	20	18	24	-	-	-	-	Nov. 12-Mar. 31
2009-10	-	-	-	-	-	17	12	12	11	13	10	11	10	9	7	6	5	9	7		Nov. 11-Mar. 15
2010-11	3	4	5	5	6	11	17	17	21	-	-	-	-	-	-	-	-	19	21		Nov. 8-Mar. 14
2011-12	-	-	-	-	-	-	-	-	23	18	25	22	-	-	-	-	-	-	-	-	Nov. 7-Mar. 12
2012-13	-	-	-	-	-	-	-	25	25	18	16	11	18	13	10	13	13	9	11	12	Nov. 5-Mar. 18
2013-14	-	-	-	-	-	-	-	-	-	25	-	22	-	-	-	-	-	-	-	-	Nov. 4-Mar. 10
2016-17	-	-	-	-	-	-	-	-	-	-	25	-	-	-	-	-	-	-	-	-	Oct. 31-Mar. 13
2018-19	12	12	12	12	16	25	-	-	-	-	-	-	-	-	18	23	16	18	15	18	Oct. 22-Mar. 18
2022-23	-	-	-	-	-	-	-	-	-	-	11	13	5	7	12	12	14	11	12	15	Oct. 30-Mar. 13

Wins vs. AP Top 5 Teams

vs. No. 1 [5]

- K-State 65, No. 1 Missouri 58, 2/8/1990
- K-State 68, at No. 1 Kansas 64, 1/17/1994
- K-State 71, No. 1 Texas 62, 1/18/2010
- K-State 84, No. 1 Kansas 68, 2/14/2011
- K-State 80, No. 1 Oklahoma, 2/6/2016

vs. No. 2 [8]

- No. 7 K-State 81, No. 2 Kansas 64, 1/26/1952
- No. 4 K-State 79, No. 2 Kansas 75 (2 OTs), 2/3/1958
- No. 3 K-State 83, No. 2 Cincinnati 80 (2 OTs), 3/14/1958
- K-State 50, No. 2 Oregon State 48, 3/14/1981
- No. 22 K-State 84, No. 2 Kansas 75, 1/30/2008
- K-State 56, at No. 2 Baylor 54, 2/4/2017
- No. 4 K-State 68, No. 2 Oklahoma State 55, 3/24/1951
- No. 13 K-State 83, No. 2 Kansas 82 (OT), 1/17/2023

vs. No. 3 [4]

- K-State 69, No. 3 Oklahoma 62, 1/16/1988
- No. 20 K-State 73, No. 3 Purdue 70, 3/25/1988
- K-State 66, No. 3 Oklahoma 51, 1/16/1990
- K-State 78, at No. 3 Missouri 68, 2/21/2012

vs. No. 4 [3]

- No. 7 K-State 85, No. 4 Long Island 65, 1/31/1951
- No. 3 K-State 69, No. 4 N.C. State, 12/19/1958
- K-State 87, No. 4 Oklahoma 69, 1/16/2018

vs. No. 5 [6]

- No. 20 K-State 77, No. 5 North Carolina 69, 12/16/1960
- K-State 94, at No. 5 Wichita State 86, 3/14/1964
- No. 17 K-State 70, No. 5 Missouri 55, 1/13/1973
- K-State 87, No. 5 Kansas 76, 3/4/1978
- K-State 57, at No. 5 Missouri 56, 2/24/1992
- No. 4 K-State 91, No. 5 Illinois 72, 3/14/1951

Record As AP Ranked Team

Rk.	W	L	Streak	Result/Last Time
1	8	4	L1	L, 75-85, Cincinnati, 3/14/1959
2	7	2	W3	W, 108-69, Missouri, 3/7/1959
3	28	7	W4	W, 76-67, Presbyterian, 11/18/2010
4	32	5	W1	W, 84-60, Texas Southern, 11/26/2010
5	20	6	W1	W, 64-50, Florida, 1/28/2023
6	3	2	L2	L, 59-63, UNLV, 12/21/2010
7	13	4	L3	L, 66-69, Texas, 2/4/2023
8	16	3	W1	W, 61-48, Southern Illinois, 12/7/1964
9	15	3	L1	L, 70-76, Oklahoma State, 3/9/2013
10	7	8	W1	W, 81-61, Baylor, 2/16/2013
11	8	7	L1	L, 81-89, West Virginia, 3/4/2023
12	16	8	L1	L, 67-80, TCU, 3/9/2023
13	14	4	W10	W, 68-58, Texas Tech, 1/21/2023
14	6	7	W2	W, 73-68, Oklahoma State, 2/25/2023
15	9	4	L1	L, 76-79, Florida Atlantic, 3/25/2023
16	8	5	W1	W, 66-60, Baylor, 3/2/2019
17	16	5	L1	L, 62-76, Oklahoma State, 1/8/2011
18	23	10	L1	L, 64-70, UC Irvine, 3/22/2019
19	5	5	L1	L, 75-87, Colorado, 3/10/2011
20	11	2	W2	W, 82-61, Oklahoma State, 2/9/2008
21	2	2	W1	L, 65-70, Wisconsin, 3/19/2011
22	2	4	L3	L, 75-81, Iowa State, 1/25/2014
23	4	3	W3	W, 85-46, Oklahoma State, 2/23/2019
24	0	2	L2	L, 86-92, Baylor, 2/23/2008
25	10	4	W1	W, 71-59, Georgia State, 12/15/18

Miscellaneous

- Record as a Ranked Team: 283-117 (.708)
- Record as a Top 5 Team: 95-24 (.798)
- Record as a Top 10 Team: 149-45 (.768)
- Poll Debut: Jan. 5, 1950 (No. 20)
- Most Consecutive Polls: 38 (Dec. 26, 1950 - Dec. 8, 1953)
- Total Appearances in AP Final Poll: 16 (No. 15; 2023)
- Highest Ranking in AP Poll: 1 (eight times; March 9, 1959)

Record vs. AP Ranked Teams

Rk.	W	L	Streak	Result/Last Time
1	5	18	L4	L, 58-62, Kansas, 2/29/2020
2	7	19	L4	L, 68-74, vs. Baylor, 3/11/2021
3	4	18	L5	L, 60-81, at Kansas, 1/21/2020
4	3	17	L2	L, 49-74, at Baylor, 1/25/2022
5	6	12	L8	L, 83-102, Kansas, 2/22/2022
6	2	15	L1	L, 69-77, West Virginia, 1/1/2018
7	9	12	L1	L, 75-78, Kansas, 1/22/2022
8	5	9	W2	W, 70-63, Kansas, 2/23/2015
9	6	14	L1	L, 67-83, vs. Kansas, 3/9/2018
10	2	11	L2	L, 60-75, Baylor, 2/9/2022
11	3	11	L4	L, 57-63, at Texas Tech, 1/5/2019
12	6	11	L2	L, 68-73, at Texas Tech, 2/28/2022
13	4	9	L3	L, 64-72, vs. Arkansas, 11/22/2021
14	6	13	L3	L, 57-70, Texas, 1/4/2022
15	4	13	L2	L, 49-64, at Kansas, 2/25/2019
16	5	11	W1	W, 66-63 (OT), Oklahoma, 1/10/2015
17	4	10	L2	L, 61-80, at Iowa State, 2/27/2016
18	8	14	L1	L, 71-82, at Texas Tech, 1/5/2021
19	7	10	W1	W, 62-51, Texas Tech, 1/15/2022
20	7	9	W2	W, 74-61, at Oklahoma, 1/16/2019
21	3	5	L2	L, 72-82, Baylor, 2/10/2016
22	4	5	W4	W, 63-61, Baylor, 1/17/2015
23	6	8	W1	W, 66-65, at Texas, 1/18/2022
24	3	2	W2	W, 73-68, TCU, 1/20/2018
25	3	6	L3	L, 70-71, Texas, 2/22/2016

Miscellaneous

- Record vs. Ranked Teams: 129-288 (.309)
- Record vs. Top 5 Teams: 26-84 (.236)
- Record vs. Top 10 Teams: 52-147 (.261)
- Record vs. Top 15 Teams: 75-205 (.268)
- Record When Both Teams Are Ranked: 38-44 (.462)
- Record When Both Teams Are Ranked in Top 10: 10-16 (.385)
- Record When Both Teams Are Ranked in Top 5: 3-7 (.300)

Top 25 Records

Season AP Top 25 Opponents

1.	14	2015-16	1-13
2.	13	2020-21	1-12
	13	2022-23	7-6
4.	12	2014-15	5-7
5.	11	2009-10	7-4
	11	2010-11	6-5
6.	10	1991-92	2-8
	10	2000-01	2-8
	10	2017-18	3-7
	10	2021-22	2-8
10.	9	1994-95	0-9
	9	1996-97	0-9
	9	1999-2000	0-9
	9	2011-12	4-5
	9	2012-13	3-6
	9	2013-14	6-3
	9	2016-17	3-6

■ At least one ranked team every year since 1965-66.

Season AP Top 25 Wins

1.	7	2009-10 [7-4]	11 gms
	7	2022-23 [7-6]	13 gms
3.	6	2010-11 [6-5]	11 gms
	6	2013-14 [6-3]	9 gms
	6	2014-15 [6-7]	13 gms
6.	5	1950-51 [5-1]	6 gms
7.	4	1980-81 [4-2]	6 gms
	4	2011-12 [4-5]	9 gms
	4	2018-19 [4-3]	7 gms
10.	3	1955-56 [3-1]	4 gms
	3	1957-58 [3-3]	6 gms
	3	1981-82 [3-2]	5 gms
	3	1987-88 [3-3]	6 gms
	3	2012-13 [3-6]	9 gms
	3	2016-17 [3-6]	9 gms
	3	2017-18 [3-6]	9 gms

■ At least one Top 25 win every year since 2006-07.

Career AP Top 10 Wins

1.	10	Fred "Tex" Winter [10-17]	1954-68
	10	Bruce Weber [10-28]	2012-22
3.	8	Frank Martin [8-14]	2007-12
4.	6	Jack Hartman [6-22]	1970-86
5.	5	Lon Kruger [5-12]	1986-90
6.	3	Jack Gardner [3-5]	1939-42; 1946-53
	3	Dana Altman [3-9]	1990-94
	3	Jerome Tang [3-2]	2022-present
9.	2	Jim Wooldridge [2-16]	2000-06

Career AP Top 25 Wins

1.	29	Bruce Weber [29-71]	2012-22
2.	22	Jack Hartman [22-48]	1970-86
3.	19	Frank Martin [19-21]	2007-12
4.	16	Fred "Tex" Winter [16-20]	1954-68
5.	8	Lon Kruger [8-19]	1986-90
6.	7	Jack Gardner [7-7]	1939-42; 1946-53
	7	Jerome Tang [7-6]	2022-present
	6	Dana Altman [6-18]	1990-94
9.	5	Jim Wooldridge [5-33]	2000-06
10.	4	Lowell "Cotton" Fitzsimmons [4-3]	1968-70

Career Home AP Top 25 Wins

1.	21	Bruce Weber [21-25]	2012-22
2.	9	Jack Hartman [9-17]	1970-86
3.	8	Fred "Tex" Winter [8-7]	1954-68
	8	Frank Martin [8-7]	2007-12
5.	5	Jim Wooldridge [5-13]	2000-06
	5	Jerome Tang [5-1]	2022-present
7.	4	Lon Kruger [4-5]	1986-90
	4	Dana Altman [4-18]	1990-94
9.	2	Jack Gardner [2-1]	1939-42; 1946-53
	2	Lowell "Cotton" Fitzsimmons [2-1]	1968-70



BRUCE WEBER

Memorable Games in School History

All Games When Both Teams Were Ranked in The AP Top 10 (10-15) [Top 5 wins highlighted]

Date	Winner	Loser	Site
Jan. 31, 1951	(7) Kansas State 85	(4) Long Island 65	Manhattan, Kan.
March 27, 1951	(1) Kentucky 68	(4) Kansas State 58	Minneapolis, Minn.
Dec. 22, 1951	(8) Indiana 80	(5) Kansas State 75	Bloomington, Ind.
Dec. 28, 1951	(4) Kansas 90	(8) Kansas State 88 (OT)	Kansas City, Mo.
Jan. 26, 1952	(7) Kansas State 81	(2) Kansas 64	Manhattan, Kan.
March 7, 1952	(8) Kansas 78	(3) Kansas State 61	Lawrence, Kan.
Dec. 19, 1952	(2) Kansas State 80	(7) Notre Dame 64	East Lansing, Mich.
Feb. 17, 1953	(10) Kansas 80	(8) Kansas State 78	Manhattan, Kan.
Dec. 30, 1957	(2) Kansas 79	(3) Kansas State 65	Kansas City, Mo.
Feb. 3, 1958	(4) Kansas State 79	(2) Kansas 75 (2 OTs)	Lawrence, Kan.
March 8, 1958	(10) Kansas 61	(1) Kansas State 44	Manhattan, Kan.
March 14, 1958	(3) Kansas State 83	(2) Cincinnati 80 (2 OTs)	Lawrence, Kan.
March 22, 1958	(5) Temple 67	(3) Kansas State 57	Louisville, Ky.
Dec. 19, 1958	(3) Kansas State 69	(4) N.C. State 67	Manhattan, Kan.
March 14, 1959	(5) Cincinnati 85	(1) Kansas State 75	Lawrence, Kan.
March 18, 1961	(2) Cincinnati 69	(4) Kansas State 64	Lawrence, Kan.
Dec. 16, 1961	(8) Kansas State 63	(9) St. John's 50	Manhattan, Kan.
March 3, 1962	(3) Kansas State 60	(9) Colorado 48	Manhattan, Kan.
March 15, 1973	(9) Kansas State 66	(7) Louisiana-Lafayette 63	Houston, Texas
Jan. 19, 2010	(10) Kansas State 71	(1) Texas 62	Manhattan, Kan.
March 3, 2010	(2) Kansas 82	(5) Kansas State 65	Lawrence, Kan.
March 13, 2010	(1) Kansas 72	(9) Kansas State 64	Kansas City, Mo.
March 27, 2010	(8) Butler 63	(7) Kansas State 56	Salt Lake City, Utah
Jan. 31, 2023	(8) Kansas 90	(7) Kansas State 78	Lawrence, Kan.
Feb. 4, 2023	(10) Texas 69	(7) Kansas State 66	Manhattan, Kan.

Wins Over AP Top 10 Teams When Unranked (31) [Top 5 wins highlighted]

Date	Winner	Loser	Site
Jan. 19, 1955	Kansas State 78	(8) Missouri 67	Columbia, Mo.
Jan. 7, 1956	Kansas State 68	(8) Iowa State 64	Ames, Iowa
March 14, 1964	Kansas State 94	(5) Wichita State 86	Wichita, Kan.
March 3, 1978	Kansas State 87	(5) Kansas 76	Kansas City, Mo.
March 14, 1981	Kansas State 50	(2) Oregon State 48	Los Angeles, Calif.
Feb. 24, 1982	Kansas State 57	(5) Missouri 56	Columbia, Mo.
Jan. 16, 1988	Kansas State 69	(3) Oklahoma 62	Manhattan, Kan.
March 1, 1989	Kansas State 76	(7) Missouri 75	Manhattan, Kan.
Jan. 16, 1990	Kansas State 66	(3) Oklahoma 51	Manhattan, Kan.
Feb. 8, 1990	Kansas State 65	(1) Missouri 59	Manhattan, Kan.
Feb. 14, 1990	Kansas State 85	(4) Oklahoma 68	Norman, Okla.
Feb. 29, 1992	Kansas State 73	(6) Missouri 69	Manhattan, Kan.
March 13, 1993	Kansas State 74	(7) Kansas 67	Manhattan, Kan.
Jan. 17, 1994	Kansas State 68	(1) Kansas 64	Lawrence, Kan.
Feb. 2, 2002	Kansas State 70	(9) Oklahoma State 61	Manhattan, Kan.
March 6, 2004	Kansas State 58	(10) Texas 48	Manhattan, Kan.
Jan. 19, 2008	Kansas State 75	(10) Texas A&M 54	Manhattan, Kan.
Feb. 14, 2011	Kansas State 84	(1) Kansas 68	Manhattan, Kan.
Feb. 28, 2011	Kansas State 75	(7) Texas 70	Austin, Texas
Feb. 18, 2012	Kansas State 57	(9) Baylor 56	Waco, Texas
Feb. 21, 2012	Kansas State 78	(3) Missouri 68	Columbia, Mo.
Jan. 4, 2014	Kansas State 74	(6) Oklahoma State 71	Manhattan, Kan.
Feb. 10, 2014	Kansas State 85	(7) Kansas 82 [OT]	Manhattan, Kan.
Feb. 23, 2015	Kansas State 70	(8) Kansas 63	Manhattan, Kan.
Feb. 6, 2016	Kansas State 80	(1) Oklahoma 69	Manhattan, Kan.
Jan. 21, 2017	Kansas State 79	(7) West Virginia 75	Manhattan, Kan.
Feb. 4, 2017	Kansas State 56	(2) Baylor 54	Waco, Texas
March 9, 2017	Kansas State 70	(9) Baylor 64	Kansas City, Mo.
Jan. 16, 2018	Kansas State 87	(4) Oklahoma 69	Manhattan, Kan.
Feb. 23, 2021	Kansas State 62	(7) Oklahoma 57	Manhattan, Kan.
Jan. 3, 2023	Kansas State 116	(6) Texas 103	Austin, Texas

Wins Over AP Top 25 Teams on Road (30) [Top 5 wins highlighted]

Date	Winner	Loser	Site
Jan. 15, 1951	(9) Kansas State 47	(17) Kansas 43	Lawrence, Kan.
Jan. 19, 1955	Kansas State 78	(8) Missouri 67	Columbia, Mo.
Jan. 7, 1956	Kansas State 68	(8) Iowa State 64	Ames, Iowa
Feb. 3, 1958	(4) Kansas State 79	(2) Kansas 75 [20Ts]	Lawrence, Kan.
March 8, 1969	Kansas State 64	(19) Kansas 57	Lawrence, Kan.
March 7, 1972	Kansas State 79	(18) Missouri 76	Columbia, Mo.
Feb. 4, 1976	Kansas State 85	(13) Missouri 81	Columbia, Mo.
Dec. 30, 1980	Kansas State 66	(19) Arkansas 57	Pine Bluff, Ark.
Jan. 30, 1980	(20) Kansas State 66	(14) Missouri 64	Columbia, Mo.
Feb. 24, 1982	Kansas State 57	(5) Missouri 56	Columbia, Mo.
Feb. 27, 1987	Kansas State 90	(12) Oklahoma 89	Norman, Okla.
Jan. 28, 1989	Kansas State 71	(18) Kansas 70	Lawrence, Kan.
Feb. 14, 1990	Kansas State 85	(4) Oklahoma 69	Norman, Okla.
Jan. 17, 1994	Kansas State 68	(1) Kansas 64	Lawrence, Kan.
Feb. 28, 1996	Kansas State 92	(23) Iowa State 87 [OT]	Ames, Iowa
Feb. 3, 2007	Kansas State 73	(22) Texas 72	Austin, Texas
Jan. 31, 2009	Kansas State 85	(11) Texas [OT]	Austin, Texas
Dec. 12, 2009	Kansas State 95	(18) UNLV	Las Vegas, Nev.
Jan. 26, 2010	(11) Kansas State 76	(24) Baylor 74	Waco, Texas
Feb. 28, 2011	Kansas State 75	(7) Texas 70	Austin, Texas
Feb. 18, 2012	Kansas State 57	(9) Baylor 56	Waco, Texas
Feb. 21, 2012	Kansas State 78	(3) Missouri 68	Columbia, Mo.
Jan. 10, 2015	Kansas State 66	(16) Oklahoma 63 [OT]	Norman, Okla.
Feb. 4, 2017	Kansas State 56	(2) Baylor 54	Waco, Texas
Jan. 12, 2019	Kansas State 58	(20) Iowa State 57	Ames, Iowa
Jan. 16, 2019	Kansas State 74	(20) Oklahoma 61	Norman, Okla.
Jan. 18, 2022	Kansas State 66	(23) Texas 65	Austin, Texas
Jan. 3, 2023	Kansas State 116	(6) Texas 103	Austin, Texas
Jan. 7, 2023	Kansas State 97	(19) Baylor 95 [OT]	Waco, Texas

All-Time Results vs. AP-Ranked Opponents [1949-present]

vs. No. 1 [5-18]

Table listing basketball games against AP-Ranked Opponent No. 1 from 1951 to 2022, including date, opponent, W/L, result, site, and KS RK.

vs. No. 2 [8-19]

Table listing basketball games against AP-Ranked Opponent No. 2 from 1951 to 2022, including date, opponent, W/L, result, site, and KS RK.

vs. No. 3 [4-18]

Table listing basketball games against AP-Ranked Opponent No. 3 from 1951 to 2022, including date, opponent, W/L, result, site, and KS RK.

vs. No. 4 [3-17]

Table listing basketball games against AP-Ranked Opponent No. 4 from 1951 to 2022, including date, opponent, W/L, result, site, and KS RK.

vs. No. 5 [6-12]

Table listing basketball games against AP-Ranked Opponent No. 5 from 1951 to 2022, including date, opponent, W/L, result, site, and KS RK.

vs. No. 6 [3-15]

Table listing basketball games against AP-Ranked Opponent No. 6 from 1951 to 2022, including date, opponent, W/L, result, site, and KS RK.

vs. No. 7 [9-12]

Table listing basketball games against AP-Ranked Opponent No. 7 from 1951 to 2022, including date, opponent, W/L, result, site, and KS RK.

vs. No. 8 [5-10]

Table listing basketball games against AP-Ranked Opponent No. 8 from 1951 to 2022, including date, opponent, W/L, result, site, and KS RK.

vs. No. 9 [7-14]

Table listing basketball games against AP-Ranked Opponent No. 9 from 1951 to 2022, including date, opponent, W/L, result, site, and KS RK.

vs. No. 10 [2-12]

Table listing basketball games against AP-Ranked Opponent No. 10 from 1951 to 2022, including date, opponent, W/L, result, site, and KS RK.

vs. No. 11 [3-11]

Table listing basketball games against AP-Ranked Opponent No. 11 from 1951 to 2022, including date, opponent, W/L, result, site, and KS RK.

vs. No. 12 [6-12]

Table listing basketball games against AP-Ranked Opponent No. 12 from 1951 to 2022, including date, opponent, W/L, result, site, and KS RK.

vs. No. 13 [4-9]

Table listing basketball games against AP-Ranked Opponent No. 13 from 1951 to 2022, including date, opponent, W/L, result, site, and KS RK.

vs. No. 14 [6-13]

Table listing basketball games against AP-Ranked Opponent No. 14 from 1951 to 2022, including date, opponent, W/L, result, site, and KS RK.

vs. No. 15 [4-13]

Table listing basketball games against AP-Ranked Opponent No. 15 from 1951 to 2022, including date, opponent, W/L, result, site, and KS RK.

vs. No. 16 [5-11]

Table listing basketball games against AP-Ranked Opponent No. 16 from 1951 to 2022, including date, opponent, W/L, result, site, and KS RK.

vs. No. 17 [5-11]

Table listing basketball games against AP-Ranked Opponent No. 17 from 1951 to 2022, including date, opponent, W/L, result, site, and KS RK.

vs. No. 18 [8-14]

Table listing basketball games against AP-Ranked Opponent No. 18 from 1951 to 2022, including date, opponent, W/L, result, site, and KS RK.

vs. No. 19 [9-11]

Table listing basketball games against AP-Ranked Opponent No. 19 from 1951 to 2022, including date, opponent, W/L, result, site, and KS RK.

vs. No. 20 [7-9]

Table listing basketball games against AP-Ranked Opponent No. 20 from 1951 to 2022, including date, opponent, W/L, result, site, and KS RK.

vs. No. 21 [3-5]

Table listing basketball games against AP-Ranked Opponent No. 21 from 1951 to 2022, including date, opponent, W/L, result, site, and KS RK.

vs. No. 22 [4-6]

Table listing basketball games against AP-Ranked Opponent No. 22 from 1951 to 2022, including date, opponent, W/L, result, site, and KS RK.

vs. No. 23 [6-8]

Table listing basketball games against AP-Ranked Opponent No. 23 from 1951 to 2022, including date, opponent, W/L, result, site, and KS RK.

vs. No. 24 [4-2]

Table listing basketball games against AP-Ranked Opponent No. 24 from 1951 to 2022, including date, opponent, W/L, result, site, and KS RK.

vs. No. 25 [3-7]

Table listing basketball games against AP-Ranked Opponent No. 25 from 1951 to 2022, including date, opponent, W/L, result, site, and KS RK.



Now in its 36th season of hosting Wildcat men's basketball, the **Fred Bramlage Coliseum** has carved its own niche in K-State's colorful history of basketball residence. In keeping with the tradition established by Nichols Gymnasium (1910-50) and Ahearn Field House (1950-88), the arena has given the team a deafening, winning environment since its opening in November 1988.

The coliseum is named for the late 1935 K-State graduate and Junction City (Kan.) businessman **Fred Bramlage**, who made the principle contribution. The building was constructed at a cost of \$17.2 million and was built in a 22-month period beginning in October 1986. Financial backing came from a number of areas, including \$7 million from the student body and a matching figure from alumni. The groundbreaking took place on Oct. 18, 1986.

Dubbed the "Octagon of Doom," K-State has posted a 417-145 (.742) all-time mark in its current home, including an emotional 81-77 win over Purdue (led by alumnus **Gene Keady**) in the facility's debut on Nov. 26, 1988. The 417 victories are the most at a home venue for the Wildcats, surpassing the previous mark of 378 wins at Ahearn Field House (1950-88) during the 2020-21 season.

K-State has earned double-digit victories in 27 of its 35 seasons at Bramlage Coliseum, including a streak of 18 consecutive seasons from 2001-19. Three times Wildcat teams have set the single-season mark with 16 wins in the arena, which came in the 2008-09, 2010-11 and 2012-13 seasons. The 2010-11 team set the high water mark for highest winning percentage (16-1; .941) in a single season, which was then matched by the 2012-13 squad. Last season, the team recorded a 15-1 mark at home, which tied for the fewest losses in arena history.

K-State's home court advantage has been even better since the 2001-02 season, as the Wildcats have a compiled a 278-88 (.760) record at Bramlage Coliseum, which includes a 161-17 (.904) mark in non-conference play. Among those 278 victories are 117 in Big 12 play, including 34 against ranked conference foes. In the last 22 seasons, the school has posted double-digit wins 19 times with an average of just over 12 home wins (12.6) per season.

Wins over Top 25 teams have also been a regular occurrence at Bramlage Coliseum since its opening in 1988 with 46 ranked opponents falling to K-State, including 20 Top 10 opponents. Four No. 1 teams have been defeated during the arena's history, including No. 1 Missouri in 1990, No. 1 Texas in 2010, No. 1 Kansas in 2011 and No. 1 Oklahoma in 2016. The Wildcats have beaten at least one Top 25 opponent at Bramlage Coliseum every season since 2009-10.

Among the Top 10 teams to fall include No. 7 Missouri in 1989, No. 3 Oklahoma in 1990, No. 6 Missouri in 1992, No. 9 Oklahoma State in 2002, No. 10 Texas in 2004, No. 2 Kansas and No. 10 Texas A&M in 2008, No. 7 Missouri in 2012, No. 6 Oklahoma State and No. 7 Kansas in 2014, No. 8 Kansas in 2015, No. 7 West Virginia in 2017, No. 4 Oklahoma in 2018, No. 7 Oklahoma in 2021 and No. 2 Kansas and No. 9 Baylor in 2023.

Four times (1989-90, 2007-08, 2013-14, 2022-23) K-State has knocked off two Top 10 teams at Bramlage Coliseum in the same season, which included victories over top-5 squads in No. 1 Missouri and No. 3 Oklahoma in 1990. Most recently, the Wildcats defeated No. 2 Kansas and No. 9 Baylor in 2023.

In addition to wins, Bramlage Coliseum has also played host to some of the biggest crowds in the history of K-State basketball, which is accustomed to playing in front of big crowds dating back to its days playing at Nichols Gym and Ahearn Field House. The team has averaged better than 12,000 fans per game in 10 different seasons since the doors to the arena opened in 1988-89, including a program-best 12,978 fans during that inaugural season.

Nine of the school's Top 10 attendance averages have come since 2006-07.

K-State has ranked among the NCAA's Top 35 nationally in attendance 11 times in the last 18 seasons, including a program-best 24th in 2012-13 (12,528) and 25th in both 2007-08 (12,529) and 2011-12 (12,783). In addition, the program has been rated 26th in 2006-07 (12,301), 2010-11 (12,652) and 2014-15 (12,549), 29th in 2013-14 (12,125) and 2016-17, 31st in 2009-10 (11,884), 32nd (11,903) in 2015-16 and 35th in 2018-19 (10,640).

The team has drawn 200,000 or more fans at home nine times in the last 17 seasons with a school-record 227,738 in 2010-11.

Passion for basketball covers both genders at K-State, as it was one of 17 schools nationally and one of three Big 12 schools (Iowa State and Texas Tech) to have both its men's and women's basketball programs finish in the Top 35 nationally in attendance in 2018-19, as the Wildcats finished 35th in women's basketball attendance with an average of 3,433 fans.

Seating changes and construction has reduced capacity over the years to its current total of 11,000 for the 2022-23 season. The Wildcats sold out eight games and ranked 23rd nationally in percentage capacity at 87.57% as well as 39th in average (9,596) and total attendance (163,135) in 2022-23.

2019 BIG 12 CHAMPIONSHIP CELEBRATION

Year-by-Year Record

All-Time Record: 417-145 (.742)

Season	Gms	W-L	Total Attendance/Avg.
1988-89	14	12-2	181,688/12,978
1989-90	15	12-3	187,246/12,483
1990-91	14	8-6	161,641/11,546
1991-92	17	13-4	163,016/9,589
1992-93	15	12-3	153,162/10,211
1993-94	18	13-5	166,957/9,275
1994-95	14	9-5	136,589/9,756
1995-96	14	10-4	100,937/7,210
1996-97	15	9-6	123,724/8,248
1997-98	14	12-2	119,989/8,571
1998-99	17	14-3	156,072/9,181
1999-2000	15	8-7	125,036/8,336
2000-01	15	8-7	107,216/7,148
2001-02	17	12-5	100,557/5,915
2002-03	16	11-5	114,510/7,157
2003-04	16	12-4	117,544/7,347
2004-05	18	13-5	135,176/7,510
2005-06	17	13-4	130,296/7,664
2006-07	17	14-3	209,123/12,301
2007-08	16	14-2	195,288/12,206*
2008-09	19	16-3	172,750/9,092*
2009-10	16	13-3	196,828/12,302*
2010-11	17	16-1	209,316/12,313*
2011-12	15	11-4	187,842/12,523*
2012-13	17	16-1	209,200/12,306*
2013-14	17	15-2	206,123/12,125
2014-15	16	12-4	198,453/12,403*
2015-16	17	12-5	214,252/11,903
2016-17	16	11-5	186,304/11,644*
2017-18	17	14-3	149,621/8,801*
2018-19	15	13-2	156,170/10,411*
2019-20	16	9-7	132,256/8,266*
2020-21	18	6-12	12,308/821^
2021-22	16	9-7	98,978/6,186
2022-23	16	15-1	149,951/9,372*
Overall	562	417-145 (.742)	

*Does not include attendance at the T-Mobile Center game, which qualified as a home game.
^Attendance for the 2020-21 season was limited due to the COVID-19 pandemic. No general public were allowed for the first 3 games in November 2020, while the attendance was capped at 15% capacity (1,879) for the last 15 home games.

Record vs. Opponents in Bramlage Coliseum

Abilene Christian	1-0	Iowa State	24-11	Presbyterian (S.C.)	1-0
Akron	2-0	Jacksonville	1-0	Purdue	1-0
Alabama-Huntsville	1-0	James Madison	1-0	Radford	1-0
Alabama State	2-0	Kansas	6-29	Robert Morris	1-0
UAlbany	1-0	Kansas City (UMKC)	13-0	Rutgers	0-1
Alcorn State	1-0	Kennesaw State	2-0	Sacramento State	1-0
American	1-0	Lafayette	1-0	Saint Louis	3-0
Arkansas	0-1	Lamar	2-0	Saint Mary's (Calif.)	1-0
Arkansas-Little Rock	1-0	LaSalle	1-0	Sam Houston State	1-0
Arkansas-Pine Bluff	5-0	Lehigh	1-0	Savannah State	4-0
Baylor	10-11	Lipscomb	2-0	SIU-Edwardsville	1-0
Bellarmine	First meeting	Long Beach State	2-1	South Carolina State	1-0
Belmont	1-0	Long Island	1-0	South Dakota	4-0
Bethune-Cookman	3-0	Longwood	1-0	South Dakota State	First meeting
Birmingham-Southern	1-0	Loyola Chicago	3-0	SE Missouri State	2-0
Bradley	2-0	Marquette	0-2	Southern Mississippi	1-1
BYU	First meeting	Marshall	2-0	Southern Utah	4-0
California	1-0	Maryland-Eastern Shore	3-0	Stephen F. Austin	1-0
Cal State Fullerton	2-0	McNeese	1-0	Temple	1-0
Centenary	1-0	Memphis	1-0	Tennessee State	2-0
UCF	First meeting	Mercer	1-0	Tennessee Tech	1-0
Central Arkansas	1-0	Michigan State	0-1	Texas	9-10
Central Connecticut State	1-0	Milwaukee	1-0	Texas A&M	1-0
Central Missouri State	1-0	Minnesota	0-1	Texas A&M-Corpus Christi	1-0
Charleston Southern	1-0	Mississippi (Ole Miss)	2-1	Texas-Arlington	1-0
Chicago State	2-0	Mississippi State	1-0	Texas-San Antonio	4-0
Cleveland State	2-0	Missouri	16-8	TCU	7-5
Coastal Carolina	1-0	Missouri-Rolla	1-0	Texas Southern	2-1
Colorado	15-9	Missouri-St. Louis	1-0	Texas Tech	14-6
Colorado State	1-0	Monmouth	2-0	Troy	2-0
Columbia	1-0	Morgan State	2-0	Tulsa	2-0
Coppin State	7-0	Nebraska	18-5	UCF	1-0
Delaware State	1-0	Nevada	1-0	UC Santa Barbara	0-1
Denver	2-0	New Mexico	1-0	UC Irvine	1-0
DePaul	0-1	New Orleans	1-0	UNC-Asheville	1-0
Drake	0-1	North Alabama	First meeting	UNLV	0-1
Eastern Illinois	1-0	North Carolina Central	1-0	USC Upstate	2-0
Eastern Washington	1-0	Northeastern Illinois	1-0	Utah State	1-0
Emporia State	3-0	Northern Arizona	1-0	UTRGV	3-0
Fairleigh Dickinson	1-0	Northern Colorado	0-1	Vanderbilt	1-0
Florida	1-0	Northern Illinois	1-0	Vermont	1-0
Florida A&M	4-0	North Dakota	3-0	Villanova	First meeting
Fort Hays State	1-1	North Dakota State	3-0	VCU	1-0
Fresno State	1-1	North Florida	3-0	Virginia Tech	1-0
Gardner-Webb	4-0	North Texas	1-0	Wagner	2-0
George Mason	1-0	Northwest Missouri State	1-0	Washburn	1-0
George Washington	2-0	Northwestern	0-1	Washington	1-0
Georgia	1-1	Northwestern State	1-0	Washington State	2-0
Georgia Southern	1-0	Oakland	2-0	Western Carolina	1-1
Georgia State	2-0	Ohio	1-0	Western Illinois	3-0
Gonzaga	1-0	Oklahoma	19-9	Western Kentucky	2-0
Green Bay	3-0	Oklahoma State	15-12	West Texas A&M	1-0
Hampton	2-0	Old Dominion	1-0	West Virginia	6-5
Howard	2-0	Omaha	4-0	Wichita State	7-2
Idaho State	1-0	Oral Roberts	2-0	William & Mary	1-0
Illinois	0-2	Oregon	0-1	Winston-Salem State	1-0
Illinois State	1-0	Oregon State	1-0	Wisconsin-Parkside	1-0
Incarne Word (UIW)	1-0	Pittsburg (Kan.) State	1-0	Wyoming	2-0
Iowa	1-0	Prairie View A&M	1-0	Xavier	2-0

K-State vs. Ranked Opponents

All-Time Record: 46-72 (43-69 vs. Big 12)

Rk	Opponent	Final	Date
16	Kansas	L, 74-75 (OT)	1/14/1989
1	Oklahoma	L, 82-90	2/1/1989
7	Missouri	W, 76-75	3/1/1989
3	Oklahoma	W, 66-51	1/16/1990
2	Kansas	L, 57-85	1/27/1990
1	Missouri	W, 65-58	2/8/1990
19	Nebraska	L, 69-74	1/29/1991
24	Kansas	L, 69-78	1/29/1991
23	Oklahoma	W, 95-70	2/5/1991
19	Arkansas	L, 59-70	12/10/1991
23	Oklahoma	L, 76-117	1/18/1992
23	Iowa State	W, 64-55	2/19/1992
3	Kansas	L, 52-54	2/22/1992
6	Missouri	W, 73-69	2/29/1992
12	Oklahoma State	L, 69-77	3/7/1992
1	Kansas	L, 65-71	1/18/1993
20	Temple	W, 86-63	1/30/1993
16	Oklahoma	W, 62-61	2/3/1993
13	Nebraska	L, 59-80	2/13/1993
5	Kansas	L, 56-65	2/12/1994
6	Missouri	L, 67-68	3/7/1994
14	Iowa State	L, 73-79	1/21/1995
25	Oklahoma	W, 87-77	1/25/1995
18	Missouri	L, 60-77	2/4/1995
3	Kansas	L, 67-78	2/18/1995
5	Kansas	L, 66-77	2/24/1996
1	Kansas	L, 59-62	1/4/1997
25	Texas Tech	L, 64-73	1/18/1997
18	Colorado	L, 60-69	1/29/1997
9	Iowa State	L, 58-62	2/15/1997
3	Kansas	L, 58-73	2/14/1998
25	Oklahoma	W, 66-51	1/23/1999
22	Kansas	L, 46-69	2/7/1999
15	Oklahoma State	L, 56-71	1/26/2000
20	Kansas	L, 65-94	2/12/2000
16	Texas	L, 70-99	3/4/2000
9	Illinois	L, 56-76	12/2/2000
19	Iowa	W, 86-78	12/23/2000
20	Missouri	W, 80-59	1/16/2001
22	Oklahoma	L, 63-64 (OT)	1/20/2001
10	Kansas	L, 65-77	2/28/2001
17	Missouri	L, 66-81	1/12/2002
9	Oklahoma State	W, 70-61	2/2/2002
2	Kansas	L, 71-98	2/4/2002
23	Texas Tech	W, 68-44	1/11/2003
6	Oklahoma	L, 89-91 (OT)	2/7/2003
12	Kansas	L, 64-82	2/8/2003
15	Kansas	L, 70-78	1/28/2004
10	Texas	W, 58-48	3/6/2004
3	Kansas	L, 65-74	2/9/2005
21	Oklahoma	L, 68-69	2/19/2005
7	Texas	L, 64-65	2/22/2006
18	Kansas	L, 65-73	3/4/2006
9	Kansas	L, 62-71	2/19/2007
17	Oregon	L, 77-80 (OT)	11/29/2007
10	Texas A&M	W, 75-54	1/19/2008
2	Kansas	W, 84-75	1/30/2008
5	Texas	L, 65-74	2/25/2008
6	Oklahoma	L, 53-61	1/10/2009
16	Kansas	L, 74-85	2/14/2009
1	Texas	W, 71-62	1/18/2010
2	Kansas	L, 79-81 (OT)	1/30/2010
22	Virginia Tech	W, 73-57	11/16/2010
1	Kansas	W, 84-68	2/14/2011
20	Missouri	W, 80-70	2/26/2011
7	Missouri	W, 75-59	1/7/2012
4	Baylor	L, 73-75	1/10/2012
4	Kansas	L, 53-59	2/13/2012
22	Oklahoma State	W, 73-67	1/5/2013
3	Kansas	L, 55-59	1/22/2013
6	Oklahoma State	W, 74-71	1/4/2014
25	Oklahoma	W, 72-66	1/14/2014
15	Texas	W, 74-57	2/8/2014
7	Kansas	W, 85-82 (OT)	2/16/2014
15	Iowa State	W, 80-73	3/1/2014
22	Baylor	W, 63-61	1/17/2015
17	West Virginia	L, 59-65	1/27/2015
25	Texas	L, 57-61	2/7/2015
17	Oklahoma	W, 59-56	2/14/2015
8	Kansas	W, 70-63	2/23/2015
12	Iowa State	W, 70-69	2/28/2015
19	West Virginia	L, 83-87 (2015)	1/2/2016
17	Iowa State	L, 63-76	1/16/2016
1	Oklahoma	W, 80-69	2/6/2016
21	Baylor	L, 72-82	2/10/2016
2	Kansas	L, 63-72	2/20/2016
25	Texas	L, 70-71	2/2/2016
1	Baylor	L, 68-77	1/14/2017
1	West Virginia	W, 79-75	1/21/2017
3	Kansas	L, 71-74	2/6/2017
6	West Virginia	L, 69-77	1/1/2018
4	Oklahoma	W, 87-69	1/16/2018
24	TCU	W, 73-68	1/20/2018
7	Kansas	L, 56-70	1/29/2018
7	Texas Tech	L, 47-66	2/10/2018
14	Texas Tech	W, 58-45	1/22/2019
13	Kansas	W, 74-67	2/5/2019
23	Iowa State	L, 64-78	2/16/2019
23	Texas Tech	L, 63-77	1/14/2020
12	West Virginia	W, 84-68	1/18/2020
1	Baylor	L, 67-73	2/3/2020
1	Kansas	L, 58-62	2/16/2020
2	Baylor	L, 69-100	12/19/2020
14	West Virginia	L, 47-69	1/23/2021
13	Texas Tech	L, 62-73	2/6/2021
13	Texas	L, 77-80	2/9/2021
23	Kansas	L, 41-59	2/17/2021
7	Oklahoma	W, 62-57	2/23/2021
14	Texas	L, 57-70	1/4/2022
19	Texas Tech	W, 62-51	1/15/2022
7	Kansas	L, 75-78	1/22/2022
10	Baylor	L, 60-75	2/9/2022
24	West Virginia	W, 82-76 (OT)	12/31/2022
2	Kansas	W, 83-82 (OT)	1/17/2023
10	Texas	L, 66-69	2/16/2023
17	TCU	W, 82-61	2/7/2023
19	Iowa State	W, 61-55	2/18/2023
9	Baylor	W, 75-65	2/21/2023



FIRST GAME AGAINST PURDUE IN 1988

Team Records

Most Points

K-State: 115 vs. Delaware State (12/7/1991)
115 vs. Fresno State (3/24/1994)
Opponent: 117 by Oklahoma (1/18/1992)
Combined: 194, K-State 106, Marshall 88 (12/2/1995)

Most Points/Half

K-State: 70 (2nd) vs. Fresno State (3/24/1994)
Opponent: 59 (1st) by Oklahoma (1/18/1992)
Combined: 121 (2nd), K-State 70, Fresno State 51 (3/24/1994)

Fewest Points

K-State: 41 vs. Kansas (2/17/2021)
Opponent: 25 by Savannah State (1/7/2008)
Combined: 96, Kansas State 52, UMKC 44 (12/29/2012)
96, Georgia 50, Kansas State 46 (12/31/2014)

Fewest Points/Half

K-State: 12 (1st) vs. Georgia (12/31/2014)
Opponent: 4 (2nd) by Savannah State (1/7/2008)
Combined: 37 (1st), Bradley 19, Kansas State 18 (12/9/2014)

Most Field Goals Made

K-State: 43 vs. UTSA (11/23/1991)
Opponent: 50 by Oklahoma (1/18/1992)
Combined: 74, Oklahoma 50, K-State 24 (1/18/1992)

Fewest Field Goals Made

K-State: 11 vs. Nebraska (1/11/2006)
Opponent: 9 by Savannah State (1/7/2008)
9 by Alabama-Huntsville (11/13/2012)
Combined: 26, K-State 15, Texas Tech 11 (2/7/2012)

Most Field Goals Attempted

K-State: 88 vs. South Dakota (1/3/2010)
Opponent: 89 by Oklahoma (1/18/1992)
Combined: 148, Oklahoma 89, K-State 59 (1/18/1992)
148, K-State 74, Wagner 74 (12/29/2007)
148, K-State 88, South Dakota 60 (1/3/2010)

Highest Field Goal Percentage

K-State: 66.0 (33-50) vs. Coastal Carolina (12/6/1997)
Opponent: 60.0 (33-55) by Kansas (1/27/1990)

Lowest Field Goal Percentage

K-State: 23.4 (11-47) vs. Nebraska (1/11/2006)
Opponent: 15.5 (9-58) by Savannah State (1/7/2008)

Highest Field Goal Percentage/Half

K-State: 76.2 (16/21 1st) vs. TCU (3/2/2016)
75.0 (12/16 2nd) vs. Oklahoma State (1/24/2015)
Opponent: 81.3 (13/16 2nd) Oklahoma State (2/11/2020)

Lowest Field Goal Percentage/Half

K-State: 14.3 (6-42 2nd) vs. Colorado (3/4/1992)
Opponent: 4.3 (1-23 2nd) by Savannah State (1/7/2008)

Most 3-Point Field Goals Made

K-State: 23 vs. Fresno State (3/24/1994)
Opponent: 15 by Baylor (12/19/2020)
Combined: 31, K-State 23, Fresno State 8 (3/24/1994)

Fewest 3-Point Field Goals Made

K-State: 0, three times
Opponent: 1, several times
Combined: 2, Iowa State 2, K-State 0 (2/9/1991)

Most 3-Point Field Goals Attempted

K-State: 51 vs. Baylor (2/13/1999)
Opponent: 37 by Marquette (12/8/2021)
Combined: 62, Marquette 37, K-State 25 (12/8/2021)

Fewest 3-Point Field Goals Attempted

K-State: 4, four times
Opponent: 4 by Iowa State (2/9/1990)
Combined: 9, K-State 5, Iowa State 4 (2/9/1990)

Highest 3-Point Field Goal Percentage

(minimum 10 attempts)
K-State: 80.0 (8-10) vs. Coastal Carolina (12/6/1997)
Opponent: 70.0 (7-10) by Nebraska (2/11/1989)

Most Free Throws Made

K-State: 39 vs. Baylor (2/13/1999)
Opponent: 29 by Baylor (2/10/2016)
Combined: 58, K-State 36, Marshall 22 (12/2/1995)

Fewest Free Throws Made

K-State: 1 vs. Kansas (2/22/1992)
Opponent: 0 by Stephen F. Austin (11/26/2005)
Combined: 10, K-State 5, Vanderbilt 5 (12/10/1988)

Most Free Throws Attempted

K-State: 50 vs. Marshall (12/2/1995)
Opponent: 41 by Kansas (1/4/1997)
Combined: 83, K-State 50, Marshall 33 (12/2/1995)

Fewest Free Throws Attempted

K-State: 5 vs. Iowa State (1/19/2000)
Opponent: 3 by Marquette (12/8/2021)
Combined: 13, K-State 10, Marquette 3 (12/8/2021)

Most Rebounds

K-State: 62 vs. Cal State Fullerton (11/16/1998)
Opponent: 51 by Kansas (2/12/2000)
51 by Loyola Chicago (11/13/2009)
Combined: 99, K-State 49, UTSA 50 (11/29/1999)

Fewest Rebounds

K-State: 16 vs. Oklahoma (2/8/1997)
Opponent: 15 by North Florida (12/31/2010)
Combined: 47, Western Kentucky 24, K-State 23 (1/2/1990)

Most Assists

K-State: 32 vs. UTSA (11/23/1991)
32 vs. Delaware State (12/7/1991)
Opponent: 32 by Oklahoma (1/18/1992)

Most Steals

K-State: 19 vs. Northern Arizona (11/20/2017)
Opponent: 17 by Northwestern (La.) State (11/21/1999)

Most Blocks

K-State: 12 vs. Chicago State (1/22/2007)
Opponent: 10 by Colorado (2/11/2003)

Most Personal Fouls

K-State: 28 vs. West Virginia (2/18/2013)
Opponent: 37 by Loyola Chicago (11/13/2009)
61, Marshall 35, K-State 26 (12/2/1995)
61, Loyola Chicago 37, K-State 24 (11/13/2009)

Fewest Personal Fouls

K-State: 6 vs. Bethune-Cookman (12/22/2003)
Opponent: 7 by Jacksonville (12/21/2020)
Combined: 21, K-State 13, Alabama State 8 (12/11/2019)

Individual Records

Most Points

K-State: 62 by Askia Jones vs. Fresno State (3/24/1994)
Opponent: 38 by Anton Reese, Georgia State (11/28/1998)
38 by Jalen Wilson, Kansas (1/17/2023)

Most Points/Half

K-State: 45 (2nd) by Askia Jones vs. Fresno State (3/24/1994)

Most Field Goals Made

K-State: 18 by Askia Jones vs. Fresno State (3/24/1994)
Opponent: 14 by Anton Reese, Georgia State (11/28/1998)

Most Field Goals Attempted

K-State: 25 by Askia Jones vs. Fresno State (3/24/1994)
Opponent: 26 by Anton Reese, Georgia State (11/28/1998)

Most 3-Point Field Goals Made

K-State: 14 by Askia Jones vs. Fresno State (3/24/1994)
Opponent: 9 by Anton Reese, Georgia State (11/28/1998)
9 by Lacedarius Dunn, Baylor (1/21/2009)

Most 3-Point Field Goals Made/Half

K-State: 11 (2nd) by Askia Jones vs. Fresno State (3/24/94)

Most 3-Point Field Goals Attempted

K-State: 18 by Askia Jones vs. Fresno State (3/24/1994)
Opponent: 18 by Anton Reese, Georgia State (11/28/1998)

Most Free Throws Made

K-State: 16 by Jeremiah Massey, Northern Illinois (12/21/2004)
Opponent: 13 by Jack Jennings, Western Kentucky (3/18/1992)
13 by Jeff Webster, Oklahoma (2/19/1994)
13 by Kris Clack, Texas (2/11/1998)

Most Free Throws Attempted

K-State: 19 by Jacob Pullen vs. Kansas (2/14/2011)
Opponent: 18 by Reggie Evans, Iowa (12/23/2000)

Most Rebounds

K-State: 24 Michael Beasley vs. Sacramento State (11/9/2007)
Opponent: 18 by Donnie Boyce, Colorado (3/4/1995)
18 by Reggie Evans, Iowa (12/23/2000)
18 by Yemi Nicholson, Denver (11/24/2004)

Most Assists

K-State: 12 by Markquis Nowell vs. Abilene Christian (12/6/2022)
Opponent: 13 by Lester Medford, Baylor (2/10/2016)
13 by Jared Butler, Baylor (12/19/2020)

Most Steals

K-State: 8 by Elliot Hatcher vs. Wichita State (1/2/1996)
8 by Dominique Sutton vs. Idaho State (1/3/2009)

Most Blocks

K-State: 8 by Jason Bennett vs. Chicago State (1/22/2007)
Opponent: 9 by Jeff Withey, Kansas (2/13/2012)

Most Minutes Played

K-State: 45 by Phineas Atchison vs. Tennessee State (11/28/2000)
Opponent: 45 by Alex Robinson, TCU (2/1/2017)
45 by Jalen Wilson, Kansas (1/17/2023)

Coliseum Firsts

K-State opened Bramlage Coliseum on Nov. 26, 1988, with an 81-77 win over Purdue. Below is a list of "firsts" that took place in the game.

Field Goal

K-State: Steve Henson, 3-point field goal (made), 18:53 of first half
Opponent: Stephen Scheffler, 2-pointer (made), 19:85 of first half

Field Goal Attempt

K-State: Fred McCoy, 2-point field goal, first half
Opponent: Stephen Scheffler, 2-point jumper, 19:85 of first half

Free Throw

K-State: Steve Henson, 16:28 of first half
Opponent: Jimmy Oliver (made second) 8:25 of first half

Free Throw Attempt

K-State: Steve Henson (made), 16:28 of first half
Opponent: Jimmy Oliver (missed) 8:25 of first half

3-Point Field Goal

K-State: Steve Henson, 19 foot jumper (made), 18:53 of first half
Opponent: Bill Reid, 19 foot jumper (made), 16:16 of first half

3-Point Field Goal Attempt

K-State: Steve Henson, 19 foot jumper (made), 18:53 of first half
Opponent: Bill Reid, 19 foot jumper (made), 16:16 of first half

Rebound

K-State: Tony Massop, 18:22 of first half

Assist

K-State: Steve Henson to Reggie Britt, 12:06 of first half

Steal

K-State: LaKeith Humphrey, 11:36 of first half

Block

K-State: LaKeith Humphrey

Dunk

K-State: Reggie Britt, 12:06 of first half

Personal Foul

K-State: Tony Massop, 10:02 of first half



T-Mobile Center (formerly the Sprint Center) has served as a home away from home for K-State, serving as the host for 11 Wildcat Classic games (2007-12, 2014, 2016, 2018-19, 2022), while also serving as the host for Wildcat games in 15 Phillips 66 Big 12 Championships (2008, 2010-present), the 2010, 2015 and 2021 CBE Hall of Fame Classics and the 2013 NCAA Tournament.

Located in downtown Kansas City, T-Mobile Center opened on October 10, 2007 with K-State playing its first game in the arena later that year with an 87-60 win over Florida A&M in the inaugural Wildcat Classic on December 17, 2007. The Wildcats have won nine of 11 Wildcat Classics in the arena, including a 5-game winning streak from 2011-18. Last season, K-State played its first Wildcat Classic game since 2019, posting a 71-56 win over Nebraska on Dec. 17.

Three ranked teams have fallen to the Wildcats in the Wildcat Classic, including No. 23 Alabama (71-58) in 2011, No. 8 Florida (67-61) in 2012 and No. 21 Texas A&M (71-64) in 2014.

K-State has played 24 games in 15 Big 12 Championships (2008, 2010-present) held in the T-Mobile Center, including a run to the title game against Kansas in 2010 and 2013.

The Wildcats have also advanced to two championship games in the Hall of Fame Classic, losing to top-ranked Duke in 2010 and No. 9 North Carolina in 2015. The team also lost to La Salle in the 2013 NCAA Tournament.



INTRUST Bank Arena, a 15,004-seat arena in Wichita, has served as a home arena for K-State on four occasions (2011, 2013, 2015, 2017) in the Wichita Wildcat Classic. Typically, the arena has hosted the Wildcats on odd years when they didn't hold a Wildcat Classic at the T-Mobile Center in Kansas City.

The arena opened on January 2, 2010 with the Wildcats staging their first game a little over a year later with former coach **Bob Huggins** and his West Virginia Mountaineers on December 8, 2011 in the inaugural Wichita Wildcat Classic. The Mountaineers survived a thriller in double overtime, 85-80.

K-State posted its biggest win in the second edition of the Classic with the Wildcats knocking off national power and No. 21 Gonzaga, 72-62, on December 21, 2013. The team has since returned three other times to the arena, defeating Colorado State, 61-56, on December 19, 2015, losing to Tulsa, 61-54, on December 9, 2017 and defeating Wichita State, 65-59, on December 5, 2021.

The Wildcats have a long history in the city of Wichita dating back to a meeting with Wichita State on December 17, 1932. The team has twice played an NCAA Tournament game in the city, including advancing to the 1964 Final Four.

Games at the T-Mobile Center

All-Time Record: 22-22 (.500)

Wildcat Classic [9-2]

12/17/2007	K-State 87, Florida A&M 60
12/11/2008	K-State 74, Southern Miss 55
11/28/2009	K-State 70, IUPUI 57
12/21/2010	UNLV 63, No. 6 K-State 59
12/17/2011	K-State 71, No. 23 Alabama 58
12/22/2012	K-State 67, No. 8 Florida 61
12/20/2014	K-State 71, No. 21 Texas A&M 64
12/10/2016	K-State 70, Washington State 56
12/22/2018	K-State 69, Vanderbilt 58
12/21/2019	Saint Louis 66, K-State 63
12/17/2022	K-State 71, Nebraska 56

Phillips 66 Big 12 Championship [10-14]

3/14/2008	Texas A&M 63, K-State 60
3/11/2010	No. 9 K-State 83, Oklahoma State 64
3/12/2010	No. 9 K-State 82, No. 21 Baylor 75
3/13/2010	No. 1 Kansas 72, No. 9 K-State 64
3/10/2011	Colorado 87, No. 19 K-State 75
3/8/2012	No. 12 Baylor 82, K-State 74
3/14/2013	No. 11 K-State 66, Texas 49
3/15/2013	No. 11 K-State 68, No. 14 Oklahoma State 57
3/16/2013	No. 7 Kansas 70, No. 11 K-State 54
3/13/2014	No. 16 Iowa State 91, K-State 85
3/11/2015	TCU 67, K-State 65
3/9/2016	K-State 75, Oklahoma State 71
3/10/2016	No. 1 Kansas 85, K-State 63
3/9/2017	K-State 70, No. 9 Baylor 64
3/10/2017	No. 11 West Virginia 51, K-State 50
3/8/2018	K-State 66, TCU 64 [OT]
3/9/2018	No. 9 Kansas 83, K-State 67
3/14/2019	K-State 70, TCU 61
3/15/2019	Iowa State 63, K-State 59
3/11/2020	K-State 53, TCU 49
3/10/2021	K-State 71, TCU 50
3/11/2021	No. 2 Baylor 74, K-State 68
3/9/2022	West Virginia 73, K-State 67
3/9/2023	No. 22/23 TCU 80, No. 12/12 K-State 67

Hall of Fame Classic [2-4]

11/22/2010	No. 4 K-State 81, No. 18 Gonzaga 64
11/23/2010	No. 1 Duke 82, No. 4 K-State 68
11/23/2015	K-State 66, Missouri 42
11/24/2015	No. 9 North Carolina 80, K-State 70
11/22/2021	No. 13 Arkansas 72, K-State 64
11/23/2021	No. 14 Illinois 72, K-State 64

NCAA Tournament [0-1]

3/22/2013	La Salle 63, No. 12 K-State 61
-----------	--------------------------------

Games at INTRUST Bank Arena

All-Time Record: 3-2 (.600)

Wichita Wildcat Classic [2-2]

12/8/2011	West Virginia 85, K-State 80 [2 OTs]
12/21/2013	K-State 72, No. 21 Gonzaga 62
12/19/2015	K-State 61, Colorado State 56
12/9/2017	Tulsa 61, K-State 54

Other Games in INTRUST Bank Arena [1-0]

12/5/2021	K-State 65, Wichita State 59
-----------	------------------------------

Other Games in Wichita [7-11]

12/17/1932	Wichita State 29, K-State 27
1/8/1935	Wichita State 50, K-State 34
12/26/1946	K-State 48, Wichita State 41
3/13/1964	K-State 64, Texas-El Paso 60+
3/14/1964	K-State 94, Wichita State 86+
3/15/1968	TCU 77, K-State 72#
3/16/1968	Louisville 93, K-State 63#
12/13/1969	Wichita State 77, K-State 73
12/11/1970	Wichita State 64, K-State 51
12/22/1971	Wichita State 69, K-State 66 [OT]
12/13/1986	Wichita State 63, K-State 60
2/19/1989	K-State 73, Wichita State 71 [OT]
1/7/1991	K-State 67, Wichita State 66
12/21/1992	Wichita State 74, K-State 61
1/3/1995	Wichita State 75, K-State 51
12/10/1997	K-State 90, Wichita State 83 [OT]
11/21/2000	Wichita State 76, K-State 66
12/7/2002	K-State 79, Wichita State 66

+1964 NCAA Midwest Tournament Semifinals and Finals

#1968 NCAA Midwest Tournament Semifinals and Third-Place Game

1902-03 [0-5]

Captain: None

Table with 4 columns: Date, Opponent, W/L, Score. Rows include games against HASKELL, Topeka YMCA, at Bethany, at McPherson, and BAKER.



C.W. Melick Era (1905-06) Record: 6-9 (.400)

1905-06 [6-9]

Captain: None

Table with 4 columns: Date, Opponent, W/L, Score. Includes 'Glasco Tournament - Glasco, Kan.' and games against various opponents like Campbell, St. John's Military, and Fort Riley.



Mike Ahearn Era (1906-11) Record: 22-24 (.476)

1906-07 [4-6]

Captain: C.H. Carr

Table with 4 columns: Date, Opponent, W/L, Score. Games against HASKELL, at Baker, at Haskell, at Ottawa, BETHANY, OTTAWA, MISSOURI, KANSAS, KANSAS CITY DENTALS, and BAKER.

1907-08 [1-12]

Captain: L.G. Haynes

Table with 4 columns: Date, Opponent, W/L, Score. Games against NEBRASKA, HIGHLAND PARK, BETHANY, at Kansas, HASKELL, at Kansas Wesleyan, at Bethany, WASHBURN, GLASCO, OTTAWA, at Emporia State, OTTAWA, and at Washburn.

1908-09 [7-3]

Captain: C. Carpenter

Table with 4 columns: Date, Opponent, W/L, Score. Games against COTNER, KANSAS, NEBRASKA, at Clay Center High School, IOWA STATE, HASKELL, KANSAS WESLEYAN, MISSOURI, NEBRASKA WESLEYAN, and McPHERSON.

1909-10 [10-3]

Captain: C. Carpenter

Table with 4 columns: Date, Opponent, W/L, Score. Games against NEBRASKA, BAKER, #KANSAS CITY ATHLETIC CLUB, BETHANY, at Kansas, at Baker, NEBRASKA, at Nebraska Wesleyan, WASHBURN, KANSAS WESLEYAN, NEBRASKA WESLEYAN, NEBRASKA WESLEYAN, and McPHERSON.

Miss by crowd forfeit



Guy Lowman Era (1911-14) Record: 38-21 (.644)

1910-11 [5-3]

Captain: E.J. Edwards

Table with 4 columns: Date, Opponent, W/L, Score. Games against Friends, SOUTHWESTERN, at Southwestern, BETHANY, WILLIAM JEWELL, WASHBURN, KANSAS WESLEYAN, and at Washburn.

1911-12 [9-5]

Captain: Isaac Hahn

Table with 4 columns: Date, Opponent, W/L, Score. Games against SOUTHWESTERN, SOUTHWESTERN, FORT RILEY, OTTAWA, NEBRASKA, EMPORIA STATE, at Kansas, at Baker, WASHBURN, WASHBURN, BAKER, at Washburn, and KANSAS.

1912-13 [14-4]

Captain: Don McCallum

Table with 4 columns: Date, Opponent, W/L, Score. Games against SOUTHWESTERN, EMPORIA STATE, HASKELL, at Kansas, at Kansas, at Central Missouri, at Missouri, at Missouri, KANSAS, KANSAS, KANSAS, WASHBURN, MISSOURI, at Nebraska Wesleyan, GLASCO, BETHANY, EMPORIA STATE, at Washburn, and NEBRASKA WESLEYAN.

1913-14 [10-7/7-5 Missouri Valley (2nd)]

Captain: F.P. Root

Table with 4 columns: Date, Opponent, W/L, Score. Games against IOWA STATE, IOWA STATE, SOUTHWESTERN, KANSAS, KANSAS, KANSAS, WASHBURN, at Kansas, at Kansas, EMPORIA STATE, at Washburn, HASKELL, at Missouri, at Missouri, at Washington, at Washington, MISSOURI, MISSOURI, and MISSOURI.



Carl J. Merner Era (1914-16) Record: 19-15 (.559)

1914-15 [6-12/4-10 Missouri Valley (5th)]

Captain: Addell C. Jones

Table with 4 columns: Date, Opponent, W/L, Score. Games against BETHANY, WASHBURN, NEBRASKA, NEBRASKA, KANSAS, WASHINGTON, WASHINGTON, at Kansas, at Kansas, MISSOURI, MISSOURI, at Washburn, SAINT MARY, IOWA STATE, IOWA STATE, at Missouri, and at Missouri.

1915-16 [13-3/9-3 Missouri Valley (3rd)]

Captain: R.V. Adams

Table with 4 columns: Date, Opponent, W/L, Score. Games against KANSAS WESLEYAN, WASHBURN, at Kansas, at Kansas, EMPORIA STATE, WASHINGTON, WASHINGTON, NEBRASKA, NEBRASKA, KANSAS, KANSAS, MISSOURI, MISSOURI, CENTRAL MISSOURI, at Washington, and at Washington.



Zora G. Clevenger Era (1916-20) Record: 54-17 (.761)

1916-17 [15-2/10-2 Missouri Valley (1st)]

Captain: Roscoe McMillan

MISSOURI VALLEY CONFERENCE CHAMPIONS

Table with 4 columns: Date, Opponent, W/L, Score. Games against WASHBURN, BETHANY, at Kansas, at Kansas, at Washburn, KANSAS, KANSAS, WASHINGTON, WASHINGTON, NEBRASKA, NEBRASKA, EMPORIA STATE, ST. MARY'S, at Washington, at Washington, MISSOURI, MISSOURI, and MISSOURI.

1917-18 [12-5/10-5 Missouri Valley (2nd)]

Captain: Ralph Van Trine

Table with 4 columns: Date, Opponent, W/L, Score. Games against at Saint Mary, KANSAS WESLEYAN, IOWA STATE, DRAKE, at Kansas, at Kansas, WASHINGTON, WASHINGTON, at Drake, at Drake, at Iowa State, MISSOURI, MISSOURI, KANSAS, KANSAS, NEBRASKA, and NEBRASKA.

1918-19 [17-2/10-2 Missouri Valley (1st)]

Captain: Johnny Clarke

MISSOURI VALLEY CONFERENCE CHAMPIONS

Table with 4 columns: Date, Opponent, W/L, Score. Games against WASHBURN, FORT RILEY, FORT RILEY, HASKELL, SAINT MARY, KANSAS, KANSAS, at Iowa State, at Drake, at Iowa State, at Drake, EMPORIA STATE, at Kansas, at Kansas, at Polytechnic Institute, NEBRASKA, NEBRASKA, at Missouri, and at Missouri.

1919-20 [10-8/8-8 Missouri Valley (4th)]

Captain: G.W. Hinds

Table with 4 columns: Date, Opponent, W/L, Score. Games against FORT RILEY, FORT RILEY, GRINNELL, GRINNELL, OKLAHOMA, OKLAHOMA, at Missouri, at Missouri, KANSAS, KANSAS, IOWA STATE, IOWA STATE, at Oklahoma, at Oklahoma, MISSOURI, MISSOURI, MISSOURI, MISSOURI, and at Kansas.



E.A. Knoth Era (1920-21) Record: 12-5 (.706)

1920-21 [12-5/9-4 Missouri Valley (3rd)]

Captain: H.L. Bungler

Table with 4 columns: Date, Opponent, W/L, Score. Games against OTTAWA, OKLAHOMA, OKLAHOMA, at Iowa State, at Iowa State, at Des Moines, at Drake, BETHANY, at Kansas, at Kansas, at Missouri, at Missouri, KANSAS, KANSAS, KANSAS, WASHINGTON, KANSAS, NICKERSON CLUB, MISSOURI, MISSOURI, MISSOURI, and MISSOURI.



E.C. Curtiss Era (1921-23) Record: 5-28 (.152)

1921-22 [3-14/3-13 Missouri Valley (7th)]

Captain: W.C. Cowell

Table with 4 columns: Date, Opponent, W/L, Score. Games against GRINNELL, WASHINGTON, IOWA STATE, at Oklahoma, at Oklahoma State, EMPORIA STATE, at Missouri, KANSAS, OKLAHOMA, NEBRASKA, at Iowa State, at Grinnell, at Kansas, DRAKE, at Drake, NEBRASKA, MISSOURI, and MISSOURI.

1958-59 [25-2/14-0 Big Eight (1st)]

Captain: Don Matuszak
NCAA MIDWEST REGIONAL FINAL
BIG EIGHT CONFERENCE CHAMPIONS
BIG EIGHT HOLIDAY CHAMPIONS
FINAL RANKING: No. 1 (AP), No. 1 (UPI)

Table with 5 columns: Date, KSU, Opp, Opponent, W/L, Score. Rows include D1 vs PURDUE, D6 vs INDIANA (OT), D12 vs at California, etc.

Big Eight Holiday Tournament - Kansas City, Mo.

Table with 5 columns: Date, KSU, Opp, Opponent, W/L, Score. Rows include D26 vs. Missouri, D29 vs. Oklahoma, D30 vs. Colorado, etc.

NCAA Midwest Regional - Lawrence, Kan.

Table with 5 columns: Date, KSU, Opp, Opponent, W/L, Score. Rows include M13 vs. DePaul, M14 vs. Cincinnati.

^ Sunflower Doubleheader (Manhattan, Kan.)
† Sunflower Doubleheader (Lawrence, Kan.)

Scoring Leaders

Table with 5 columns: Name, Ht., Yr., Pos., PPG. Rows include Bob Boozer (6-8 Sr. F/C 25.6), Wally Frank (6-8 Jr. F 12.8), etc.

1959-60 [16-10/10-4 Big Eight (t-1st)]

Captain: Wally Frank
NCAA TOURNAMENT PLAY-IN GAME
BIG EIGHT CO-CONFERENCE CHAMPIONS
FINAL RANKING: No. 16 (UPI)

Table with 5 columns: Date, KSU, Opp, Opponent, W/L, Score. Rows include D1 vs. SOUTH DAKOTA STATE, D5 vs. SAINT LOUIS, etc.

Big Eight Holiday Tournament - Kansas City, Mo.

Table with 5 columns: Date, KSU, Opp, Opponent, W/L, Score. Rows include D26 vs. Iowa State (OT), D29 vs. Nebraska, D30 vs. Oklahoma State, etc.

NCAA Tournament Playoff - Manhattan, Kan.

Table with 5 columns: Date, KSU, Opp, Opponent, W/L, Score. Row M9 vs. KANSAS* (OT).

Raleigh, N.C.
^ Sunflower Doubleheader (Manhattan, Kan.)
† Sunflower Doubleheader (Lawrence, Kan.)

Scoring Leaders

Table with 5 columns: Name, Ht., Yr., Pos., PPG. Rows include Wally Frank (6-8 Sr. F 14.7), Cedric Price (6-6 Jr. C 9.3), etc.

1960-61 [22-5/13-1 Big Eight (1st)]

Captain: Cedric Price
NCAA MIDWEST REGIONAL FINAL
BIG EIGHT CONFERENCE CHAMPIONS
BIG EIGHT HOLIDAY CHAMPIONS
FINAL RANKING: No. 4 (AP), No. 4 (UPI)

Table with 5 columns: Date, KSU, Opp, Opponent, W/L, Score. Rows include D3 vs. TEXAS A&M, D5 vs. INDIANA, D9 vs. at UCLA, etc.

Big Eight Holiday Tournament - Kansas City, Mo.

Table with 5 columns: Date, KSU, Opp, Opponent, W/L, Score. Rows include D26 vs. Oklahoma State, D28 vs. Oklahoma State, D29 vs. Kansas (OT), etc.

NCAA Midwest Regional - Lawrence, Kan.

Table with 5 columns: Date, KSU, Opp, Opponent, W/L, Score. Rows include M17 vs. Houston, M18 vs. Cincinnati.

^ Sunflower Doubleheader (Manhattan, Kan.)
† Sunflower Doubleheader (Lawrence, Kan.)
! Later forfeited by Colorado

Scoring Leaders

Table with 5 columns: Name, Ht., Yr., Pos., PPG. Rows include Larry Comley (6-5 Jr. F 18.3), Cedric Price (6-6 Sr. C 16.9), etc.

1961-62 [22-3/12-2 Big Eight (2nd)]

Captain: Richard Ewy
BIG EIGHT HOLIDAY CHAMPIONS
FINAL RANKING: No. 5 (UPI), No. 6 (AP)

Table with 5 columns: Date, KSU, Opp, Opponent, W/L, Score. Rows include N28 vs. NEW MEXICO, D7 vs. at Saint Louis, D9 vs. at Indiana, etc.

Kentucky Invitational - Lexington, Ky.

Table with 5 columns: Date, KSU, Opp, Opponent, W/L, Score. Rows include D22 vs. Xavier, D23 vs. at Kentucky.

Big Eight Holiday Tournament - Kansas City, Mo.

Table with 5 columns: Date, KSU, Opp, Opponent, W/L, Score. Rows include D27 vs. Nebraska, D29 vs. Missouri, D30 vs. Iowa State, etc.

† Sunflower Doubleheader (Lawrence, Kan.)
^ Sunflower Doubleheader (Manhattan, Kan.)

Scoring Leaders

Table with 5 columns: Name, Ht., Yr., Pos., PPG. Rows include Mike Wroblewski (6-8 Sr. C 19.0), Pat McKenzie (6-5 Sr. F 11.0), etc.

1962-63 [16-9/11-3 Big Eight (t-1st)]

Captain: Al Peithman
BIG EIGHT CO-CONFERENCE CHAMPIONS
FINAL RANKING: No. 19 (UPI)

Table with 5 columns: Date, KSU, Opp, Opponent, W/L, Score. Rows include D1 vs. at Michigan State, D3 vs. at Minnesota, D8 vs. SAINT LOUIS, etc.

Big Eight Holiday Tournament - Kansas City, Mo.

Table with 5 columns: Date, KSU, Opp, Opponent, W/L, Score. Rows include D27 vs. Missouri, D28 vs. Oklahoma State, D29 vs. Kansas (4 OTs), etc.

^ Sunflower Doubleheader (Manhattan, Kan.)
† Sunflower Doubleheader (Lawrence, Kan.)

Scoring Leaders

Table with 5 columns: Name, Ht., Yr., Pos., PPG. Rows include Willie Murrell (6-6 Jr. F 18.6), Gary Marriott (6-5 Sr. F 13.9), etc.

1963-64 [22-7/12-2 Big Eight (1st)]

Captain: Max Moss
NCAA FINAL FOUR
NCAA MIDWEST REGION CHAMPIONS
BIG EIGHT CONFERENCE CHAMPIONS
BIG EIGHT HOLIDAY CHAMPIONS
FINAL RANKING: No. 12 (UPI)

Table with 5 columns: Date, KSU, Opp, Opponent, W/L, Score. Rows include N30 vs. MINNESOTA, D3 vs. SOUTH DAKOTA STATE, D7 vs. at Saint Louis, etc.

Big Eight Holiday Tournament - Kansas City, Mo.

Table with 5 columns: Date, KSU, Opp, Opponent, W/L, Score. Rows include D26 vs. Nebraska, D28 vs. Missouri, D30 vs. Oklahoma State, etc.

NCAA Midwest Regional - Wichita, Kan.

Table with 5 columns: Date, KSU, Opp, Opponent, W/L, Score. Rows include M13 vs. UTEP, M14 vs. Wichita State.

NCAA Final Four - Kansas City, Mo.

Table with 5 columns: Date, KSU, Opp, Opponent, W/L, Score. Rows include M20 vs. UCLA, M21 vs. Michigan.

† Sunflower Doubleheader (Lawrence, Kan.)
^ Sunflower Doubleheader (Manhattan, Kan.)

Scoring Leaders

Table with 5 columns: Name, Ht., Yr., Pos., PPG. Rows include Willie Murrell (6-6 Sr. F 22.3), Roger Suttner (7-0 Sr. C 12.9), etc.

1964-65 [12-13/5-9 Big Eight (t-6th)]

Captain: Jeff Simons

Table with 5 columns: Date, KSU, Opp, Opponent, W/L, Score. Rows include D2 vs. CREIGHTON, D5 vs. INDIANA, D7 vs. SOUTHERN ILLINOIS, etc.

Big Eight Holiday Tournament - Kansas City, Mo.

Table with 5 columns: Date, KSU, Opp, Opponent, W/L, Score. Rows include D26 vs. Oklahoma, D29 vs. Kansas, D30 vs. Missouri, etc.

^ Sunflower Doubleheader (Manhattan, Kan.)
† Sunflower Doubleheader (Lawrence, Kan.)

Scoring Leaders

Table with 5 columns: Name, Ht., Yr., Pos., PPG. Rows include Ron Paradis (6-2 Jr. G 12.3), Jeff Simons (6-5 Sr. F 11.3), etc.

1965-66 [14-11/9-5 Big Eight (3rd)]

Captain: Sammy Robinson

Table with 5 columns: Date, KSU, Opp, Opponent, W/L, Score. Rows include D1 vs. at Creighton, D4 vs. TULSA, D10 vs. vs. St. John's, etc.

Big Eight Holiday Tournament - Kansas City, Mo.

Table with 5 columns: Date, KSU, Opp, Opponent, W/L, Score. Rows include D28 vs. Kansas, D29 vs. Colorado, D30 vs. Missouri, etc.

† Sunflower Doubleheader (Lawrence, Kan.)
^ Sunflower Doubleheader (Manhattan, Kan.)

Scoring Leaders

Table with 5 columns: Name, Ht., Yr., Pos., PPG. Rows include Nick Pino (7-1 So. C 10.9), Sammy Robinson (6-0 Sr. G 9.0), etc.

1966-67 [17-8/9-5 Big Eight (4th)]

Captain: Dennis Berkholtz

Table with 5 columns: Date, KSU, Opp, Opponent, W/L, Score. Rows include D1 vs MINNESOTA, D3 vs OREGON, D9 vs BAYLOR, D10 vs Florida State, D12 vs INDIANA, D17 vs Texas Tech.

Kentucky Invitational - Lexington, Ky.

Table with 5 columns: Date, KSU, Opp, Opponent, W/L, Score. Rows include D22 vs Penn State, D23 at Kentucky.

Big Eight Holiday Tournament - Kansas City, Mo.

Table with 5 columns: Date, KSU, Opp, Opponent, W/L, Score. Rows include D27 vs Nebraska, D28 vs Iowa State, D30 vs Oklahoma, J7 at Colorado, J10 MISSOURI*, J14 IOWA STATE* (OT), J21 at Oklahoma State*, J30 at Oklahoma*, F4 NEBRASKA*, F11 7 KANSAS*, F14 at Missouri*, F18 COLORADO*, F25 at Nebraska*, F27 OKLAHOMA*, M4 OKLAHOMA STATE*, M6 at Iowa State*, M11 3 at Kansas*.

^ Sunflower Doubleheader (Manhattan, Kan.)
^ Sunflower Doubleheader (Lawrence, Kan.)

Scoring Leaders

Table with 5 columns: Name, Ht., Yr., Pos., PPG. Rows include Earl Seyfert, Dennis Berkholtz, Nick Pino, Steve Honeycutt, Roy Smith.

1967-68 [19-9/11-3 Big Eight (1st)]

Captains: Steve Honeycutt, Earl Seyfert

NCAA MIDWEST REGIONAL SEMIFINALS

BIG EIGHT CONFERENCE CHAMPIONS

FINAL RANKING: No. 14 (UPI)

Table with 5 columns: Date, KSU, Opp, Opponent, W/L, Score. Rows include D2 vs CAL STATE FULLERTON, D5 at Minnesota, D9 at Tulsa, D11 at Indiana, D15 vs Texas A&M*, D16 CINCINNATI* (OT), D19 NORTH DAKOTA STATE.

Big Eight Holiday Tournament - Kansas City, Mo.

Table with 5 columns: Date, KSU, Opp, Opponent, W/L, Score. Rows include D27 vs Missouri, D29 vs Colorado, D30 vs Nebraska, J6 at Oklahoma State*, J9 NEBRASKA*, J13 IOWA STATE*, J15 at Colorado* (OT), J20 KANSAS*, J29 at Oklahoma*, F3 at Southern Illinois, F5 MISSOURI*, F10 at Nebraska*, F12 CREIGHTON, F17 OKLAHOMA*, F24 at Kansas* (OT), F27 at Missouri*, M2 COLORADO*, M4 at Iowa State*, M9 OKLAHOMA STATE*.

NCAA Midwest Regional - Wichita, Kan.

Table with 5 columns: Date, KSU, Opp, Opponent, W/L, Score. Rows include M15 vs TCU, M16 9 vs Louisville.

^ Sunflower Doubleheader (Lawrence, Kan.)
^ Sunflower Doubleheader (Manhattan, Kan.)

Scoring Leaders

Table with 5 columns: Name, Ht., Yr., Pos., PPG. Rows include Steve Honeycutt, Earl Seyfert, Nick Pino, Gene Williams, Ray Willis, Jeff Webb.



Lowell "Cotton" Fitzsimmons Era (1968-70)
Record: 34-20 (.630)

1968-69 [14-12/9-5 Big Eight (2nd)]

Captain: Steve Honeycutt

Table with 5 columns: Date, KSU, Opp, Opponent, W/L, Score. Rows include D2 14 at Cincinnati, D7 TULSA, D9 INDIANA (OT), D13 SYRACUSE^, D14 vs Creighton, D16 12 at Houston (OT).

Vanderbilt Invitational - Nashville, Tenn.

Table with 5 columns: Date, KSU, Opp, Opponent, W/L, Score. Rows include D20 vs N.C. State, D21 at Vanderbilt.

Big Eight Holiday Tournament - Kansas City, Mo.

Table with 5 columns: Date, KSU, Opp, Opponent, W/L, Score. Rows include D27 vs Iowa State, D28 vs Oklahoma State, D30 vs Colorado, J4 at Iowa State*, J7 NEBRASKA*, J11 OKLAHOMA*, J13 at Colorado*, J18 10 KANSAS*, F1 at Oklahoma State*, F3 SOUTHERN ILLINOIS, F8 IOWA STATE*, F15 14 COLORADO*, F17 at Oklahoma*, F22 OKLAHOMA STATE*, F24 at Missouri*, M1 at Nebraska*, M3 MISSOURI*, M8 19 at Kansas*.

^ Doubleheader, Lawrence, Kan.

Scoring Leaders

Table with 5 columns: Name, Ht., Yr., Pos., PPG. Rows include Jerry Venable, Steve Honeycutt, Gene Williams, Eddie Smith, Jeff Webb.

1969-70 [20-8/10-4 Big Eight (1st)]

Captain: Jerry Venable

NCAA MIDWEST REGIONAL SEMIFINALS

BIG EIGHT CONFERENCE CHAMPIONS

Table with 5 columns: Date, KSU, Opp, Opponent, W/L, Score. Rows include D1 INDIANA STATE, D5 at Creighton, D8 at Indiana, D12 WICHITA STATE, D13 at Wichita State, D15 VANDERBILT.

Texas Classic - Fort Worth, Texas

Table with 5 columns: Date, KSU, Opp, Opponent, W/L, Score. Rows include D19 at TCU, D20 vs UT-Arlington.

Big Eight Holiday Tournament - Kansas City, Mo.

Table with 5 columns: Date, KSU, Opp, Opponent, W/L, Score. Rows include D26 vs Oklahoma State, D29 vs Oklahoma, D30 vs Missouri, J5 OKLAHOMA STATE*, J10 16 OKLAHOMA*, J13 at Nebraska*, J17 ST. FRANCIS (Pa.), J26 17 at Oklahoma State*, J31 19 MISSOURI*, F2 19 IOWA STATE*, F7 18 at Colorado*, F9 18 at Iowa State*, F14 KANSAS*, F16 at Missouri*, F21 18 NEBRASKA*, F26 17 COLORADO*, F28 17 at Oklahoma*, M7 16 at Kansas*.

NCAA Midwest Regional Semifinals - Lawrence, Kan.

Table with 5 columns: Date, KSU, Opp, Opponent, W/L, Score. Row: M12 vs New Mexico State.

NCAA Midwest Regional Consolation - Lawrence, Kan.

Table with 5 columns: Date, KSU, Opp, Opponent, W/L, Score. Row: M14 12 vs Houston.

Scoring Leaders

Table with 5 columns: Name, Ht., Yr., Pos., PPG. Rows include Jerry Venable, Bob Zender, David Hall, Jeff Webb, Wheeler Hughes.



Jack Hartman Era (1970-86)
Record: 295-169 (.636)

1970-71 [11-15/6-8 Big Eight (1-5th)]

Captains: Terry Snider, David Hall

Table with 5 columns: Date, KSU, Opp, Opponent, W/L, Score. Rows include D1 TCU, D5 16 INDIANA, D11 at Wichita State, D12 WICHITA STATE, D14 VANDERBILT.

Kentucky Invitational - Lexington, Ky.

Table with 5 columns: Date, KSU, Opp, Opponent, W/L, Score. Rows include D18 vs Purdue, D19 vs DePaul, D21 WASHINGTON.

Big Eight Holiday Tournament - Kansas City, Mo.

Table with 5 columns: Date, KSU, Opp, Opponent, W/L, Score. Rows include D28 vs Colorado, D29 vs Oklahoma State, D30 vs Oklahoma, J9 NEBRASKA*, J11 at Oklahoma*, J16 at Missouri*, J23 HOUSTON, J25 OKLAHOMA*, J30 5 at Colorado*, F1 at Kansas*, F6 IOWA STATE*, F8 OKLAHOMA STATE*, F13 at Iowa State*, F10 COLORADO*, F22 5 KANSAS*, M2 at Oklahoma State*, F7 at Nebraska*, M6 MISSOURI*.

Scoring Leaders

Table with 5 columns: Name, Ht., Yr., Pos., PPG. Rows include Steve Mitchell, Ernie Kusnyer, David Hall, Terry Snider, Bob Zender.

FIRST YEAR OF FRESHMAN ELIGIBILITY

1971-72 [19-9/12-2 Big Eight (1st)]

Captains: Robert Zender, David Hall

NCAA MIDWEST REGIONAL FINAL

BIG EIGHT CONFERENCE CHAMPIONS

FINAL RANKING: No. 16 (UPI)

Table with 5 columns: Date, KSU, Opp, Opponent, W/L, Score. Rows include D3 19 at BYU, D4 vs Pacific, D6 10 KENTUCKY, D8 TEXAS, D11 WICHITA STATE, D13 CREIGHTON, D17 at Washington, D18 at Washington, D22 at Wichita State (OT).

BYU Classic - Provo, Utah

Table with 5 columns: Date, KSU, Opp, Opponent, W/L, Score. Rows include D3 19 at BYU, D4 vs Pacific, D6 10 KENTUCKY, D8 TEXAS, D11 WICHITA STATE, D13 CREIGHTON, D17 at Washington, D18 at Washington, D22 at Wichita State (OT).

Big Eight Holiday Tournament - Kansas City, Mo.

Table with 5 columns: Date, KSU, Opp, Opponent, W/L, Score. Rows include D28 vs Oklahoma, D29 vs Iowa State, D30 vs Missouri, J15 IOWA STATE*, J17 at Kansas* (2 OTs), J22 at Oklahoma State*, J31 at Oklahoma*, F1 at Nebraska*, F5 15 MISSOURI*, F12 at Colorado*, F15 KANSAS*, F19 at Iowa State*, F21 OKLAHOMA STATE*, F26 at Oklahoma*, M7 18 COLORADO*, M4 18 at Missouri*, M11 NEBRASKA* (OT).

NCAA Midwest Regional - Ames, Iowa

Table with 5 columns: Date, KSU, Opp, Opponent, W/L, Score. Rows include M16 vs Texas, M18 4 vs Louisville.

Scoring Leaders

Table with 5 columns: Name, Ht., Yr., Pos., PPG. Rows include David Hall, Danny Beard, Ernie Kusnyer, Steve Mitchell, Lon Kruger.

1972-73 [23-5/12-2 Big Eight (1st)]

Captain: Ernie Kusnyer

NCAA MIDWEST REGIONAL FINAL

BIG EIGHT CONFERENCE CHAMPIONS

FINAL RANKING: No. 7 (UPI), No. 9 (AP)

Table with 5 columns: Date, KSU, Opp, Opponent, W/L, Score. Rows include N27 17 SAN DIEGO STATE, D1 17 EASTERN KENTUCKY, D4 16 at Utah, D9 16 at Tulsa, D11 16 NORTH TEXAS, D13 20 at Iowa, D16 20 WASHINGTON, D23 17 ARIZONA.

Big Eight Holiday Tournament - Kansas City, Mo.

Table with 5 columns: Date, KSU, Opp, Opponent, W/L, Score. Rows include D28 16 vs Kansas, D29 16 vs Iowa State, D30 16 7 vs Missouri, J10 17 at SMU, J13 17 5 MISSOURI*, J20 14 at Oklahoma*, J23 18 at Kansas*, J27 18 OKLAHOMA STATE*, F3 18 at Nebraska*, F6 18 IOWA STATE*, F10 18 at Colorado*, F13 15 KANSAS*, F17 15 at Iowa State*, F20 13 16 at Missouri*, F24 13 OKLAHOMA STATE*, F26 13 at Oklahoma State*, M3 16 NEBRASKA*, M10 11 COLORADO*.

NCAA Midwest Regional - Houston, Texas

Table with 5 columns: Date, KSU, Opp, Opponent, W/L, Score. Rows include M15 9 7 vs Louisiana, M17 9 12 vs Memphis.

Scoring Leaders

Table with 5 columns: Name, Ht., Yr., Pos., PPG. Rows include Steve Mitchell, Ernie Kusnyer, Lon Kruger, Larry Williams, Bob Chipman.

1973-74 [19-8/11-3 Big Eight (2nd)]

Captains: Lon Kruger, Eugene McVey

Table with 5 columns: Date, KSU, Opp, Opponent, W/L, Score. Rows include D1 UTAH, D3 SMU, D6 13 at Texas, D8 13 ARIZONA STATE, D11 15 IOWA, D15 15 at BYU, D19 13 14 at Arizona, D21 13 at San Diego State.

Big Eight Holiday Tournament - Kansas City, Mo.

Table with 5 columns: Date, KSU, Opp, Opponent, W/L, Score. Rows include D27 18 vs Nebraska, D28 18 vs Iowa State, D29 18 vs Colorado, J9 TRUMAN STATE, J12 at Oklahoma*, J14 at Oklahoma State*, J19 18 MISSOURI*, J22 at Nebraska*, J26 at Iowa STATE*, F2 COLORADO*, F4 OKLAHOMA STATE*, F9 at Iowa State*, F13 16 KANSAS*, F16 at Colorado*, F23 18 OKLAHOMA STATE*, F26 at Missouri*, M2 NEBRASKA*, M6 15 at Kansas*.

Commissioner's Classic - St. Louis, Mo.

Table with 5 columns: Date, KSU, Opp, Opponent, W/L, Score. Row: M15 vs Bradley.

Scoring Leaders

Table with 5 columns: Name, Ht., Yr., Pos., PPG. Rows include Lon Kruger, Larry Williams, Gene McVey, Danny Beard, Dean Harris.

1974-75 [20-9/10-4 Big Eight (2nd)]

Captains: Douglas Snider, Carl Gerlach
NCAA EAST REGIONAL FINAL
FINAL RANKING: No. 15 (AP)

Table with 6 columns: Date, KSU, Opp, Opponent, W/L, Score. Rows include N30 vs MONTANA STATE and D9 vs HOFSTRA.

Fiesta Bowl Classic - Tempe/Tucson, Ariz.

Table with 6 columns: Date, KSU, Opp, Opponent, W/L, Score. Rows include D13 vs Arizona State and D21 vs Houston.

Big Eight Holiday Tournament - Kansas City, Mo.

Table with 6 columns: Date, KSU, Opp, Opponent, W/L, Score. Rows include D27 vs Missouri and D30 vs Nebraska.

NCAA East Regional - Philadelphia, Pa.

Table with 6 columns: Date, KSU, Opp, Opponent, W/L, Score. Rows include M15 vs Penn and M22 vs Syracuse (OT).

Scoring Leaders

Table with 5 columns: Name, Ht., Yr., Pos., PPG. Rows include Chuckie Williams and Mike Evans.

1975-76 [20-8/11-3 Big Eight (2nd)]

Captains: Chuckie Williams, Carl Gerlach
NIT FIRST ROUND

Table with 6 columns: Date, KSU, Opp, Opponent, W/L, Score. Rows include N29 vs Texas Tech and D1 vs LOUISIANA TECH.

Vanderbilt Invitational - Nashville, Tenn.

Table with 6 columns: Date, KSU, Opp, Opponent, W/L, Score. Rows include D5 vs Holy Cross (OT) and D15 vs CENTRAL MISSOURI.

Big Eight Holiday Tournament - Kansas City, Mo.

Table with 6 columns: Date, KSU, Opp, Opponent, W/L, Score. Rows include D26 vs Iowa State and D30 vs Colorado.

NIT Tournament - New York City, N.Y.

Table with 6 columns: Date, KSU, Opp, Opponent, W/L, Score. Row includes M16 vs Kentucky.

Scoring Leaders

Table with 5 columns: Name, Ht., Yr., Pos., PPG. Rows include Chuckie Williams and Mike Evans.

1976-77 [24-7/11-3 Big Eight (1st)]

Captains: Darryl Winston, Mike Evans
NCAA MIDWEST REGIONAL SEMIFINALS
BIG EIGHT CONFERENCE CHAMPIONS
BIG EIGHT TOURNAMENT CHAMPIONS
FINAL RANKING: No. 11 (UPI), No. 16 (AP)

Table with 6 columns: Date, KSU, Opp, Opponent, W/L, Score. Rows include N27 vs VANDERBILT and D23 vs Minnesota*

Big Eight Holiday Tournament - Kansas City, Mo.

Table with 6 columns: Date, KSU, Opp, Opponent, W/L, Score. Rows include D27 vs Oklahoma State and D30 vs Colorado.

Big Eight Tournament Play-In - Manhattan, Kan.

Table with 6 columns: Date, KSU, Opp, Opponent, W/L, Score. Row includes F26 vs IOWA STATE.

Big Eight Tournament - Kansas City, Mo.

Table with 6 columns: Date, KSU, Opp, Opponent, W/L, Score. Rows include M3 vs Kansas and M4 vs Missouri (OT).

NCAA Midwest Regional - Oklahoma City, Okla.

Table with 6 columns: Date, KSU, Opp, Opponent, W/L, Score. Rows include M12 vs Providence and M17 vs Marquette.

1 Letter forfeited by the NCAA

Scoring Leaders

Table with 5 columns: Name, Ht., Yr., Pos., PPG. Rows include Mike Evans and Curtis Redding.

1977-78 [18-11/7-7 Big Eight (1-4th)]

Captain: Mike Evans

Table with 6 columns: Date, KSU, Opp, Opponent, W/L, Score. Rows include N26 vs NORTHERN ILLINOIS and D14 vs ARIZONA STATE.

Sun Bowl Invitational - El Paso, Texas

Table with 6 columns: Date, KSU, Opp, Opponent, W/L, Score. Rows include D16 vs Army and D22 vs NORTH TEXAS.

Big Eight Holiday Tournament - Kansas City, Mo.

Table with 6 columns: Date, KSU, Opp, Opponent, W/L, Score. Rows include D27 vs Colorado and D30 vs Kansas.

Big Eight Tournament Play-In - Manhattan, Kan.

Table with 6 columns: Date, KSU, Opp, Opponent, W/L, Score. Row includes F28 vs OKLAHOMA.

Big Eight Tournament - Kansas City, Mo.

Table with 6 columns: Date, KSU, Opp, Opponent, W/L, Score. Rows include M3 vs Kansas and M4 vs Missouri (OT).

Scoring Leaders

Table with 5 columns: Name, Ht., Yr., Pos., PPG. Rows include Mike Evans and Curtis Redding.

1978-79 [16-12/8-6 Big Eight (t-2nd)]

Captain: Steve Soldner

Table with 6 columns: Date, KSU, Opp, Opponent, W/L, Score. Rows include N25 vs NORTHERN IOWA and D23 vs at Long Beach State.

Big Eight Holiday Tournament - Kansas City, Mo.

Table with 6 columns: Date, KSU, Opp, Opponent, W/L, Score. Rows include D28 vs Oklahoma and D30 vs Missouri.

Big Eight Tournament Play-In - Manhattan, Kan.

Table with 6 columns: Date, KSU, Opp, Opponent, W/L, Score. Row includes F27 vs NEBRASKA (2 OTs).

Big Eight Tournament - Kansas City, Mo.

Table with 6 columns: Date, KSU, Opp, Opponent, W/L, Score. Row includes M2 vs Oklahoma.

Scoring Leaders

Table with 5 columns: Name, Ht., Yr., Pos., PPG. Rows include Rolando Blackman and Steve Soldner.

1979-80 [22-9/8-6 Big Eight (t-2nd)]

Captain: Rolando Blackman

NCAA MIDWEST SECOND ROUND
BIG EIGHT TOURNAMENT CHAMPIONS
FINAL RANKING: No. 20 (UPI)

Table with 6 columns: Date, KSU, Opp, Opponent, W/L, Score. Rows include D1 vs NORTHERN IOWA and D8 vs WISCONSIN-PARKSIDE.

Table with 6 columns: Date, KSU, Opp, Opponent, W/L, Score. Rows include D10 vs SOUTH DAKOTA and D30 vs Arkansas^.

Table with 6 columns: Date, KSU, Opp, Opponent, W/L, Score. Rows include J2 vs LONG BEACH STATE and F26 vs IOWA STATE.

Big Eight Tournament Play-In - Manhattan, Kan.

Table with 6 columns: Date, KSU, Opp, Opponent, W/L, Score. Row includes F26 vs IOWA STATE.

Big Eight Tournament - Kansas City, Mo.

Table with 6 columns: Date, KSU, Opp, Opponent, W/L, Score. Rows include F29 vs Nebraska and M1 vs Kansas.

NCAA Midwest First/Second Rounds - Lincoln, Neb.

Table with 6 columns: Date, KSU, Opp, Opponent, W/L, Score. Rows include M6 vs (10) Arkansas and M8 vs (2) Louisville (OT).

* Played in Free Bluff, Ark.

Scoring Leaders

Table with 5 columns: Name, Ht., Yr., Pos., PPG. Rows include Rolando Blackman and Tyrone Adams.

1980-81 [24-9/9-5 Big Eight (t-2nd)]

Captains: Rolando Blackman, Fred Barton
NCAA WEST REGIONAL FINAL

Table with 6 columns: Date, KSU, Opp, Opponent, W/L, Score. Rows include N29 vs NORTHERN IOWA and D23 vs INDIANA.

Table with 6 columns: Date, KSU, Opp, Opponent, W/L, Score. Rows include D27 vs Arkansas^ (OT) and D31 vs FRESNO STATE.

Big Eight Tournament Play-In - Manhattan, Kan.

Table with 6 columns: Date, KSU, Opp, Opponent, W/L, Score. Row includes M3 vs OKLAHOMA.

Big Eight Tournament - Kansas City, Mo.

Table with 6 columns: Date, KSU, Opp, Opponent, W/L, Score. Rows include M6 vs Colorado and M7 vs Kansas.

NCAA West First/Second Rounds - Los Angeles, Calif.

Table with 6 columns: Date, KSU, Opp, Opponent, W/L, Score. Rows include M12 vs (9) San Francisco and M14 vs (1) Oregon State.

NCAA West Regional - Salt Lake City, Utah

Table with 6 columns: Date, KSU, Opp, Opponent, W/L, Score. Rows include M19 vs (4) Illinois and M21 vs (2) North Carolina.

* Played in Kansas City, Mo.

Scoring Leaders

Table with 5 columns: Name, Ht., Yr., Pos., PPG. Rows include Rolando Blackman and Randy Reed.

1981-82 [23-8/10-4 Big Eight (2nd)]

Captains: Ed Nealy, Tyrone Adams

NCAA MIDWEST REGIONAL SEMIFINALS
FINAL RANKING: No. 18 (UPI)

Table with 6 columns: Date, KSU, Opp, Opponent, W/L, Score. Rows include N28 vs NORTHERN IOWA and D3 vs AUBURN-MONTGOMERY.

Table with 6 columns: Date, KSU, Opp, Opponent, W/L, Score. Rows include D9 vs Illinois and D12 vs WISCONSIN-PARKSIDE.

Table with 6 columns: Date, KSU, Opp, Opponent, W/L, Score. Rows include J4 vs UNLV and J9 vs WESTERN ILLINOIS.

Big Eight Tournament Play-In - Manhattan, Kan.

Table with 6 columns: Date, KSU, Opp, Opponent, W/L, Score. Row includes M2 vs KANSAS.

Big Eight Tournament - Kansas City, Mo.

Table with 6 columns: Date, KSU, Opp, Opponent, W/L, Score. Row includes M5 vs Oklahoma.

NCAA Midwest First/Second Rounds - Dallas, Texas

Table with 6 columns: Date, KSU, Opp, Opponent, W/L, Score. Rows include M12 vs (12) Northern Illinois and M14 vs (4) Arkansas.

NCAA Midwest Regional Semifinals - St. Louis, Mo.

Table with 6 columns: Date, KSU, Opp, Opponent, W/L, Score. Row includes M19 vs (8) Boston College.

Scoring Leaders

Table with 5 columns: Name, Ht., Yr., Pos., PPG. Rows include Tyrone Adams and Randy Reed.



2006-07 [23-12/10-6 Big 12 [4th] | Head Coach Bob Huggins

2006-07 [23-12/10-6 Big 12 (4th)]

Overall Home Away Neutral
All Games 23-12 14-3 6-7 3-2
Big 12 Games 10-6 6-2 4-4
Non-Conference 13-6 8-1 2-3 3-2

Date KSU Opp Opponent W/L Score
N11 — — WILLIAM & MARY W 70-60
N15 — — at Rutgers W 55-41
N18 — — TENNESSEE TECH W 101-79

^ Played in Cincinnati, Ohio (U.S. Bank Arena)

Season Boxscore

Captains: David Hoskins, Cartier Martin

Table with columns: No, Player, GP, GS, Min, Avg, FG, FGA, Pct, 3FG, FGA, Pct, FT, FTA, Pct, Reb (Off, Def, Tot), Avg, PF, FO, A, TO, Blk, Stl, Pts, Avg. Includes totals for TEAM and OPPONENTS.

Numerical Roster

Table with columns: No, Name, Pos, Ht, Wt, Yr-Exp, Hometown (Schools). Lists 55 players with their statistics and hometowns.

Head Coach: Bob Huggins | Assistant Coaches: Frank Martin, Dalonte Hill, Erik Martin

Season Notes

- NIT SECOND ROUND
■ K-State produced its first 20-win season and advanced to the postseason (NIT) for the first time since 1998-99 in Bob Huggins' first and only season as head coach.

2007-08 [21-12/10-6 Big 12 [3rd] | Head Coach Frank Martin

2007-08 [21-12/10-6 Big 12 (3rd)]

Overall Home Away Neutral
All Games 21-12 15-2 3-5 3-5
Big 12 Games 10-6 7-1 3-5
Non-Conference 11-6 8-1 0-0 3-5

Date KSU Opp Opponent W/L Score
N9 25 — SACRAMENTO STATE W 94-63
N11 25 — PITTSBURG STATE W 76-66
N17 22 — WESTERN ILLINOIS W 77-64

^ Played in Cincinnati, Ohio (U.S. Bank Arena)

Season Boxscore

Captains: Clent Stewart, Blake Young

Table with columns: No, Player, GP, GS, Min, Avg, FG, FGA, Pct, 3FG, FGA, Pct, FT, FTA, Pct, Reb (Off, Def, Tot), Avg, PF, FO, A, TO, Blk, Stl, Pts, Avg. Includes totals for TEAM and OPPONENTS.

Numerical Roster

Table with columns: No, Name, Pos, Ht, Wt, Yr-Exp, Hometown (Schools). Lists 51 players with their statistics and hometowns.

Head Coach: Frank Martin | Associate Head Coach: Dalonte Hill | Assistant Coaches: Brad Underwood and Matt Figger

Season Notes

- NCAA MIDWEST REGIONAL SECOND ROUND
■ K-State advanced to the NCAA Tournament for the first time in nearly 12 years (1996) and collected its first NCAA Tournament win since 1988 with its 80-67 victory over USC in the first round of the NCAA Midwest Regional in Omaha, Neb.

2012-13 [27-8/14-4 Big 12 [t-1st] | Head Coach Bruce Weber

2012-13

[27-8/14-4 Big 12 (t-1st)]

Summary table with columns: Overall, Home, Away, Neutral. Values: 27-8, 17-1, 7-3, 3-4.

Main season schedule table with columns: Date, KSU, Opp, Opponent, W/L, Score. Lists games against North Dakota, Alabama-Huntsville, Texas Tech, etc.

Season Boxscore

Captains: Martavious Irving, Jordan Henriquez, Rodney McGruder

Boxscore table with columns: No, Player, GP, GS, Min, Avg, FG, FGA, Pct, 3FG, 3FGA, Pct, FT, FTA, Pct, REBOUNDS (Off, Def, Tot), Avg, PF, FO, A, TO, Blk, Stl, Pts, Avg. Includes TM TEAM and OPPONENTS.

Numerical Roster

Numerical roster table with columns: No, Name, Pos, Ht, Wt, Yr-Exp, Hometown (Schools). Lists players 1-55 with their stats and backgrounds.

Head Coach: Bruce Weber | Associate Head Coach: Chris Lowery | Assistant Coaches: Alvin Brooks III and Chester Frazier

Season Notes

- NCAA WEST REGIONAL SECOND ROUND BIG 12 CONFERENCE CHAMPIONS. Final Ranking: No. 12 (AP), No. 20 (USA Today/ESPN). Notes on Wildcats' performance and Coach Weber's record.

2013-14 [20-13/10-8 Big 12 [5th] | Head Coach Bruce Weber

2013-14

[20-13/10-8 Big 12 (5th)]

Summary table with columns: Overall, Home, Away, Neutral. Values: 20-13, 15-2, 2-7, 3-4.

Main season schedule table with columns: Date, KSU, Opp, Opponent, W/L, Score. Lists games against Northern Colorado, Oral Roberts, Long Beach State, etc.

Season Boxscore

Captains: Shane Southwell, Will Spradling

Boxscore table with columns: No, Player, GP, GS, Min, Avg, FG, FGA, Pct, 3PTS, 3-PTS, REBOUNDS (Off, Def, Tot), Avg, PF, FO, A, TO, Blk, Stl, Pts, Avg. Includes TM TEAM and OPPONENTS.

Numerical Roster

Numerical roster table with columns: No, Name, Pos, Ht, Wt, Yr-Exp, Hometown (Schools). Lists players 1-55 with their stats and backgrounds.

Head Coach: Bruce Weber | Associate Head Coach: Chris Lowery | Assistant Coaches: Alvin Brooks III and Chester Frazier

Season Notes

- NCAA MIDWEST REGIONAL SECOND ROUND. Notes on Wildcats' advancement to the 28th year in school history, and the 20-win campaign.

2022-23 [26-10/11-7 Big 12 [t-3rd] | Head Coach Jerome Tang

2022-23 [26-10/11-7 Big 12 (t-3rd)]

	Overall	Home	Away	Neutral
All Games	26-10	16-1	4-7	6-2
Big 12 Games	11-7	8-1	3-6	—
Non-Conference	15-3	8-0	1-1	6-2

Date	KSU	Opp	Opponent	W/L	Score
N7	—	—	UTRGV	W	93-59
N11	—	—	at California	W	63-54
N17	—	—	KANSAS CITY	W	69-53
Cayman Islands Classic - Grand Cayman, C.I.					
N21	—	—	vs. Rhode Island	W	77-57
N22	—	—	vs. Nevada (OT)	W	96-87
N23	—	—	vs. LSU	W	61-59
BIG EAST/Big 12 Battle - Indianapolis, Ind.					
N30	—	—	at Butler	L	64-76
D3	—	—	WICHITA STATE	W	55-50
D6	—	—	ABILENE CHRISTIAN	W	81-64
D11	—	—	UIW	W	98-50
Wildcat Classic - Kansas City, Mo.					
D17	—	—	NEBRASKA	W	71-56
D21	—	—	RADFORD	W	73-65
D31	—	24	WEST VIRGINIA* (OT)	W	82-76
J3	—	6	at Texas*	W	116-103
J6	—	19	at Baylor* (OT)	W	97-95
J10	11	—	OKLAHOMA STATE*	W	65-57
J14	11	17	at TCU*	L	68-82
J17	13	2	KANSAS* (OT)	W	83-82
J21	13	—	TEXAS TECH*	W	68-58
J24	5	12	at Iowa State*	L	76-80
SEC/Big 12 Challenge - Manhattan, Kan.					
J28	5	—	FLORIDA	W	64-50
J31	7	8	at Kansas*	L	78-90
F4	7	10	TEXAS*	L	66-69
F7	12	17	TCU*	W	82-61
F11	12	—	at Texas Tech*	L	63-71
F14	12	—	at Oklahoma*	L	65-79
F18	12	19	IOWA STATE*	W	61-55
F21	14	9	BAYLOR*	W	75-65
F25	14	—	at Oklahoma State*	W	73-68
M1	11	—	OKLAHOMA*	W	85-69
M4	11	—	at West Virginia*	L	81-89
Big 12 Championship - Kansas City, Mo.					
M9	12	22	TCU	L	67-80
NCAA East First/Second Rounds - Greensboro, N.C.					
M17	15	—	vs. (14) Montana State	W	77-65
M19	15	—	vs. (6) Kentucky	W	75-69
NCAA East Semifinals/Finals - New York City, N.Y.					
M23	15	—	vs. (7) Michigan State (OT)	W	98-93
M25	15	25	vs. (9) Florida Atlantic	L	76-79

Season Boxscore

Captains: Markquis Nowell

No	Player	TOTAL										3-PTS			REBOUNDS					PF	FO	A	TO	Blk	Stl	Pts	Avg
		GP	GS	Min	Avg	FG	FGA	Pct	3FG	FGA	Pct	FT	FTA	Pct	Off	Def	Tot										
01	Markquis Nowell	36	36	1328	36.9	180	466	.386	88	248	.355	185	208	.889	13	113	126	3.5	73	0	297	132	2	92	633	17.6	
11	Keyontae Johnson	36	36	1228	34.1	236	457	.516	47	116	.405	108	151	.715	54	191	245	6.8	87	2	77	106	7	37	627	17.4	
35	Nae'Qwan Tomlin	36	36	981	27.3	147	294	.500	19	69	.275	62	84	.738	80	131	211	5.9	106	4	42	46	35	43	375	10.4	
13	Desi Sills	35	9	1031	29.5	102	227	.449	18	79	.228	83	109	.761	16	105	121	3.5	84	2	78	58	12	33	305	8.7	
05	Cam Carter	36	36	946	26.3	86	224	.384	35	105	.333	27	38	.711	13	95	108	3.0	78	0	52	54	9	33	234	6.5	
03	David N'Guessan	29	18	566	19.5	77	109	.706	5	10	.500	28	60	.467	41	60	101	3.5	61	3	23	25	15	20	187	6.4	
25	Ismael Massoud	32	0	490	15.3	55	141	.390	38	91	.418	26	29	.897	23	31	54	1.7	58	2	15	15	5	7	174	5.4	
23	Abayomi Iyiola	31	9	351	11.3	38	68	.559	0	1	.000	30	39	.469	29	57	86	2.8	53	1	10	25	11	10	106	3.4	
04	Tykei Greene	32	0	339	10.6	35	81	.432	6	30	.200	10	29	.345	29	33	62	1.9	43	0	9	12	4	12	86	2.7	
24	Dorian Finister	6	0	52	8.6	5	10	.500	2	2	1.000	0	0	.000	2	12	14	2.3	1	0	7	2	0	2	12	2.0	
21	Nate Awbrey	10	0	12	1.2	0	6	.000	0	1	.000	3	4	.750	0	0	0	0.0	0	0	1	2	0	0	3	0.3	
TM TOTAL																											
TEAM		36		7325		961	2083	.461	258	752	.343	562	751	.748	355	892	1247	34.6	644	14	611	498	100	289	2742	76.2	
OPPONENTS		36		7325		878	2070	.424	235	764	.308	524	751	.698	388	833	1221	33.9	659	16	493	541	140	259	2515	69.9	

Numerical Roster

No	Name	Pos	Ht	Wt	Yr-Exp	Hometown (Schools)
1	Markquis Nowell	G	5-8	160	Sr.-1L	Harlem, N.Y. (The Patrick School [N.J.]/Little Rock)
3	David N'Guessan	F	6-9	215	Jr.-TR	De Liep, The Netherlands (Mt. Zion Prep [Md.]/Virginia Tech)
4	Tykei Greene	G	6-4	205	Sr.-TR	Queens, N.Y. (Long Island Lutheran/Manhattan/Stony Brook)
5	Cam Carter	G	6-3	190	So.-TR	Donaldsonville, La. (Oak Hill Academy/Mississippi State)
11	Keyontae Johnson	F	6-6	230	Sr.-TR	Norfolk, Va. (Oak Hill Academy/Florida)
12	Anthony Thomas	G	6-7	190	So.-TR	Washington, D.C. (Olympus Prep/UT-Martin/Tallahassee (Fla.) College)
13	Desi Sills	G	6-2	200	Sr.-TR	Jonesboro, Ark. (Jonesboro/Arkansas/Arkansas State)
15	Taj Manning	F	6-7	220	Fr.-HS	Grandview, Mo. (La Lumiere School [Ind.])
20	Jerrell Colbert	C	6-10	235	So.-TR	Houston, Texas (Houston [Tenn.]/LSU)
21	Nate Awbrey	G	6-3	190	Sr.-TR	Manhattan, Kan. (Manhattan/Manhattan Christian College)
23	Abayomi [Baybe] Iyiola	C	6-10	220	Sr.-TR	Ibadan, Nigeria (Greenforest-McCaleb Christian Academy/Stetson/Arkansas/Hofstra)
24	Dorian Finister	G	6-5	190	Fr.-HS	New Orleans, La. (Carver)
25	Ismael [Ish] Massoud	F	6-9	225	Jr.-1L	East Harlem, N.Y. (The MacDuffie School/Wake Forest)
35	Nae'Qwan Tomlin	F	6-10	210	Jr.-TR	Harlem, N.Y. (Urban Assembly School/Chipola (Fla.) College)
43	Peyton Ackerman	G	5-10	150	Fr.-HS	Oklahoma City, Okla. (Epic Charter School)

Head Coach: Jerome Tang | Associate Head Coach: Ulric Maligi | Assistant Coaches: Jareem Dowling and Rodney Perry

Season Notes

NCAA EAST REGIONAL FINAL
FINAL RANKING: No. 15 (AP),
No. 9 (USA Today/ESPN)

- K-State defied preseason expectations under first-year head coach Jerome Tang to post a 26-10 record, including a tie for third-place in the Big 12, and the school's 13th trip to the Elite Eight.
- The 26 wins are the third-most in school history, trailing the school-record 29 in 2009-10 and the 27 in 2012-13, and just the eighth 25-win campaign and first since 2017-18.
- The Wildcats tied the school record with 7 Top 25 wins, including one over defending national champion and No. 2/2 Kansas, another at No. 6/6 Texas and a home-and-home sweep of Baylor.
- Seniors Markquis Nowell and Keyontae Johnson formed one of the nation's top tandems en route to becoming the first Wildcat duo to earn AP All-America honors in the same season. Tang was named Naismith National as well as Big 12 Coach of the Year.



Wildcats™

RECORDS

Annual Team Statistics // 134-135
Team Single-Season Scoring // 136
Team Single-Game Scoring // 137
100-Point Games // 138
Team Single-Game Scoring // 139-140
Individual Career Scoring // 140
Individual Career Milestones // 141
1,000-Point Scorers // 142-143
Indiv. Single-Season Scoring // 144
Indiv. Single Season Milestones // 145
Indiv. Single-Game Scoring // 146
30-Point Scoring Games // 147
Standout Performances // 148
Elite Teammates // 149
Double-Doubles // 150
Rebounds // 151-153
Field Goals // 154-155
3-Point Field Goals // 156-157
Free Throws // 158-159
Assists | Turnovers // 160-161
Steals // 162
Blocks // 163
Games Played | Starts // 164
Freshman Records // 165
Class Records // 166-167
National TV Appearances // 168-169
Opponent Records // 170-171
The Last Time // 172

Scoring Offense

Season Points

1.	#2,949	2009-10	37 gms
2.	2,742	2022-23	36 gms
3.	2,630	2017-18	37 gms
4.	2,574	2007-08	33 gms
5.	2,565	1987-88	34 gms
6.	2,556	2008-09	34 gms
7.	2,523	2016-17	35 gms
8.	2,477	2010-11	34 gms
9.	2,467	2006-07	35 gms
10.	2,444	1986-87	31 gms

Other 2,000+ Point Seasons (31)

2,414	2012-13	35 gms
2,406	1993-94	34 gms
2,343	2011-12	33 gms
2,334	2015-16	33 gms
2,332	1976-77	31 gms
2,315	1989-90	32 gms
2,314	1988-89	30 gms
2,284	1998-99	33 gms
2,280	2013-14	33 gms
2,236	2018-19	34 gms
2,226	1974-75	29 gms
2,219	1979-80	31 gms
2,198	1963-64	29 gms
2,189	1980-81	33 gms
2,161	1997-98	29 gms
2,149	1991-92	30 gms
2,146	1990-91	28 gms
2,139	1985-86	30 gms
2,139	2021-22	31 gms
2,135	1972-73	28 gms
2,109	1992-93	30 gms
2,096	1981-82	31 gms
2,089	2002-03	30 gms
2,072	1969-70	28 gms
2,068	1975-76	28 gms
2,066	1971-72	28 gms
2,054	2019-20	32 gms
2,042	1958-59	27 gms
2,018	1977-78	29 gms
2,016	2014-15	32 gms
2,003	2004-05	29 gms

Season Scoring Average

1.	81.4	1952-53	1,710 points	21 gms
2.	*#79.7	2009-10	2,949 points	37 gms
3.	78.8	1986-87	2,444 points	31 gms
4.	78.0	2007-08	2,574 points	33 gms
5.	77.1	1988-89	2,314 points	30 gms
6.	76.8	1974-75	2,226 points	29 gms
7.	76.6	1990-91	2,146 points	28 gms
8.	76.3	1972-73	2,135 points	28 gms
9.	76.2	2022-23	2,742 points	36 gms
10.	75.8	1963-64	2,198 points	29 gms

Season Scoring Average

(Since the start of the shot clock era in 1985-86)

1.	*#79.7	2009-10	2,949 points	37 gms
2.	78.8	1986-87	2,444 points	31 gms
3.	78.0	2007-08	2,574 points	33 gms
4.	77.1	1988-89	2,314 points	30 gms
5.	76.6	1990-91	2,146 points	28 gms
6.	76.2	2022-23	2,742 points	36 gms
7.	75.4	1987-88	2,565 points	34 gms
8.	75.2	2008-09	2,556 points	34 gms
9.	72.9	2010-11	2,477 points	34 gms
10.	72.3	1989-90	2,315 points	32 gms

Scoring Margin

1.	+15.5 (68.8/53.3)	1950-51	29 gms
2.	+14.7 (74.7/60.0)	1951-52	24 gms
3.	+13.0 (75.6/62.6)	1958-59	27 gms
4.	+12.3 (63.9/51.6)	1949-50	24 gms
5.	+10.7 (70.5/59.8)	1961-62	25 gms
6.	+9.9 (79.7/69.8)	2009-10	37 gms
7.	+9.6 (67.6/58.0)	1981-82	31 gms
8.	+9.2 (75.2/66.0)	1956-57	23 gms
9.	+9.1 (81.4/72.3)	1952-53	21 gms
	+9.1 (78.0/68.9)	2007-08	33 gms

Season Points/Conference Play

1.	1,384	2022-23	18 gms
2.	1,278	2017-18	18 gms
3.	1,272	2016-17	18 gms
4.	1,270	2013-14	18 gms
5.	1,261	2012-13	18 gms
6.	1,251	2015-16	18 gms
7.	1,242	2007-08	16 gms
8.	1,236	2021-22	18 gms
9.	1,228	2009-10	16 gms
10.	1,214	2011-12	18 gms

Season Points/Big 12 Play

1.	1,384	2022-23	18 gms
2.	1,278	2017-18	18 gms
3.	1,272	2016-17	18 gms
4.	1,270	2013-14	18 gms
5.	1,261	2012-13	18 gms
6.	1,251	2015-16	18 gms
7.	1,242	2007-08	16 gms
8.	1,236	2021-22	18 gms
9.	1,228	2009-10	16 gms
10.	1,214	2011-12	18 gms

Season Scoring Average/Conference Play

1.	81.0	1952-53	972 points	12 gms
	81.0	1988-89	1,134 points	14 gms
3.	80.6	1986-87	1,129 points	14 gms
4.	77.8	1972-73	1,089 points	14 gms
5.	#77.6	2007-08	1,242 points	16 gms
6.	76.9	2022-23	1,384 points	18 gms
7.	76.8	2009-10	1,228 points	16 gms
8.	76.6	1974-75	1,073 points	14 gms
9.	76.1	1970-71	1,066 points	14 gms
10.	75.9	1990-91	1,062 points	14 gms

Season Scoring Average/Big 12 Play

1.	77.6	2007-08	1,242 points	16 gms
2.	76.9	2022-23	1,384 points	18 gms
3.	76.8	2009-10	1,228 points	16 gms
4.	72.1	1997-98	1,153 points	16 gms
5.	71.0	2017-18	1,278 points	18 gms
6.	70.7	2016-17	1,272 points	18 gms
7.	70.6	2013-14	1,270 points	18 gms
8.	70.4	2008-09	1,127 points	16 gms
	70.4	2010-11	1,127 points	16 gms
10.	70.1	2006-07	1,121 points	16 gms
	70.1	2012-13	1,261 points	18 gms

Scoring Margin/Conference Games

1.	+22.2 (77.2/55.0)	1950-51	12 gms
2.	+18.5 (75.8/57.3)	1958-59	14 gms
3.	+16.2 (73.8/57.6)	1951-52	12 gms
4.	+10.4 (69.6/59.2)	1961-62	14 gms
5.	+10.1 (67.4/57.3)	1949-50	12 gms
6.	+9.9 (69.8/59.9)	1956-57	12 gms
	+9.9 (74.5/64.6)	1960-61	14 gms
8.	+9.8 (78.5/68.7)	1972-73	14 gms
9.	+9.2 (72.8/63.6)	1971-72	14 gms
10.	+9.0 (81.0/72.0)	1952-53	12 gms

Scoring Margin/Big 12 Play

1.	+6.7 (77.6/70.9)	2007-08	16 gms
2.	+6.4 (70.1/63.7)	2012-13	18 gms
3.	+6.0 (76.8/70.8)	2009-10	16 gms
	+6.0 (65.6/59.6)	2018-19	18 gms
5.	+3.3 (67.4/64.1)	2011-12	18 gms
6.	+3.2 (72.1/68.9)	1997-98	16 gms
7.	+3.0 (70.4/67.4)	2010-11	16 gms
8.	+2.2 (70.1/67.9)	2006-07	16 gms
9.	+2.0 (76.9/74.9)	2022-23	18 gms
10.	+0.6 (65.4/64.8)	1998-99	16 gms
	+0.6 (70.6/70.0)	2013-14	18 gms

Scoring Defense

Lowest Opponent Scoring Average

1.	47.8	1948-49	1,146 points	24 gms
2.	51.6	1949-50	1,240 points	24 gms
3.	53.3	1950-51	1,546 points	29 gms
4.	58.0	1981-82	1,797 points	31 gms
5.	58.4	1982-83	1,635 points	28 gms
6.	59.4	1980-81	1,960 points	33 gms
7.	59.6	2018-19	2,025 points	34 gms
8.	59.8	1961-62	1,495 points	25 gms
9.	60.0	1951-52	1,444 points	24 gms
10.	60.4	2012-13	2,115 points	35 gms

Lowest Opponent Scoring Average

(Since the start of the shot clock era in 1985-86)

1.	59.6	2018-19	2,025 points	34 gms
2.	60.4	2012-13	2,115 points	35 gms
3.	63.8	2014-15	2,042 points	32 gms
4.	63.9	2005-06	1,788 points	28 gms
5.	64.0	1998-99	2,113 points	33 gms
6.	64.1	2011-12	2,114 points	33 gms
7.	65.0	2019-20	2,079 points	32 gms
8.	65.1	2006-07	2,278 points	35 gms
9.	65.4	2013-14	2,159 points	33 gms
10.	65.5	2003-04	1,835 points	28 gms

Lowest Opponent Scoring Average/Conference Play

1.	44.5	1948-49	534 points	12 gms
2.	51.3	1946-47	513 points	10 gms
3.	51.6	1947-48	619 points	12 gms
4.	55.0	1950-51	660 points	12 gms
5.	57.3	1949-50	688 points	12 gms
	57.3	1958-59	803 points	14 gms
7.	57.6	1951-52	691 points	12 gms
8.	59.2	1961-62	829 points	14 gms
9.	59.6	2018-19	1,072 points	18 gms
10.	59.9	1956-57	719 points	12 gms

Lowest Opponent Scoring Average/Big 12 Play

1.	59.6	2018-19	1,072 points	18 gms
2.	63.4	2014-15	1,141 points	18 gms
3.	63.7	2012-13	1,147 points	18 gms
4.	64.1	2011-12	1,153 points	18 gms
5.	64.8	1998-99	1,036 points	16 gms
6.	65.6	2005-06	1,049 points	16 gms
7.	66.9	2000-01	1,070 points	16 gms
	66.9	2003-04	1,070 points	16 gms
9.	67.4	2010-11	1,078 points	16 gms
10.	67.9	2006-07	1,086 points	16 gms

Lowest Opponent Field Goal Percentage

1.	.282	1948-49 [409/1,452]	24 gms
2.	.298	1949-50 [428/1,435]	24 gms
3.	.303	1950-51 [577/1,904]	29 gms
4.	.310	1951-52 [551/1,780]	24 gms
5.	.327	1952-53 [503/1,536]	21 gms
6.	.333	1955-56 [579/1,737]	25 gms
7.	.340	1961-62 [515/1,514]	25 gms
8.	.344	1954-55 [498/1,447]	21 gms
9.	.345	1956-57 [516/1,494]	23 gms
10.	.348	1953-54 [492/1,414]	21 gms

Lowest Opponent Field Goal Percentage

(Since the start of the shot clock era in 1985-86)

1.	.371	1998-99 [729/1,963]	33 gms
2.	.398	1997-98 [678/1,703]	29 gms
	.398	2005-06 [620/1,557]	28 gms
4.	.400	2003-04 [652/1,629]	28 gms
5.	.401	1995-96 [681/1,699]	29 gms
	.401	2002-03 [689/1,718]	30 gms
7.	.405	2000-01 [669/1,652]	29 gms
8.	.408	2013-14 [723/1,774]	33 gms
9.	.409	1996-97 [657/1,605]	27 gms
	.409	2011-12 [716/1,750]	33 gms



BILL WALKER AND MICHAEL BEASLEY

Elite Teammates

1,000-point Tandems in a Season (14)

Pts	Players	Year
1,364	Michael Beasley (866), Bill Walker (498)	2007-08
1,328	Jacob Pullen (715), Denis Clemente (613)	2009-10
1,260	Markquis Nowell (633), Keyontae Johnson (627)	2022-23
1,182	Mitch Richmond (768), Will Scott (414)	1987-88
1,153	Norris Coleman (609), Joe Wright (544)	1985-86
1,132	Chuckie Williams (640), Mike Evans (492)	1974-75
1,123	Barry Brown, Jr. (590), Dean Wade (533)	2017-18
1,118	Askia Jones (729), Anthony Beane (389)	1993-94
1,107	Cartier Martin (599), David Hoskins (508)	2006-07
1,087	Chuckie Williams (585), Mike Evans (502)	1975-76
1,082	Mike Evans (566), Curtis Redding (516)	1976-77
1,069	Mike Evans (555), Curtis Redding (514)	1977-78
1,037	Bob Boozer (691), Wally Frank (346)	1958-59
1,021	Willie Murrell (648), Roger Suttner (373)	1963-64

Top Scoring Trios

Pts	Players	Year
1,754	Jacob Pullen (715), Denis Clemente (613), Curtis Kelly (426)	2009-10
1,683	Michael Beasley (866), Bill Walker (498), Jacob Pullen (319)	2007-08
1,635	Markquis Nowell (633), Keyontae Johnson (627), Nae'Qwan Tomlin (375)	2022-23
1,535	Barry Brown, Jr. (590), Dean Wade (533), Kamau Stokes (412)	2017-18
1,510	Mitch Richmond (768), Will Scott (414), Fred McCoy (328)	1987-88
1,506	Askia Jones (729), Anthony Beane (389), Deryl Cunningham (388)	1993-94

Minimum of 1,500 points, 300 by each player

Two players with 500-points in a Season (8)

Total	Players	Year
1,087	Chuckie Williams (585), Mike Evans (502)	1975-76
1,082	Mike Evans (566), Curtis Redding (516)	1976-77
1,069	Mike Evans (555), Curtis Redding (514)	1977-78
1,153	Norris Coleman (609), Joe Wright (544)	1985-86
1,107	Cartier Martin (599), David Hoskins (508)	2006-07
1,328	Jacob Pullen (715), Denis Clemente (613)	2009-10
1,123	Barry Brown, Jr. (590), Dean Wade (533)	2017-18
1,260	Markquis Nowell (633), Keyontae Johnson (627)	2022-23

Five players with 300-points in a Season (2)

Total	Players	Year
2,129	Mitch Richmond (768), Will Scott (414), Fred McCoy (328), Steve Henson (311), Charles Bledsoe (308)	1987-88
1,986	Wesley Iwundu (456), Kamau Stokes (411), Barry Brown, Jr. (408), D.J. Johnson (385), Dean Wade (326)	2016-17

Four players with 300-points in a Season (7)

Total	Players	Year
1,449	Jerry Venable (452), Bob Zender (349), David Hall (337), Jeff Webb (311)	1969-70
1,801	Mike Evans (566), Curtis Redding (516), Larry Dassie (400), Darryl Winston (319)	1976-77
1,579	Rolando Blackman (494), Randy Reed (400), Ed Nealy (363), Tyrone Adams (322)	1980-81
1,502	Jeremiah Massey (518), Fred Peete (378), Cartier Martin (305), Lance Harris (301)	2004-05
2,151	Jacob Pullen (715), Denis Clemente (613), Curtis Kelly (426), Jamar Samuels (397)	2009-10
1,533	Barry Brown, Jr. (498), Kamau Stokes (363), Xavier Sneed (349), Dean Wade (323)	2018-19
1,940	Markquis Nowell (633), Keyontae Johnson (627), Nae'Qwan Tomlin (375), Desi Sills (305)	2022-23

500-rebound Tandems in a Season (9)

Rebs	Players	Year
607	Dick Knostman (319), Jesse Prisock (288)	1951-52
604	Michael Beasley (408), Bill Walker (196)	2007-08
586	Larry Comley (315), Cedric Price (271)	1960-61
564	Willie Murrell (321), Roger Suttner (243)	1963-64
540	Bob Boozer (281), Jack Parr (259)	1957-58
527	Jack Parr (290), Bob Boozer (237)	1956-57
513	Bob Boozer (306), Wally Frank (207)	1958-59
506	Gene Williams (283), Nick Pino (223)	1967-68
500	David Hall (276), Jerry Venable (224)	1969-70

Three players with 200-rebounds in a Season (3)


Total	Players	Year
719	Gene Williams (283), Nick Pino (223), Earl Seyfert (213)	1967-68
706	David Hall (284), Ernie Kusnyer (211), Steve Mitchell (211)	1970-71
697	Larry Dassie (270), Darryl Winston (215), Curtis Redding (212)	1976-77

Two players with 200-rebounds in a Season (20)

Total	Players	Year
475	Lew Hitch (258), Dick Knostman (217)	1950-51
607	Dick Knostman (319), Jesse Prisock (288)	1951-52
527	Jack Parr (290), Bob Boozer (237)	1956-57
540	Bob Boozer (281), Jack Parr (259)	1957-58
513	Bob Boozer (306), Wally Frank (207)	1958-59
586	Larry Comley (315), Cedric Price (271)	1960-61
447	Pat McKenzie (235), Mike Wroblewski (212)	1961-62
564	Willie Murrell (321), Roger Suttner (243)	1963-64
498	Gene Williams (298), Jerry Venable (200)	1968-69
500	David Hall (276), Jerry Venable (224)	1969-70
477	Steve Mitchell (250), Ernie Kusnyer (227)	1972-73
416	Steve Soldner (214), Curtis Redding (202)	1977-78
483	Ed Nealy (270), Jari Willis (213)	1979-80
466	Charles Bledsoe (253), Mitch Richmond (213)	1987-88
504	Deryl Cunningham (295), Demond Davis (209)	1993-94
460	Tony Kitt (255), Kelvin Howell (205)	1999-2000
427	Akeem Wright (221), David Hoskins (206)	2006-07
444	Curtis Kelly (230), Dominique Sutton (214)	2009-10
456	Keyontae Johnson (245), Nae'Qwan Tomlin (211)	2022-23

200-assist Tandems in a Season (12)

Asts	Players	Year
311	Steve Henson (186), Mitch Richmond (125)	1987-88
279	Denis Clemente (154), Jacob Pullen (125)	2009-10
266	Kamau Stokes (145), Wesley Iwundu (121)	2016-17
256	Angel Rodriguez (173), Shane Southwell (83)	2012-13
252	Tyrone Adams (129), Tim Jankovich (123)	1981-82
250	Steve Henson (141), LaKeith Humphrey (109)	1988-89
225	Anthony Beane (137), Askia Jones (88)	1992-93
225	Clint Stewart (116), Fred Peete (109)	2004-05
223	Steve Henson (141), Jean Derouillere (82)	1989-90
223	Frank Richards (146), Jarrett Hart (77)	2002-03
223	Barry Brown, Jr. (120), Kamau Stokes (103)	2017-18
201	Markquis Nowell (136), Nijel Pack (65)	2021-22
375	Markquis Nowell (297), Desi Sills (78)	2022-23



Individual Career Records

Career Rebounds

1.	1,069	Ed Nealy	1978-82	123 gms
2.	889	Jack Parr	1955-58	70 gms
3.	827	David Hall	1969-72	82 gms
4.	824	Bob Boozer	1956-59	77 gms
5.	774	Dick Knostman	1950-53	74 gms
6.	716	Jamar Samuels	2008-12	133 gms
7.	700	Thomas Gipson	2011-15	131 gms
8.	684	Dean Wade	2015-19	126 gms
9.	654	Rodney McGruder	2009-13	135 gms
10.	649	Steve Mitchell	1970-73	82 gms

Career Miscellaneous

- **Most Rebounds in a One-Year Career:**
408 Michael Beasley 2007-08 33 gms
- **Most Rebounds in a Two-Year Career:**
581 Gene Williams 1967-69 54 gms
- **Most Rebounds in a Three-Year Career:**
889 Jack Parr 1955-58 70 gms
- **Most Rebounds in a Four-Year Career:**
1,069 Ed Nealy 1978-82 123 gms

Career Rebounds Per Game

1.	12.7	Jack Parr	1955-58	70 gms
2.	10.8	Gene Williams	1967-69	54 gms
3.	10.7	Bob Boozer	1956-59	77 gms
4.	10.7	Willie Murrell	1962-64	54 gms
5.	10.5	Dick Knostman	1950-53	74 gms
6.	10.1	David Hall	1969-72	82 gms
7.	8.9	Larry Comley	1959-61	52 gms
8.	8.7	Ed Nealy	1978-82	123 gms
9.	8.3	Tony Kitt	1998-2000	61 gms
10.	8.2	Norris Coleman	1985-87	47 gms

Career Rebounds by a Junior College Transfer

1.	581	Gene Williams	1967-69	54 gms
2.	576	Willie Murrell	1962-64	54 gms
3.	506	Tony Kitt	1998-2000	61 gms
4.	467	Pervis Pasco	201-03	59 gms
5.	465	Makol Mawien	2017-20	103 gms
6.	430	Charles Bledsoe	1986-88	65 gms
7.	428	Larry Dassie	1975-77	56 gms
8.	424	Jerry Venable	1968-70	54 gms
9.	419	Jeremiah Massey	2003-05	57 gms
10.	402	Kelvin Howell	1999-2001	57 gms

Career Rebounds by a Division I Transfer

1.	624	Deryl Cunningham	1991-94	86 gms
2.	392	Tyrone Davis	1994-96	56 gms
3.	379	Tony Massup	1988-90	62 gms
4.	362	Curtis Kelly	2009-11	62 gms
5.	301	Justin Edwards	2014-16	65 gms
6.	260	Mark Smith	2021-22	31 gms
7.	245	Keyontae Johnson	2022-23	36 gms
8.	214	Chris Griffin	1996-99	88 gms
9.	166	Denis Clemente	2008-10	69 gms
10.	109	Tim Jankovich	1979-82	90 gms
	109	Omari Lawrence	2011-14	73 gms

Career Offensive Rebounds

(Since the statistic began being kept in 1986-87)

1.	296	Jamar Samuels	2008-12	133 gms
2.	279	Deryl Cunningham	1991-94	86 gms
3.	272	Thomas Gipson	2011-15	131 gms
4.	254	Rodney McGruder	2009-13	135 gms
5.	252	D.J. Johnson	2012-17	132 gms
6.	228	Jordan Henriquez	2009-13	126 gms
7.	220	Dean Wade	2015-19	126 gms
8.	211	Shawn Rhodes	1995-99	116 gms
9.	204	Travis Reynolds	1998-2002	99 gms
10.	202	Manny Dies	1995-99	104 gms

Career Defensive Rebounds

(Since the statistic began being kept in 1986-87)

1.	468	Xavier Sneed	2016-20	137 gms
2.	466	Wesley Iwundu	2013-17	132 gms
3.	464	Dean Wade	2015-19	126 gms
4.	428	Thomas Gipson	2011-15	131 gms
5.	420	Jamar Samuels	2008-12	133 gms
6.	400	Rodney McGruder	2009-13	135 gms
7.	382	Shawn Rhodes	1995-99	116 gms
8.	365	Manny Dies	1995-99	104 gms
9.	349	Cartier Martin	2003-07	112 gms
10.	345	Deryl Cunningham	1991-94	86 gms

Career Double-Digit Rebounding Games

1.	45	Ed Nealy	1978-82	123 gms
2.	42	Jack Parr	1955-58	70 gms
3.	41	Bob Boozer	1956-59	77 gms
4.	36	David Hall	1969-72	82 gms
5.	31	Gene Williams	1967-69	54 gms
6.	29	Michael Beasley	2007-08	33 gms
7.	27	Cedric Price	1958-61	77 gms
8.	26	Steve Mitchell	1970-73	82 gms
	26	Willie Murrell	1962-64	54 gms
10.	23	Larry Comley	1959-61	52 gms

Career 30-Rebound Games

None

Career 20-Rebound Games

1.	5	Jack Parr	1955-58	70 gms
2.	3	Nick Pino	1966-68	74 gms
3.	2	Dick Knostman	1950-53	74 gms
	2	Bob Boozer	1956-59	77 gms
	2	Larry Comley	1959-61	52 gms
	2	Gene Williams	1967-69	54 gms
	2	David Hall	1969-72	82 gms
	2	Michael Beasley	2007-08	33 gms
9.	1	Fritz Schneider	1954-56	46 gms
	1	Hayden Abbott	1955-58	68 gms
	1	Cedric Price	1958-61	77 gms
	1	Willie Murrell	1962-64	54 gms
	1	Lon Kruger	1971-74	80 gms
	1	Carl Gerlach	1972-76	96 gms
	1	Ed Nealy	1978-82	121 gms
	1	Deryl Cunningham	1991-94	86 gms
	1	Tony Kitt	1998-2000	61 gms
	1	Kelvin Howell	1999-2001	57 gms

Players with 500 Rebounds (30)

Rk	Rebs.	Player	Years	Games
1.	1,069	Ed Nealy	1978-82	123 gms
2.	889	Jack Parr	1955-58	70 gms
3.	827	David Hall	1969-72	82 gms
4.	824	Bob Boozer	1956-59	77 gms
5.	774	Dick Knostman	1950-53	74 gms
6.	716	Jamar Samuels	2008-12	133 gms
7.	700	Thomas Gipson	2011-15	131 gms
8.	684	Dean Wade	2015-19	126 gms
9.	654	Rodney McGruder	2009-13	135 gms
10.	649	Steve Mitchell	1970-73	82 gms
11.	624	Deryl Cunningham	1991-94	86 gms
12.	619	Carl Gerlach	1972-76	96 gms
13.	618	Wesley Iwundu	2013-17	132 gms
14.	612	Xavier Sneed	2016-20	137 gms
15.	607	Rolando Blackman	1977-81	121 gms
16.	605	Cedric Price	1958-61	77 gms
17.	593	Shawn Rhodes	1995-99	116 gms
18.	581	Gene Williams	1967-69	54 gms
19.	576	Willie Murrell	1962-64	54 gms
20.	573	Darryl Winston	1973-77	96 gms
21.	567	Manny Dies	1995-99	104 gms
22.	562	Jordan Henriquez-Roberts	2009-13	126 gms
23.	561	Nick Pino	1965-68	74 gms
24.	555	Eddie Elder	1981-85	91 gms
25.	551	D.J. Johnson	2012-17	129 gms
26.	540	Cartier Martin	2003-07	112 gms
27.	535	Wally Frank	1957-60	80 gms
28.	532	Travis Reynolds	1998-2002	99 gms
29.	527	Earl Seyfert	1965-68	75 gms
30.	506	Tony Kitt	1998-2000	61 gms

Other Notable Rebounders [350 rebounds or more]

498	Pat McKenzie	1959-62	74 gms
482	Ben Mitchell	1982-86	107 gms
478	Bob Zender	1969-72	78 gms
467	Pervis Pasco	2001-03	59 gms
466	Roger Suttner	1961-64	78 gms
465	Makol Mawien	2017-20	103 gms
463	Askia Jones	1989-94	124 gms
460	Larry Comley	1959-61	52 gms
459	Barry Brown, Jr.	2015-19	139 gms
458	Roy Smith	1964-67	72 gms
443	Dominique Sutton	2007-10	90 gms
433	Steve Soldner	1975-79	74 gms
430	Charles Bledsoe	1986-88	65 gms
428	Larry Dassie	1975-77	56 gms
428	Ayome May	1995-99	117 gms
427	Larry Williams	1971-74	79 gms
424	Jerry Venable	1968-70	54 gms
419	Jeremiah Massey	2003-05	57 gms
417	Mark Young	1994-97	83 gms
416	Mike Wroblewski	1959-62	77 gms
409	Nino Williams	2010-15	111 gms
402	Kelvin Howell	1999-2001	57 gms
396	Les Craft	1979-83	101 gms
395	Marques Hayden	2002-05	73 gms
394	Ron Meyer	1984-88	113 gms
393	Mike Evans	1974-78	117 gms
392	Tyrone Davis	1994-96	56 gms
391	Shane Southwell	2010-14	126 gms
385	Norris Coleman	1985-87	47 gms
384	Wylie Howard	1989-92	72 gms
383	Roy DeWitz	1955-58	68 gms
383	Mitch Richmond	1986-88	64 gms
381	Sam Robinson	1963-66	78 gms
379	Tony Massup	1988-90	62 gms
378	Steve Honeycutt	1966-69	77 gms
377	Tyrone Adams	1978-82	110 gms
373	Akeem Wright	2005-07	63 gms
372	Jari Wills	1978-80	59 gms
367	Curtis Kelly	2009-11	62 gms
366	Jeff Simons	1962-65	75 gms
362	Matt Siebrandt	2000-03	87 gms
358	Demond Davis	1993-95	58 gms
350	Luis Colon	2006-10	119 gms

Team Single-Season Records

Season Field Goals Made

1.	#981	2009-10	37 gms
2.	961	2022-23	36 gms
3.	960	1974-75	29 gms
4.	937	2017-18	37 gms
5.	923	1976-77	31 gms
6.	916	2007-08	33 gms
7.	914	1979-80	31 gms
8.	904	1975-76	28 gms
9.	892	1987-88	34 gms
10.	887	2008-09	34 gms

Season Field Goals Attempted

1.	#2,182	2009-10	37 gms
2.	2,083	2022-23	36 gms
3.	2,080	1993-94	34 gms
4.	2,067	2007-08	33 gms
5.	2,057	2008-09	34 gms
6.	2,037	1974-75	29 gms
7.	2,025	2017-18	37 gms
8.	2,009	1950-51	29 gms
9.	2,002	2012-13	35 gms
10.	1,992	1963-64	29 gms

Season Field Goal Percentage

1.	51.9	1981-82 [831/1,602]	31 gms
2.	51.1	1984-85 [747/1,461]	28 gms
3.	50.6	1983-84 [726/1,436]	29 gms
	50.6	1987-88 [892/1,764]	34 gms
5.	49.9	1980-81 [881/1,767]	33 gms
6.	49.1	1979-80 [914/1,863]	31 gms
7.	49.0	1985-86 [865/1,765]	30 gms
8.	48.4	1988-89 [835/1,725]	30 gms
9.	48.2	1978-79 [787/1,632]	28 gms
10.	47.8	1972-73 [875/1,832]	28 gms

Season Field Goal Percentage

(Since the start of the shot clock era in 1985-86)

1.	50.6	1987-88 [892/1,764]	34 gms
2.	49.0	1985-86 [865/1,765]	30 gms
3.	48.4	1988-89 [835/1,725]	30 gms
4.	47.1	1986-87 [885/1,880]	31 gms
5.	46.4	1989-90 [866/1,866]	32 gms
6.	#46.3	2017-18 [937/2,025]	37 gms
7.	46.1	2016-17 [869/1,883]	35 gms
	46.1	2022-23 [961/2,083]	36 gms
9.	45.9	1997-98 [796/1,735]	29 gms
10.	45.8	2002-03 [766/1,674]	30 gms



JACK HARTMAN

Team Single-Game Records

Most Field Goals Made/Game

1.	49	Oklahoma	N (kc)	12/30/1966
	49	Morgan State	H	1/5/1985
	49	Oklahoma	H	2/13/1988
4.	48	Iowa	H	12/11/1973
5.	47	Houston	N (law)	3/14/1970
	47	Iowa State	A	1/29/1975
7.	46	Cal State Fullerton	H	12/2/1967
8.	45	Michigan State	N (law)	12/17/1960
	45	SMU	A	12/4/1976
10.	43	Missouri	H	3/7/1959
	43	Creighton	H	12/2/1964
	43	Oklahoma	A	1/30/1967
	43	Iowa State	H	1/26/1974
	43	Houston	A	12/21/1974
	43	Oklahoma	H	2/21/1981
	43	UTSA	H	11/23/1991

Fewest Field Goals Made/Game

1.	11	Oklahoma	A	2/27/1960
#11		Nebraska	H	1/11/2006
3.	12	Missouri	H	2/5/1949
	12	Bradley	H	12/9/2014
5.	13	Oklahoma	H	2/14/2015
	13	Texas Tech	H	2/10/2018
7.	14	Missouri	A	1/8/1949
	14	Fresno State	H	12/31/1980
	14	Arizona State	H	12/20/1982
	14	Oklahoma State	A	1/6/1992
	14	Missouri	A	1/8/1994
	14	Clemson	N (mau)	11/25/1998
	14	Texas	A	1/10/2001
	14	Nebraska	H	1/27/2007
	14	Oklahoma	A	2/25/2017
	14	West Virginia	A	2/3/2018
	14	Mississippi State	N (new)	12/14/2019

Most Field Goals Attempted/Game

1.	103	Cal State Fullerton	H	12/2/1967
2.	102	Kansas	H	3/9/1960
3.	101	BYU	A	12/15/1958
4.	100	Oklahoma	N (kc)	12/30/1966
5.	94	Oklahoma	H	1/4/1955
	94	Marquette	N (law)	12/15/1961
	94	Houston	N (law)	3/14/1970
8.	93	Loyola Chicago	H	12/11/1964
9.	92	Utah State	H	12/9/1950
	92	Iowa State	H	2/8/1969
#88		South Dakota	H	1/3/2010

Fewest Field Goals Attempted/Game

1.	27	Fresno State	H	12/31/1980
2.	28	Arizona State	H	12/20/1982
	28	Nebraska	H	3/6/1984
4.	33	Oregon State	N (la)	3/14/1981
	33	Nebraska	H	2/16/1985
6.	#*34	Bradley	H	12/9/2014
7.	35	Nebraska	A	2/3/1982
8.	36	Kansas	H	1/16/1954
	36	Illinois	A	12/5/1981
	36	Nebraska	H	2/6/1988
	36	Texas Tech	H	1/14/2020

Highest Field Goal Percentage/Game

1.	77.1 (27/35)	Nebraska	H	2/3/1982
2.	70.5 (31/44)	Auburn-Montgomery	H	12/3/1981
3.	70.0 (42/60)	Kansas	H	1/20/1979
	*70.0 (42/60)	Southern Colorado	H	11/30/1985
5.	67.3 (33/49)	Colorado	A	1/16/1982
6.	66.7 (28/42)	Fresno State	A	11/28/1988
7.	66.2 (49/74)	Morgan State	H	1/5/1985
8.	66.1 (37/56)	SMU	H	12/2/1978
9.	#66.0 (33/50)	Coastal Carolina	H	12/6/1997
	#66.0 (31/47)	Wake Forest	N (day)	3/14/2017

Lowest Field Goal Percentage/Game

1.	20.4 (11/54)	Oklahoma	A	2/27/1960
2.	22.2 (16/72)	Indiana	H	12/16/1950
3.	*#23.4 (11/47)	Nebraska	H	1/11/2006
4.	23.5 (12/51)	Missouri	H	2/5/1949
5.	23.8 (15/63)	Michigan State	H	12/21/1996
6.	25.0 (14/56)	Oklahoma	A	2/25/2017
7.	25.3 (21/83)	Nebraska	A	2/20/1960
8.	25.8 (17/66)	Missouri	A	2/11/1950
9.	26.1 (18/69)	Missouri	H	3/3/1950
10.	26.4 (19/72)	Colorado	H	3/4/1995

Highest Field Goal Percentage/Half

1.	85.7 (12/14)	Nebraska	H	2/3/1982
2.	*85.0 (17/20)	Oklahoma	H	2/19/1994
3.	82.4 (14/17)	Texas A&M	H	12/20/2014
4.	80.8 (21/26)	Auburn-Montgomery	H	12/3/1981
5.	77.3 (17/22)	Fresno State	A	11/28/1987
6.	76.9 (20/26)	Coastal Carolina	H	12/6/1997
7.	76.2 (16/21)	TCU	H	3/2/2016
	76.2 (16/21)	Texas	A	2/18/2017
9.	76.0 (19/25)	Northern Iowa	H	1/15/1983
10.	75.7 (28/37)	Morgan State	H	1/5/1985

70 percent or better done in a half

75.0 (18/24)	Missouri	H	2/4/1981	
75.0 (9/12)	Kansas	H	1/29/1983	
75.0 (12/16)	Oklahoma State	H	1/22/2015	
74.0 (10/14)	Nebraska	H	2/16/1985	
73.9 (17/23)	Texas Tech	H	12/7/1985	
73.3 (22/30)	South Dakota	H	12/1/1980	
73.3 (22/30)	Nebraska	H	1/10/1987	
73.1 (19/26)	Oklahoma	H	1/16/2018	
72.7 (24/33)	Kansas	H	1/20/1979	
72.7 (16/22)	Marquette	H	1/6/1982	
72.7 (24/33)	Southern Colorado	H	11/30/1985	
#72.7 (13/18)	Nebraska	H	2/4/2004	
72.0 (18/25)	Iowa State	A	1/31/1981	
71.9 (23/32)	Oklahoma	H	2/21/1981	
	71.4	Nebraska	H	2/14/1981
71.4 (15/21)	Iowa State	A	1/7/2006	
71.0 (22/31)	Providence	N (okc)	3/12/1977	
70.8 (17/24)	Chaminade	A (hon)	11/22/1985	
70.8 (17/24)	Akron	H	1/24/1990	
70.6 (12/17)	Colorado	A	1/16/1982	
70.6 (12/17)	Nebraska	A	3/2/1988	
70.4 (19/27)	Colorado	H	2/21/1985	
70.0 (14/20)	Western Kentucky	H	3/18/1992	
71.4 (20/28)	Alabama State	H	12/11/2019	
70.4 (19/27)	Oklahoma	H	3/1/2023	

60 percent or better done in both halves

62.1/64.7	Colorado	A	2/4/1978
66.7/65.4	SMU	A	12/2/1978
66.7/72.7	Kansas	H	1/20/1979
65.6/70.6	Colorado	A	1/16/1982
85.7/71.4	Nebraska	A	2/3/1982
65.5/60.0	Iowa State	H	1/22/1983
65.4/65.4	Eastern Washington	H	1/9/1985
72.7/66.7	Southern Colorado	H	11/30/1985
62.5/69.6	Wake Forest	N (day)	3/14/2017

Lowest Field Goal Percentage/Half

1.	#14.3 (6/42)	Colorado	H	3/4/1995
2.	15.8 (3/19)	Kansas	N (kc)	3/11/1994
3.	16.1 (5/31)	Michigan State	A	12/21/1996
4.	16.0 (4/25)	TCU	A	2/18/2015
5.	17.1 (6/35)	Missouri	A	1/4/1995
6.	17.9 (7/39)	Nebraska	A	1/12/1995
7.	18.2 (6/33)	Missouri	H	2/4/1995
8.	18.8 (6/32)	Texas State	N (hon)	12/17/1993
	18.8 (6/32)	Missouri	H	2/27/2010
10.	19.4 (6/31)	Texas	H	3/6/2004
	19.4 (7/36)	Kansas	A	1/29/2011

*Since inception of the shot clock | #Big 12 era

LOCATION KEY:

- day-Dayton, Ohio
- kc-Kansas City, Mo.
- hon-Honolulu, Hawaii
- la-Los Angeles, Calif.
- law-Lawrence, Kan.
- mau-Maui, Hawaii
- new-Newark, N.J.
- okc-Oklahoma City, Okla.

Team Single-Season Records

Season Free Throws Made

1.	#734	2009-10	37 gms
2.	606	1958-59	27 gms
3.	602	1987-88	34 gms
4.	562	2006-07	35 gms
	562	2022-23	36 gms
6.	560	1952-53	21 gms
7.	559	2008-09	34 gms
8.	549	2015-16	33 gms
9.	546	1955-56	25 gms
10.	542	2010-11	34 gms

Season Free Throws Attempted

1.	#1,098	2009-10	37 gms
2.	862	2008-09	34 gms
3.	850	1958-59	27 gms
4.	839	1952-53	21 gms
5.	828	2010-11	34 gms
6.	817	2006-07	35 gms
7.	815	1987-88	34 gms
8.	812	1955-56	25 gms
9.	799	2011-12	33 gms
10.	798	2015-16	33 gms

Season Free Throw Percentage

1.	75.5	1973-74 [327/433]	27 gms
2.	74.8	2022-23 [562/751]	36 gms
3.	73.9	1987-88 [602/815]	34 gms
4.	73.5	1976-77 [486/659]	31 gms
5.	#73.4	2017-18 [502/684]	37 gms
6.	72.9	1985-86 [409/561]	30 gms
7.	72.7	1980-81 [427/587]	33 gms
8.	72.6	2021-22 [382/526]	31 gms
9.	71.3	1958-59 [606/850]	27 gms
10.	71.2	1979-80 [391/549]	31 gms



STEVE HENSON

Highest Free Throw Percentage/Game

(Minimum 10 makes)

1.000 (17/17)	Steve Henson at Iowa State (2/24/1988)
1.000 (15/15)	Michael Beasley at Baylor (2/23/2008)
1.000 (14/14)	Eddie Elder vs. Iowa State (2/27/1985)
1.000 (12/12)	Curtis Redding at Kansas (2/12/1977)
1.000 (12/12)	Eddie Elder vs. Oklahoma (1/21/1984)
1.000 (12/12)	LaKeith Humphrey vs. Oklahoma (2/1/1989)
1.000 (12/12)	Tim Ellis at Nebraska (2/18/2004)
1.000 (12/12)	David Hoskins at Missouri (1/13/2007)
1.000 (12/12)	Denis Clemente at Texas (1/31/2009)
1.000 (12/12)	Barry Brown, Jr., at Baylor (1/22/2018)
1.000 (12/12)	Markquis Nowell at Texas (1/3/2023)
1.000 (11/11)	Mike Evans vs. Iowa State (2/26/1977)
1.000 (11/11)	Les Craft vs. Northern Illinois (3/12/1982)
1.000 (11/11)	Wylie Howard vs. Oklahoma State (3/8/1991)
1.000 (11/11)	Jacob Pullen vs. Washington State (12/5/2009)
1.000 (11/11)	Jacob Pullen vs. BYU (3/20/2010)
1.000 (11/11)	Dajuan Gordon at Iowa State (12/15/2020)
1.000 (10/10)	Mitch Richmond at Kansas (1/30/1988)
1.000 (10/10)	Mitch Richmond at Oklahoma (2/13/1988)
1.000 (10/10)	Mitch Richmond vs. LaSalle (3/17/1988)
1.000 (10/10)	Steve Henson vs. Missouri-St. Louis (12/22/1988)
1.000 (10/10)	Elliot Hatcher vs. Colorado (2/7/1996)
1.000 (10/10)	Jacob Pullen vs. Kansas (1/30/2008)
1.000 (10/10)	Will Spradling vs. Texas Tech (2/7/2012)
1.000 (10/10)	Markquis Nowell vs. Baylor (2/21/2023)

BOB BOOZER



Team Single-Game Records

Most Free Throws Made/Game

1.	42	Purdue	H	12/1/1958
2.	41	Oklahoma	N (kc)	12/29/1958
3.	#39	Baylor	H	2/13/1999
4.	38	Colorado	A	1/16/2010
5.	37	Missouri	A	1/13/2007
6.	36	Oklahoma City	H	2/16/1957
	36	Missouri	H	3/3/1993
	36	Marshall	H	12/2/1995
	36	South Dakota	H	11/20/2015
10.	35	Kansas	N (kc)	12/30/1952
	35	Nebraska	N (kc)	3/11/1988
	35	Marshall	H	12/9/1993
	35	Chicago State	H	1/5/2009

Fewest Free Throws Made/Game

1.	0	Iowa State	A	2/13/1980
	0	Oklahoma	A	2/10/1982
3.	1	Kansas	H	2/22/1992
4.	2	Minnesota	A	12/23/1976
	2	Kansas	H	2/16/1980
	2	Kansas	H	2/12/1994
#2	2	Nebraska	A	2/7/1998
#2	2	Texas A&M	H	2/12/2002
#2	2	Baylor	A	2/18/2012
#2	2	Kansas	H	2/17/2021
#2	2	Butler	A	11/30/2022
10.	3	14 times		
		Oklahoma (last time)	A	1/19/2021

Most Free Throws Attempted/Game

1.	56	Purdue	H	12/1/1958
2.	55	Wyoming	H	12/12/1953
3.	#54	Colorado	A	1/16/2010
4.	51	Baylor	H	2/13/1999
5.	50	Houston	H	12/1/1956
	50	Oklahoma City	H	2/16/1957
	50	Oklahoma	N (kc)	12/29/1958
	50	Nebraska	N (kc)	3/11/1988
	50	Marshall	H	12/2/1995
10.	49	Indiana	H	12/6/1958

Fewest Free Throws Attempted/Game

1.	0	Oklahoma	A	2/10/1982
2.	2	Minnesota	A	12/23/1976
3.	2	Iowa State	A	2/13/1980
4.	3	SMU	A	1/10/1973
#3	3	Butler	A	11/30/2022
6.	5	Arizona	A	12/14/1974
	5	Kansas	H	2/16/1980
	5	South Dakota	H	11/28/1977
	5	Fresno State	A	11/28/1987
	5	Iowa State	H	1/19/2000
	5	Texas A&M	H	2/12/2002
	5	Texas	A	2/7/2018
	5	Kansas	A	2/25/2019

Highest Free Throw Percentage/Game

1.	1.000 (16/16)	Nebraska	H	1/26/1980
	1.000 (14/14)	Iowa State	H	1/28/1976
#1.000 (9/9)		Texas Tech	A	1/5/2021
#1.000 (8/8)		Texas Tech	A	2/15/2006
#1.000 (8/8)		Oklahoma	H	1/16/2018
#1.000 (7/7)		Texas Tech	H	1/12/2005
1.000 (6/6)		Iowa State	H	1/26/1974
1.000 (5/5)		South Dakota	H	11/28/1977
#1.000 (5/5)		Kansas	A	2/25/2019
1.000 (3/3)		SMU	A	1/10/1973

■ 92 percent or better has been done 14 other times

94.1 (16/17)	Colorado	A	1/7/1967
94.1 (16/17)	Oklahoma State	A	3/6/1976
93.9 (31/33)	Texas	A	1/3/2023
93.8 (15/16)	Oklahoma	A	2/16/2002
93.8 (15/16)	Iowa State	A	1/20/2015
93.3 (14/15)	Iowa State	A	1/29/1975
92.9 (13/14)	Iowa State	N (kc)	12/29/1966
92.9 (13/14)	Missouri	A	1/26/1974
92.9 (13/14)	Colorado	H	1/16/1988
92.9 (13/14)	Wyoming	H	1/2/1992
92.3 (12/13)	Nebraska	H	3/2/1974
92.3 (12/13)	USC	N (nash)	12/6/1975
92.3 (11/12)	Vanderbilt	H	11/27/1976
92.3 (12/13)	Kansas	H	1/20/1979
92.3 (12/13)	Oklahoma	N (kc)	3/13/1988
92.3 (12/13)	LaSalle	N (sb)	3/17/1988
92.3 (12/13)	UNLV	A	11/9/2019

Highest Free Throw Percentage/Game

(Minimum 20 Attempts)

1.	#93.9 (31/33)	Texas	A	1/3/2023
2.	92.0 (23/25)	Oklahoma	H	1/16/1988
	92.0 (23/25)	Oklahoma State	N (kc)	3/8/1991
4.	91.7 (22/24)	Vanderbilt	A	12/3/2017
5.	90.9 (20/22)	Indiana	H	12/22/1984
	90.9 (20/22)	Northern Illinois	H	12/21/2004
	90.9 (20/22)	Texas	A	2/23/2013
8.	90.5 (19/21)	Oklahoma	H	2/19/2011
9.	90.0 (27/30)	BYU	N (okc)	3/20/2010
	90.0 (18/20)	Colorado State	A (den)	12/17/2016

Lowest Free Throw Percentage/Game

1.	14.3 (1/7)	Kansas	H	2/22/1992
2.	23.1 (3/13)	Pittsburgh	N (fm)	11/25/2019
3.	25.0 (2/8)	Kansas	H	2/12/1994
	#25.0 (2/8)	Nebraska	A	2/7/1998
5.	33.3 (6/18)	Iowa State	A	2/17/1950
	33.3 (4/12)	Iowa State	A	3/9/1964
	33.3 (5/15)	Loyola Chicago	H	12/11/1964
	33.3 (5/15)	Nebraska	A	2/25/1967
	33.3 (3/9)	Texas	A	3/4/2003
	33.3 (2/6)	Baylor	A	2/18/2012
	33.3 (4/12)	Baylor	A	2/4/2017
	33.3 (2/6)	Kansas	H	2/17/2021

LOCATION KEY:

den-Denver, Colo.
fm-Fort Myers, Fla.
kc-Kansas City, Mo.
nash-Nashville, Tenn.
okc-Oklahoma City, Okla.
sb-South Bend, Ind.

#Big 12 era

Individual Career, Single-Season and Single-Game Records

Annual FT Percentage Leaders

Career Free Throws Made

Table with 4 columns: Rank, Player, Year, and Total Free Throws Made. Lists top 10 players including Bob Boozer, Jacob Pullen, and Jamar Samuels.

Season Free Throws Made

Table with 4 columns: Rank, Player, Year, and Season Total Free Throws Made. Lists top 10 seasons including Michael Beasley's 216 in 2007-08.

Most Free Throws Made/Game

Table with 4 columns: Rank, Player, Year, and Free Throws Made per Game. Lists top 10 games including Bob Boozer vs. Purdue (12/1/1958).

Most Free Throws Made/Conference Game

Table with 4 columns: Rank, Player, Year, and Free Throws Made per Conference Game. Lists top 10 games including Dick Knostman vs. Oklahoma (2/14/1953).

Free Throws Made Miscellaneous

Table with 3 columns: Rank, Player, and Year. Lists records for Freshman, Sophomore, Junior, and Senior categories.

Career Free Throws Attempted

Table with 4 columns: Rank, Player, Year, and Total Free Throws Attempted. Lists top 10 players including Bob Boozer, Jacob Pullen, and Jamar Samuels.

Season Free Throws Attempted

Table with 4 columns: Rank, Player, Year, and Season Total Free Throws Attempted. Lists top 10 seasons including Michael Beasley's 279 in 2007-08.

Most Free Throws Attempted/Game

Table with 4 columns: Rank, Player, Year, and Free Throws Attempted per Game. Lists top 10 games including Dick Knostman vs. Oklahoma (2/14/1953).

Most Free Throws Attempted/Conference Game

Table with 4 columns: Rank, Player, Year, and Free Throws Attempted per Conference Game. Lists top 10 games including Dick Knostman vs. Oklahoma (2/14/1953).

Free Throws Attempted Miscellaneous

Table with 3 columns: Rank, Player, and Year. Lists records for Freshman, Sophomore, Junior, and Senior categories.

Career Free Throw Percentage

Table with 4 columns: Rank, Player, Year, and Career Free Throw Percentage. Lists top 10 players including Steve Henson's 90.0% (361/401).

Season Free Throw Percentage

Table with 4 columns: Rank, Player, Year, and Season Free Throw Percentage. Lists top 10 seasons including Steve Henson's 92.5% (111/120).

Main table for Annual FT Percentage Leaders with 4 columns: Year, Player, Pct., and FT-A. Lists top 100 players from 1946-47 to 2022-23, including John Dean, Howie Shannon, and Steve Henson.

Free Throw Percentage Miscellaneous

Table with 3 columns: Rank, Player, and Year. Lists records for Freshman, Sophomore, Junior, and Senior categories.

Team Single-Season Records

Season Assists

1.	#611	2022-23	36 gms
2.	557	2012-13	35 gms
3.	545	2006-07	35 gms
4.	541	2009-10	37 gms
5.	537	1981-82	31 gms
6.	529	1980-81	33 gms
7.	522	2016-17	35 gms
8.	514	1987-88	34 gms
9.	511	2007-08	33 gms
10.	510	2017-18	37 gms

Season Assists Per Game

1.	17.3	1981-82	31 gms
2.	17.0	2022-23	36 gms
3.	16.9	1997-98	29 gms
4.	16.0	1980-81	33 gms
	16.0	1991-92	30 gms
6.	15.9	2004-05	29 gms
	15.9	2012-13	35 gms
8.	15.8	1990-91	28 gms
9.	15.6	2005-06	29 gms
		2006-07	35 gms

Season Assist-Turnover Ratio

1.	#1.382	2012-13 [557/403]	35 gms
2.	1.281	2004-05 [461/360]	29 gms
3.	1.245	2013-14 [503/404]	33 gms
4.	1.227	2022-23 [611/498]	36 gms
5.	1.206	2017-18 [510/423]	37 gms
6.	1.205	2018-19 [464/385]	34 gms
7.	1.168	1989-90 [459/393]	32 gms
8.	1.164	2002-03 [462/397]	30 gms
9.	1.156	1983-84 [414/358]	29 gms
10.	1.152	2016-17 [522/453]	35 gms

Most Turnovers

1.	#540	1998-99	33 gms
2.	530	1999-2000	28 gms
3.	529	2009-10	37 gms
4.	503	1993-94	34 gms
5.	501	2007-08	33 gms
6.	498	2010-11	34 gms
	498	2022-23	36 gms
8.	478	2006-07	35 gms
9.	477	1992-93	30 gms
10.	474	2011-12	33 gms

Fewest Turnovers

1.	#356	2021-22	31 gms
2.	358	1983-84	29 gms
3.	360	2004-05	29 gms
4.	381	1985-86	30 gms
5.	385	2018-19	34 gms
6.	393	1989-90	32 gms
7.	397	2002-03	30 gms
8.	398	2003-04	28 gms
	398	2014-15	32 gms
10.	399	1984-85	28 gms

Season Turnover Average

1.	13.83	2022-23 [498]	36 gms
2.	11.32	2018-19 [385]	34 gms
3.	11.43	2017-18 [423]	37 gms
4.	11.48	2021-22 [356]	31 gms
5.	11.51	2012-13 [403]	35 gms
6.	11.68	1981-82 [362]	31 gms
7.	12.24	2013-14 [404]	33 gms
8.	12.28	1989-90 [393]	32 gms
9.	12.34	1983-84 [358]	29 gms
10.	12.39	1980-81 [409]	33 gms

Season Turnover Margin

1.	#+3.15	2008-09 [472/579]	34 gms
2.	+2.98	2017-18 [423/533]	37 gms
3.	+2.87	1989-90 [393/485]	32 gms
4.	+2.78	1986-87 [461/547]	31 gms
5.	+2.58	2012-13 [403/493]	35 gms
6.	+2.57	2009-10 [529/624]	37 gms
7.	+2.32	2018-19 [385/464]	34 gms
8.	+2.07	2019-20 [459/525]	32 gms
9.	+2.00	2016-17 [453/523]	35 gms
10.	+1.97	2021-22 [356/417]	31 gms

MARKQUIS NOWELL



Nowell's Historic NCAA Tournament

Most Assists in Single NCAA Tournament [All-Time]

Year	Player [School]	Year	Games	Total
1.	Mark Wade, UNLV	1987	5	61
2.	Rumeal Robinson, Michigan	1989	6	56
3.	Markquis Nowell, K-State	2023	4	54
4.	T.J. Ford, Texas	2003	5	51
5.	Deron Williams, Illinois	2005	6	50

Most Assists in a Single NCAA Tournament Game

Year	#	Player [School] vs. Opponent, Date
1.	19	Markquis Nowell [K-State] vs. Michigan State (3/23/2023)
2.	18	Mark Wade [UNLV] vs. Indiana (3/28/1987)
3.	16	Earl Watson [UCLA] vs. Maryland (3/18/2000)
	16	Mitch Johnson [Stanford] vs. Marquette (3/22/2008)
	16	Ja Morant [Murray State] vs. Marquette (3/21/2019)
6.	15	4 times [last time in 2011]
10.	14	Markquis Nowell [K-State] vs. Montana State (3/17/2023)
		10 other times

Team Single-Game Records

Most Assists/Game

1.	34	Morgan State	H	1/5/1985
2.	30	Arizona State	A	12/14/1977
	#30	Gardner-Webb	H	12/14/2008
4.	29	Fresno State	H	3/24/1994
	29	Missouri	H	1/3/1998
	29	Texas A&M-Corpus Christi	H	12/20/2003
	29	Savannah State	H	1/10/2004
	29	Alabama State	H	12/11/2019
9.	28	Kansas	H	1/20/1979
	28	South Dakota	H	11/30/1981
	28	Longwood	H	12/5/2005

Fewest Assists/Game

1.	2	Oklahoma State	A	3/6/1976
2.	2	Alabama	A	11/16/1994
3.	3	Oklahoma State	A	1/19/1977
	3	Kansas	H	2/11/1978
	3	Oklahoma	A	2/25/1978
#3	#3	Michigan State	H	12/21/1996
7.	4	Missouri	H	2/19/1977
	4	Oklahoma State	A	2/15/1978
	4	Wisconsin	N (oma)	3/22/2008
	4	Kentucky	N (lv)	11/28/2008
	4	Kansas	A	3/3/2010
	4	Nebraska	A	2/23/2011
	4	Oklahoma	A	2/25/2017
	4	UMBC	N (cha)	3/18/2018

Most Turnovers/Game

1.	32	UT-Arlington	N (fw)	12/20/1969
2.	31	Marshall	A	12/22/1994
3.	30	Wichita State	A	12/13/1969
4.	29	Missouri	N (kc)	12/30/1965
#29	#29	Long Beach State	H	1/4/2000
6.	28	Vanderbilt	H	12/15/1969
	28	Kansas	A	2/27/2002
	28	West Virginia	H	1/23/2021
9.	27	Nebraska	H	2/21/1970
	27	Houston	N (law)	3/14/1970
	27	UTSA	H	11/29/1999

Fewest Turnovers/Game

1.	3	Oklahoma	A	2/15/1975
3	3	SIU-Edwardsville	H	12/14/1978
3.	4	Kansas	A	2/12/1977
4	4	Cal State Bakersfield	H	12/17/1979
#4	4	Colorado	N (kc)	3/13/2003
#4	4	Prebyterian	H	11/18/2010
#4	4	Gonzaga	N (wic)	12/21/2013
#4	4	Illinois	N (kc)	11/23/2021
8.	5	Kansas	A	2/17/1979
	5	Nebraska	H	2/14/1981
	5	Colorado	N (kc)	3/6/1981
	5	Kansas	N (kc)	3/7/1981
	5	Oklahoma	H	1/20/1982
	5	Oklahoma	H	2/9/1983
	5	Kansas	H	2/25/1984
	5	Oklahoma State	H	1/25/1989
	5	Nebraska	H	3/2/1990
	5	Texas	A	2/12/2005
	5	Oklahoma	A	2/19/2005
	5	Kansas	N (kc)	3/3/2010
	5	Texas	H	2/7/2015
	5	Texas	H	2/22/2016
	5	George Washington	N (lv)	11/24/2017
	5	Ole Miss	A	1/29/2022
	5	Michigan State	N (nyc)	3/23/2023

Note: Assists began being kept in 1976-77, while turnover statistics began in 1982-83.

#Big 12 era

LOCATION KEY:
 cha-Charlotte, N.C.
 fw-Fort Worth, Texas
 kc-Kansas City, Mo.
 lv-Las Vegas, Nev.
 nyc-New York City, N.Y.
 oma-Omaha, Neb.
 wic-Wichita, Kan.

Team Records

Season Steals

1.	#294	2017-18	37 gms
2.	289	2022-23	36 gms
3.	282	1993-94	34 gms
4.	277	1986-87	31 gms
	277	2019-20	32 gms
6.	274	2009-10	37 gms
7.	271	2016-17	35 gms
8.	256	2018-19	34 gms
9.	249	2007-08	33 gms
	249	2015-16	33 gms

Season Steals Per Game

1.	8.94	1986-87	31 gms
2.	8.71	1990-91	28 gms
3.	8.66	2019-20	32 gms
4.	8.44	1994-95	27 gms
5.	8.29	1993-94	34 gms
6.	8.03	2022-23	36 gms
7.	7.95	2017-18	37 gms
8.	7.74	2016-17	35 gms
9.	7.55	2007-08	33 gms
	7.55	2015-16	33 gms

Most Steals/Game

1.	19	Tulane	H	1/10/1976
#19		Northern Arizona	H	11/20/2017
3.	17	NW Missouri State	H	12/8/1990
	17	Missouri	H	1/3/1998
	17	Monmouth	H	11/13/2019
6.	16	South Dakota	H	11/28/1977
	16	Northern Iowa	H	11/25/1978
	16	UTSA	H	11/29/1999
9.	15	Truman State	H	12/20/1975
	15	South Dakota	H	12/10/1979
	15	Auburn-Montgomery	H	12/3/1981
	15	Tennessee Tech	H (port)	12/28/1985
	15	Murray State	H	12/29/1980
	15	Marshall	H	12/9/1993

Fewest Steals/Game

1.	0	Oklahoma State	A	1/9/1980
	0	Kansas	H	2/25/1984
#0		Northwestern	H	11/30/2002
0		Kansas	H	1/28/2004
	0	Texas Tech	A	2/5/2013
	0	Texas	H	2/22/2016
5.	1	29 times		
		Kansas (last time)	A	2/2/2021



BARRY BROWN, JR.

Individual Records

Career Steals

1.	254	Barry Brown, Jr.	2015-19	139 gms
2.	210	Jacob Pullen	2007-11	135 gms
3.	195	Xavier Sneed	2016-20	137 gms
4.	190	Steve Henson	1986-90	127 gms
5.	151	Markquis Nowell	2021-23	63 gms
6.	135	Kamau Stokes	2015-19	119 gms
7.	133	Askia Jones	1989-94	124 gms
8.	128	Will Spradling	2010-14	134 gms
9.	121	Wesley Iwundu	2013-17	132 gms
10.	118	Ed Nealy	1979-82	95 gms
	118	Elliot Hatcher	1994-96	54 gms
	118	Dean Wade	2015-19	126 gms
	118	Mike McGuirl	2017-22	132 gms

Season Steals

1.	92	Markquis Nowell	2022-23	36 gms
2.	82	Barry Brown, Jr.	2016-17	35 gms
3.	67	Jacob Pullen	2009-10	37 gms
	67	Barry Brown, Jr.	2017-18	37 gms
5.	66	Jeff Wires	1990-91	28 gms
6.	65	Elliot Hatcher	1995-96	27 gms
	65	Barry Brown, Jr.	2018-19	34 gms
8.	62	Steve Henson	1989-90	32 gms
	62	Fred Peete	2004-05	29 gms
10.	59	Belvis Noland	1993-94	34 gms
	59	Xavier Sneed	2017-18	37 gms
	59	Markquis Nowell	2021-22	27 gms

Steals Miscellaneous

- **Most Steals by a Freshman**
50 Steve Henson (1986-87)
- **Most Steals by a Sophomore**
82 Barry Brown, Jr. (2016-17)
- **Most Steals by a Junior**
67 Jacob Pullen (2009-10) / Barry Brown, Jr. (2017-18)
- **Most Steals by a Senior**
92 Markquis Nowell (2022-23)

Career Steals Per Game

1.	2.40	Markquis Nowell	2021-23	63 gms
2.	2.19	Elliot Hatcher	1994-96	54 gms
3.	1.83	Barry Brown, Jr.	2015-19	139 gms
4.	1.80	Belvis Noland	1993-95	61 gms
5.	1.56	Jacob Pullen	2007-11	135 gms
6.	1.50	Steve Henson	1986-90	127 gms
7.	1.46	Justin Edwards	2014-16	65 gms
8.	1.42	Xavier Sneed	2016-20	137 gms
9.	1.41	Jeff Wires	1989-91	58 gms
10.	1.40	Angel Rodriguez	2011-13	65 gms

Season Steals Per Game

1.	2.56	Markquis Nowell	2022-23	36 gms
2.	2.41	Elliot Hatcher	1995-96	27 gms
3.	2.36	Jeff Wires	1990-91	28 gms
4.	2.34	Barry Brown, Jr.	2016-17	35 gms
5.	2.19	Markquis Nowell	2021-22	27 gms
6.	2.14	Fred Peete	2004-05	29 gms
7.	1.96	Elliot Hatcher	1994-95	27 gms
8.	1.94	Steve Henson	1989-90	32 gms
9.	1.91	Barry Brown, Jr.	2018-19	34 gms
10.	1.89	Belvis Noland	1994-95	27 gms

Most Steals/Game

1. 8 Lynn Smith vs. South Dakota (11/29/1986)
- 8 Elliot Hatcher vs. Wichita State (1/2/1996)
- 8 Dominique Sutton vs. Idaho State (1/3/2009)
3. 7 Scott Langton vs. Vanderbilt (12/5/1977)
- 7 Tyrone Adams vs. Northern Iowa (11/28/1981)
- 7 Tyrone Adams vs. Auburn-Montgomery (12/3/1981)
- 7 LaKeith Humphrey vs. Nebraska (2/11/1989)
- 7 Steve Henson vs. Western Kentucky (1/2/1990)
- 7 Markquis Nowell vs. TCU (1/12/2022)
- 7 Markquis Nowell vs. West Virginia (12/31/2022)
10. 6 Scott Langton vs. Iowa State (2/1/1977)
- 6 Glenn Marshall vs. Arkansas (3/6/1980)
- 6 Ed Nealy vs. Missouri (2/4/1981)
- 6 Galen Nickerson vs. Southern Illinois (1/11/1992)
- 6 Elliot Hatcher vs. Wisconsin-Parkside (11/29/1994)
- 6 Askia Jones vs. Mississippi State (3/17/1994)
- 6 Elliot Hatcher vs. Loyola Chicago (11/28/1995)
- 6 Elliot Hatcher vs. Colorado (1/13/1996)
- 6 Jacob Pullen vs. Butler (3/27/2010)
- 6 Barry Brown, Jr. vs. Northern Arizona (11/20/2017)
- 6 Barry Brown, Jr. vs. Oklahoma State (1/10/2018)
- 6 Barry Brown, Jr. vs. West Virginia (1/9/2019)
- 6 Markquis Nowell at West Virginia (3/4/2023)

Annual Steals Leaders

Year	Player	Avg.	Total
1979-80	Glenn Marshall	1.4	38
1980-81	Ed Nealy	1.6	53
1981-82	Ed Nealy	1.3	41
1982-83	Fred Marshall	1.2	33
1983-84	Jim Roder	1.2	35
1984-85	Tom Alfaro	1.0	27
1985-86	Joe Wright	1.2	36
1986-87	Steve Henson	1.6	50
1987-88	Steve Henson	1.0	35
1988-89	LaKeith Humphrey	1.6	49
1989-90	Steve Henson	1.9	62
1990-91	Jeff Wires	2.4	66
1991-92	Galen Nickerson	1.3	38
1992-93	Anthony Beane	1.4	42
	Vincent Jackson	1.4	42
1993-94	Belvis Noland	1.7	59
1994-95	Elliot Hatcher	2.0	53
1995-96	Elliot Hatcher	2.4	65
1996-97	Mark Young	1.6	42
1997-98	Aaron Swartzendruber	1.5	44
1998-99	Chris Griffin	1.1	37
1999-00	Cortez Groves	1.4	37
2000-01	Larry Reid	1.1	32
2001-02	Larry Reid	1.5	43
2002-03	Frank Richards	1.1	32
2003-04	Jeremiah Massey	1.0	28
	Frank Richards	1.0	28
2004-05	Fred Peete	2.1	62
2005-06	Cartier Martin	1.0	27
2006-07	Blake Young	1.2	41
2007-08	Michael Beasley	1.3	42
2008-09	Jacob Pullen	1.6	54
2009-10	Jacob Pullen	1.8	67
2010-11	Jacob Pullen	1.6	49
2011-12	Angel Rodriguez	1.3	41
2012-13	Angel Rodriguez	1.5	50
2013-14	Will Spradling	1.4	45
2014-15	Justin Edwards	1.2	37
2015-16	Justin Edwards	1.8	58
2016-17	Barry Brown, Jr.	2.3	82
2017-18	Barry Brown, Jr.	1.8	67
2018-19	Barry Brown, Jr.	1.9	65
2019-20	Cartier Diarra	1.8	58
	Xavier Sneed	1.8	58
2020-21	Daluan Gordon	1.2	30
2021-22	Markquis Nowell	2.2	59
2022-23	Markquis Nowell	2.6	92

Most Steals/Conference Game

1. 7 LaKeith Humphrey vs. Nebraska (2/11/1989)
- 7 Markquis Nowell vs. TCU (1/12/2022)
- 7 Markquis Nowell vs. West Virginia (12/31/2022)
4. 6 Scott Langton vs. Iowa State (2/1/1977)
- 6 Ed Nealy vs. Missouri (2/4/1981)
- 6 Elliot Hatcher vs. Colorado (1/13/1996)
- 6 Barry Brown, Jr. vs. Oklahoma State (1/10/2018)
- 6 Barry Brown, Jr. vs. West Virginia (1/9/2019)
- 6 Markquis Nowell at West Virginia (3/4/2023)
10. 5 13 times [last time]
Xavier Sneed vs. Oklahoma (3/9/2019)

Steals/Game Miscellaneous

- **Most Steals in a Game by a Freshman**
4 Multiple times
Last time: Barry Brown, Jr. at Texas Tech (3/5/2016)
- **Most Steals in a Game by a Sophomore**
8 Dominique Sutton vs. Idaho State (1/3/2009)
- **Most Steals in a Game by a Junior**
7 LaKeith Humphrey vs. Nebraska (2/11/1989)
7 Markquis Nowell vs. TCU (1/12/2022)
- **Most Steals in a Game by a Senior**
8 Lynn Smith vs. South Dakota (11/29/1986)
8 Elliot Hatcher vs. Wichita State (1/2/1996)

Note: Steals began being kept in 1979-80.
#Big 12 era

LOCATION KEY:
port-Portland, Ore.
pitt-Pittsburgh, Pa.

Team Records

Season Blocks

1.	#187	2009-10	37
2.	156	2011-12	33
3.	154	2010-11	34
4.	146	1998-99	33
5.	130	2016-17	35
6.	129	2006-07	35
	129	2012-13	35
8.	128	1996-97	27
9.	121	1997-98	29
10.	120	1995-96	29

Season Blocks Per Game

1.	#5.05	2009-10	37
2.	4.74	1996-97	27
3.	4.73	2011-12	33
4.	4.53	2010-11	34
5.	4.42	1998-99	33
6.	4.21	1999-2000	28
7.	4.17	1997-98	29
8.	4.14	1995-96	29
9.	4.03	2001-02	29
10.	3.71	2016-17	35

Most Blocks/Game

1.	#13	Nebraska	H	1/15/1997
2.	12	Chicago State	H	1/22/2007
3.	11	Xavier	N (slc)	3/25/2010
	11	North Florida (OT)	H	12/11/2011
5.	10	UMKC	H	12/19/1998
	10	Western Illinois	H	11/15/2009
	10	North Texas	N (okc)	3/18/2010
	10	Texas	A	2/28/2011
9.	9	Western Carolina	H	11/14/1997
	9	Nebraska	H	1/8/2000
	9	Colorado	H	2/20/2002
	9	Lipscomb	H	12/20/2002
	9	Iowa State	H	3/11/2004
	9	Longwood	H	12/5/2005
	9	Texas Tech	A	2/25/2014

Fewest Blocks/Game

1.	0	118 times
#	Florida (last time)	H 1/28/2023

Individual Records

Career Blocks

1.	210	Jordan Henriquez-Roberts	2009-13	126
2.	121	Manny Dies	1995-99	104
3.	120	Shawn Rhodes	1995-99	116
4.	110	D.J. Johnson	2012-17	129
5.	107	Curtis Kelly	2009-11	62
6.	103	Gerald Eaker	1995-97	54
7.	101	Les Craft	1979-83	101
8.	93	Jamar Samuels	2008-12	133
9.	92	Pervis Pasco	2001-03	59
	92	Makol Mawien	2017-20	103

Season Blocks

1.	77	Jordan Henriquez	2011-12	32
2.	74	Curtis Kelly	2009-10	37
3.	64	Jordan Henriquez-Roberts	2012-13	33
4.	59	Gerald Eaker	1995-96	27
5.	54	Michael Beasley	2007-08	33
6.	52	D.J. Johnson	2016-17	35
7.	50	Jason Bennett	2006-07	27
8.	49	Manny Dies	1997-98	26
9.	48	Kelvin Howell	2000-01	29
10.	46	Tony Kitt	1999-2000	28
	46	Pervis Pasco	2001-02	29
	46	Pervis Pasco	2002-03	30

Blocks Miscellaneous

- **Most Blocks by a Freshman**
54 Michael Beasley (2007-08)
- **Most Blocks by a Sophomore**
43 Jordan Henriquez-Roberts (2010-11)
- **Most Blocks by a Junior**
77 Jordan Henriquez-Roberts (2011-12)
- **Most Blocks by a Senior**
64 Jordan Henriquez-Roberts (2012-13)

Career Blocks Per Game

1.	1.91	Gerald Eaker	1995-97	54
2.	1.73	Curtis Kelly	2009-11	62
3.	1.67	Jordan Henriquez-Roberts	2009-13	126
4.	1.64	Michael Beasley	2007-08	33
5.	1.56	Pervis Pasco	2001-03	59
6.	1.85	Jason Bennett	2006-07	27
7.	1.41	Tony Kitt	1998-2000	61
8.	1.30	Darryl King	1990-92	33
	1.30	Kelvin Howell	1999-2001	57
10.	1.16	Manny Dies	1995-99	104

Season Blocks Per Game

1.	2.41	Jordan Henriquez-Roberts	2011-12	32
2.	2.19	Gerald Eaker	1995-96	27
3.	2.00	Curtis Kelly	2009-10	37
4.	1.94	Jordan Henriquez-Roberts	2012-13	33
5.	1.89	Manny Dies	1997-98	26
6.	1.85	Jason Bennett	2006-07	27
7.	1.66	Kelvin Howell	2000-01	29
8.	1.64	Tony Kitt	1999-2000	28
	1.64	Michael Beasley	2007-08	33
10.	1.63	Gerald Eaker	1996-97	27

Most Blocks/Game

- | | | |
|-----|---|--|
| 1. | 8 | Jason Bennett vs. Chicago State (1/22/2007) |
| 2. | 7 | Jordan Henriquez-Roberts vs. Iowa State (2/25/2012) |
| 3. | 6 | Tony Kitt vs. Kansas (3/6/1999) |
| | 6 | Dramane Diarra vs. Stephen F. Austin (11/26/2005) |
| | 6 | Jason Bennett at California (11/29/2006) |
| | 6 | Curtis Kelly vs. South Dakota (1/3/2010) |
| | 6 | Curtis Kelly at Texas A&M (1/22/2011) |
| | 6 | Jordan Henriquez-Roberts vs. Kansas (2/13/2012) |
| | 6 | Jordan Henriquez-Roberts vs. Southern Miss (3/15/2012) |
| | 6 | Jordan Henriquez-Roberts vs. Lamar (11/12/2012) |
| 10. | 5 | Les Craft vs. Northern Iowa (11/28/1981) |
| | 5 | Les Craft vs. Arkansas (3/14/1982) |
| | 5 | Les Craft vs. Colorado (2/19/1983) |
| | 5 | Ben Mitchell vs. Nebraska (3/1/1986) |
| | 5 | Norris Coleman vs. Missouri (2/1/1987) |
| | 5 | Darryl King vs. NW Missouri State (12/8/1990) |
| | 5 | Manny Dies vs. Colorado (1/25/1998) |
| | 5 | Shawn Rhodes vs. Iowa State (2/18/1998) |
| | 5 | Manny Dies vs. Oklahoma State (2/21/1998) |
| | 5 | Kelvin Howell vs. Texas (1/10/2001) |
| | 5 | Pervis Pasco vs. North Texas (12/15/2001) |
| | 5 | Pervis Pasco vs. Michigan (11/25/2002) |
| | 5 | Tyler Hughes vs. Arkansas-Pine Bluff (11/29/2004) |
| | 5 | Jason Bennett vs. Cleveland State (12/5/2006) |
| | 5 | Jordan Henriquez vs. Western Illinois (11/15/2009) |
| | 5 | Curtis Kelly vs. IUPUI (11/28/2009) |

Annual Blocks Leaders

Year	Player	Avg.	Total
1982-83	Les Craft	1.4	39
1983-84	Ben Mitchell	1.1	31
1984-85	Tyrone Jackson	0.6	16
1985-86	Norris Coleman	0.9	27
1986-87	Norris Coleman	1.4	27
1987-88	Charles Bledsoe	0.7	24
1988-89	Tony Massop	0.9	26
1989-90	Tony Massop	0.7	21
1990-91	Darryl King	1.4	37
1991-92	Wyllie Howard	0.7	21
1992-93	Deryl Cunningham	0.6	19
1993-94	Deryl Cunningham	0.6	20
1994-95	Tyrone Davis	0.7	18
1995-96	Gerald Eaker	2.2	59
1996-97	Gerald Eaker	1.6	44
1997-98	Manny Dies	1.9	49
1998-99	Manny Dies	1.3	40
1999-00	Tony Kitt	1.6	46
2000-01	Kelvin Howell	1.7	48
2001-02	Pervis Pasco	1.6	46
2002-03	Pervis Pasco	1.5	46
2003-04	Jeremiah Massey	0.6	18
2004-05	Tyler Hughes	0.8	22
2005-06	Dramane Diarra	1.6	45
2006-07	Jason Bennett	1.9	50
2007-08	Michael Beasley	1.6	54
2008-09	Jamar Samuels	0.9	32
2009-10	Curtis Kelly	2.0	74
2010-11	Jordan Henriquez-Roberts	1.3	43
2011-12	Jordan Henriquez-Roberts	2.4	77
2012-13	Jordan Henriquez-Roberts	1.9	64
2013-14	Shane Southwell	1.1	33
2014-15	Wesley Iwundu	0.7	20
2015-16	D.J. Johnson	0.9	29
2016-17	D.J. Johnson	1.5	52
2017-18	Makol Mawien	1.1	42
2018-19	Makol Mawien	0.7	23
2019-20	Makol Mawien	0.8	27
2020-21	Kaosi Ezeagu	0.7	13
2021-22	Davion Bradford	0.5	13
2022-23	Nae'Qwan Tomlin	1.0	35

Most Blocks/Game (cont.)

- | | |
|---|---|
| 5 | Curtis Kelly vs. Oklahoma State (1/23/2010) |
| 5 | Curtis Kelly at Nebraska (2/2/2010) |
| 5 | Curtis Kelly vs. Xavier (3/25/2010) |
| 5 | Jordan Henriquez-Roberts vs. Charleston Southern (11/11/2011) |
| 5 | Jordan Henriquez-Roberts at Virginia Tech (12/4/2011) |
| 5 | Jordan Henriquez-Roberts vs. Florida (12/22/2012) |
| 5 | Jordan Henriquez-Roberts vs. Baylor (2/16/2013) |
| 5 | Jordan Henriquez-Roberts vs. La Salle (3/22/2013) |
| 5 | Nae'Qwan Tomlin vs. Rhode Island (11/21/2022) |

Most Blocks/Conference Game

- | | | |
|----|---|---|
| 1. | 7 | Jordan Henriquez-Roberts vs. Iowa State (2/25/2012) |
| 2. | 6 | Curtis Kelly at Texas A&M (1/22/2011) |
| | 6 | Jordan Henriquez-Roberts vs. Kansas (2/13/2012) |
| 4. | 5 | Les Craft vs. Colorado (2/19/1983) |
| | 5 | Ben Mitchell vs. Nebraska (3/1/1986) |
| | 5 | Norris Coleman vs. Missouri (2/1/1987) |
| | 5 | Manny Dies vs. Colorado (1/25/1998) |
| | 5 | Shawn Rhodes vs. Iowa State (2/18/1998) |
| | 5 | Manny Dies vs. Oklahoma State (2/21/1998) |
| | 5 | Kelvin Howell vs. Texas (1/10/2001) |
| | 5 | Curtis Kelly vs. Oklahoma State (1/23/2010) |
| | 5 | Curtis Kelly at Nebraska (2/2/2010) |
| | 5 | Jordan Henriquez-Roberts vs. Baylor (2/16/2013) |

Blocks/Game Miscellaneous

- **Most Blocks in a Game by a Freshman**
8 Jason Bennett vs. Chicago State (1/22/2007)
- **Most Blocks in a Game by a Sophomore**
5 Tyler Hughes vs. Arkansas-Pine Bluff (11/29/2004)
- **Most Blocks in a Game by a Junior**
7 Jordan Henriquez-Roberts vs. Iowa State (2/25/2012)
- **Most Blocks in a Game by a Senior**
6 Dramane Diarra vs. Stephen F. Austin (11/26/2005)
6 Curtis Kelly at Texas A&M (1/22/2011)
6 Jordan Henriquez-Roberts vs. Lamar (11/12/2012)

Note: Blocks began being kept in 1982-83.
#Big 12 era

LOCATION KEY:
lv-Las Vegas, Nev. tuc-Tucson, Ariz.
pitt-Pittsburgh, Pa. vi.-St. Thomas, Virgin Islands



JORDAN HENRIQUEZ-ROBERTS

Individual Career and Single-Season Records

Career Games Played

1.	139	Barry Brown, Jr.	2015-19
2.	137	Xavier Sneed	2016-20
3.	135	Jacob Pullen	2007-11
	135	Rodney McGruder	2009-13
5.	134	Will Spradling	2010-14
6.	133	Jamar Samuels	2008-12
7.	132	Wesley Iwundu	2013-17
	132	Mike McGuirl	2017-22
9.	130	Martavious Irving	2009-13
10.	131	Thomas Gipson	2011-15

Consecutive Games Played

1.	139	Barry Brown, Jr.	2015-19
2.	127	Steve Henson	1987-90
3.	123	Ed Nealy	1978-82
4.	121	Rolando Blackman	1977-81
5.	117	Mike Evans	1974-78
6.	115	Jacob Pullen	2007-11
7.	111	Rodney McGruder	2009-13
8.	108	Lance Harris	2003-07
9.	104	Cartier Martin	2003-07
10.	103	Makol Mawien	2017-20

Season Games Played

1.	37	Denis Clemente	2009-10
	37	Curtis Kelly	2009-10
	37	Jacob Pullen	2009-10
	37	Dominique Sutton	2009-10
	37	Barry Brown, Jr.	2017-18
	37	Cartier Diarra	2017-18
	37	Makol Mawien	2017-18
	37	Xavier Sneed	2017-18
9.	36	Wally Judge	2009-10
	36	Jamar Samuels	2009-10
	36	Levi Stockard III	2017-18
	36	Amaad Wainright	2017-18
	36	Cam Carter	2022-23
	36	Keyontae Johnson	2022-23
	36	Markquis Nowell	2022-23
	36	Nae'Qwan Tomlin	2022-23

Career Games Started

1.	124	Wesley Iwundu	2013-17
2.	123	Dean Wade	2015-19
3.	118	Ed Nealy	1978-82
	118	Steve Henson	1987-90
5.	117	Barry Brown, Jr.	2015-19
6.	116	Mike Evans	1974-78
	116	Rolando Blackman	1977-81
	116	Jacob Pullen	2007-11
9.	107	Kamau Stokes	2015-19
10.	105	Will Spradling	2010-14

Consecutive Games Started

1.	118	Steve Henson	1987-90
2.	117	Barry Brown, Jr.	2015-19
3.	103	Makol Mawien	2017-20
4.	102	Rolando Blackman	1977-81
5.	101	Rodney McGruder	2009-13
6.	93	Mike Evans	1974-78
7.	87	Wesley Iwundu	2013-17
8.	82	Jacob Pullen	2007-11
9.	77	Bob Boozer	1956-59
10.	76	Dean Wade	2015-19

Season Games Started

1.	37	Denis Clemente	2009-10
	37	Curtis Kelly	2009-10
	37	Jacob Pullen	2009-10
	37	Barry Brown, Jr.	2017-18
	37	Makol Mawien	2017-18
	37	Xavier Sneed	2017-18
7.	36	Dominique Sutton	2009-10
	36	Cam Carter	2022-23
	36	Keyontae Johnson	2022-23
	36	Markquis Nowell	2022-23
	36	Nae'Qwan Tomlin	2022-23
12.	35	David Hoskins	2006-07
	35	Rodney McGruder	2012-13
	35	Barry Brown	2016-17
	35	Wesley Iwundu	2016-17
	35	Kamau Stokes	2016-17
	35	Dean Wade	2016-17

Career Minutes Played

1.	4,474	Steve Henson (1987-90)	127 gms
2.	4,472	Barry Brown, Jr. (2015-19)	139 gms
3.	3,978	Jacob Pullen (2007-11)	135 gms
4.	3,855	Xavier Sneed (2016-20)	137 gms
5.	3,728	Wesley Iwundu (2013-17)	132 gms
6.	3,708	Rodney McGruder (2009-13)	135 gms
7.	3,698	Will Spradling (2010-14)	134 gms
8.	3,695	Dean Wade (2015-19)	126 gms
9.	3,603	Kamau Stokes (2015-19)	119 gms
10.	3,547	Askia Jones (1989-94)	124 gms

Season Minutes Played

1.	1,328	Markquis Nowell (2022-23)	36 gms
2.	1,285	Barry Brown, Jr. (2017-18)	37 gms
3.	1,284	Denis Clemente (2009-10)	37 gms
4.	1,243	Steve Henson (1987-88)	34 gms
5.	1,228	Keyontae Johnson (2022-23)	36 gms
6.	1,200	Mitch Richmond (1987-88)	34 gms
7.	1,189	Barry Brown, Jr. (2018-19)	34 gms
8.	1,173	Anthony Beane (1993-94)	34 gms
9.	1,171	Rodney McGruder (2012-13)	35 gms
10.	1,168	Jacob Pullen (2009-10)	37 gms

Career Minutes Played Per Game

1.	35.2	Steve Henson (1987-90)	127 gms
2.	35.0	Larry Reid (2000-02)	57 gms
3.	34.4	Anthony Beane (1992-94)	64 gms
4.	34.2	Norris Coleman (1985-87)	47 gms
5.	34.1	Markquis Nowell (2021-23)	63 gms
6.	33.9	Elliot Hatcher (1994-96)	54 gms
7.	33.8	Mitch Richmond (1986-88)	64 gms
8.	32.4	Denis Clemente (2008-10)	69 gms
9.	32.2	Barry Brown, Jr. (2015-19)	139 gms
10.	31.2	Jean Derouillere (1989-91)	53 gms

Season Minutes Played Per Game

1.	37.4	Steve Henson (1988-89)	30 gms
2.	36.9	Markquis Nowell (2022-23)	36 gms
3.	36.2	Steve Henson (1989-90)	32 gms
4.	36.0	Jim Roder (1983-84)	29 gms
5.	35.4	Norris Coleman (1985-86)	28 gms
6.	35.3	Mitch Richmond (1987-88)	34 gms
7.	35.2	Larry Reid (2001-02)	28 gms
8.	35.0	Barry Brown, Jr. (2018-19)	34 gms
9.	34.9	Elliot Hatcher (1995-96)	27 gms
	34.9	Fred Peete (2004-05)	29 gms

Most Minutes/Game

1.	50	Glenn Marshall vs. Nebraska (2/27/1979)
	50	Rolando Blackman vs. Nebraska (1/26/1980)
	50	Ed Nealy vs. Nebraska (1/26/1980)
4.	49	Rolando Blackman vs. Nebraska (2/27/1979)
5.	48	Jari Willis vs. Nebraska (1/26/1980)
	48	Denis Clemente vs. Xavier (3/25/2010)
7.	47	Tyrone Adams vs. Nebraska (2/27/1979)
	47	Jarrett Hart at Oregon State (12/6/2003)
9.	45	Rolando Blackman vs. Texas-El Paso (12/17/1977)
	45	Mike Evans vs. Texas-El Paso (12/17/1977)
	45	Tim Jankovich vs. Nebraska (1/26/1980)
	45	Rolando Blackman vs. Louisville (3/8/1980)
	45	Glenn Marshall vs. Louisville (3/8/1980)
	45	Ed Nealy vs. Louisville (3/8/1980)
	45	Rolando Blackman at Colorado (1/17/1983)
	45	Ed Nealy at Colorado (1/17/1983)
	45	Jim Roder at Indiana (12/21/1983)
	45	Eric Watson at Indiana (12/21/1983)
	45	Steve Henson vs. Kansas (2/4/1987)
	45	Steve Henson at Wichita State (2/19/1989)
	45	Fred Peete at Nebraska (1/8/2005)
	45	Will Spradling at Baylor (2/15/2014)
	45	Nino Williams at Baylor (2/15/2014)
	45	Wesley Iwundu at Baylor (1/20/2016)
	45	Keyontae Johnson vs. Michigan State (3/23/2023)

Team Records

Most Personal Fouls/Game

1.	40	Colorado	N (kc)	12/29/1965
2.	35	Nebraska	A	2/7/1953
3.	34	Kansas	H	1/17/1953
	34	Nebraska	A	1/11/1954
5.	33	Iowa State	A	1/30/1965
	33	Iowa State	H	1/14/1967
#3	33	Texas	A	2/11/2012
8.	32	Missouri	A	1/24/1953
	32	Missouri	H	1/23/1954
	32	Missouri	A	1/9/2010
	32	Colorado	A	1/16/2010
	32	Arizona State	N (lv)	11/23/2017

Fewest Personal Fouls/Game

1.	#6	Bethune-Cookman	H	12/22/2003
2.	7	Oklahoma State	N (kc)	12/27/1976
	7	Arkansas-Pine Bluff	H	12/23/1996
4.	8	Nebraska	H	2/17/1964
	8	Oklahoma	N (kc)	12/30/1970
	8	Iowa State	A	2/19/1972
	8	Kansas	H	2/1/1975
	8	Wisconsin-Parkside	H	12/12/1981
	8	Missouri	H	3/1/1983
	8	LaSalle	N (nd)	3/17/1988
	8	Arkansas-Pine Bluff	H	12/4/2002
	8	Texas	H	1/2/2019

Individual Records

Career Personal Fouls

1.	414	Jamar Samuels (2008-12)	133 gms
2.	329	Ben Mitchell (1982-86)	107 gms
3.	328	Xavier Sneed (2016-20)	137 gms
4.	322	Thomas Gipson (2011-15)	131 gms
5.	319	Will Spradling (2010-14)	134 gms
6.	311	Steve Henson (1987-90)	127 gms
7.	308	D.J. Johnson (2012-17)	129 gms
8.	297	Makol Mawien (2017-20)	103 gms
9.	296	Ed Nealy (1978-82)	123 gms
10.	289	Tyrone Adams (1978-82)	110 gms

Season Personal Fouls

1.	114	Makol Mawien (2017-18)	37 gms
2.	113	Jamar Samuels (2009-10)	37 gms
3.	112	Dominique Sutton (2009-10)	37 gms
4.	111	Jamar Samuels (2010-11)	33 gms
	111	D.J. Johnson (2016-17)	35 gms
6.	106	Bob Boozer (1957-58)	27 gms
	106	Jerry Venable (1969-70)	28 gms
	106	Demond Davis (1993-94)	34 gms
	106	Nae'Qwan Tomlin (2022-23)	36 gms
10.	104	Roger Suttner (1963-64)	29 gms
	104	Charles Bledsoe (1987-88)	34 gms

Career Disqualifications

20	Steve Mitchell (1970-73)	107 gms
----	--------------------------	---------

Season Disqualifications

1.	11	Bob Boozer (1957-58)	27 gms
2.	9	David Hall (1970-71)	26 gms
	9	Steve Mitchell (1972-73)	28 gms
4.	8	Steve Mitchell (1970-71)	28 gms
	8	Ben Mitchell (1983-84)	29 gms
6.	7	Jerry Venable (1969-70)	28 gms
	7	Blake Young (2007-08)	33 gms
8.	6	Bob Zender (1969-70)	28 gms
	6	Les Craft (1982-83)	28 gms
	6	Keith Amerson (1990-91)	28 gms
	6	Richie Terry (2000-01)	29 gms
	6	Pervis Pasco (2002-03)	30 gms
	6	Luis Colon (2008-09)	34 gms
	6	D.J. Johnson (2015-16)	33 gms
	6	D.J. Johnson (2016-17)	35 gms
	6	Makol Mawien (2019-20)	32 gms

#Big 12 era

LOCATION KEY:
kc-Kansas City, Mo.
lv-Las Vegas, Nev.
nd-Notre Dame, Ind.

Single Game

Most Points/Game

- 44 Michael Beasley at Baylor (2/23/2008)
- 40 Michael Beasley vs. Winston-Salem (12/22/2007)
- 40 Michael Beasley vs. Missouri (2/16/2008)
- 39 Michael Beasley vs. Kansas (3/1/2008)
- 35 Michael Beasley vs. Nebraska (2/6/2008)
- 34 Curtis Redding vs. Kansas (2/12/1977)
- 34 Marcus Foster vs. Texas (2/8/2014)
- 33 Michael Beasley vs. Iowa State (1/26/2008)
- 33 Michael Beasley vs. Colorado (3/4/2008)
- 32 Michael Beasley vs. Sacramento State (11/9/2007)
- 32 Michael Beasley at Oklahoma (1/12/2008)

Most Rebounds/Game

- 24 Michael Beasley vs. Sacramento State (11/9/2007)
- 22 Michael Beasley vs. Western Illinois (11/17/2007)
- 17 Michael Beasley vs. Missouri (2/16/2008)
- 16 Ed Nealy at SMU (12/2/1978)
- 15 Michael Beasley vs. Winston-Salem State (12/22/2007)
- 15 Michael Beasley vs. Iowa State (1/26/2008)
- 15 Michael Beasley at Texas Tech (2/13/2008)
- 15 Michael Beasley vs. Texas (2/25/2008)
- 14 Curtis Redding vs. Marquette (3/17/1977)
- 14 Michael Beasley vs. Pittsburg State (11/11/2007)
- 14 Michael Beasley vs. Colorado (3/4/2008)
- 12 Curtis Redding vs. Oklahoma (2/23/1977)
- 13 Ed Nealy vs. Iowa State (12/29/1978)
- 13 Ed Nealy at Oklahoma (2/24/1979)
- 13 Michael Beasley vs. UCF (11/23/2007)
- 13 Michael Beasley vs. Notre Dame (12/4/2007)
- 13 Michael Beasley at Colorado (1/23/2008)
- 13 Michael Beasley vs. Nebraska (2/6/2008)
- 13 Michael Beasley vs. Oklahoma State (2/9/2008)
- 13 Michael Beasley at Baylor (2/23/2008)
- 13 Michael Beasley vs. Wisconsin (3/22/2008)
- 13 Thomas Gipson vs. George Washington (12/1/2011)
- 13 Dean Wade vs. Missouri (11/23/2015)

Most Assists/Game

- 12 Steve Henson at Colorado (1/21/1987)
- 10 Marcus Foster at Baylor (2/15/2014)
- 9 Steve Henson vs. Oklahoma (1/24/1987)
- 9 Clent Stewart vs. Nebraska (3/5/2005)
- 9 Nijel Pack vs. Oklahoma (2/23/2021)
- 8 Jacob Pullen vs. Nebraska (2/6/2008)
- 8 Angel Rodriguez vs. Iowa State (2/25/2012)
- 7 Freddy Marshall vs. Northern Iowa (1/15/1983)
- 7 Steve Henson at Iowa State (2/7/1987)
- 7 Steve Henson vs. Missouri (2/24/1987)
- 7 Clent Stewart vs. Iowa State (1/26/2005)
- 7 Jacob Pullen at Nebraska (2/20/2008)
- 7 Angel Rodriguez vs. Alabama (12/17/2011)
- 7 Nijel Pack vs. UNLV (12/5/2020)

Single Season

Points

- 866 Michael Beasley _____ 2007-08
- 516 Curtis Redding _____ 1976-77
- 513 Marcus Foster _____ 2013-14
- 498 Bill Walker _____ 2007-08
- 492 Mike Evans _____ 1974-75
- 328 Dean Wade _____ 2015-16
- 319 Jacob Pullen _____ 2007-08
- 315 Rolando Blackman _____ 1977-78
- 305 Nijel Pack _____ 2020-21
- 286 Ed Nealy _____ 1978-79

Rebounds

- 408 Michael Beasley _____ 2007-08
- 230 Ed Nealy _____ 1978-79
- 212 Curtis Redding _____ 1976-77
- 196 Bill Walker _____ 2007-08
- 187 Rolando Blackman _____ 1977-78
- 176 Dean Harris _____ 1973-74
- 168 Dean Wade _____ 2015-16
- 161 Jamar Samuels _____ 2008-09
- 155 Thomas Gipson _____ 2011-12

Assists

- 116 Clent Stewart _____ 2004-05
- 114 Steve Henson _____ 1986-87
- 106 Jacob Pullen _____ 2007-08
- 101 Angel Rodriguez _____ 2011-12
- 91 Nijel Pack _____ 2020-21
- 88 Benny Green _____ 1985-86
- 88 Glenn Marshall _____ 1978-79
- 84 Marcus Foster _____ 2013-14
- 73 Nick Williams _____ 2001-02
- 73 Cartier Diarra _____ 2017-18

Steals

- 50 Steve Henson _____ 1986-87
- 42 Michael Beasley _____ 2007-08
- 41 Angel Rodriguez _____ 2011-12
- 40 Jacob Pullen _____ 2007-08
- 40 Barry Brown, Jr. _____ 2015-16
- 40 DaJuan Gordon _____ 2019-20
- 33 Freddy Marshall _____ 1982-83
- 33 Xavier Sneed _____ 2016-17
- 32 Benny Green _____ 1985-86
- 28 Will Spradling _____ 2010-11
- 28 Cartier Diarra _____ 2017-18
- 28 Nijel Pack _____ 2020-21

Blocked Shots

- 54 Michael Beasley _____ 2007-08
- 50 Jason Bennett _____ 2006-07
- 32 Jamar Samuels _____ 2008-09
- 27 Norris Coleman _____ 1985-86

- 26 Jordan Henriquez _____ 2009-10
- 24 Shawn Rhodes _____ 1995-96
- 20 Tyrone Jackson _____ 1982-83
- 18 Wally Judge _____ 2009-10
- 17 Ben Mitchell _____ 1982-83
- 17 Bill Walker _____ 2007-08
- 17 Dean Wade _____ 2015-16
- 17 Isaiah Maurice _____ 2016-17

Field Goal Percentage

- 62.1 Davion Bradford _____ 2020-21
- 58.6 Isaiah Maurice _____ 2016-17
- 53.2 Michael Beasley _____ 2007-08
- 52.0 Levi Stockard III _____ 2017-18
- 51.4 Jamar Samuels _____ 2008-09
- 50.0 Tre Harris _____ 2014-15
- 49.1 Thomas Gipson _____ 2011-12
- 48.0 Tyrone Adams _____ 1978-79
- 47.8 Mike Evans _____ 1974-75
- 47.2 Rolando Blackman _____ 1977-78

3-Point Field Goals Made

- 79 Marcus Foster _____ 2013-14
- 60 Nijel Pack _____ 2020-21
- 45 Barry Brown, Jr. _____ 2015-16
- 42 Brian Henson _____ 1991-92
- 40 Jacob Pullen _____ 2007-08
- 40 Will Spradling _____ 2010-11
- 38 Xavier Sneed _____ 2016-17
- 36 Michael Beasley _____ 2007-08
- 35 Bill Walker _____ 2007-08
- 35 Kamau Stokes _____ 2015-16

3-Point Field Goal Percentage

- 45.5 Tre Harris _____ 2014-15
- 40.6 Steve Henson _____ 1986-87
- 40.5 Cartier Diarra _____ 2017-18
- 40.5 Nijel Pack _____ 2020-21
- 39.5 Marcus Foster _____ 2013-14
- 38.2 Brian Henson _____ 1991-92
- 37.9 Michael Beasley _____ 2007-08
- 37.7 Nick Williams _____ 2001-02
- 37.0 Will Spradling _____ 2010-11
- 36.8 Dez Willingham _____ 2003-04

Free Throw Percentage

- 83.2 Curtis Redding _____ 1976-77
- 82.6 Steve Henson _____ 1986-87
- 81.5 Mike Evans _____ 1974-75
- 79.4 Nijel Pack _____ 2020-21
- 78.9 Ed Nealy _____ 1978-79
- 77.4 Michael Beasley _____ 2007-08
- 74.7 Nick Williams _____ 2001-02
- 73.7 Bill Walker _____ 2007-08
- 73.4 Marcus Foster _____ 2013-14
- 72.6 Xavier Sneed _____ 2016-17

Games Played

- 37 Cartier Diarra _____ 2017-18
- 36 Wally Judge _____ 2009-10
- 36 Levi Stockard III _____ 2017-18
- 35 Xavier Sneed _____ 2016-17
- 34 Jamar Samuels _____ 2008-09
- 34 Will Spradling _____ 2010-11
- 33 10 times (last time)
Barry Brown, Jr. _____ 2015-16
Dean Wade _____ 2015-16

Games Started

- 33 Michael Beasley _____ 2007-08
- 33 Marcus Foster _____ 2013-14
- 32 Wesley Iwundu _____ 2013-14
- 31 Dean Wade _____ 2015-16
- 29 Clent Stewart _____ 2004-05
- 28 Bill Walker _____ 2007-08
- 26 Ayome May _____ 1995-96
- 25 Glenn Marshall _____ 1978-79
- 25 Nick Williams _____ 2001-02
- 25 Davion Bradford _____ 2020-21
- 24 Rolando Blackman _____ 1977-78
- 24 Ed Nealy _____ 1978-79
- 24 Nijel Pack _____ 2020-21

True Freshmen Starters in Season Opener (16)

Date	Player	Opponent	Min.	Pts	FG-A	3FG-A	FT-A	Reb.	Asts	Stls	Blks
Dec. 1, 1973	Dean Harris	Utah	—	7	3-9	—	1-2	4	—	—	—
Nov. 30, 1974	Mike Evans	Montana State	—	30	14-18	—	2-2	4	—	—	—
Nov. 27, 1976	Curtis Redding	Vanderbilt	—	14	4-18	—	6-6	6	3	1	0
Nov. 25, 1978	Ed Nealy	Northern Iowa	26	6	3-9	—	0-1	7	3	3	0
Nov. 27, 1982	Fred Marshall	Southern Colorado	27	6	3-7	—	0-0	0	1	1	0
Nov. 21, 2003	Dez Willingham	Birmingham-Southern	27	13	3-5	3-5	0-0	0	1	1	0
Nov. 19, 2004	Clent Stewart	North Dakota State	34	8	3-8	2-4	0-0	2	5	0	0
Nov. 11, 2006	Luis Colon	William & Mary	20	4	1-2	0-0	2-2	7	1	0	0
Nov. 9, 2007	Ron Anderson	Sacramento State	12	4	2-5	0-0	0-0	6	0	1	0
Nov. 9, 2007	Michael Beasley	Sacramento State	31	32	12-20	1-2	7-11	24	4	2	4
Nov. 9, 2007	Jacob Pullen	Sacramento State	27	18	7-11	2-4	2-2	1	5	2	0
Nov. 8, 2013	Marcus Foster	Northern Colorado	30	8	3-12	0-6	2-4	4	2	0	0
Nov. 13, 2015	Kamau Stokes	UMES	16	3	1-4	1-3	0-0	2	3	2	0
Nov. 13, 2015	Dean Wade	UMES	21	8	1-4	0-1	6-10	2	0	1	0
Nov. 5, 2019	Montavious Murphy	North Dakota State	33	2	1-2	0-1	0-1	6	0	0	0
Nov. 25, 2020	Nijel Pack	Drake	32	9	3-6	3-5	0-0	1	5	1	0

Other Notable Freshman Debuts

Date	Player	Opponent	Min.	Pts	FG-A	3FG-A	FT-A	Reb.	Asts	Stls	Blks
Nov. 26, 1977	Rolando Blackman	Northern Illinois	31	15	7-10	—	1-1	8	1	0	0
Nov. 25, 1978	Ed Nealy	Northern Iowa	26	6	3-9	—	0-1	7	3	3	0
Nov. 29, 1986	Steve Henson	South Dakota	31	8	0-3	0-0	8-8	2	0	0	0
Nov. 13, 2015	Barry Brown, Jr.	UMES	23	17	7-15	3-7	0-0	4	2	2	0
Nov. 11, 2016	Xavier Sneed	Western Illinois	21	17	6-9	4-5	1-1	4	1	0	0

Freshman Records

Points

- 866 Michael Beasley _____ 2007-08
- 516 Curtis Redding _____ 1976-77
- 513 Marcus Foster _____ 2013-14
- 498 Bill Walker _____ 2007-08
- 492 Mike Evans _____ 1974-75
- 328 Dean Wade _____ 2015-16
- 319 Jacob Pullen _____ 2007-08
- 315 Rolando Blackman _____ 1977-78
- 305 Nijel Pack _____ 2020-21
- 286 Ed Nealy _____ 1978-79

Rebounds

- 408 Michael Beasley _____ 2007-08
- 230 Ed Nealy _____ 1978-79
- 212 Curtis Redding _____ 1976-77
- 196 Bill Walker _____ 2007-08
- 187 Rolando Blackman _____ 1977-78
- 176 Dean Harris _____ 1973-74
- 168 Dean Wade _____ 2015-16
- 161 Jamar Samuels _____ 2008-09
- 155 Thomas Gipson _____ 2011-12

Assists

- 116 Clent Stewart _____ 2004-05
- 114 Steve Henson _____ 1986-87
- 106 Jacob Pullen _____ 2007-08
- 101 Angel Rodriguez _____ 2011-12
- 91 Nijel Pack _____ 2020-21
- 88 Benny Green _____ 1985-86
- 88 Glenn Marshall _____ 1978-79
- 84 Marcus Foster _____ 2013-14
- 73 Nick Williams _____ 2001-02
- 73 Cartier Diarra _____ 2017-18

Steals

- 50 Steve Henson _____ 1986-87
- 42 Michael Beasley _____ 2007-08
- 41 Angel Rodriguez _____ 2011-12
- 40 Jacob Pullen _____ 2007-08
- 40 Barry Brown, Jr. _____ 2015-16
- 40 Daljuan Gordon _____ 2019-20
- 33 Freddy Marshall _____ 1982-83
- 33 Xavier Sneed _____ 2016-17
- 32 Benny Green _____ 1985-86
- 28 Will Spradling _____ 2010-11
- 28 Cartier Diarra _____ 2017-18
- 28 Nijel Pack _____ 2020-21

Blocked Shots

- 54 Michael Beasley _____ 2007-08
- 50 Jason Bennett _____ 2006-07
- 32 Jamar Samuels _____ 2008-09
- 27 Norris Coleman _____ 1985-86
- 26 Jordan Henriquez _____ 2009-10
- 24 Shawn Rhodes _____ 1995-96
- 20 Tyrone Jackson _____ 1982-83
- 18 Wally Judge _____ 2009-10
- 17 Ben Mitchell _____ 1982-83
- 17 Bill Walker _____ 2007-08
- 17 Dean Wade _____ 2015-16
- 17 Isaiah Maurice _____ 2016-17

Field Goals Made

- 307 Michael Beasley _____ 2007-08
- 213 Mike Evans _____ 1974-75
- 196 Curtis Redding _____ 1976-77
- 181 Bill Walker _____ 2007-08
- 177 Marcus Foster _____ 2013-14
- 127 Rolando Blackman _____ 1977-78
- 115 Ed Nealy _____ 1978-79
- 111 Dean Wade _____ 2015-16
- 109 Nijel Pack _____ 2020-21
- 108 Jacob Pullen _____ 2007-08

Field Goals Attempted

- 577 Michael Beasley _____ 2007-08
- 461 Curtis Redding _____ 1976-77
- 446 Mike Evans _____ 1974-75
- 418 Marcus Foster _____ 2013-14
- 389 Bill Walker _____ 2007-08
- 287 Barry Brown, Jr. _____ 2015-16
- 269 Rolando Blackman _____ 1977-78
- 269 Jacob Pullen _____ 2007-08
- 266 Ed Nealy _____ 1978-79
- 261 Nijel Pack _____ 2020-21

Field Goal Percentage

- 62.1 Davion Bradford _____ 2020-21
- 58.6 Isaiah Maurice _____ 2016-17
- 53.2 Michael Beasley _____ 2007-08
- 52.0 Levi Stockard III _____ 2017-18
- 51.4 Jamar Samuels _____ 2008-09
- 50.0 Tre Harris _____ 2014-15
- 49.1 Thomas Gipson _____ 2011-12
- 48.0 Tyrone Adams _____ 1978-79
- 47.8 Mike Evans _____ 1974-75
- 47.2 Rolando Blackman _____ 1977-78

3-Point Field Goals Made

- 79 Marcus Foster _____ 2013-14
- 60 Nijel Pack _____ 2020-21
- 45 Barry Brown, Jr. _____ 2015-16
- 42 Brian Henson _____ 1991-92
- 40 Jacob Pullen _____ 2007-08
- 40 Will Spradling _____ 2010-11
- 38 Xavier Sneed _____ 2016-17
- 36 Michael Beasley _____ 2007-08
- 35 Bill Walker _____ 2007-08
- 35 Kamau Stokes _____ 2015-16

3-Point Field Goal Percentage

- 45.5 Tre Harris _____ 2014-15
- 40.6 Steve Henson _____ 1986-87
- 40.5 Cartier Diarra _____ 2017-18
- 40.5 Nijel Pack _____ 2020-21
- 39.5 Marcus Foster _____ 2013-14
- 38.2 Brian Henson _____ 1991-92
- 37.9 Michael Beasley _____ 2007-08
- 37.7 Nick Williams _____ 2001-02
- 37.0 Will Spradling _____ 2010-11
- 36.8 Dez Willingham _____ 2003-04

Free Throws Made

- 216 Michael Beasley _____ 2007-08
- 124 Curtis Redding _____ 1976-77
- 101 Bill Walker _____ 2007-08
- 97 Jamar Samuels _____ 2008-09
- 80 Marcus Foster _____ 2013-14
- 80 Dean Wade _____ 2015-16
- 73 Angel Rodriguez _____ 2011-12
- 71 Wesley Iwundu _____ 2013-14
- 69 Marques Hayden _____ 2002-03
- 66 Mike Evans _____ 1974-75

Free Throw Percentage

- 83.2 Curtis Redding _____ 1976-77
- 82.6 Steve Henson _____ 1986-87
- 81.5 Mike Evans _____ 1974-75
- 79.4 Nijel Pack _____ 2020-21
- 78.9 Ed Nealy _____ 1978-79
- 77.4 Michael Beasley _____ 2007-08
- 74.7 Nick Williams _____ 2001-02
- 73.7 Bill Walker _____ 2007-08
- 73.4 Marcus Foster _____ 2013-14
- 72.6 Xavier Sneed _____ 2016-17

Games Played

- 37 Cartier Diarra _____ 2017-18
- 36 Wally Judge _____ 2009-10
- 36 Levi Stockard III _____ 2017-18
- 35 Xavier Sneed _____ 2016-17
- 34 Jamar Samuels _____ 2008-09
- 34 Will Spradling _____ 2010-11
- 33 Michael Beasley _____ 2007-08
- 33 Martavious Irving _____ 2009-10
- 33 Rodney McGruder _____ 2009-10
- 33 Jacob Pullen _____ 2007-08
- 33 Travis Reynolds _____ 1998-99
- 33 Thomas Gipson _____ 2011-12
- 33 Marcus Foster _____ 2013-14
- 33 Wesley Iwundu _____ 2013-14
- 33 Barry Brown _____ 2015-16
- 33 Dean Wade _____ 2015-16

Games Started

- 33 Michael Beasley _____ 2007-08
- 33 Marcus Foster _____ 2013-14
- 32 Wesley Iwundu _____ 2013-14
- 31 Dean Wade _____ 2015-16
- 29 Clent Stewart _____ 2004-05
- 28 Bill Walker _____ 2007-08
- 26 Ayome May _____ 1995-96
- 25 Glenn Marshall _____ 1978-79
- 25 Nick Williams _____ 2001-02
- 25 Davion Bradford _____ 2020-21
- 24 Rolando Blackman _____ 1977-78
- 24 Ed Nealy _____ 1978-79
- 24 Nijel Pack _____ 2020-21

Minutes Played

- 1,041 Michael Beasley _____ 2007-08
- 969 Marcus Foster _____ 2013-14
- 950 Steve Henson _____ 1986-87
- 922 Clent Stewart _____ 2004-05
- 879 Cartier Diarra _____ 2017-18
- 871 Dean Wade _____ 2015-16
- 852 Barry Brown, Jr. _____ 2015-16
- 846 Bill Walker _____ 2007-08
- 818 Nick Williams _____ 2001-02
- 806 Nijel Pack _____ 2020-21

Sophomore Records

Points

- 609 Norris Coleman _____ 1985-86
- 514 Curtis Redding _____ 1977-78
- 505 Nijel Pack _____ 2021-22
- 502 Mike Evans _____ 1975-76
- 483 Rolando Blackman _____ 1978-79
- 472 Jacob Pullen _____ 2008-09
- 464 Askia Jones _____ 1991-92
- 450 Bob Boozer _____ 1956-57
- 434 Jack Parr _____ 1955-56
- 412 Xavier Sneed _____ 2017-18

Rebounds

- 340 Jack Parr _____ 1955-56
- 288 Jesse Prisock _____ 1951-52
- 276 David Hall _____ 1969-70
- 270 Ed Nealy _____ 1979-80
- 237 Bob Boozer _____ 1956-57
- 225 Norris Coleman _____ 1985-86
- 222 Roy Smith _____ 1964-65
- 211 Ernie Kusnyer _____ 1970-71
- 211 Steve Mitchell _____ 1971-72
- 206 Dick Knostman _____ 1950-51

Assists

- 186 Steve Henson _____ 1987-88
- 173 Angel Rodriguez _____ 2012-13
- 163 Jim Roder _____ 1982-83
- 145 Kamau Stokes _____ 2016-17
- 109 Fred Peete _____ 2004-05
- 109 Jacob Pullen _____ 2008-09
- 102 Jevon Thomas _____ 2014-15
- 91 Will Spradling _____ 2011-12
- 85 Clent Stewart _____ 2005-06
- 82 Ron Meyer _____ 1985-86

Steals

- 82 Barry Brown, Jr. _____ 2016-17
- 62 Fred Peete _____ 2004-05
- 59 Xavier Sneed _____ 2017-18
- 54 Jacob Pullen _____ 2008-09
- 50 Angel Rodriguez _____ 2012-13
- 39 Nijel Pack _____ 2021-22
- 38 Kamau Stokes _____ 2016-17
- 37 Dominique Sutton _____ 2008-09
- 35 Jim Roder _____ 1982-83
- 35 Steve Henson _____ 1987-88
- 35 Jevon Thomas _____ 2014-15

Blocked Shots

- 43 Jordan Henriquez _____ 2010-11
- 42 Makol Mawien _____ 2017-18
- 31 Ben Mitchell _____ 1983-84
- 30 Shawn Rhodes _____ 1996-97
- 24 Jamar Samuels _____ 2009-10
- 23 Dean Wade _____ 2016-17
- 22 Tyler Hughes _____ 2004-05
- 20 Wesley Iwundu _____ 2014-15
- 18 Manny Dies _____ 1996-97
- 18 D.J. Johnson _____ 2013-14

Field Goals Made

- 254 Norris Coleman _____ 1985-86
- 216 Mike Evans _____ 1975-76
- 202 Curtis Redding _____ 1977-78
- 200 Rolando Blackman _____ 1978-79
- 175 Nijel Pack _____ 2021-22
- 157 Askia Jones _____ 1991-92
- 153 Jack Parr _____ 1955-56
- 153 Jacob Pullen _____ 2008-09
- 146 Barry Brown, Jr. _____ 2016-17
- 141 Xavier Sneed _____ 2017-18

Field Goals Attempted

- 490 Norris Coleman _____ 1985-86
- 437 Curtis Redding _____ 1977-78
- 425 Mike Evans _____ 1975-76
- 403 Jacob Pullen _____ 2008-09
- 392 Rolando Blackman _____ 1978-79
- 385 Nijel Pack _____ 2021-22
- 373 Jack Parr _____ 1955-56
- 354 Barry Brown _____ 2016-17
- 353 Askia Jones _____ 1991-92
- 338 Xavier Sneed _____ 2017-18

Field Goal Percentage

- 59.8 Makol Mawien _____ 2017-18
- 56.1 Kaosi Ezeagu _____ 2020-21
- 53.9 Jamar Samuels _____ 2009-10
- 53.4 Marques Hayden _____ 2003-04
- 52.2 Ben Mitchell _____ 1983-84
- 52.1 Tyrone Adams _____ 1979-80
- 52.0 Earl Seyfert _____ 1965-66
- 51.8 Jim Roder _____ 1982-83
- 51.8 Norris Coleman _____ 1985-86
- 51.7 Thomas Gipson _____ 2012-13

3-Point Field Goals Made

- 95 Nijel Pack _____ 2021-22
- 78 Askia Jones _____ 1991-92
- 75 Jacob Pullen _____ 2008-09
- 69 Rodney McGruder _____ 2010-11
- 65 Xavier Sneed _____ 2017-18
- 64 Kamau Stokes _____ 2016-17
- 59 Marcus Foster _____ 2014-15
- 58 Lance Harris _____ 2004-05
- 55 Angel Rodriguez _____ 2012-13
- 54 Fred Brown _____ 2008-09

3-Point Field Goal Percentage

- 50.6 Steve Henson _____ 1987-88
- 43.6 Nijel Pack _____ 2021-22
- 42.3 Cartier Martin _____ 2004-05
- 41.5 Fred Brown _____ 2008-09
- 41.4 Lance Harris _____ 2004-05
- 40.8 Rodney McGruder _____ 2010-11
- 40.2 Dean Wade _____ 2016-17
- 40.0 Askia Jones _____ 1991-92
- 36.8 Duane Davis _____ 1997-98
- 36.7 Josh Reid _____ 1997-98

Free Throws Made

- 178 Bob Boozer _____ 1956-57
- 128 Jack Parr _____ 1955-56
- 119 David Hoskins _____ 2005-06
- 116 Jamar Samuels _____ 2009-10
- 111 Steve Henson _____ 1987-88
- 111 Lon Kruger _____ 1971-72
- 110 Curtis Redding _____ 1977-78
- 107 Kamau Stokes _____ 2016-17
- 101 Norris Coleman _____ 1985-86
- 93 Steve Mitchell _____ 1971-72

Free Throw Percentage

- 92.5 Steve Henson _____ 1987-88
- 87.5 Ismael Massoud _____ 2021-22
- 85.4 Mike Evans _____ 1975-76
- 84.5 Nijel Pack _____ 2021-22
- 83.0 Tyrone Adams _____ 1979-80
- 82.6 Angel Rodriguez _____ 2012-13
- 82.0 Will Spradling _____ 2011-12
- 80.0 Askia Jones _____ 1991-92
- 78.7 Tim Jankovich _____ 1979-80
- 78.2 Kent Poore _____ 1953-54

Games Played

- 37 Makol Mawien _____ 2017-18
- 37 Xavier Sneed _____ 2017-18
- 36 Jamar Samuels _____ 2009-10
- 36 Cam Carter _____ 2022-23
- 35 Thomas Gipson _____ 2012-13
- 35 Barry Brown, Jr. _____ 2016-17
- 35 Kamau Stokes _____ 2016-17
- 35 Dean Wade _____ 2016-17
- 34 Ron Anderson _____ 2008-09
- 34 Fred Brown _____ 2008-09
- 34 Jordan Henriquez _____ 2010-11
- 34 Steve Henson _____ 1987-88
- 34 Rodney McGruder _____ 2010-11
- 34 Jacob Pullen _____ 2008-09
- 34 Dominique Sutton _____ 2008-09
- 34 Nino Williams _____ 2012-13
- 34 Mike McGuire _____ 2018-19

Games Started

- 37 Makol Mawien _____ 2017-18
- 37 Xavier Sneed _____ 2017-18
- 36 Cam Carter _____ 2022-23
- 35 Barry Brown, Jr. _____ 2016-17
- 35 Kamau Stokes _____ 2016-17
- 35 Dean Wade _____ 2016-17
- 34 Steve Henson _____ 1987-88
- 34 Rodney McGruder _____ 2010-11
- 34 Jacob Pullen _____ 2008-09
- 33 Will Spradling _____ 2011-12
- 33 Angel Rodriguez _____ 2012-13

Minutes Played

- 1,243 Steve Henson _____ 1987-88
- 1,165 Kamau Stokes _____ 2016-17
- 1,160 Xavier Sneed _____ 2017-18
- 1,146 Barry Brown, Jr. _____ 2016-17
- 1,044 Jim Roder _____ 1982-83
- 1,040 Rodney McGruder _____ 2010-11
- 1,029 Will Spradling _____ 2011-12
- 1,027 Jacob Pullen _____ 2008-09
- 1,011 Fred Peete _____ 2004-05
- 992 Norris Coleman _____ 1985-86

Junior Records

Points

- 715 Jacob Pullen _____ 2009-10
- 640 Chuckie Williams _____ 1974-75
- 590 Barry Brown, Jr. _____ 2017-18
- 566 Mike Evans _____ 1976-77
- 559 Mitch Richmond _____ 1986-87
- 555 Steve Henson _____ 1988-89
- 552 Rolando Blackman _____ 1979-80
- 544 Bob Boozer _____ 1957-58
- 533 Dean Wade _____ 2017-18
- 523 Rodney McGruder _____ 2011-12

Rebounds

- 319 Dick Knostman _____ 1951-52
- 315 Larry Comley _____ 1960-61
- 301 Ed Nealy _____ 1980-81
- 290 Jack Parr _____ 1956-57
- 284 David Hall _____ 1970-71
- 283 Gene Williams _____ 1967-68
- 281 Bob Boozer _____ 1957-58
- 255 Willie Murrell _____ 1962-63
- 251 Tony Kitt _____ 1998-99
- 250 Deryl Cunningham _____ 1992-93

Assists

- 146 Frank Richards _____ 2002-03
- 141 Steve Henson _____ 1988-89
- 137 Anthony Beane _____ 1992-93
- 136 Markquis Nowell _____ 2021-22
- 134 Cartier Diarra _____ 2019-20
- 125 Jacob Pullen _____ 2009-10
- 123 Wesley Iwundu _____ 2015-16
- 120 Barry Brown, Jr. _____ 2017-18
- 119 Tim Jankovich _____ 1980-81
- 112 Denis Clemente _____ 2008-09

Steals

- 67 Jacob Pullen _____ 2009-10
- 67 Barry Brown, Jr. _____ 2017-18
- 59 Belvis Noland _____ 1993-94
- 59 Markquis Nowell _____ 2021-22
- 58 Cartier Diarra _____ 2019-20
- 53 Elliot Hatcher _____ 1994-95
- 53 Ed Nealy _____ 1980-81
- 51 Richie Terry _____ 2000-01
- 51 Dean Wade _____ 2017-18
- 49 LaKeith Humphrey _____ 1988-89

Blocked Shots

- 77 Jordan Henriquez _____ 2011-12
- 74 Curtis Kelly _____ 2009-10
- 59 Gerald Eaker _____ 1995-96
- 49 Manny Dies _____ 1997-98
- 46 Pervis Pasco _____ 2001-02
- 45 Les Craft _____ 1981-82
- 40 Tony Kitt _____ 1998-99
- 38 Shawn Rhodes _____ 1997-98
- 37 Darryl King _____ 1990-91
- 35 Nae'Qwan Tomlin _____ 2022-23

Field Goals Made

- 290 Chuckie Williams _____ 1974-75
- 227 Mike Evans _____ 1976-77
- 226 Rolando Blackman _____ 1979-80
- 211 Larry Comley _____ 1960-61
- 203 Barry Brown, Jr. _____ 2017-18
- 201 Jacob Pullen _____ 2009-10
- 201 Curtis Redding _____ 1977-78
- 198 Dean Wade _____ 2017-18
- 195 Bob Boozer _____ 1957-58
- 192 Steve Henson _____ 1988-89

Field Goals Attempted

- 594 Chuckie Williams _____ 1974-75
- 570 Larry Comley _____ 1960-61
- 480 Jacob Pullen _____ 2009-10
- 468 Mike Evans _____ 1976-77
- 453 Barry Brown, Jr. _____ 2017-18
- 450 Mitch Richmond _____ 1986-87
- 441 Bob Boozer _____ 1957-58
- 419 Rolando Blackman _____ 1979-80
- 413 Steve Henson _____ 1988-89
- 412 Denis Clemente _____ 2008-09

Field Goal Percentage

- 70.6 David N'Guessan _____ 2022-23
- 60.8 D.J. Johnson _____ 2015-16
- 60.1 Tony Kitt _____ 1998-99
- 60.0 Steve Soldner _____ 1977-79
- 56.5 Curtis Kelly _____ 2009-10
- 56.4 Randy Reed _____ 1980-81
- 56.2 Thomas Gipson _____ 2013-14
- 55.8 Pervis Pasco _____ 2001-02
- 55.6 Carl Gerlach _____ 1974-75
- 55.0 Dean Wade _____ 2017-18

3-Point Field Goals Made

- 110 Jacob Pullen _____ 2009-10
- 79 Steve Henson _____ 1988-89
- 72 Will Scott _____ 1986-87
- 64 Galen Morrison _____ 1999-00
- 59 Denis Clemente _____ 2008-09
- 55 Josh Reid _____ 1998-99
- 54 Xavier Sneed _____ 2018-19
- 51 Cartier Diarra _____ 2019-20
- 50 Cartier Martin _____ 2005-06
- 50 Rodney McGruder _____ 2011-12

3-Point Field Goal Percentage

- 52.9 Will Scott _____ 1986-87
- 44.6 Steve Henson _____ 1988-89
- 44.0 Dean Wade _____ 2017-18
- 43.6 Shane Southwell _____ 2012-13
- 42.7 Cartier Martin _____ 2005-06
- 40.5 Phineas Atchinson _____ 2000-01
- 40.2 Elliot Hatcher _____ 1994-95
- 39.8 Marcus Zeigler _____ 1990-91
- 39.8 Mike McGuire _____ 2019-20
- 39.6 Jacob Pullen _____ 2009-10

Free Throws Made

- 203 Jacob Pullen _____ 2009-10
- 171 David Hoskins _____ 2006-07
- 154 Bob Boozer _____ 1957-58
- 142 Barry Brown, Jr. _____ 2017-18
- 132 Cartier Martin _____ 2005-06
- 122 Curtis Kelly _____ 2009-10
- 120 Dick Knostman _____ 1951-52
- 120 Jeremiah Massey _____ 2003-04
- 118 Mitch Richmond _____ 1986-87
- 112 Mike Evans _____ 1976-77

Free Throw Percentage

- 92.0 Steve Henson _____ 1988-89
- 86.4 Will Spradling _____ 2012-13
- 85.7 Lon Kruger _____ 1972-73
- 85.4 Aaron Swartzendruber _____ 1996-97
- 85.0 LaKeith Humphrey _____ 1988-89
- 84.1 Cartier Martin _____ 2005-06
- 82.9 Markquis Nowell _____ 2021-22
- 82.5 Will Scott _____ 1986-87
- 82.2 Jacob Pullen _____ 2009-10
- 82.2 Chuckie Williams _____ 1974-75

Games Played

- 37 Curtis Kelly _____ 2009-10
- 37 Jacob Pullen _____ 2009-10
- 37 Dominique Sutton _____ 2009-10
- 37 Barry Brown, Jr. _____ 2017-18
- 36 Nae'Qwan Tomlin _____ 2022-23
- 35 David Hoskins _____ 2006-07
- 35 Clint Stewart _____ 2006-07
- 35 Blake Young _____ 2006-07
- 35 Luis Colon _____ 2008-09
- 34 Demond Davis _____ 1993-94
- 34 Mark Dobbins _____ 1987-88
- 34 Buster Glover _____ 1987-88
- 34 Fred McCoy _____ 1987-88
- 34 Belvis Noland _____ 1993-94
- 34 Will Spradling _____ 2012-13

Games Started

- 37 Curtis Kelly _____ 2009-10
- 37 Jacob Pullen _____ 2009-10
- 37 Barry Brown, Jr. _____ 2017-18
- 36 Dominique Sutton _____ 2009-10
- 36 Nae'Qwan Tomlin _____ 2022-23
- 35 David Hoskins _____ 2006-07
- 34 Luis Colon _____ 2008-09
- 34 Demond Davis _____ 1993-94
- 34 Makol Mawien _____ 2018-19
- 33 Ed Nealy _____ 1980-81
- 33 Rodney McGruder _____ 2011-12
- 33 Will Spradling _____ 2012-13
- 33 Wesley Iwundu _____ 2015-16
- 33 Xavier Sneed _____ 2018-19

Minutes Played

- 1,285 Barry Brown, Jr. _____ 2017-18
- 1,168 Jacob Pullen _____ 2009-10
- 1,123 Steve Henson _____ 1988-89
- 1,085 Rodney McGruder _____ 2011-12
- 1,070 Wesley Iwundu _____ 2015-16
- 1,031 Anthony Beane _____ 1992-93
- 1,014 Xavier Sneed _____ 2018-19
- 1,008 Larry Reid _____ 2000-01
- 997 Cartier Diarra _____ 2019-20
- 981 Nae'Qwan Tomlin _____ 2022-23

Senior Records

Points

- 786 Mitch Richmond _____ 1987-88
- 729 Askia Jones _____ 1993-94
- 691 Bob Boozer _____ 1958-59
- 648 Willie Murrell _____ 1963-64
- 633 Markquis Nowell _____ 2022-23
- 627 Keyontae Johnson _____ 2022-23
- 626 Jacob Pullen _____ 2010-11
- 613 Denis Clemente _____ 2009-10
- 599 Cartier Martin _____ 2006-07
- 585 Chuckie Williams _____ 1975-76

Rebounds

- 321 Willie Murrell _____ 1963-64
- 306 Bob Boozer _____ 1958-59
- 298 Gene Williams _____ 1968-69
- 295 Deryl Cunningham _____ 1993-94
- 271 Cedric Price _____ 1960-61
- 270 Larry Dassie _____ 1976-77
- 268 Ed Nealy _____ 1981-82
- 267 David Hall _____ 1971-72
- 260 Mark Smith _____ 2021-22
- 259 Jack Parr _____ 1957-58

Assists

- 297 Markquis Nowell _____ 2022-23
- 154 Denis Clemente _____ 2009-10
- 153 Anthony Beane _____ 1993-94
- 149 Larry Reid _____ 2001-02
- 141 Steve Henson _____ 1989-90
- 135 Chris Griffin _____ 1998-99
- 134 Marcus Zeigler _____ 1991-92
- 129 Tyrone Adams _____ 1981-82
- 125 Mitch Richmond _____ 1987-88
- 123 Tim Jankovich _____ 1981-82

Steals

- 92 Markquis Nowell _____ 2022-23
- 66 Jeff Wires _____ 1990-91
- 65 Elliot Hatcher _____ 1995-96
- 65 Barry Brown, Jr. _____ 2018-19
- 62 Steve Henson _____ 1989-90
- 58 Justin Edwards _____ 2015-16
- 58 Xavier Sneed _____ 2019-20
- 51 Belvis Noland _____ 1994-95
- 49 Jacob Pullen _____ 2010-11
- 47 Askia Jones _____ 1993-94

Blocked Shots

- 64 Jordan Henriquez _____ 2012-13
- 52 D.J. Johnson _____ 2016-17
- 48 Kelvin Howell _____ 2000-01
- 46 Tony Kitt _____ 1999-00
- 46 Pervis Pasco _____ 2002-03
- 45 Dramane Diarra _____ 2005-06
- 44 Gerald Eaker _____ 1996-97
- 40 Manny Dies _____ 1998-99
- 39 Les Craft _____ 1982-83
- 33 Curtis Kelly _____ 2010-11
- 33 Shane Southwell _____ 2013-14

Field Goals Made

- 290 Chuckie Williams _____ 1975-76
- 268 Mitch Richmond _____ 1987-88
- 251 Willie Murrell _____ 1963-64
- 247 Bob Boozer _____ 1958-59
- 236 Keyontae Johnson _____ 2022-23
- 234 Mike Evans _____ 1977-78
- 227 Askia Jones _____ 1993-94
- 213 Denis Clemente _____ 2009-10
- 204 Rodney McGruder _____ 2012-13
- 202 Rolando Blackman _____ 1980-81

Field Goals Attempted

- 572 Chuckie Williams _____ 1975-76
- 568 Bob Boozer _____ 1958-59
- 536 Willie Murrell _____ 1963-64
- 533 Askia Jones _____ 1993-94
- 526 Denis Clemente _____ 2009-10
- 521 Mitch Richmond _____ 1987-88
- 476 Mike Wroblewski _____ 1961-62
- 471 Mike Evans _____ 1977-78
- 466 Markquis Nowell _____ 2022-23
- 462 Rodney McGruder _____ 2012-13

Field Goal Percentage

- 62.3 D.J. Johnson _____ 2016-17
- 60.4 Marcus McCollough _____ 1997-98
- 58.4 Steve Soldner _____ 1978-79
- 57.1 Ben Mitchell _____ 1985-86
- 56.9 Randy Reed _____ 1981-82
- 56.8 Ed Nealy _____ 1981-82
- 56.7 Tony Massop _____ 1989-90
- 56.7 Darryl Winston _____ 1976-77
- 56.6 Tom Alfaro _____ 1984-85
- 56.0 Carl Gerlach _____ 1975-76
- 56.0 Steve Mitchell _____ 1972-73

3-Point Field Goals Made

- 110 Askia Jones _____ 1993-94
- 93 Steve Henson _____ 1989-90
- 88 Denis Clemente _____ 2009-10
- 88 Markquis Nowell _____ 2022-23
- 80 Gilson DeJesus _____ 2002-03
- 78 Cartier Martin _____ 2006-07
- 74 Jacob Pullen _____ 2010-11
- 70 Cortez Groves _____ 1999-00
- 70 Will Scott _____ 1987-88
- 67 Kamau Stokes _____ 2018-19

3-Point Field Goal Percentage

- 49.6 Will Scott _____ 1987-88
- 46.9 Mitch Richmond _____ 1987-88
- 43.7 Gilson DeJesus _____ 2002-03
- 43.7 Steve Henson _____ 1989-90
- 43.7 Galen Morrison _____ 1999-00
- 42.2 Mark Dobbins _____ 1988-89
- 41.8 Dean Wade _____ 2018-19
- 40.5 Keyontae Johnson _____ 2022-23
- 39.8 Martavious Irving _____ 2012-13
- 39.4 Jarrett Hart _____ 2003-04
- 39.4 Askia Jones _____ 1993-94

Free Throws Made

- 197 Bob Boozer _____ 1958-59
- 186 Mitch Richmond _____ 1987-88
- 185 Markquis Nowell _____ 2022-23
- 170 Jacob Pullen _____ 2010-11
- 166 Dick Knostman _____ 1952-53
- 165 Askia Jones _____ 1993-94
- 165 Jeremiah Massey _____ 2004-05
- 146 Willie Murrell _____ 1963-64
- 127 Cartier Martin _____ 2006-07
- 124 Thomas Gipson _____ 2014-15

Free Throw Percentage

- 91.7 Tim Jankovich _____ 1981-82
- 90.2 Steve Henson _____ 1989-90
- 88.9 Markquis Nowell _____ 2022-23
- 87.9 Howie Shannon _____ 1947-48
- 87.1 Lon Kruger _____ 1973-74
- 85.5 Harold Howey _____ 1947-48
- 83.6 Aaron Swartzendruber _____ 1997-98
- 83.5 Anthony Beane _____ 1993-94
- 82.5 Askia Jones _____ 1993-94
- 82.3 Joe Wright _____ 1985-86

Games Played

- 37 Denis Clemente _____ 2009-10
- 36 Keyontae Johnson _____ 2022-23
- 36 Markquis Nowell _____ 2022-23
- 35 Lance Harris _____ 2006-07
- 35 Cartier Martin _____ 2006-07
- 35 Akeem Wright _____ 2006-07
- 35 Rodney McGruder _____ 2012-13
- 35 Wesley Iwundu _____ 2016-17
- 35 Caribe Ervin II _____ 2016-17
- 35 Desi Sills _____ 2022-23
- 34 Anthony Beane _____ 1993-94
- 34 Charles Bledsoe _____ 1987-88
- 34 Deryl Cunningham _____ 1993-94
- 34 Darren Kent _____ 2008-09
- 34 Mitch Richmond _____ 1987-88
- 34 Will Scott _____ 1987-88
- 34 D.J. Johnson _____ 2016-17
- 34 Barry Brown, Jr. _____ 2018-19

Games Started

- 37 Denis Clemente _____ 2009-10
- 36 Keyontae Johnson _____ 2022-23
- 36 Markquis Nowell _____ 2022-23
- 35 Rodney McGruder _____ 2012-13
- 35 Wesley Iwundu _____ 2016-17
- 34 Anthony Beane _____ 1993-94
- 34 Charles Bledsoe _____ 1987-88
- 34 Deryl Cunningham _____ 1993-94
- 34 Mitch Richmond _____ 1987-88
- 34 Will Scott _____ 1987-88
- 34 Barry Brown, Jr. _____ 2018-19

Minutes Played

- 1,328 Markquis Nowell _____ 2022-23
- 1,284 Denis Clemente _____ 2009-10
- 1,228 Keyontae Johnson _____ 2022-23
- 1,200 Mitch Richmond _____ 1987-88
- 1,189 Barry Brown, Jr. _____ 2018-19
- 1,173 Anthony Beane _____ 1993-94
- 1,171 Rodney McGruder _____ 2012-13
- 1,158 Steve Henson _____ 1989-90
- 1,143 Deryl Cunningham _____ 1993-94
- 1,098 Wesley Iwundu _____ 2016-17

Team Records

Most Points (Since 1946-47)

Table with 4 columns: Rank, Points, Team, Date. Lists top scorers including Arizona, Oklahoma, Lamar, Arkansas, Baylor, Texas A&M, Kansas, Xavier, and Texas.

Fewest Points (Since 1946-47)

Table with 4 columns: Rank, Points, Team, Date. Lists lowest scorers including Savannah State, Alabama-Huntsville, Iowa State, Texas-El Paso, Oklahoma State, Rockhurst, Coppin State, Chicago State, Texas A&M, Long Beach State, and Ark.-Pine Bluff.

Most Field Goals Made

Table with 4 columns: Rank, Points, Team, Date. Lists players with most field goals made, including Oklahoma, Iowa State, SMU, Arkansas, Indiana, Arizona, Baylor, Kansas, Oklahoma, Iowa State, and Lamar.

Fewest Field Goals Made

Table with 4 columns: Rank, Points, Team, Date. Lists players with fewest field goals made, including Baylor, Rutgers, Savannah State, Alabama-Huntsville, Rockhurst, New Orleans, Texas Tech, Long Beach State, and Tulane.

Most Field Goals Attempted

Table with 4 columns: Rank, Points, Team, Date. Lists players with most field goals attempted, including Indiana, Creighton, San Francisco, Oregon State, Indiana, Notre Dame, Houston, SMU, Purdue, and Oklahoma.

Fewest Field Goals Attempted

Table with 4 columns: Rank, Points, Team, Date. Lists players with fewest field goals attempted, including Oklahoma State, Kentucky, Nebraska, New Orleans, Oklahoma State, Iowa State, Colorado, and Texas.

Most 3-Point Field Goals Made

Table with 4 columns: Rank, Points, Team, Date. Lists players with most 3-point field goals made, including Baylor, Missouri, Saint Louis, TCU, Baylor, Kansas, Missouri, Nebraska, Texas, and Iowa State.

Fewest 3-Point Field Goals Made

Table with 4 columns: Rank, Points, Team, Date. Lists players with fewest 3-point field goals made, including South Dakota, Missouri, and Albany.

Most 3-Point Field Goals Attempted

Table with 4 columns: Rank, Points, Team, Date. Lists players with most 3-point field goals attempted, including Wichita State, Marquette, Missouri, Saint Louis, Tennessee State, Washington State, Creighton, Missouri, Nebraska, Ala.-Huntsville, Oklahoma State, Southern Miss, and TCU.

Fewest 3-Point Field Goals Attempted

Table with 4 columns: Rank, Points, Team, Date. Lists players with fewest 3-point field goals attempted, including Abilene Christian, Kansas, Missouri, Hawaii, Northern Illinois, and Iowa State.

Highest Field Goal Percentage

Table with 4 columns: Rank, Points, Team, Date. Lists players with highest field goal percentage, including Oklahoma State, Kentucky, Nebraska, Oklahoma State, Missouri, Creighton, Arkansas, Nebraska, Kansas, and Arizona State.

Lowest Field Goal Percentage

Table with 4 columns: Rank, Points, Team, Date. Lists players with lowest field goal percentage, including Savannah State, Ala.-Huntsville, Rutgers, Long Beach State, Colorado, California, Cal State Fullerton, Wichita State, Iowa State, and Colorado.

Highest Field Goal Percentage/Half

Table with 4 columns: Rank, Points, Team, Date. Lists players with highest field goal percentage per half, including Colorado, Oklahoma State, Oklahoma State, Missouri, Missouri, Kentucky, and Oklahoma State.

Lowest Field Goal Percentage/Half

Table with 4 columns: Rank, Points, Team, Date. Lists players with lowest field goal percentage per half, including Savannah State, Tulane, Ala.-Huntsville, Ark.-Pine Bluff, Loyola Chicago, Charleston Southern, Cal State Northridge, Missouri, Texas, Rutgers, and La Salle.

Highest 3-Point Field Goal Percentage

Table with 4 columns: Rank, Points, Team, Date. Lists players with highest 3-point field goal percentage, including Colorado, Iowa State, Oklahoma, Southern Miss, Missouri, Nebraska, Colorado, Colorado, Syracuse, and Iowa State.

Lowest 3-Point Field Goal Percentage

Table with 4 columns: Rank, Points, Team, Date. Lists players with lowest 3-point field goal percentage, including Oklahoma, Albany, Oklahoma State, Pittsburg, Wyoming, Denver, Delaware State, Tennessee State, Iowa State, USC, Ala.-Huntsville, and USC Upstate.

Most Free Throws Made

Table with 4 columns: Rank, Points, Team, Date. Lists players with most free throws made, including Iowa State, Oklahoma, Missouri, Missouri, Xavier, Nebraska, Oklahoma City, and Texas.

Fewest Free Throws Made

Table with 4 columns: Rank, Points, Team, Date. Lists players with fewest free throws made, including South Dakota, Oral Roberts, Iowa State, Auburn-Montgomery, Stephen F. Austin, and Marquette.

Most Free Throws Attempted

Table with 4 columns: Rank, Points, Team, Date. Lists players with most free throws attempted, including Nebraska, Oklahoma, Kansas, Nebraska, Missouri, Missouri, Colorado, Missouri, Iowa State, and Iowa State.

Fewest Free Throws Attempted

Table with 4 columns: Rank, Points, Team, Date. Lists players with fewest free throws attempted, including Iowa State, Wisconsin-Parkside, Eastern Washington, Nebraska, South Dakota, Marquette, and TCU.

Highest Free Throw Percentage

Table with 4 columns: Rank, Points, Team, Date. Lists players with highest free throw percentage, including Kansas, Colorado, Oklahoma, Kansas, Wichita State, Colorado, SE Missouri State, Oklahoma State, Baylor, and Iowa State.

Most Rebounds

Table with 4 columns: Rank, Points, Team, Date. Lists players with most rebounds, including Purdue, Saint Louis, Colorado, Texas A&M, Kansas, USC, and Indiana.

Fewest Rebounds

Table with 4 columns: Rank, Points, Team, Date. Lists players with fewest rebounds, including Missouri, North Florida, Nebraska, Eastern Washington, Colorado, Nebraska, Texas Tech, and SE Missouri State.

Team

K-State was ranked No. 1 in AP Top 25: March 14, 1959
K-State was ranked in AP Top 25: No. 15 (March 13, 2023)
K-State was ranked in USA Today Coaches Poll: No. 9 (April 4, 2023)
Played AP No. 1-ranked opponent: Lost vs. Baylor, 77-68 (Jan. 14, 2017)
Defeated AP No. 1-ranked opponent: Oklahoma, 80-69 (Feb. 6, 2016)
Defeated AP No. 1-ranked opponent on road: Kansas, 68-64 (Jan. 17, 1994)
Played AP No. 2-ranked opponent: Defeated No. 2 Kansas, 83-82 (OT) (Jan. 17, 2023)
Defeated opponent ranked 3-10 by AP: No. 9 Baylor, 75-65 (Feb. 21, 2023)
Defeated opponent ranked 3-10 by AP on the road: No. 6 Texas, 116-103 (Jan. 3, 2023)
Defeated opponent ranked 11-15 by AP: No. 12 West Virginia, 84-68 (Jan. 18, 2020)
Defeated AP Top 25 opponent at home: No. 9 Baylor, 75-65 (Feb. 21, 2023)
Defeated AP Top 25 opponent on the road: No. 19 Baylor, 97-95 (OT) (Jan. 7, 2023)
Defeated consecutive AP Top 25 opponents on the road:
 No. 6 Texas, 116-103 (Jan. 3, 2023) and No. 19 Baylor, 97-95 (OT) (Jan. 7, 2023)
Defeated AP Top 25 opponent at neutral site: No. 18 Kentucky, 61-58 (March 22, 2018)

Scoring

Scored 20 or more points: 30 by Markquis Nowell vs. No. 25/25 Florida Atlantic (March 25, 2023)
Reserve scored 20 or more points: 24 by Desi Sills vs. No. 2/2 Kansas (Jan. 17, 2023)
Freshman scored 20 or more points: 23 by Nijel Pack vs. TCU (March 10, 2021)
Scored 30 or more points: 30 by Markquis Nowell vs. No. 25/25 Florida Atlantic (March 25, 2023)
Freshman scored 30 or more points: 34 by Marcus Foster vs. Texas (Feb. 8, 2014)
Scored 35 or more points: 36 by Markquis Nowell at No. 6/6 Texas, 116-103 (Jan. 3, 2023)
Scored 40 or more points: 44 by Denis Clemente at Texas (Jan. 31, 2009)
Scored 50 or more points: 62 by Askia Jones vs. Fresno State (March 24, 1994) *school record*
Two or more Wildcats scored 30 or more points in same game:
 Michael Beasley (44) and Bill Walker (31) at Baylor (Feb. 23, 2008)
Two or more Wildcats scored 25 or more points in same game:
 Markquis Nowell (36) and Keyontae Johnson (28) at No. 6/6 Texas (Jan. 3, 2023)
Two or more Wildcats scored 20 or more points in same game:
 Keyontae Johnson (22) and Markquis Nowell (20) vs. Michigan State (March 23, 2023)
Three or more Wildcats scored 20 or more points in same game:
 Dean Wade (34), Kamau Stokes (23) and Barry Brown, Jr. (21) at Iowa State (Dec. 29, 2017)
Scored 20 points in one half: 23 (2nd) by Markquis Nowell vs. Kentucky (March 19, 2023)
Scored 20 points/two straight games:
 Markquis Nowell (2), 20 vs. Michigan State (March 23, 2023) and 30 vs. No. 25/25 Florida Atlantic (March 25, 2023)
Scored 20 points/three straight games:
 Markquis Nowell (3), 27 vs. Kentucky (March 19, 2023), 20 vs. Michigan State (March 23, 2023), 30 vs. No. 25/25 Florida Atlantic (March 25, 2023)
Scored 20 points/four straight games:
 Markquis Nowell (4), 23 vs. No. 24/24 WVU (Dec. 31, 2022), 36 at No. 6/6 Texas (Jan. 3, 2023), 32 at No. 19/17 Baylor (Jan. 7, 2023), 20 vs. OSU (1/10/23)
Scored 30 points/two straight games:
 Markquis Nowell, 36 at No. 6/6 Texas (Jan. 3, 2023), 32 at No. 19/17 Baylor (Jan. 7, 2023)
No Wildcat scored in double figures: at Nebraska (Jan. 26, 1983)
One Wildcat scored in double figures: Dajuan Gordon (12) vs. Kansas (Feb. 17, 2021)
Four Wildcats scored in double figures: Keyontae Johnson (22), Markquis Nowell (20), Ismael Massoud (15), Cam Carter (12), Nae'Qwan Tomlin (11) and David N'Guessan (11) vs. Michigan State (March 23, 2023)
Five Wildcats scored in double figures: Keyontae Johnson (22), Markquis Nowell (20), Ismael Massoud (15), Cam Carter (12), Nae'Qwan Tomlin (11) and David N'Guessan (11) vs. Michigan State (March 23, 2023)
Six Wildcats scored in double figures: Keyontae Johnson (22), Markquis Nowell (20), Ismael Massoud (15), Cam Carter (12), Nae'Qwan Tomlin (11) and David N'Guessan (11) vs. Michigan State (March 23, 2023)
Seven Wildcats scored in double figures: Keyontae Johnson (18), Nae'Qwan Tomlin (15), Desi Sills (14), David N'Guessan (12), Cam Carter (10), Dorian Finister (10) and Markquis Nowell (10) vs. UIW (Dec. 11, 2022)
All five Wildcat starters scored in double figures: Markquis Nowell (36), Keyontae Johnson (28), Cam Carter (17), Nae'Qwan Tomlin (11) and Abayomi Iyiola (10) at No. 6 Texas (Jan. 3, 2023)
K-State scored 70 or more points: 76 vs. No. 25/25 Florida Atlantic (March 25, 2023)
K-State scored 80 or more points: 98 vs. Michigan State (March 23, 2023)
K-State scored 90 or more points: 98 vs. Michigan State (March 23, 2023)
K-State scored 100 or more points: 116 at No. 6 Texas (Jan. 3, 2023)

Field Goal Shooting

Made 10 or more field goals: 10 by Keyontae Johnson vs. Michigan State (March 23, 2023)
Made 15 or more field goals: 15 by Michael Beasley vs. Nebraska (Feb. 6, 2008)
100 percent from the field (min. 10 att): 100.0% (11-11) by Eddie Elder vs. Colorado (Feb. 23, 1985)
100 percent from the field (min. 5 att): 100% (5-5) by David N'Guessan vs. Michigan State (March 25, 2023)
K-State connected on 50 percent or better: 55.9% (38-68) vs. Michigan State (March 23, 2023)
K-State connected on 50 percent or better in both halves:
 51.7% (15-29)/1st half and 65.4% (17-26)/2nd half vs. Montana State (March 17, 2023)
K-State connected on 60 percent or better: 60.0% (36-60) at No. 6/6 Texas (Jan. 3, 2023)
K-State connected on 60 percent or better in both halves:
 62.5% (15-24)/1st half and 69.6% (16-23)/2nd half vs. Wake Forest (March 14, 2017)
K-State connected on 70 percent or better: 70% (42-60) vs. Southern Colorado (Nov. 30, 1985)
K-State made 30 or more field goals: 38 vs. Michigan State (March 23, 2023)
K-State made 40 or more field goals: 41 vs. Missouri (Jan. 3, 1998)
K-State made 45 or more field goals: 49 vs. Morgan State (Jan. 5, 1985) *school record*
K-State made 50 or more field goals: *Never been done in recorded school history*
K-State attempted 60 or more field goals: 68 vs. Michigan State (March 23, 2023)
K-State attempted 70 or more field goals: 70 at Oklahoma State (Feb. 19, 2022)
K-State attempted 80 or more field goals: 88 vs. South Dakota (Jan. 3, 2010)
K-State attempted 90 or more field goals: 94 vs. Houston (March 14, 1970)
K-State attempted 100 or more field goals: 103 vs. Cal State Fullerton (Dec. 2, 1967)

3-Point Field Goal Shooting

Made 5 or more 3-point field goals: 5 by Markquis Nowell vs. No. 25/25 Florida Atlantic (March 25, 2023)
Made 10 or more 3-point field goals: 14 by Askia Jones vs. Fresno State (March 24, 1994) *school record*
100 percent from the field (min. 6 att): 100.0% (6-6) by Denis Clemente at Texas (Jan. 31, 2009)
K-State connected on 50 percent or better (min. 10 att): 55.9% (11-24) vs. Michigan State (March 23, 2023)
K-State connected on 60 percent or better (min. 10 att): 71.4% (10-14) vs. Western Illinois (Nov. 11, 2016)
K-State connected on 70 percent or better (min. 10 att): 71.4% (10-14) vs. Western Illinois (Nov. 11, 2016)
K-State connected on 80 percent or better (min. 10 att): 80.0% (8-10) vs. Coastal Carolina (Dec. 6, 1997)
K-State made 10 or more 3-point field goals: 10 vs. No. 25/25 Florida Atlantic (March 25, 2023)
K-State made 15 or more 3-point field goals: 16 at Oklahoma State (Feb. 2, 2019) *most in a conference game*
K-State made 20 or more 3-point field goals: 23 vs. Fresno State (March 24, 1994) *school record*

K-State attempted 30 or more 3-point field goals: 30 vs. TCU (March 9, 2023)
K-State attempted 35 or more 3-point field goals: 36 at Ole Miss (Jan. 29, 2022)

Double-Double / Triple-Double

Had a Triple-Double: *Never happened in recorded school history*
Had a 20/20 Double-Double (Pts/Rebs): Michael Beasley (28 pts, 22 rebs) vs. Western Illinois (Nov. 17, 2007)
Had a 20/10 Double-Double (Pts/Rebs): Keyontae Johnson (22 pts, 12 rebs) at Kansas (Jan. 31, 2023)
Had a Double-Double (Pts/Rebs): Nae'Qwan Tomlin (17 pts, 10 rebs) at Oklahoma (Feb. 14, 2023)
Had a Double-Double (Pts/Asts): Markquis Nowell (30 pts, 12 asts) vs. No. 25/25 Florida Atlantic (March 25, 2023)
Second 30-point, 10-assist game in school history and first in an NCAA Tournament game
Had a Double-Double (Rebs/Asts): *Never happened in recorded school history*
Had a Double-Double (Pts/Rebs) in a Half: Mark Smith (18 pts, 10 rebs [2nd]) at Ole Miss (Jan. 29, 2022)
Had a Double-Double (Pts/Rebs) in Consecutive Games:
 Keyontae Johnson (13 pts, 11 rebs) vs. Florida (Jan. 28, 2023) and (22 pts, 12 rebs) at No. 8/8 Kansas (Jan. 31, 2023)
Had a Double-Double (Pts/Asts) in Consecutive Games:
 Markquis Nowell (20 pts, 19 asts vs. Michigan State; March 23, 2023) and (30 pts, 12 asts vs. No. 25/25 Florida Atlantic (March 25, 2023)
Two Players with Double-Doubles in Same Game:
 Selton Miguel (12 pts, 10 rebs) and Mark Smith (14 pts, 10 rebs) vs. UAlbany (Dec. 1, 2021)

Free Throw Shooting

Made 10 or more free throws: 10 by Markquis Nowell vs. Kentucky (March 19, 2023)
Made 15 or more free throws: 15 by Jacob Pullen vs. Kansas (Feb. 14, 2011)
Perfect at the FT line (min. 10 att): 10-10 by Markquis Nowell vs. No. 9/10 Baylor (Feb. 21, 2023)
Perfect at the FT line: 17-17 by Steve Henson at Iowa State (Feb. 24, 1988) *school record*
K-State connected on 80 percent or better (min. 15 att): 81.8% (18-22) vs. Kentucky (March 19, 2023)
K-State connected on 90 percent or better (min. 15 att): 93.9% (31-33) at No. 6/6 Texas (Jan. 3, 2023)
K-State connected on 100 percent or better (min. 15 att): 100% (16-16) vs. Nebraska (Jan. 26, 1980)
K-State made 20 or more free throws: 31 at No. 8/8 Kansas (Jan. 31, 2023)
K-State made 30 or more free throws: 31 at No. 8/8 Kansas (Jan. 31, 2023)
K-State made 40 or more free throws: 41 vs. Oklahoma (Dec. 29, 1958)
K-State attempted 30 or more free throws: 36 at No. 8/8 Kansas (Jan. 31, 2023)
K-State attempted 40 or more free throws: 40 at West Virginia (Feb. 11, 2017)
K-State attempted 50 or more free throws: 54 at Colorado (Jan. 16, 2010)
K-State attempted 55 or more free throws: 56 vs. Purdue (Dec. 1, 1958) *school record*

Rebounds

Had 10 or more rebounds: 10 by Nae'Qwan Tomlin at Oklahoma (Feb. 14, 2023)
Had 15 or more rebounds: 16 by Mark Smith at Ole Miss (Jan. 29, 2022)
Had 20 or more rebounds: 22 by Michael Beasley vs. Western Illinois (Nov. 17, 2007)
Had 10 or more rebounds in consecutive games: Keyontae Johnson (11 vs. Florida (Jan. 28, 2023) and 12 at No. 8/8 Kansas (Jan. 31, 2023)
Multiple players had 10 or more rebounds: Selton Miguel (10 rebs) and Mark Smith (10 rebs) vs. UAlbany (Dec. 1, 2021)
K-State had 20 or more offensive rebounds: 22 at Alabama (Jan. 25, 2020)
K-State had 30 or more defensive rebounds: 30 vs. TCU (March 9, 2023)
K-State had 40 or more rebounds: 42 vs. Oklahoma State (Jan. 10, 2023)
K-State had 50 or more rebounds: 52 vs. Central Arkansas (Dec. 1, 2013)
K-State had 60 or more rebounds: 61 at Oregon State (Dec. 6, 2003)

Assists

Had 10 or more assists: 12 by Markquis Nowell vs. No. 25/25 Florida Atlantic (March 25, 2023)
Had 15 or more assists: 19 by Markquis Nowell vs. Michigan State (March 23, 2023) *school record*
K-State had 20 or more assists: 26 vs. Michigan State (March 23, 2023)
K-State had 30 or more assists: 30 vs. Gardner-Webb (Dec. 14, 2008)

Blocked Shots

Had 5 or more blocked shots: 5 by Nae'Qwan Tomlin vs. Rhode Island (Nov. 21, 2022)
Had 10 or more blocked shots: *Never happened in recorded school history*
K-State had 5 or more blocked shots: 6 vs. TCU (March 9, 2023)
K-State had 10 or more blocked shots: 11 vs. North Florida (Dec. 11, 2011)

Steals

Had 5 or more steals: 5 by Markquis Nowell vs. No. 25/25 Florida Atlantic (March 25, 2023)
Had 10 or more steals: *Never happened in recorded school history*
K-State had 10 or more steals: 13 vs. No. 25/25 Florida Atlantic (March 25, 2023)
K-State had 15 or more steals: 17 vs. Monmouth (Nov. 13, 2019)

Turnovers

K-State had 3 or fewer turnovers: 3 vs. SIU-Edwardsville (Dec. 14, 1978) *school record*
K-State had 5 or fewer turnovers: 5 vs. Michigan State (March 23, 2023)
Opponent committed 15 or more turnovers: 22 by No. 25/25 Florida Atlantic (March 25, 2023)
Opponent committed 20 or more turnovers: 22 by No. 25/25 Florida Atlantic (March 25, 2023)

Overtime

Played an Overtime Game: Won vs. Michigan State, 98-93 (March 23, 2023)
Played an Overtime Game at home: Won vs. No. 2/2 Kansas, 83-82 (Jan. 17, 2023)
Played a 2-Overtime Game: Lost at No. 13 Baylor, 79-72 (Jan. 20, 2016)
Played a 3-Overtime Game: Lost at Oregon State, 87-72 (Dec. 6, 2003)
Played a 4-Overtime Game: Lost at Missouri State, 82-80 (Dec. 8, 1987)
Played in Consecutive OT Games: (2) Won vs. No. 7 Kansas, 85-82 (Feb. 10, 2014) and Lost at Baylor, 87-73 (Feb. 15, 2014)

Winning Streaks

K-State won consecutive games: vs. Kentucky (March 19, 2023) and Michigan State (March 23, 2023)
K-State had a 5 or more game winning streak: 9, Dec. 3, 2022-Jan. 10, 2023
(longest since winning 10, Nov. 24, 2013-Jan. 7, 2014)
K-State had a 10 or more game winning streak: 10, Nov. 24, 2013 to Jan. 7, 2014
K-State had a 15 or more game winning streak: 21, Dec. 19, 1958 to March 13, 1959
K-State had a 20 or more game winning streak: 21, Dec. 19, 1958 to March 13, 1959

Miscellaneous

Hit a Buzzer Beater: vs. LSU 61-59 (Nov. 23, 2022) [Keyontae Johnson jumper at :04.7]
Won after trailing by at least 10 points in second half: 11 vs. No. 24 West Virginia (Dec. 31, 2022)
(down 32-21, 19:35 remaining - won 82-76 in OT)
Won after trailing by at least 15 points in second half: 15 at Iowa State (Feb. 12, 2022)
(down 45-30, 18:59 remaining - won 75-69 in overtime)

Wildcats™

HONORS

Honored Wildcats // 174
All-Americans // 175-179
Individual Honors // 180-182
All-Century Team // 183
Wildcats in the Pros // 184-185
Team Awards // 186



Ernie Barrett
guard // wellington, kan.
[1948-51]
Captain of NCAA Runner-up Team
1951 Consensus All-American
First Round NBA Draft pick
Jersey Honored in 2005



Bob Boozer
forward // omaha, neb.
[1956-59]
1958, 1959 Consensus All-American
2-time Big 8 Player of the Year
No. 1 pick of 1959 NBA Draft
Jersey Honored in 2005



Jack Parr
center // richmond, va.
[1955-58]
1957 Second Team All-American
1958 Third Team All-American
3-time All-Big 7/8 selection
Jersey Honored in 2005



Mike Evans
guard // goldsboro, n.c.
[1974-78]
1978 First Team All-American
2-time Big 8 Player of the Year
Played 9 years in the NBA
Jersey Honored in 2006



Lon Kruger
guard // silver lake, kan.
[1971-74]
2-time Academic All-American
1973, 1974 Big 8 Player of the Year
2-time All-Big 8 selection
Jersey Honored in 2006



Chuckie Williams
guard // columbus, ohio
[1972-76]
1975, 1976 First Team All-American
2-time All-Big 8 selection
First Round NBA Draft pick
Jersey Honored in 2006



Dick Knostman
center // wamego, kan.
[1950-53]
1953 First Team All-American
1952, 1953 All-American
2-time All-Big 7 selection
Jersey Honored in 2007



Rolando Blackman
guard // brooklyn, n.y.
[1977-81]
1980, 1981 First Team All-American
2-time Big 8 Player of the Year
Played 13 years in the NBA
Jersey Honored in 2007



Willie Murrell
guard // taft, okla.
[1962-64]
1964 First Team All-American
1964 All-Final Four Team
Averaged career double-double
Jersey Honored in 2009



Mitch Richmond
forward // ft. lauderdale, fla.
[1986-88]
1988 Consensus All-American
First Round NBA Draft pick
Played 14 years in the NBA
Jersey Honored in 2009



**Naismith Memorial
Basketball
Hall of Fame**

Jack Gardner
INDUCTED IN 1984
Head Coach [1939-42; 1946-53]

Bob Boozer
INDUCTED IN 2010
(as part of 1960 U.S. Olympic Team)
Forward [1956-59]

Fred "Tex" Winter
INDUCTED IN 2011
Head Coach [1953-68]

Mitch Richmond
INDUCTED IN 2014
Forward [1986-88]

**Lowell "Cotton"
Fitzsimmons**
INDUCTED IN 2021
Head Coach [1968-70]

Gene Keady
INDUCTED IN 2023
Alumnus



**National Collegiate
Basketball
Hall of Fame**

Jack Gardner
INDUCTED IN 2006
Head Coach [1939-42; 1946-53]

Fred "Tex" Winter
INDUCTED IN 2010
Assistant Coach [1947-51]
Head Coach [1953-68]

Lon Kruger
INDUCTED IN 2022
Guard [1971-74] / Head Coach [1986-90]

Rolando Blackman
INDUCTED IN 2015
Forward [1986-88]

Bob Boozer
INDUCTED IN 2016
Forward [1956-59]



F.I. Reynolds
guard // 1915-17

K-State's first All-American selection, earning first team honors from the Helms Foundation as a senior 1917... Lettered three seasons for the Aggies in 1915, 1916 and 1917 for coaches **Carl J. Merner** and **Zora G. Clevenger**... Helped K-State to its first-ever conference title (Missouri Valley) as a senior in 1917 with a 15-2 record, which included 13 straight wins to end the season.



Frank Groves
guard // 1935-37

Groves earned two All-America awards as a senior in 1937, including second team honors from the *Omaha World-Herald* and third team accolades from *Converse Yearbook*... He became the first three-time all-conference selection in basketball, earning it from the Big Six Conference from 1935-37... A three-time letterman from 1935-37 as well as a captain as a senior in 1937 for head coach **Frank Root**... Named to the K-State Athletics Hall of Fame in 2000.



Howard Shannon
guard // munday, texas // 1947-48

A star on K-State's first Final Four team in 1947-48, Shannon earned second team All-America honors from the Helms Foundation and First Team All-Big Seven honors in his first and only season... Nicknamed the "Silent Smoothie," legendary coach **Jack Gardner** called him "one of the greatest players I ever had"... The leading scorer (9.9 ppg.), he led the Wildcats to a series of program firsts in 1948, which included their first 20-win season, first NCAA Tournament appearance and first Big Seven regular-season and Holiday Tournament titles... Set a school record with 33 straight free throws made that stood until **Steve Henson** hit 48

in a row in 1988... Was chosen as the No. 1 pick in the 1949 NBA Draft by the Providence Steamrollers, earning NBA Rookie of the Year after averaging 13.4 points per game in 1948-49... Spent 10 years as an assistant coach at K-State for **Tex Winter** from 1954-63, helping the Wildcats to a Final Four in 1958 and six Big Seven/Eight titles... Was head coach at Virginia Tech from 1963-71, guiding the Hokies to their first NCAA Tournament in 1967... Named to the K-State Athletics Hall of Fame in 1998... Passed away on August 19, 1995.

Shannon's Career Statistics

YEAR	GP-GS	MIN	AVG	FG-A	PCT	3PT-A	PCT	FT-A	PCT	REB	AVG	PF-FO	A	TO	BLK	ST	PTS	AVG
1947-48	28-	---	---	109-	---	---	---	58-66	.879	---	---	54-	---	---	---	---	276	9.9



Rick Harman
forward // hoisington, kan. // 1946-50

A member of the school's first Final Four teams and a three-year letterman (1947-50), Harman earned first team All-America honors from *The Sporting News* and second team accolades from the Helms Foundation as a senior in 1950... He led the Wildcats to a tie for the 1950 Big Seven Conference title and a No. 14 ranking in The Associated Press poll with a 17-7 overall record... The leading scorer for the Wildcats in both 1949 and 1950, he played in 86 games in his career, scoring 757 points... Named to the All-Big Seven team as a junior in 1949... He was the second-leading scorer (9.4 ppg.) for the 1947-48 Final Four

team, which earned a number of program firsts, including first 20-win season, first NCAA Tournament appearance and its first championships in the Big Seven Conference and Holiday Tournament... Was taken in the sixth round of the 1950 NBA Draft by the Baltimore Bullets... Passed away on February 24, 2010.

Harman's Career Statistics

YEAR	GP-GS	MIN	AVG	FG-A	PCT	3PT-A	PCT	FT-A	PCT	REB	AVG	PF-FO	A	TO	BLK	ST	PTS	AVG
1946-47	23-	---	---	31-	---	---	---	37-63	.587	---	---	51-	---	---	---	---	99	4.3
1947-48	28-	---	---	88-	---	---	---	67-86	.779	---	---	81-	---	---	---	---	262	9.4
1948-49	11-	---	---	39-104	.375	---	---	47-68	.691	---	---	---	---	---	---	---	125	11.4
1949-50	24-	---	---	84-209	.402	---	---	103-135	.763	---	---	73-	---	---	---	---	271	11.2
Totals	86-	---	---	252-	---	---	---	254-352	.722	---	---	205-	---	---	---	---	757	8.8



Ernie Barrett
guard // wellington, kan. // 1948-51

Affectionately known as "Mr. K-State," Barrett enjoyed a storybook senior season in 1950-51, as he led the Wildcats to the NCAA Championship game, earned first team All-America honors from the Helms Foundation, *The Sporting News* and International News Service and played on the team that opened historic Ahearn Field House... He was also named second team All-America accolades from *Converse Yearbook* and *Look* magazine and third team honors from UPI as a senior... Barrett was the driving force behind K-State's only team to reach the NCAA title game, as the school posted a 25-4 overall record and captured both

the Big Seven regular-season and Holiday Tournament titles... Due to a shoulder injury he was unable to play in the championship game, which the Wildcats lost to Kentucky... A three-year letterman (1948-51), he scored 675 points in 77 career games... He was one of four Wildcats taken in the 1951 NBA Draft, as the Boston Celtics took Barrett with the seventh pick of the first round... He played two seasons (1953-54 and 1955-56) in Boston for legendary coach **Red Auerbach** before returning to K-State as an assistant coach... It would begin a long association with the university, which included a term as athletic director from 1969-75... He retired in 2007 after nearly 60 years in service to the university as a student-athlete, coach and administrator... Charter member of the K-State Athletics Hall of Fame in 1990... Selected to Kansas Sports Hall of Fame in 1996... Named to the school's 13-member All-Century Basketball Team in 2003... No. 22 jersey was honored in 2005... Passed away on April 21, 2023.

Barrett's Career Statistics

YEAR	GP-GS	MIN	AVG	FG-A	PCT	3PT-A	PCT	FT-A	PCT	REB	AVG	PF-FO	A	TO	BLK	ST	PTS	AVG
1948-49	24-	---	---	57-178	.320	---	---	22-36	.611	---	---	---	---	---	---	---	136	5.7
1949-50	24-	---	---	100-250	.400	---	---	41-63	.651	---	---	71-	---	---	---	---	241	10.0
1950-51	29-	---	---	127-307	.414	---	---	44-62	.710	---	---	89-	---	---	---	---	298	10.3
Totals	77-	---	---	284-735	.386	---	---	107-161	.627	---	---	160-	---	---	---	---	675	8.8



Dick Knostman
center // wamego, kan. // 1950-53

The first Wildcat to claim All-America honors twice in a career, Knostman was three-year letterman for legendary coach **Jack Gardner** from 1950-53... He helped guide the Wildcats to a 61-13 (.824) record, including three straight Top 10 finishes and runner-up finish at the 1951 NCAA Final Four... He is one of 12 Wildcats to be named a first team All-America, earning consensus honors from the Helms Foundation, *Look* magazine and the Newspaper Enterprises Association as a senior in 1953... He averaged 22.7 points in helping the Wildcats to a 17-4 record and a final ranking of No. 9 in the UPI and No. 12 in the

AP polls... He was also a second team All-American by the AP, UPI, *Colliers* and International News Services and fourth team All-American by *Converse Yearbook* as a senior... He first earned All-America accolades as a junior when he averaged 16.3 points in guiding K-State to a final ranking of No. 3 in the AP and No. 6 in the UPI polls... He was also selected a second team All-American by *Converse Yearbook* and to the AP third team as a junior... Chosen in the 1953 NBA Draft by the Syracuse Nationals... Named to the K-State Athletics Hall of Fame in 2003... Selected to Kansas Sports Hall of Fame in 2008... No. 33 jersey was honored in 2007... Passed away on March 16, 2022.

Knostman's Career Statistics

YEAR	GP-GS	MIN	AVG	FG-A	PCT	3PT-A	PCT	FT-A	PCT	REB	AVG	PF-FO	A	TO	BLK	ST	PTS	AVG
1950-51	29-	---	---	77-212	.363	---	---	63-111	.568	---	---	---	---	---	---	---	217	7.5
1951-52	24-	---	---	135-327	.413	---	---	120-177	.678	---	---	---	---	---	---	---	390	16.3
1952-53	21-	---	---	155-340	.456	---	---	166-253	.656	---	---	---	---	---	---	---	476	22.7
Totals	74-	---	---	367-879	.418	---	---	349-541	.645	---	---	---	---	---	---	---	1083	14.6



Jack Parr
center // richmond, va. // 1955-58

Known for his hook shot and a soft "face the basket" jumper, Parr was a three-year letterman for the Wildcats from 1955-58 for head coach **Tex Winter**... He helped guide K-State to two Big Seven Conference titles and a pair of NCAA Tournament appearances, including the 1958 Final Four... Parr was twice named an All-American in his distinguished career, earning second team honors from the Helms Foundation and *Converse Yearbook* as a junior in 1957 and third team accolades as senior in 1958 by the National Association of Basketball Coaches... He was also a three-time All-Big Seven selection from 1956-58... He burst onto

the scene in 1955-56 by averaging 17.4 points and 13.6 rebounds per game to help K-State win the Big Seven title and reach the Sweet 16... As a junior in 1957-58, Parr dominated the Big Seven by averaging 20.6 points and a school-record 14.5 rebounds per game en route to helping the Wildcats to the 1958 Final Four... Parr still ranks among the Top 10 in several school statistical categories, including first in both single season (14.5 rpg.) and career (12.7 rpg.) rebounding averages and second in career double-doubles (40)... He is the first and only Wildcat to post four 20-point and 20-rebound games in his career, while only three other players have done it more than once... He ranks second in single-season (340) and career (889) rebounds, while his 26 rebounds against Drake on Dec. 8, 1956 still place second all-time on the single-game chart... In addition, he ranks 20th on the all-time scoring list with 1,184 points... His most thrilling game came against Kansas in 1958 when Parr made one of the greatest defensive plays in school history, blocking All-American **Wilt Chamberlain** in the waning seconds to help K-State post a 79-75 win... Chosen in the 10th round of the 1958 NBA Draft by the Cincinnati Royals... He played one season professionally before turning to private business... Selected to the school's 13-member All-Century Basketball Team in 2003... Named to the K-State Athletics Hall of Fame in 2004... No. 33 jersey was honored in 2005... Passed away on January 4, 2015.



Parr's Career Statistics

YEAR	GP-GS	MIN	AVG	FG-A	PCT	3PT-A	PCT	FT-A	PCT	REB	AVG	PF-FO	A	TO	BLK	ST	PTS	AVG
1955-56	25-	---	---	153-373	.411	---	---	128-201	.637	340	13.6	96-8	---	---	---	---	434	17.4
1956-57	20-20	---	---	156-334	.467	---	---	99-151	.656	290	14.5	-6	---	---	---	---	411	20.6
1957-58	25-25	---	---	125-386	.324	---	---	89-142	.627	259	10.4	---	---	---	---	---	339	13.6
Totals	70-45	---	---	434-1093	.397	---	---	316-494	.640	889	12.7	-14	---	---	---	---	1184	16.9



Bob Boozar
forward // omaha, neb. // 1956-59

Considered to be the school's most decorated player, Boozar was the landslide vote-getter for the All-Century Basketball Team released in 2003 and remains the only Wildcat to be a two-time consensus first team All-American... A three-time letterman for legendary coach **Tex Winter**, he helped the school post a 62-15 overall record from 1956-59 with two conference titles and two NCAA Tournament appearances highlighted by the 1958 Final Four... A first team All-American in both 1957-58 and 1958-59, he averaged a double-double for his 77-game career with 21.9 points and 10.7 rebounds per game... He is one

of only two players (**Willie Murrell**) to average 20 points and 10 rebounds in a career... In addition to All-America honors, he was the first Wildcat to be named Big Eight Player of the Year (in both 1958 and 1959) and the second to earn first team all-conference three times... A native of Omaha, Neb., he averaged a then school-record 25.6 points per game as a senior en route to leading the school to the 1958-59 Big Eight regular-season title with a 14-0 mark and the No. 1 ranking in the final regular season poll... His single-season scoring mark stood for nearly 50 years until **Michael Beasley**, who also wore No. 30 on his jersey, averaged 26.2 points in 2007-08... It was common knowledge that when K-State was in trouble, the Wildcats would clear one side and provide a double-pick for a 20-foot Boozar jump shot... As one rival head coach once said, "I knew he would shoot, my players knew he would shoot, the good Father above knew he was going to shoot, but we couldn't do anything about it"... Although he played more than 50 years ago, he still ranks among numerous Top 10 lists for single-game, single-season and career records at K-State, including first in career 20-point games (45) and career double-doubles (42), second in career scoring average (21.9 ppg.) and 30-point games (10), fourth in career rebounds (824) and sixth in career points (1,685)... He still owns the all-time marks for free throws made (529) and attempted (702), while his 23 makes (on 26 attempts) against Purdue on Dec. 1, 1958 remains No. 1 on the chart for the most free throws made in school history... The first Wildcat to play on an Olympic team, he was part of the gold-medal winning 1960 U.S. Olympic team that was enshrined into the Naismith Basketball Hall of Fame in 2010... Touted as the greatest team in Olympic history, the 1960 U.S. squad went a perfect 8-0 in winning gold in Rome, averaging 101.9 points a game and posting an average margin of victory of 42.4 points... Selected with the No. 1 pick of the 1959 NBA Draft by the Cincinnati Royals, he went on to play 11 seasons (1959-71) in the NBA for six teams, leading the Milwaukee Bucks to the 1971 NBA title in his final season... He scored 12,964 points (14.8 ppg.) on 46.2 percent shooting during his pro career with 7,119 rebounds and 1,237 assists in 874 games... Charter member of the K-State Athletics Hall of Fame in 1990... Selected to Kansas Sports Hall of Fame in 1996... No. 30 jersey was honored in 2005... Selected to the National Collegiate Basketball Hall of Fame in 2016... Passed away on May 18, 2012.



Boozar's Career Statistics

YEAR	GP-GS	MIN	AVG	FG-A	PCT	3PT-A	PCT	FT-A	PCT	REB	AVG	PF-FO	A	TO	BLK	ST	PTS	AVG
1956-57	23-23	---	---	136-306	.444	---	---	178-229	.777	237	10.3	75-	---	---	---	---	450	19.6
1957-58	27-27	---	---	195-441	.442	---	---	154-215	.716	281	10.4	106-11	---	---	---	---	544	20.1
1958-59	27-27	---	---	247-568	.435	---	---	197-258	.764	306	11.3	89-4	---	---	---	---	691	25.6
Totals	77-77	---	---	578-1315	.440	---	---	529-702	.754	824	10.7	270-15	---	---	---	---	1685	21.9



Roy DeWitz
guard/forward // barrington, ill. // 1955-58

Described as that "other player" at K-State when **Bob Boozar**, **Jack Parr** and **Wally Frank** were garnering all the headlines from 1955-58, DeWitz earned honorable mention All-American honors from United Press as a senior in 1958, along with First Team All-Big Seven honors... The captain and starting guard for the 1958 Final Four squad, he led the Wildcats to the Big Seven title and a No. 3 ranking in The Associated Press poll with a 22-5 record as a senior... Described as "the hustling heart of our ball club," by **Tex Winter**, he was considered by many as one of the best defensive players in the nation... DeWitz played a key role in a

double-overtime win over Kansas and **Wilt Chamberlain** in February 1958, leading both squads in rebounding with 14 in a zone defense to stop Chamberlain... He was unanimously selected as the team's "Most Inspirational Player" in 1957, becoming the first junior to be awarded that honor... In all, he played in 68 games, scoring 615 career points and leading the team to a pair of Big Seven titles and two NCAA Tournament appearances with a 54-21 record... Was taken in the third round of the 1958 NBA Draft by the Detroit Pistons, but never played opting to become a teacher and coach at Manhattan High School... Spent two years as an assistant to Winter at K-State from 1964-66 before serving one season as head coach at Augustana (S.D.) College from 1966-67, and three years as an assistant to **Norm Stewart** at Missouri from 1967-70... Selected to the K-State Athletics Hall of Fame in 2013.

DeWitz's Career Statistics

YEAR	GP-GS	MIN	AVG	FG-A	PCT	3PT-A	PCT	FT-A	PCT	REB	AVG	PF-FO	A	TO	BLK	ST	PTS	AVG
1955-56	18	---	---	51-143	.357	---	---	47-72	.653	95	5.3	---	---	---	---	---	149	8.3
1956-57	23-23	---	---	84-248	.339	---	---	82-124	.661	139	6.0	---	---	---	---	---	250	10.9
1957-58	27-27	---	---	71-227	.313	---	---	74-100	.740	149	5.5	---	---	---	---	---	216	8.0
Totals	68-50	---	---	206-618	.333	---	---	203-306	.663	383	5.6	---	---	---	---	---	615	9.0



Mike Wroblewski
center // south bend, ind. // 1959-62

The leading scorer for one of the best K-State teams not to win a conference title, Wroblewski was named a second team All-American by *The Sporting News* as well as first team All-Big Eight as a senior in 1962... After averaging 7.3 points as a sophomore and 6.1 points as a junior, the center had a senior season to remember, averaging 19 points and 8.5 rebounds for a Wildcat squad that posted a 22-3 overall record, including a 12-2 mark in Big Eight play, and finished No. 6 in The Associated Press poll... His 46 points against Kansas on Feb. 7, 1962 still ranks as the third-highest total by a Wildcat in school history and is the most ever in a conference game... Still holds conference game marks for field goals made (17) and attempted (34) with that effort vs. the Jayhawks... A three-year letterman for head coach **Tex Winter** from 1959-62, he led the Wildcats to one of their best stretches in school history with a cumulative 60-18 record that included two Big Eight titles and the 1961 Midwest Regional Final... He played in 77 career games, collecting 822 points (10.7 ppg.) and 416 rebounds (5.4 rpg.)... Was taken in the fifth round of the 1962 NBA Draft by the Cincinnati Royals while he was also taken in the ABA Draft by the Kansas City Bulls... Selected to the K-State Athletics Hall of Fame in 2020.

Wroblewski's Career Statistics

YEAR	GP-GS	MIN	AVG	FG-A	PCT	3PT-A	PCT	FT-A	PCT	REB	AVG	PF-FO	A	TO	BLK	ST	PTS	AVG
1959-60	25-12	---	---	71-185	.384	---	---	40-69	.580	87	3.5	49-2	---	---	---	---	182	7.3
1960-61	27-5	---	---	68-196	.347	---	---	30-54	.556	117	4.3	67-2	---	---	---	---	166	6.1
1961-62	25-25	---	---	183-476	.385	---	---	108-148	.730	212	8.5	88-	---	---	---	---	474	19.0
Totals	77-42	---	---	322-857	.376	---	---	178-271	.657	416	5.4	204-	---	---	---	---	822	10.7



Willie Murrell
guard // taft, okla. // 1962-64

One of just 11 players to earn first team All-America honors, Murrell was a two-year letterman for head coach **Tex Winter** from 1962-64... He guided the Wildcats to a 38-16 record, including a pair of Big Eight titles and a Final Four appearance in 1964... Transferred to K-State after two years at Eastern Oklahoma A&M (1960-62)... Murrell is one of just six players in school history to average a double-double for his career and one of just two (along with **Bob Boozar**) to average 20 points and 10 rebounds, averaging 20.6 points and 10.7 rebounds in 54 career games... His career averages in scoring and rebounding still rank among the top-5 in school history, including third in rebounding (10.7 rpg.) and fifth in scoring (20.6 ppg.)... He was twice named an All-American during his record-setting senior season in 1964, including earning first team honors from the Helms Foundation and second team accolades from *Converse Yearbook*... He averaged 22.3 points and 11.1 rebounds per game as a senior in guiding the Wildcats to a 22-7 overall record, the Big Eight regular-season and Holiday championships and the 1964 Final Four... He earned 25.3 points during the run to the Final Four, including a 29-point, 13-rebound effort in the semifinals against UCLA en route to earning recognition to the All-Midwest Regional Tournament team and the All-Final Four squad... He is the only player to record a double-double in a Final Four game and the only one ever named to an All-Final Four team... His 29 points against the Bruins are the most by a Wildcat in a Final Four game... He still ranks among the top 10 in 20 single-game, season and/or career statistical categories in school history... His 1,112 points are the second-most among junior college transfers... Selected in the fourth round of the 1964 NBA Draft by the St. Louis Bombers... Selected to the Kansas Sports Hall of Fame in 2012... No. 44 jersey was honored in 2009... Passed away on December 6, 2018.

Murrell's Career Statistics

YEAR	GP-GS	MIN	AVG	FG-A	PCT	3PT-A	PCT	FT-A	PCT	REB	AVG	PF-FO	A	TO	BLK	ST	PTS	AVG
1962-63	25-25	---	---	181-405	.447	---	---	102-149	.685	255	10.2	64-0	---	---	---	---	464	18.6
1963-64	29-29	---	---	251-536	.468	---	---	146-192	.760	321	11.1	68-	---	---	---	---	648	22.3
Totals	54-54	---	---	432-941	.459	---	---	248-341	.727	576	10.7	132-	---	---	---	---	1112	20.6



Steve Mitchell
center // oklahoma city, okla. // 1970-73

The "Big Kid" as he was called, Mitchell was the center on the Wildcats' back-to-back Big Eight Championship teams in the 1972 and 1973, earning first team All-America honors from the Helms Foundation as a senior... A three-year letterman for head coach **Jack Hartman** from 1970-73, he led K-State to consecutive NCAA Midwest Regional Finals and a 42-14 record his junior and senior seasons... During his All-America season in 1973, he averaged a near double-double (15.1 ppg., 8.9 rpg.) for a Wildcat squad that posted a 23-5 overall record, including a 12-2 mark in Big Eight play, and a No. 9 ranking in The Associated Press poll... He made an immediate impact for first-year head coach **Jack Hartman** in 1970-71, averaging a team-best 14.3 points with 8.1 rebounds as a sophomore en route to earning Big Eight Newcomer of the Year honors in 1971... As a junior, he was one of four players to average double figures for the 1971-72 Big Eight Champions... Scored 1,079 points in his career, as he connected on 52.3 percent of his field goals in his 82-game career and still ranks among the Top 10 in rebounding (649) and career double-digit rebounding games (26)... He is one of 13 players to score 1,000 points and collect 500 rebounds in a career... Was taken in the third round of the 1973 NBA Draft by the Phoenix Suns... He played professionally in Europe before his tragic death at 27 while playing in Italy in 1978.

Mitchell's Career Statistics

YEAR	GP-GS	MIN	AVG	FG-A	PCT	3PT-A	PCT	FT-A	PCT	REB	AVG	PF-FO	A	TO	BLK	ST	PTS	AVG
1970-71	26-21	---	---	139-283	.491	---	---	93-138	.674	211	8.1	96-8	---	---	---	---	371	14.3
1971-72	28-12	---	---	107-210	.509	---	---	69-114	.605	188	6.7	78-3	---	---	---	---	283	10.1
1972-73	28-28	---	---	182-325	.560	---	---	61-88	.693	250	8.9	102-9	---	---	---	---	425	15.2
Totals	82-61	---	---	428-818	.523	---	---	223-340	.656	649	7.9	276-20	---	---	---	---	1079	13.2



Chuckie Williams
guard // columbus, ohio // 1972-76

One of the school's most potent scorers, Williams became just the second Wildcat to collect first team All-America honors twice in a career, earning the recognition from the Helms Foundation as a junior and senior in 1975 and 1976... A four-year letterman for head coach **Jack Hartman** from 1972-76, where he helped K-State to 82 wins, two NCAA Elite Eight appearances and the 1973 Big Eight regular-season title... Part of the "Purple Pop Guns" tandem, along with **Mike Evans**, which paced K-State in scoring during the 1974-75 and 1975-76 seasons... After averaging just 5.3 points as a sophomore, he made one of the

biggest scoring jumps in school history the following season as he paced the Wildcats in scoring at 22.1 points per game en route to guiding K-State to a 20-9 record and the 1975 Elite Eight as a junior... He again averaged 20 points (20.9 ppg.) as a senior in helping the Wildcats to another 20-win season and the NIT in 1976 en route to earning first team All-America accolades from the Helms Foundation and second team honors from *Basketball Weekly*, *Converse Yearbook* and *The Sporting News*... He enjoyed two of his more impressive scoring nights as a junior with a then-school record 47 points against Holy Cross on December 5, 1975 and a 35-point effort in an overtime loss to Syracuse in the East Regional Final on March 22, 1975... He held the single-game scoring mark for 19 years before it was eclipsed by **Askia Jones'** 62-point effort vs. Fresno State in 1994, while his 35 points were the most by a Wildcat in a NCAA Tournament game before **Jacob Pullen** eclipsed the mark with 38 in 2011... He still ranks among the top 10 in a number of single-game, season and/or career categories in school history, including tops in field goals made (22) and attempted (42) in a game and season field goals attempted (594)... Was taken in the first round of the 1976 NBA Draft by the Cleveland Cavaliers... Named to the All-Century Basketball Team in 2003... Selected to the K-State Athletics Hall of Fame in 2006... Chosen to the Kansas Sports Hall of Fame in 2014... No. 10 jersey was honored in 2006.



Williams' Career Statistics

YEAR	GP-GS	MIN	AVG	FG-A	PCT	3PT-A	PCT	FTA	PCT	REB	AVG	PF-FO	A	TO	BLK	ST	PTS	AVG
1972-73	1-0	---	---	0-1	.000	---	---	0-0	.000	0	0.0	0-0	---	---	---	---	0	0.0
1973-74	26-1	---	---	61-153	.399	---	---	17-21	.810	42	1.6	30-0	---	---	---	---	139	5.3
1974-75	29-29	---	---	290-594	.488	---	---	60-73	.822	111	3.8	65-0	---	---	---	---	640	22.1
1975-76	28-28	---	---	270-572	.472	---	---	45-61	.738	71	2.5	52-1	---	---	---	---	585	20.9
Totals	84-58	---	---	621-1320	.470	---	---	122-155	.787	224	2.7	147-1	---	---	---	---	1364	16.2



Mike Evans
guard // goldsboro, n.c. // 1974-78

The first player in school history to total 2,000 career points, including the second-most with 2,115, Evans earned first team All-America honors from the Helms Foundation and third team accolades from The Associated Press as a senior in 1978... A four-year letterman for head coach **Jack Hartman** from 1974-78, he helped guide the Wildcats to 82 wins, three postseason appearances and the 1977 Big Eight regular season and tournament titles... The team's leading scorer in 1977 and 1978, he averaged 19.1 points during his All-America campaign his senior season... As a junior in 1977, he averaged 18.3 points as the Wildcats

captured both the Big Eight regular-season and tournament titles and a trip to the Midwest Regional Final... He was the team's second-leading scorer as a freshman and sophomore, teaming with **Chuckie Williams** to form the "Purple Pop Guns" tandem, which averaged nearly 40 points per game during the 1974-75 and 1975-76 seasons... He is one of three players (joining **Bob Boozer** and **Lon Kruger**) in school history to be named Big Eight Player of the Year twice (1977, 1978)... He earned first team all-conference honors three times (1976, 1977, 1978)... He still places among the Top 10 in a number of single-game, season and/or career categories in school history, including tops in career field goals made (890) and field goals attempted (1,810), second in career scoring (2,115) and third in career double-digit scoring games (93) and career 20-point games (40)... He is the only Wildcat to score 500 or more points in three separate seasons... Was taken in the first round of the 1978 NBA Draft by the Denver Nuggets, playing nine seasons in the NBA... He served in various capacities with the Nuggets, including serving as interim coach in 2001-02... Selected to the K-State Sports Hall of Fame in 1998... Named to the school's All-Century Basketball Team in 2003... Chosen to the Kansas Sports Hall of Fame in 2005... No. 12 jersey was honored in 2006.



Evans' Career Statistics

YEAR	GP-GS	MIN	AVG	FG-A	PCT	3PT-A	PCT	FTA	PCT	REB	AVG	PF-FO	A	TO	BLK	ST	PTS	AVG
1974-75	29-28	---	---	213-446	.478	---	---	66-81	.815	103	3.6	54-1	---	---	---	---	492	17.0
1975-76	28-28	---	---	216-425	.508	---	---	70-82	.854	94	3.4	64-0	---	---	---	---	502	17.9
1976-77	31-31	---	---	227-468	.485	---	---	112-145	.772	110	3.5	66-1	91	---	---	---	566	18.3
1977-78	29-29	---	---	234-471	.497	---	---	87-120	.725	86	3.0	62-1	91	---	---	---	555	19.1
Totals	117-116	---	---	890-1810	.492	---	---	335-428	.783	393	3.4	246-3	182	---	---	---	2115	18.1



Rolando Blackman
guard // brooklyn, n.y. // 1977-81

One of just three players to earn first team All-America honors in consecutive seasons, Blackman was a four-year letterman for head coach **Jack Hartman** from 1977-81, guiding the Wildcats to an 80-41 (.661) record, including two NCAA Tournament appearances and the Big Eight tournament title in 1980... The school's No. 3 all-time scorer with 1,844 points, he was selected as a first team All-American as a senior in 1980-81 when he was chosen to the Helms Foundation, *The Sporting News*, *Converse Yearbook* and John R. Wooden Award teams in helping K-State to a 24-win season and the West Regional Final... He

first earned All-America accolades as a junior in guiding the Wildcats to 22 wins, the 1980 Big Eight Tournament crown and the NCAA Tournament... He was named to the first team by the Helms Foundation and *The Sporting News*, second team by *Basketball Weekly* and *Basketball Times* and third team by The Associated Press in 1980... He is one of four players (along with **Bob Boozer**, **Mike Evans** and **Lon Kruger**) to be named Big Eight Player of the Year, earning the honor in 1980, and the only two-time conference Defensive Player of the Year (1979, 1980)... The only player to earn all-league honors all four seasons, including one of three players (joining Boozer and **Jack Parr**) to earn first team accolades three times (1979, 1980, 1981)... He still ranks among the school's Top 10 in a number of statistical categories, including second in career double-digit scoring games (100) and career field goals made (755)... Averaged 15.2 points on 51.7 percent shooting in 121 career games, leading the team scoring for three straight seasons... Was taken in the first round of the 1981 NBA Draft by the Dallas Mavericks... He played 13 seasons in the NBA, including 11 with the Mavericks... The four-time NBA All-Star played with Dallas from 1981-92 and ranks second on the all-time scoring list with 16,643 points... He had his number 22 jersey retired by the Mavericks on March 11, 2000... Has served in various capacities in the Dallas front office, including his current post as vice president of corporate relations... Selected as a member of the K-State Sports Hall of Fame in 1995... Chosen to the Kansas Sports Hall of Fame in 1998... Named to the 13-member All-Century Basketball Team in 2003... No. 25 jersey was honored in 2007... Became the first Wildcat player inducted into the National Collegiate Basketball Hall of Fame in 2015.



Blackman's Career Statistics

YEAR	GP-GS	MIN	AVG	FG-A	PCT	3PT-A	PCT	FTA	PCT	REB	AVG	PF-FO	A	TO	BLK	ST	PTS	AVG
1977-78	29-24	---	---	127-269	.472	---	---	61-93	.656	187	6.5	56-0	45	---	---	---	315	10.9
1978-79	28-28	---	---	200-392	.510	---	---	83-113	.735	110	3.9	46-0	79	---	---	---	483	17.3
1979-80	31-31	---	---	226-419	.540	---	---	100-145	.690	145	4.7	50-1	94	---	---	---	552	17.8
1980-81	33-33	---	---	202-380	.532	---	---	90-115	.783	165	5.0	62-1	102	---	---	---	494	15.0
Totals	121-116	---	---	755-1460	.517	---	---	334-466	.717	607	5.0	214-2	320	---	---	---	1844	15.2



Ed Nealy
forward // bonner springs, kan. // 1978-82

The only Wildcat to earn All-America honors on and off the court, Nealy was an honorable mention All-America selection by The Associated Press as a senior in 1982 to go with his second team Academic All-America honors... He averaged 11.3 points on 53.8 percent shooting with 8.7 rebounds as a senior in helping K-State to a 23-win season and the 1982 NCAA Midwest Regional Semifinals... A four-year letterman for **Jack Hartman** from 1978-82, he led the Wildcats to 85 wins, three NCAA Tournament appearances, including the 1981 West Regional Final, and the 1980 Big

Eight Tournament title... A three-time All-Big Eight selection, he was the 1979 Newcomer of the Year after averaging 10.2 points and 8.2 rebounds as a freshman... Earned second team Academic All-America distinction as a junior in 1981... One of the greatest rebounders in school history, he is the only Wildcat to total more than 1,000 career points and rebounds... His 1,069 career rebounds still rank first in school history and third in Big Eight history... He places first in career double-digit rebounding games (45) and third in career double-doubles (34), while he is the only Wildcat to lead the team in rebounding four consecutive seasons... Was taken in the eighth round of the 1982 NBA Draft by the Kansas City Kings... He played 10 seasons in the NBA with five different teams, including winning a pair of world championships with the Chicago Bulls in 1991 and 1993... He scored 1,451 points in his NBA career on 49.8 percent shooting with 1,799 rebounds... Named to the school's 13-member All-Century Basketball Team in 2003... Selected as a member of the K-State Sports Hall of Fame in 2006... Chosen to the Kansas Sports Hall of Fame in 2014.



Nealy's Career Statistics

YEAR	GP-GS	MIN	AVG	FG-A	PCT	3PT-A	PCT	FTA	PCT	REB	AVG	PF-FO	A	TO	BLK	ST	PTS	AVG
1978-79	28-24	---	---	115-266	.432	---	---	56-71	.789	230	8.2	75-1	47	---	---	---	286	10.2
1979-80	31-30	---	---	114-243	.469	---	---	76-105	.724	270	8.7	76-0	71	---	---	---	304	9.8
1980-81	33-33	---	---	152-289	.526	---	---	59-82	.720	301	9.1	78-2	77	---	---	---	363	11.0
1981-82	31-31	---	---	138-243	.568	---	---	75-122	.615	268	8.7	67-1	75	---	---	---	351	11.3
Totals	123-118	---	---	519-1041	.499	---	---	266-380	.700	1069	8.7	296-4	270	---	---	---	1304	10.6



Mitch Richmond
forward // fort lauderdale, fla. // 1986-88


One of the more recognizable players in school history, Richmond earned consensus second team All-America honors as a junior in 1988, becoming the school's first consensus selection in nearly 30 years... During his All-America season, he led K-State to a then school-record tying 25-wins, a second-place finish in the Big Eight and a rousing trip through the NCAA Tournament that led the Wildcats to an appearance in the Elite Eight... Averaged 22.6 points on 51.4 percent shooting in 1987-88 with 6.3 rebounds and 3.7 assists en route to earning second team All-America distinction from UPI, *Basketball Weekly*, *The*

Sporting News and U.S. Basketball Writers of America (USBWA) and third team from *The Associated Press* and *Basketball Times*... A highly-regarded community college transfer from Moberly (Mo.) Junior College, he was the Wildcats' second-leading scorer (18.6 ppg.) as a sophomore in 1986-87, guiding the school to its first 20-win season and NCAA Tournament appearance in five years... Led K-State to 45 wins in his two-year career with a pair of NCAA Tournament appearances and a trip to the 1988 NCAA Midwest Regional Final... His 1,327 points are the most by a player in a two-year career, while his 786 points as a junior in 1987-88 rank second on the single season list... Still ranks among the school's Top 10 in a number of single-game, season and career categories, including fourth in career scoring average (20.7 ppg.) and 20-point games (34) and fifth in 30-point games (7)... Was taken in the first round of the 1988 NBA Draft by the Golden State Warriors... Played 14 seasons in the NBA with Golden State (1988-91), Sacramento (1991-98), Washington (1998-2001) and Los Angeles (2001-02), winning the 2002 NBA title with the Lakers... 1989 NBA Rookie of the Year... Six-time NBA All-Star, including MVP in 1995, and a five-time All-NBA selection... One of just a few players in NBA history to average 21.0 or more points in each of his first 10 seasons... Scored more than 20,000 points in his NBA career... Had his number 2 jersey retired by the Kings on December 5, 2003... Two-time Olympian, winning a bronze in 1988 and a gold with the "Dream Team" in 1996... Selected as a member of the K-State Sports Hall of Fame in 1998... Named to the 13-member All-Century Basketball Team in 2003... No. 23 jersey was honored in 2009... Selected to the Naismith Memorial Basketball Hall of Fame in 2014.



Richmond's Career Statistics

YEAR	GP-GS	MIN	AVG	FG-A	PCT	3PT-A	PCT	FTA	PCT	REB	AVG	PF-FO	A	TO	BLK	ST	PTS	AVG
1986-87	30-28	964	32.1	201-450	.447	39-108	.361	118-155	.761	170	5.7	79-2	80	82	13	38	559	18.6
1987-88	34-34	1200	35.3	268-521	.514	46-98	.469	186-240	.775	213	6.3	77-3	125	115	13	23	768	22.6
Totals	64-62	2,164	33.8	469-971	.483	85-206	.413	304-395	.770	383	6.0	156-5	205	197	26	61	1327	20.7



Steve Henson
guard // mcpherson, kan. // 1986-90

The first player to lead K-State to four consecutive NCAA Tournaments, Henson earned honorable mention All-America honors as a junior in 1989 from *The Associated Press*... Filling the scoring void left by **Mitch Richmond**, he led the Wildcats in scoring as both a junior and senior, including an 18.5-points per game average during his All-America season to go with 4.7 assists... Was twice named All-Big Eight, including first team in 1989... A tenacious competitor who was once called

"K-State's stick of dynamite..." Considered the program's greatest point guard, he broke 21 school records and etched his name among the Top 10 in 41 categories... Still owns school career marks in four categories, including assists (582), free throw percentage (90.0), minutes played (4,474) and consecutive starts (118)... Ranks in the Top 5 of several other categories, including 3-point field goals made (240), free throws made (361), steals (190) and assist-to-turnover ratio (1.98)... His 1,655 career points ranks seventh on the school's all-time scoring list... Remembered best for shooting free throws like a machine, once making a school-record 48 in a row... Holds the career record for free throw percentage at 90 percent (361-of-401) and owns three of the four single-season records, including a school-record and nation-leading 92.5 percent (111-of-120) in 1987-88... Holds the single-game mark by making all 17 attempts vs. Iowa State on February 24, 1988... The record-holder for free throw percentage by a sophomore (92.5) and junior (92.0)... Was taken in the second round of the 1990 NBA Draft by the Milwaukee Bucks, playing seven years...



Named to the school's 13-member All-Century Basketball Team in 2003... Selected as a member of the K-State Sports Hall of Fame in 2013... Joined the coaching ranks becoming an assistant to his college coach **Lon Kruger** at Illinois, UNLV and Oklahoma before the assuming the head coaching reins at UTSA in 2016.

Henson's Career Statistics

YEAR	GP-GS	MIN	AVG	FG-A	PCT	3PT-A	PCT	FTA	PCT	REB	AVG	PF-FO	A	TO	BLK	ST	PTS	AVG
1986-87	31-22	950	30.6	75-190	.395	26-64	.406	57-69	.826	63	2.0	91-2	114	70	2	50	233	7.5
1987-88	34-34	1243	36.6	79-184	.429	42-83	.506	111-120	.925	81	2.4	70-1	186	71	7	35	311	9.1
1988-89	30-30	1123	37.4	192-413	.465	79-177	.446	92-100	.920	81	2.7	69-1	141	80	0	43	555	18.5
1989-90	32-32	1158	36.2	181-406	.446	93-213	.437	101-112	.902	85	2.7	81-0	141	73	0	62	556	17.4
Totals	127-118	4,474	35.2	527-1193	.442	240-537	.447	361-401	.900	310	2.4	311-4	582	294	9	190	1655	13.0



Michael Beasley
forward // washington, d.c. // 2007-08

Perhaps the greatest one-year player in school history, Beasley became the 11th and most recent first team All-American during the 2007-08 campaign, as he posted the third-most points (866) and second-most rebounds (408) by a freshman in NCAA history... Led the Wildcats to a 21-win campaign and their first NCAA Tournament in 12 seasons in his lone season... Just the second consensus first team All-American in school history and the first since **Bob Boozer** earned the recognition in back-to-back seasons in 1958 and 1959... Selected for first

team honors by *The Associated Press* (unanimous), John R. Wooden Award, National Association of Basketball Coaches (NABC)/State Farm, *CBS Sports.com*, *Rivals.com*, *Sports Illustrated*, *The Sporting News*, *ESPN.com*, *Dick Vitale*, U.S. Basketball Writers Association (USBWA) and *CollegeInsider.com*... Became the first player in school history to be named National Player of the Year when he was named for the honor by *CBS Sports.com* and *Rivals.com*, while he was runner-up for the John R. Wooden and Naismith Player of the Year trophies... Consensus 2007-08 National Freshman of the Year, earning the distinction from *CBS Sports.com*, *Rivals.com*, *CollegeHoops.net*, *CollegeInsider.com*, *The Sporting News* and USBWA... The recipient of the 2008 Pete Newell Big Man of the Year given annually to the nation's top Big Man by the NABC... Swept most major Big 12 accolades, earning Phillips 66 Player and Freshman of the Year trophies as well as consensus First Team All-Big 12 honors from the league coaches and AP and Phillips 66 Big 12 All-Rookie Team accolades... Named Phillips 66 Big 12 Player (three) and/or Rookie (eight) of the Week honors a combined 11 times... Led the nation in 40-point games (3), 30-point, 10-rebound (13), 20-point, 10-rebound games (22), rebounding average (12.4 rpg.) and double-doubles (28)... Broke the NCAA freshman mark for double-doubles and was just the 11th player in NCAA Division I history to post 28 or more double-doubles in a single season... Set 30 school career (3), single-season (13) and freshman records (14) and 17 Big 12 single-game (6), single-season (9) and freshman (2) marks... Among his school record are single-season points (866), scoring average (26.2 ppg.), 30-point games (13), 20-point games (26), double-doubles (28), rebounds (408), double-digit rebounds (29), field goals (307) and free throws (216)... Became the third freshman in NCAA history to lead the nation in rebounding... Was taken in the first round of the 2008 NBA Draft by the Miami Heat, playing 11 NBA seasons for seven teams, most recently the L.A. Lakers in 2018-19... Won the "Too Hard to Guard" award while playing in the BIG3 Tournament, where he averaged 21.6 points per game in 2023.



Beasley's Career Statistics

YEAR	GP-GS	MIN	AVG	FG-A	PCT	3PT-A	PCT	FTA	PCT	REB	AVG	PF-FO	A	TO	BLK	ST	PTS	AVG
2007-08	33-33	1041	31.5	307-577	.532	36-95	.379	216-279	.774	408	12.4	85-1	38	95	54	42	866	26.2



Bill Walker
forward // huntington, w.va. // 2006-08

Often overshadowed by the play of All-American **Michael Beasley**, Walker earned Freshman All-American honors from *CBS Sports.com*, *CollegeHoops.net* and *CollegeInsider.com* during the 2007-08 season... Led the Wildcats to a 21-win campaign and their first NCAA Tournament in 12 seasons in his redshirt freshman season... He ranked second to Beasley in a number of categories, including scoring (16.1 ppg.), 3-point games (2), 20-point games (9), rebounding (6.3 rpg.), double-doubles (4), blocks (17) and free throws (101)... One of just five Big 12 players to rank in the Top 10 in scoring, rebounding and field goal percentage, including one of three freshmen... Teamed with Beasley to form the fourth-best scoring tandem in the nation at 42.3 points per game, which was the best scoring average by a tandem in both school and Big 12 history... Named to several all-conference teams, including third team by the league coaches and *The Associated Press*... Played five seasons in the NBA for three teams before pursuing a career overseas.

Walker's Career Statistics

YEAR	GP-GS	MIN	AVG	FG-A	PCT	3PT-A	PCT	FTA	PCT	REB	AVG	PF-FO	A	TO	BLK	ST	PTS	AVG
2006-07	6-5	139	23.2	26-65	.400	0-0	.000	16-24	.667	27	4.5	17-1	5	11	0	4	68	11.3
2007-08	31-28	846	27.3	181-389	.465	35-114	.307	101-137	.737	196	6.3	101-3	59	81	17	27	498	16.1
Totals	37-33	985	26.6	207-454	.456	35-123	.285	117-161	.727	223	6.0	118-4	64	92	17	31	566	15.3



Denis Clemente

guard // bayamon, puerto rico // 2008-10

A transfer from Miami (Fla.), Clemente played two seasons at K-State (2008-10), earning fourth team All-America honors from FOXSports.com as a senior in helping the Wildcats to a school-record 29 wins and its first Elite Eight in 22 seasons in 2009-10... Averaged 16.6 points during his All-American season to go with 4.2 assists per game... Led the team in minutes (34.7), field goals (213) and assists (154), while was second in scoring, double-figure scoring games (34), 20-point games (11) and 3-pointers (88)... Named to the NCAA West Regional All-Tournament team during the Wildcats' run to the Elite Eight, averaging a

team-best 21.5 points against Xavier and Butler... Averaged 19.8 points during the four-game NCAA Tournament run, leading the Wildcats in scoring vs. North Texas and Butler and dishing the team highs in three of the four games... Selected to the Phillips 66 Big 12 Championship All-Tournament team after averaging 17.7 points and 7.0 assists per game in guiding the team to its first-ever Championship game... Made an impact as a junior in 2008-09, leading the Wildcats in scoring (15.0 ppg.) and assists (3.5 app.) en route to a 22-win season and a trip to the NIT... Named the 2009 Phillips 66 Big 12 Newcomer of the Year... Tied a then Big 12 single-game record and Erwin Center record with 44 points in a win at Texas on January 31, 2009... Led K-State to a 51-20 record his two-year career, including a 20-12 mark in Big 12 play... Twice named Second Team All-Big 12... Scored 1,093 points in 69 career games, which ranks third by a transfer... One of six Wildcats to top 1,000 career points in a two-year career... Has played professionally all over the world, including most recently in Puerto Rico.

Clemente's Career Statistics

YEAR	GP-GS	MIN	AVG	FG-A	PCT	3PT-A	PCT	FT-A	PCT	REB	AVG	PF-FO	A	TO	BLK	ST	PTS	AVG
2008-09	32-32	55.2	29.8	167-412	.405	59-161	.366	87-109	.798	78	2.4	76-1	112	84	0	27	480	13.0
2009-10	37-37	128.4	34.7	213-526	.405	88-253	.341	99-133	.744	88	2.4	78-1	154	72	4	40	613	16.6
Totals	69-69	223.6	32.4	380-938	.405	147-419	.351	186-242	.769	166	2.4	154-2	266	156	4	67	1093	15.8



Jacob Pullen

guard // maywood, ill. // 2007-11

The school's all-time leading scorers (2,132 points) and first three-time team captain, Pullen earned All-American status twice in his distinguished playing career, first as a junior in 2010 and lastly as a senior in 2011... He first won All-America honor as a third team selection from *The Sporting News* and an honorable mention pick from The Associated Press in 2010 after helping the Wildcats total a school-record 29 wins and their first

trip to the Elite Eight in 22 seasons... He repeated his third team honors as a senior in 2011 from the AP, National Association of Basketball Coaches (NABC)/State Farm, *The Sporting News* and *Yahoo! Sports* after guiding the Wildcats to a 23-win season and the NCAA Tournament... Became just the third player in school history to be selected a John R. Wooden Award All-American and one of just 10 players nationally... Captured the Frances Pomeroy Naismith Award, as the best player under 6-foot by the Naismith Memorial Basketball Hall of Fame in 2011... Averaged a team-best 20.2 points during his All-American senior season on 42.6 percent shooting, including 38.1 percent from 3-point range, with 3.7 assists, 2.9 rebounds and 1.6 steals per game... Led the Wildcats in 15 categories, including scoring, double-digit scoring (29), 30-point games (2), 20-point games (17)... His 38 points against Wisconsin in the NCAA Southeast Regional Third Round on March 19, 2011 were the most by a Wildcat in a NCAA Tournament contest... Set the career scoring mark with his 38 vs. the Badgers... Averaged a team-best 19.3 points during his All-American junior campaign with 3.4 assists, 2.6 rebounds and 1.8 steals per game... Led the Wildcats in eight categories in 2010 and became just the fourth player to top 700 points in a single season... Selected to the NCAA West Regional All-Tournament Team after averaging 21 points in games with Xavier and Butler... Named to Phillips 66 Big 12 Championship All-Tournament team after averaging a team-best 19.3 points in helping the Wildcats to the Championship game... Registered 37 consecutive double-digit scoring games, which is the longest single-season streak and the second-longest in school history... His 110 3-point field goals tied Askia Jones for the most in a single season at K-State... A three-time All-Big 12 selection, including first team in 2010 and 2011, while he was twice named to the All-Defensive Team... Became the second Wildcat (joining Mike Evans) and the sixth Big 12 player to eclipse 2,000 career points... Ranks in the Top 5 in 17 career categories at K-State and in the Top 10 in six career categories in Big 12 history... First Wildcat with at least 1,800 points, 400 assists, 300 rebounds and 200 steals... Has played professionally all over the world, including currently in Italy.



Pullen's Career Statistics

YEAR	GP-GS	MIN	AVG	FG-A	PCT	3PT-A	PCT	FT-A	PCT	REB	AVG	PF-FO	A	TO	BLK	ST	PTS	AVG
2007-08	33-14	77.1	23.4	108-269	.401	40-132	.303	63-92	.685	45	1.4	56-1	106	69	1	40	319	9.7
2008-09	34-34	102.7	30.2	153-403	.380	75-224	.335	91-125	.728	91	2.7	74-0	109	98	2	54	472	13.9
2009-10	37-37	116.8	31.6	201-480	.419	110-278	.396	203-247	.822	96	2.6	89-1	125	93	2	67	715	19.3
2010-11	31-31	101.2	32.6	191-448	.426	74-194	.381	170-220	.773	90	2.9	55-0	115	95	4	49	626	20.2
Totals	135-116	397.8	29.5	653-1600	.408	299-828	.361	527-644	.770	322	2.4	274-2	455	355	9	210	2132	15.8



Rodney McGruder

guard // washington, d.c. // 2009-13

McGruder earned honorable mention honors from The Associated Press in 2013 after guiding the Wildcats to their first-ever Big 12 Championship, the NCAA Tournament and a 27-win season... It was the school's first league title since 1977 with record-tying 14 league victories, while the 27 wins were the second-most in school history... Led the Wildcats in 12 categories as a senior, including scoring (15.6 ppg.), field goals (204), double-digit scoring games (29), rebounding (5.4 rpg.) and starts (35)... Ranked in the Big 12's Top 20 in seven categories, including fourth in scoring... Named to Big 12 Championship All-Tournament team after averaging team-highs in both scoring (22.3 ppg.) and rebounding (7.0 rpg.) in helping the Wildcats to the Championship game... Earned All-Big 12 honors three times, including first team accolades as a senior in 2012-13... Apart of the winningest class in school history with 101 victories (101-38) and the second class to make four consecutive NCAA Tournament appearances... Ranks in the Top 10 in 14 career categories at K-State, including eighth in scoring with 1,576 points in 135 games played... One of only three Wildcats (along with Bob Boozer and Dean Wade) to rank in the Top 10 in both career scoring (1,576, 8th) and rebounding (654, 9th)... Has played seven seasons in the NBA, including currently with Golden State.

McGruder's Career Statistics

YEAR	GP-GS	MIN	AVG	FG-A	PCT	3PT-A	PCT	FT-A	PCT	REB	AVG	PF-FO	A	TO	BLK	ST	PTS	AVG
2009-10	33-0	41.2	12.5	46-93	.495	18-43	.419	18-25	.720	91	2.8	27-0	17	15	10	10	128	3.9
2010-11	34-34	104.0	30.6	130-296	.439	69-169	.408	49-69	.710	202	5.9	61-0	52	48	8	24	378	11.1
2011-12	33-33	108.5	32.9	188-406	.463	50-130	.385	97-121	.802	173	5.2	63-0	46	50	9	38	523	15.8
2012-13	35-35	117.1	33.5	204-462	.442	51-152	.336	88-117	.752	188	5.4	54-0	71	58	9	44	547	15.6
Totals	135-102	370.8	27.5	568-1257	.452	188-494	.381	252-332	.759	654	4.8	205	186	171	36	116	1576	11.7



Keyontae Johnson

forward // norfolk, va. // 2022-23

Johnson enjoyed a storybook season in 2022-23 after joining the Wildcats from Florida, where he experienced a medical emergency in a game against Florida State on Dec. 12, 2020, which sidelined him for much of the 2020-21 and 2021-22 seasons... After being cleared in August 2022, Johnson went on to an All-American season in guiding the Wildcats to a 26-win season and trip to the Elite Eight... Averaged 17.4 points on a Big 12-best 51.6 percent shooting to go with a team-best 6.8 rebounds and 2.1 assists in 34.1 minutes per game... Was one of just two players to rank in Big 12's top-5 in both scoring and rebounding in all games and Big 12-only games... Finished fourth in scoring and fifth in rebounding, while he was third in both scoring (18.1 ppg.) and rebounding (6.9 rpg.) in Big 12-only games... Scored in double figures in 34 of 36 games (with 10 games of 20 or more points), which tied for the second-most in school history and the most since Jacob Pullen set the school record in 2009-10... One of just 12 players in school history to eclipse 600 points in a single season... Was selected to a number of All-America teams, including The Third Team by the Associated Press and National Association of Basketball Coaches (NABC)... Was also one of five finalists for the Julius Erving Award, which goes annually to the top small forward... Was named to the All-Big 12 First Team by the league coaches and AP, while was the unanimous Big 12 Newcomer of the Year by both... Finished his college career with 1,416 points on 51.9 percent shooting, which included a 3-year stint at Florida (2018-21)... Became the latest Wildcat to be drafted, as he was selected with the No. 50 pick by the Oklahoma City Thunder in the 2023 NBA Draft.

Johnson's Career Statistics

YEAR	GP-GS	MIN	AVG	FG-A	PCT	3PT-A	PCT	FT-A	PCT	REB	AVG	PF-FO	A	TO	BLK	ST	PTS	AVG
2022-23	36-36	122.8	34.1	236-457	.516	47-116	.405	108-151	.715	245	6.8	87-2	77	106	7	37	627	17.4



Markquis Nowell

guard // harlem, n.y. // 2021-23

One of just two players to stay with the program after the arrival of head coach Jerome Tang in April 2022, Nowell was rewarded for his loyalty with arguably the greatest season by a point guard in school history... Led the Wildcats to a thrilling run to the Elite Eight to cap a 26-win season in 2022-23... Finished second nationally in assists/game (8.3 app.), total assists (297) and total steals (92) en route to earning the Bob Cousy Award as the nation's top point guard... Was selected to a number of All-America teams, including the Second Team by CBS Sports and *Rush the Court* and Third Team by the AP, *Bleacher Report*, *The Sporting News*, National Association of Basketball Coaches (NABC) and U.S. Basketball Writers Association (USBWA)... Also named to the All-Big 12 First Team and the league's All-Defensive Team... Capped his career with a remarkable run through the NCAA Tournament, where he was selected as the Most Outstanding Player of the East Regional after averaging 23.5 points, 13.5 assists and 4.0 steals during the team's four-game run... His 54 assists are the third-most in the tournament's history, which included a tournament and school-record 19 assists in the overtime win over Michigan State... He set the career (13) and single-season (10) record for points/assists double-doubles, which included the school's only two 30-point/10-assist double-doubles... Scored nearly 2,000 points in his college career (1,941 points), including 968 points at K-State — the second-most by a Division I transfer in school history... Was signed to a 2-way contract following the 2023 NBA Draft by the Toronto Raptors.

Nowell's Career Statistics

YEAR	GP-GS	MIN	AVG	FG-A	PCT	3PT-A	PCT	FT-A	PCT	REB	AVG	PF-FO	A	TO	BLK	ST	PTS	AVG
2021-22	27-21	82.1	30.4	112-290	.386	43-140	.307	68-82	.829	93	3.4	66-1	136	69	1	59	335	12.4
2022-23	36-36	132.8	36.9	180-466	.386	88-248	.355	185-208	.889	126	3.5	73-0	297	132	2	92	633	17.6
Totals	63-57	214.8	34.1	292-756	.386	131-388	.338	253-290	.872	219	3.5	139	433	201	3	151	968	15.4

Consensus All-Americans



Ernie Barrett
Second team [1951]



Dick Knostman
Second team [1953]



Bob Boozer
First team [1958]



Bob Boozer
First team [1959]



Mitch Richmond
Second team [1988]



Michael Beasley
First team [2008]

National Honors

National Player of the Year

2008 Michael Beasley, forward
(CBS Sports.com, Rivals.com)

Naismith Player of the Year

2008 Michael Beasley, forward *(runner-up)*

John R. Wooden Player of the Year

2008 Michael Beasley, forward *(runner-up)*

National Freshman of the Year

2008 Michael Beasley, forward *(consensus)*

Bob Cousy Point Guard Award

2023 Markquis Nowell, guard

Pete Newell Big Man of the Year

2008 Michael Beasley, forward

Frances Pomeroy Naismith Award

2011 Jacob Pullen, guard

All-Americans

First Team

1917 F.I. Reynolds, guard *(Helms)*
1950 Rick Harman, guard *(The Sporting News)*
1951 Ernie Barrett, guard *(Helms, The Sporting News, International News Service)*
1953 Dick Knostman, guard *(Helms, Look, Newspaper Enterprises Association)*
1958 Bob Boozer, forward *(Helms, Look, NABC)*
1959 Bob Boozer, forward *(AP, UPI, Helms, Look, Converse Yearbook, The Sporting News, Newspaper Enterprises Association, NABC)*
1964 Willie Murrell, guard *(Helms)*
1973 Steve Mitchell, center *(Helms)*
1975 Chuckie Williams, guard *(Helms)*
1976 Chuckie Williams, guard *(Helms)*
1978 Mike Evans, guard *(Helms)*
1980 Rolando Blackman, guard *(Helms, Converse Yearbook)*
1981 Rolando Blackman, guard *(Helms, The Sporting News, Converse Yearbook, John R. Wooden Award)*
2008 Michael Beasley, forward *(AP, John R. Wooden Award, NABC/State Farm, CBS Sports.com, ESPN.com, Rivals.com, Sports Illustrated, The Sporting News, Dick Vitale, USBWA)*

Second Team

1937 Frank Groves, guard *(Omaha World Herald)*
1948 Howard Shannon, guard *(Helms)*
1950 Rick Harman, guard *(Helms)*
1951 Ernie Barrett, guard *(Converse Yearbook, Look)*
1952 Dick Knostman, guard *(Converse Yearbook)*
1953 Dick Knostman, guard *(AP, UPI, Colliers International News Service)*
1957 Jack Parr, guard *(Helms, Converse Yearbook)*
1958 Bob Boozer, forward *(AP, UPI, Converse, International News Service, The Sporting News)*
1962 Mike Wroblewski, guard *(The Sporting News)*
1964 Willie Murrell, guard *(Converse Yearbook)*
1976 Chuckie Williams, guard *(Basketball Weekly, Converse Yearbook, The Sporting News)*
1980 Rolando Blackman, guard *(Basketball Weekly, Basketball Times)*

1988 Mitch Richmond, forward
(UPI, Basketball Weekly, The Sporting News, USBWA)
2023 Markquis Nowell, guard *(CBS Sports, Rush the Court)*

Third Team

1937 Frank Groves, guard *(Converse Yearbook)*
1951 Ernie Barrett, guard *(UPI)*
1952 Dick Knostman, guard *(AP)*
1958 Jack Parr, guard *(NABC)*
1978 Mike Evans, guard *(AP)*
1980 Rolando Blackman, guard *(AP)*
1988 Mitch Richmond, forward *(AP, Basketball Times)*
2010 Jacob Pullen, guard *(The Sporting News)*
2011 Jacob Pullen, guard *(AP, John R. Wooden Award, NABC/State Farm, The Sporting News, Yahoo! Sports)*
2023 Keyontae Johnson, forward *(AP, NABC)*
Markquis Nowell, guard
(AP, Bleacher Report, NABC, The Sporting News, USBWA)

Fourth Team

1953 Dick Knostman, guard *(Converse Yearbook)*
2010 Denis Clemente, guard *(FOXSports.com)*
2011 Jacob Pullen, guard *(FOXSports.com)*

Honorable Mention

1958 Roy DeWitz, guard *(UP)*
Jack Parr, guard *(UP)*
1982 Ed Nealy, guard *(AP)*
1989 Steve Henson, guard *(AP)*
2010 Jacob Pullen, guard *(AP)*
2013 Rodney McGruder, forward *(AP)*
2023 Keyontae Johnson, forward *(USBWA)*

Freshman

1975 Mike Evans, guard *(Basketball Weekly)*
2008 Michael Beasley, forward
Bill Walker, forward

McDonald's All-American

1976 Tom Freeman
1990 Deryl Cunningham
2007 Michael Beasley
2009 Wally Judge

Jordan Brand All-American

2006 Curtis Kelly
2009 Wally Judge
2023 Darrin "Dai Dai" Ames Jr.

Conference Awards

Player of the Year

1958 Bob Boozer, forward *(UPI)*
1959 Bob Boozer, forward *(UPI)*
1973 Lon Kruger, guard
1974 Lon Kruger, guard
1977 Mike Evans, guard *(AP)*
1978 Mike Evans, guard
1980 Rolando Blackman, guard
2008 Michael Beasley, forward

Defensive Player of the Year

1979 Rolando Blackman, guard
1980 Rolando Blackman, guard
2019 Barry Brown, Jr., guard

Big 12 Sixth Man Award

2007 Cartier Martin, forward
2010 Jamar Samuels, forward

Big 12 Most Improved Player

2022 Nijel Pack, guard

Sophomore of the Year

1970 Bob Zender, forward

Freshman of the Year

1975 Mike Evans, guard *(AP)*
2008 Michael Beasley, forward

Newcomer of the Year

1970 Bob Zender, forward *(AP)*
1971 Steve Mitchell, center *(AP)*
1972 Lon Kruger, guard *(AP)*
1975 Mike Evans, guard *(AP)*
1977 Curtis Redding, forward *(AP)*
1979 Ed Nealy, forward *(AP)*
1980 Randy Reed, center *(AP, UPI)*
1986 Norris Coleman, forward
1990 Jean Derouillere, guard *(co-UP)*
1993 Anthony Beane, guard *(AP)*
2004 Jeremiah Massey, forward *(AP)*
2009 Denis Clemente, guard
2023 Keyontae Johnson, forward *(Coaches/AP)*

All-Conference Honors

All are Coaches' first team selections unless denoted

Missouri Valley Conference

1915 E.C. Jones, guard
1919 John Clark, center
George Jennings, forward
1920 Holman Bunger, forward
E. Cowell, guard
1921 Holman Bunger, forward
E. Cowell, guard
1926 C.A. Byers, guard
1927 C.A. Byers, guard

Big Six Conference

1932 Eldon Auker, guard
1935 Frank Groves, center
1936 Frank Groves, center
1937 Frank Groves, center
1938 Homer Wesche, guard
1939 Homer Wesche, guard
1946 Jay Payton, guard

Big Seven Conference

1948 Clarence Brannum, center
Howard Shannon, guard
1949 Rick Harman, forward
1950 Clarence Brannum, center
1951 Ernie Barrett, guard
Lew Hittch, forward
Jack Stone, forward
1952 Dick Knostman, center
1953 Dick Knostman, center
1956 Jack Parr, center
1957 Bob Boozer, forward
Jack Parr, center

1958 Bob Boozer, forward *(first team/first team)*
Jack Parr, center *(first team/second team)*
Roy DeWitz, guard *(second team/honorable mention)*

Big Eight Conference

1959 Bob Boozer, forward
Don Matuszak, guard
1960 Wally Frank, forward
1961 Larry Comley, forward
1962 Pat McKenzie, forward
Mike Wroblewski, center
1963 Willie Murrell, forward
1964 Willie Murrell, forward
1968 Steve Honeycutt, guard

Beginning in 1969, there were two separate all-conference teams, the Associated Press (listed first in parentheses) and the United Press International. The UPI team was discontinued after the 1991 season, and the conference began keeping a coaches' all-conference team in 1993.

1969 Steve Honeycutt, guard *(first team/second team)*
Gene Williams, forward *(second team/second team)*
1970 Jerry Venable, forward *(first team/second team)*
Bob Zender, forward *(second team/first team)*
1972 David Hall, center
1973 Lon Kruger, guard
1974 Lon Kruger, guard
1975 Chuckie Williams, guard *(first team)*
1976 Mike Evans, guard
Chuckie Williams, guard
1977 Mike Evans, guard
Curtis Redding, forward
Larry Dassie, forward *(second team)*
1978 Mike Evans, guard
Rolando Blackman, guard *(second team)*
1979 Rolando Blackman, guard
1980 Rolando Blackman, guard
Ed Nealy, forward *(second team)*
1981 Rolando Blackman, guard
Ed Nealy, forward *(second team)*
Tyron Adams, guard *(honorable mention)*
1982 Ed Nealy, forward
1983 Jim Roder, guard *(honorable mention)*
1985 Eddie Elder, forward *(honorable mention/second team)*
Tom Alfaro, guard *(—/honorable mention)*
1986 Norris Coleman, forward *(first team/first team)*
1987 Norris Coleman, forward *(first team/first team)*
Mitch Richmond, forward *(second team/second team)*
1988 Mitch Richmond, forward *(first team/first team)*
1989 Steve Henson, guard *(first team/first team)*
Fred McCoy, guard *(—/second team)*
LaKeith Humphrey, guard
(honorable mention/honorable mention)
1990 Steve Henson, guard *(second team/second team)*
Jean Derouillere, guard
(honorable mention/honorable mention)
1991 Jeff Wires, guard *(second team/second team)*
Keith Amerson, guard
(honorable mention/honorable mention)
Jean Derouillere, guard
(honorable mention/honorable mention)
1992 Askia Jones, guard
(honorable mention/honorable mention)
Wylie Howard, forward *(—/honorable mention)*
Marcus Zeigler, guard
(honorable mention/honorable mention)

Big Eight Conference (cont.)

- 1993 Anthony Beane, guard (*second team/second team*)
Deryl Cunningham, forward (*honorable mention/—*)
Vincent Jackson, forward
(*honorable mention/honorable mention*)
Askia Jones, guard (*—/honorable mention*)
- 1994 Askia Jones, guard (*second team/second team*)
Anthony Beane, guard (*honorable mention*)
Deryl Cunningham, forward
(*honorable mention/honorable mention*)
- 1995 Elliot Hatcher, guard (*honorable mention/—*)
Belvis Noland, forward
(*honorable mention/honorable mention*)
- 1996 Elliot Hatcher, guard (*first team/second team*)
Tyronne Davis, forward
(*second team/honorable mention*)

All-Freshman Team

- 1986 Norris Coleman, guard (*UPI*)
- 1987 Steve Henson, guard (*UPI*)
- 1990 Askia Jones, guard (*UPI*)

All-Newcomer Team

- 1993 Anthony Beane, guard

All-Defensive Team

- 1993 Vincent Jackson, guard

All-Surprise Team

- 1987 Will Scott, forward (*UPI*)
- 1988 Ron Meyer, guard (*UPI*)

All-Underrated Team

- 1992 Marcus Zeigler, forward
- 1993 Deryl Cunningham, forward

All-Improved Team

- 1993 Deryl Cunningham, forward

All-Transfer Team

- 1985 Joe Wright, guard (*UPI*)
- 1987 Mitch Richmond, forward (*UPI*)
Will Scott, guard (*UPI*)
- 1988 Fred McCoy, guard (*UPI*)
- 1989 LaKeith Humphrey, guard (*UPI*)
- 1990 Jean Derouillere, guard (*UPI*)
- 1991 Maurice Brittian, guard (*UPI*)

All-Bench Team

- 1987 Mark Dobbins, forward (*UPI*)
- 1988 Mark Dobbins, forward (*UPI*)
- 1989 Lance Simmons, guard (*UPI*)
- 1991 Marcus Zeigler, guard (*UPI*)

Big 12 Conference

- 1997 Mark Young, forward (*honorable mention*)
- 1998 Manny Dies, forward (*third team*)
Aaron Swartzendruber, guard (*hon. mention*)
- 1999 Manny Dies, forward (*honorable mention*)
Tony Kitt, forward (*honorable mention*)
Shawn Rhodes, guard (*honorable mention*)
Cortez Groves, guard (*honorable mention*)
Tony Kitt, forward (*honorable mention*)
- 2000 Larry Reid, guard (*honorable mention*)
- 2001 Larry Reid, guard (*second team*)
- 2002 Pervis Pasco, forward (*honorable mention*)
- 2003 Jeremiah Massey, forward (*third team*)
- 2004 Jeremiah Massey, forward (*second team*)
- 2005 Cartier Martin, forward (*second team*)
- 2006 Cartier Martin, forward (*second team*)
- 2007 David Hoskins, forward (*second team*)
- 2008 *Michael Beasley, forward (*first team*)
Bill Walker, forward (*third team*)
- 2009 Denis Clemente, guard (*second team*)
Jacob Pullen, guard (*honorable mention*)
- 2010 Jacob Pullen, guard (*first team*)
Denis Clemente, guard (*second team*)
- 2011 *Jacob Pullen, guard (*first team*)
Rodney McGruder, guard (*third team*)
- 2012 Rodney McGruder, guard (*second team*)
Jamar Samuels, forward (*honorable mention*)
- 2013 Rodney McGruder, guard (*first team*)
Angel Rodriguez, guard (*second team*)
Shane Southwell, guard (*honorable mention*)
- 2014 Marcus Foster, guard (*second team*)
Thomas Gipson, forward (*honorable mention*)
Will Spradling, guard (*honorable mention*)
- 2015 Marcus Foster, guard (*honorable mention*)
Thomas Gipson, forward (*honorable mention*)
Nino Williams, forward (*honorable mention*)
- 2016 Wesley Iwundu, guard (*third team*)
- 2017 Wesley Iwundu, guard (*third team*)
D.J. Johnson, forward (*honorable mention*)
- 2018 Dean Wade, forward (*first team*)
Barry Brown, Jr., guard (*second team*)
- 2019 *Barry Brown, Jr., guard (*first team*)
Dean Wade, forward (*first team*)
Xavier Sneed, guard (*honorable mention*)
Kamau Stokes, guard (*honorable mention*)
- 2020 Xavier Sneed, guard (*honorable mention*)
- 2021 Mike McGuirl, guard (*honorable mention*)
- 2022 Nijel Pack, guard (*first team*)
Mark Smith, guard (*third team*)
Markquis Nowell, guard (*honorable mention*)
- 2023 Keyontae Johnson, forward (*first team*)
Markquis Nowell, guard (*first team*)

All-Newcomer Team

- 2008 Michael Beasley, forward
- 2014 Marcus Foster, guard
- 2016 Barry Brown, Jr., guard
Dean Wade, guard
- 2022 Mark Smith, guard
- 2023 Keyontae Johnson, forward

All-Defensive Team

- 2010 Jacob Pullen, guard
- 2011 Jacob Pullen, guard
- 2012 Jordan Henriquez, forward
Rodney McGruder, guard
- 2013 Angel Rodriguez, guard
- 2016 Wesley Iwundu, guard
- 2018 Barry Brown, Jr., guard
- 2019 Barry Brown, Jr., guard
- 2022 Markquis Nowell, guard
- 2023 Markquis Nowell, guard

*Unanimous selection

■ Region Honors

All are first team selections unless denoted

USBWA All-District

- 1976 Mike Evans, guard
- 1977 Mike Evans, guard
- 1986 Norris Coleman, forward
- 1987 Norris Coleman, forward
- 1989 Steve Henson, guard
- 1990 Steve Henson, guard
- 1993 Anthony Beane, guard
- 1994 Askia Jones, guard
- 1996 Elliot Hatcher, guard
- 1998 Manny Dies, forward
- 2006 Cartier Martin, forward
- 2007 Cartier Martin, forward
- 2008 Michael Beasley, forward
Bill Walker, forward
- 2009 Denis Clemente, guard
- 2010 Denis Clemente, guard
Jacob Pullen, guard
- 2011 Jacob Pullen, guard
- 2012 Rodney McGruder, guard
- 2013 Rodney McGruder, guard
- 2018 Barry Brown, Jr., guard
Dean Wade, forward
- 2019 Barry Brown, Jr., guard
Dean Wade, forward
- 2022 Nijel Pack, guard
- 2023 Keyontae Johnson, forward
Markquis Nowell, guard

NABC All-District

- 1950 Rick Harman, forward
Clarence Brannum, center
- 1951 Ernie Barrett, guard
- 1952 Jim Iverson, guard
Dick Knostman, forward (*honorable mention*)
Bob Rousy, guard (*honorable mention*)
Dick Knostman, forward
- 1953 Bob Rousey, guard (*honorable mention*)
- 1954 Jesse Prisock, forward
Gene Stauffer, guard
- 1957 Jack Parr, guard
- 1958 Bob Boozer, forward
Jack Parr, guard
- 1959 Bob Boozer, forward (*second team*)
- 1960 Wally Frank, forward
- 1961 Larry Comley, forward (*honorable mention*)
- 1962 Mike Wroblewski, center
- 1963 Willie Murrell, forward (*second team*)
- 1964 Willie Murrell, forward
- 1965 Jeff Simmons, forward (*third team*)
- 1969 Gene Williams, forward
Steve Honeycutt, guard (*second team*)
- 1972 David Hall, center (*second team*)
- 1973 Steve Mitchell, center
Lon Kruger, guard (*third team*)
- 1974 Lon Kruger, guard
Larry Williams, forward (*third team*)
- 1975 Chuckie Williams, guard (*second team*)
- 1976 Chuckie Williams, guard
Mike Evans, guard (*second team*)
- 1977 Mike Evans, guard
- 1978 Mike Evans, guard
- 1979 Rolando Blackman, guard (*second team*)
- 1980 Rolando Blackman, guard
- 1981 Rolando Blackman, guard
- 1982 Ed Nealy, center (*second team*)
Randy Reed, forward (*second team*)
- 1986 Norris Coleman, forward (*second team*)
- 1987 Norris Coleman, forward
- 1988 Mitch Richmond, forward
- 1989 Steve Henson, guard (*second team*)
Steve Henson, guard
- 1991 Jean Derouillere, guard (*second team*)
- 1996 Tyronne Davis, forward (*second team*)
- 1998 Manny Dies, forward (*second team*)
- 2005 Jeremiah Massey, forward (*second team*)
- 2006 Cartier Martin, forward (*second team*)
- 2007 Cartier Martin, forward (*second team*)
- 2008 Michael Beasley, forward
Bill Walker, forward (*second team*)
- 2010 Jacob Pullen, guard (*second team*)
- 2011 Jacob Pullen, guard (*second team*)

Multiple All-Conference Honors

Four-Time All-Conference

- Rolando Blackman (1977-81) 2nd 1st 1st 1st

Three-Time All-Conference

- Frank Groves (1935-37) 1st 1st 1st
- Jack Parr (1955-58) 1st 1st 1st
- Bob Boozer (1956-59) 1st 1st 1st
- Mike Evans (1974-78) 1st 1st 1st
- Ed Nealy (1978-82) 2nd 2nd 1st
- Jacob Pullen (2007-11) HM 1st 1st
- Rodney McGruder (2009-13) 3rd 2nd 1st

Three-Time First Team All-Conference

- Frank Groves (1935-37) 1935/1936/1937
- Jack Parr (1955-58) 1956/1957/1958
- Bob Boozer (1956-59) 1957/1958/1959
- Mike Evans (1974-78) 1976/1977/1978
- Rolando Blackman (1977-81) 1979/1980/1981

Three-Time All-Big 12

- Jacob Pullen (2007-11) 2009/2010/2011
- Rodney McGruder (2009-13) 2011/2012/2013

Two-Time First Team All-Conference

- Holman Bunger (1919-21) 1920/1921
- E. Cowell (1919-21) 1920/1921
- C.A. Byers (1925-27) 1926/1927
- Homer Wesche (1937-39) 1938/1939
- Clarence Brannum (1946-50) 1948/1950
- Dick Knostman (1950-53) 1952/1953
- Willie Murrell (1962-64) 1963/1964
- Steve Honeycutt (1966-69) 1968/1969
- Lon Kruger (1971-74) 1973/1974
- Chuckie Williams (1972-76) 1975/1976
- Norris Coleman (1985-87) 1986/1987
- Jacob Pullen (2007-11) 2010/2011
- Dean Wade (2015-19) 2018/2019

Two-Time All-Big 12

- Manny Dies (1996-99) 1998/1999
- Tony Kitt (1998-2000) 1999/2000
- Larry Reid (2000-02) 2001/2002
- Jeremiah Massey (2003-05) 2004/2005
- Cartier Martin (2004-07) 2006/2007
- Denis Clemente (2008-10) 2009/2010
- Marcus Foster (2013-15) 2014/2015
- Thomas Gipson (2011-15) 2016/2017

- Wesley Iwundu (2013-17) 2016/2017
- Dean Wade (2015-19) 2018/2019
- Barry Brown, Jr. (2015-19) 2018/2019
- Xavier Sneed (2016-20) 2019/2020

Multiple First Team Selections in Same Season

- John Clark / George Jennings 1918-19
- Holman Bunger / E. Cowell 1919-20
- Holman Bunger / E. Cowell 1920-21
- Clarence Brannum / Howard Shannon 1947-48
- Ernie Barrett / Lew Hitch / Jack Stone 1950-51
- Bob Boozer / Jack Parr 1956-57
- Bob Boozer / Jack Parr 1957-58
- Bob Boozer / Don Matuszak 1958-59
- Pat McKenzie / Mike Wroblewski 1961-62
- Jerry Venable / Bob Zender 1969-70
- Mike Evans / Chuckie Williams 1975-76
- Mike Evans / Curtis Redding 1976-77
- Barry Brown, Jr. / Dean Wade 2018-19
- Keyontae Johnson/Markquis Nowell 2022-23

NABC All-District (cont.)

- 2012 Rodney McGruder, guard (*second team*)
- 2013 Rodney McGruder, guard (*first team*)
Angel Rodriguez, guard (*second team*)
- 2014 Marcus Foster, guard (*second team*)
- 2019 Barry Brown, Jr., guard (*first team*)
Dean Wade, forward (*first team*)
- 2022 Nijel Pack, guard (*first team*)
- 2023 Keyontae Johnson, forward (*first team*)
Markquis Nowell, guard (*first team*)

All-Tournament Honors

Region is in parenthesis

NCAA All-Final Four

- 1964 Willie Murrell

NCAA All-Tournament

- 1951 Ed Head (West)
Jack Stone (West)
- 1956 Harry Wallace (Midwest)
- 1958 Bob Boozer (Midwest)
Roy DeWitz (Midwest)
Jack Parr (Midwest)
- 1959 Bob Boozer (Midwest)
Don Matuszak (Midwest)
- 1961 Larry Comley (Midwest)
Most Outstanding Player
Willie Murrell (Midwest)
- 1964 Roger Suttner (Midwest)
- 1970 David Hall (Midwest)
- 1972 Jerry Venable (Midwest)
- 1975 Chuckie Williams (East)
Most Outstanding Player
Rolando Blackman (West)
- 1981 Ed Nealy (West)
- 1988 Mitch Richmond (Midwest)
Will Scott (Midwest)
- 2010 Denis Clemente (West)
Jacob Pullen (West)
- 2018 Barry Brown, Jr. (South)
Xavier Sneed (South)
- 2023 Keyontae Johnson (East)
Markquis Nowell (East)
Most Outstanding Player

Big Eight All-Tournament

- 1977 Mike Evans
Most Outstanding Player
Curtis Redding
- 1978 Mike Evans
Curtis Redding
- 1980 Rolando Blackman
Most Outstanding Player
Ed Nealy
Jari Willis
- 1981 Tyrone Adams
Rolando Blackman
- 1987 Steve Henson
Mitch Richmond
- 1988 Mitch Richmond
- 1989 LaKeith Humphrey
- 1993 Anthony Beane
Vincent Jackson
Askia Jones

Big 12 All-Tournament

- 2010 Denis Clemente
Jacob Pullen
- 2013 Rodney McGruder
Angel Rodriguez
- 2018 Makol Mawien

Weekly Awards

NCAA March Madness

National Player of the Week

- 2022-23 Keyontae Johnson, forward (11/14/2022)
Markquis Nowell, guard (1/9/2023)

ESPN National Player of the Week

- 2022-23 Markquis Nowell, guard (1/9/2023)

Naismith Trophy

National Player of the Week

- 2017-18 Dean Wade, forward (1/22/2018)
- 2022-23 Markquis Nowell, guard (1/9/2023)

Oscar Robertson Trophy

National Player of the Week

- 2009-10 Denis Clemente, guard (2/9/2010)
- 2022-23 Markquis Nowell, guard (1/9/2023)

Wayman Tisdale

National Freshman of the Week

- 2013-14 Marcus Foster, guard (2/11/2014)

Big 12 Player of the Week

- 1997-98 Manny Dies, forward (1/18/1998)
- 1999-00 Galen Morrison, guard (1/10/2000)
- 2004-05 Jeremiah Massey, forward (12/27/2004)
Jeremiah Massey, forward (1/31/2005)
Michael Beasley, forward (11/12/2007)
Michael Beasley, forward (1/14/2008)
Michael Beasley, forward (3/9/2008)
- 2008-09 Denis Clemente, guard (2/2/2009)
- 2009-10 Jacob Pullen, guard (12/14/2009)
Denis Clemente, guard (2/8/2010)
Denis Clemente, guard (2/22/2010)
- 2010-11 Jacob Pullen, guard (2/7/2011)
Jacob Pullen, guard (2/21/2011)
- 2011-12 Jamar Samuels, forward (12/5/2011)
Rodney McGruder, guard (12/26/2011)
Jamar Samuels, forward (3/4/2012)
- 2012-13 Rodney McGruder, guard (12/10/2012)
Rodney McGruder, guard (12/24/2012)
Rodney McGruder, guard (1/7/2013)
Rodney McGruder, guard (1/21/2013)
Angel Rodriguez, guard (2/18/2013)
Nino Williams, forward (12/15/2014)
Marcus Foster, guard (1/12/2015)
Nino Williams, forward (1/26/2015)
- 2015-16 Wesley Iwundu, guard (11/16/2015)
- 2017-18 Dean Wade, forward (1/22/2018)
- 2018-19 Barry Brown, Jr., guard (1/14/2019)
Dean Wade, forward (1/21/2019)
- 2019-20 Cartier Diarra, guard (12/30/2019)
- 2021-22 Nijel Pack, guard (1/24/2022)
Nijel Pack, guard (2/7/2022)
- 2022-23 Markquis Nowell, guard (11/28/2022)
Markquis Nowell, guard (1/9/2023)
Markquis Nowell, guard (2/27/2023)

Big 12 Newcomer of the Week

- 1998-99 Josh Kimm, guard (11/24/1998)
Tony Kitt, forward (12/1/1998)
Tony Kitt, forward (1/4/1999)
- 2000-01 Larry Reid, guard (1/2/2001)
Larry Reid, guard (2/5/2001)
- 2001-02 Pervis Pasco, forward (2/4/2002)
Pervis Pasco, forward (3/4/2002)
- 2002-03 Tim Ellis, guard (12/30/2002)
Frank Richards, guard (2/17/2003)
- 2003-04 Jeremiah Massey, forward (2/9/2004)
Jeremiah Massey, forward (3/8/2004)
Fred Peete, guard (12/13/2004)
Fred Peete, guard (2/14/2005)
- 2005-06 David Hoskins, forward (11/28/2005)
David Hoskins, forward (12/12/2005)
- 2007-08 Michael Beasley, forward (11/19/2007)
Bill Walker, forward (12/10/2007)
Michael Beasley, forward (12/26/2007)
Bill Walker, forward (1/21/2008)
Michael Beasley, forward (1/28/2008)

- Michael Beasley, forward (2/4/2008)
- Michael Beasley, forward (2/11/2008)
- Michael Beasley, forward (2/18/2008)
- Michael Beasley, forward (2/25/2008)
- Michael Beasley, forward (3/3/2008)
- Thomas Gipson, forward (12/12/2011)
- 2011-12 Marcus Foster, guard (1/6/2014)
- 2013-14 Marcus Foster, guard (2/10/2014)
- 2015-16 Dean Wade, forward (12/7/2015)
Barry Brown, guard (1/11/2016)
Dean Wade, forward (2/8/2016)
- 2021-22 Mark Smith, guard (1/3/2022)
- 2022-23 Keyontae Johnson, forward (11/14/2022)
Keyontae Johnson, forward (12/19/2022)
Keyontae Johnson, forward (1/9/2023)
Keyontae Johnson, forward (1/23/2023)
Keyontae Johnson, forward (2/27/2023)

National Academic Honors

Arthur Ashe Jr. Sports Scholar Award

- 2012 Victor Ojeleye

NCAA Postgraduate Scholar

- 1968 Earl Seyfert

Academic All-Americans

- 1964 Max Moss (*third team*)
- 1968 Earl Seyfert (*first team*)
- 1972 David Hall (*third team*)
- 1973 Lon Kruger (*second team*)
Ernie Kusnyer (*second team*)
- 1974 Lon Kruger (*second team*)
- 1980 Tim Jankovich (*third team*)
- 1981 Tim Jankovich (*second team*)
Ed Nealy (*second team*)
- 1982 Tim Jankovich (*second team*)
Ed Nealy (*second team*)
- 1984 Eddie Elder (*honorable mention*)

Academic Honors

All are first team selections unless denoted

Big Eight Conference

- 1965 Roy Smith
- 1966 Earl Seyfert
Roy Smith
- 1972 David Hall
Lon Kruger
- 1973 Lon Kruger
Ernie Kusnyer
Larry Williams
- 1974 Lon Kruger
- 1975 Doug Snider
- 1976 Bobby Noland
- 1980 Tim Jankovich
Ed Nealy
- 1981 Tim Jankovich
Ed Nealy
- 1982 Tim Jankovich
Ed Nealy
- 1983 Eddie Elder
- 1984 Eddie Elder
Jim Roder
- 1985 Eddie Elder
- 1987 Mark Dobbins

- 1988 Mark Dobbins
- 1989 Mark Dobbins
- 1995 Tyrone Davis

Big 12 Conference

- 1997 Chris Marsh (*first team*)
Shawn Rhodes (*honorable mention*)
Aaron Swartzendruber (*honorable mention*)
- 1998 Josh Reid (*first team*)
Shawn Rhodes (*first team*)
Aaron Swartzendruber (*first team*)
Josh Reid (*first team*)
Tony Kitt (*honorable mention*)
Travis Reynolds (*honorable mention*)
- 2000 Josh Reid (*first team*)
- 2001 Ivan Sulic (*first team*)
Donnie Wallace (*first team*)
- 2002 Ivan Sulic (*first team*)
- 2004 Blake Bauer (*first team*)
Josh Eilert (*first team*)
- 2006 Clent Stewart (*first team*)
- 2007 Serge Afeli (*first team*)
Clent Stewart (*second team*)
- 2008 Clent Stewart (*first team*)
- 2009 Buchi Awaji (*first team*)
Chris Merriewether (*first team*)
- 2010 Chris Merriewether (*first team*)
Victor Ojeleye (*first team*)
- 2011 Victor Ojeleye (*first team*)
- 2012 Victor Ojeleye (*first team*)
- 2013 Rodney McGruder (*first team*)
Will Spradling (*second team*)
- 2014 Ryan Schultz (*first team*)
Will Spradling (*second team*)
- 2015 Thomas Gipson (*first team*)
Brian Rohleder (*first team*)
- 2016 Brian Rohleder (*first team*)
- 2017 Austin Budke (*first team*)
Wesley Iwundu (*first team*)
Mason Schoen (*first team*)
Zach Winter (*first team*)
D.J. Johnson (*second team*)
- 2018 Kade Kinnamon (*first team*)
Pierson McAtee (*first team*)
Mason Schoen (*first team*)
Xavier Sneed (*second team*)
- 2019 Pierson McAtee (*first team*)
Mike McGuirl (*first team*)
Barry Brown, Jr. (*second team*)
Xavier Sneed (*second team*)
- 2020 Cartier Diarra (*first team*)
Pierson McAtee (*first team*)
Mike McGuirl (*second team*)
- 2021 Kaosi Ezeagu (*first team*)
Joe Petrakis (*first team*)
Dajuan Gordon (*second team*)
Markquis Nowell (*second team*)

Academic All-Rookie Team

- 2017 Xavier Sneed
- 2018 Mike McGuirl
- 2019 Shaun Williams
- 2021 Luke Kasubke
Nijel Pack

Hall of Fame Inductees

K-State Athletics Hall of Fame

- 1990 Ernie Barrett (*player*)
Bob Boozer (*player*)
Jack Gardner (*head coach*)
- 1991 Mike Ahearn (*head coach*)
Jack Hartman (*head coach*)
Fred "Tex" Winter (*head coach*)
- 1995 Rolando Blackman (*player*)
- 1998 Mike Evans (*player*)
Mitch Richmond (*player*)
Howard Shannon (*player*)
- 2000 Frank Groves (*player*)
- 2003 Dick Knostman (*player*)
Lon Kruger (*player/head coach*)
Oren Stoner (*player*)

- 2004 Jack Parr (*player*)
- 2006 Ed Nealy (*player*)
Chuckie Williams (*player*)
- 2013 Roy DeWitz (*player*)
- 2016 Max Moss (*contributor/player*)
- 2018 David Hall (*player*)
F.I. Reynolds (*player*)
- 2020 Mike Wroblewski (*player*)

Kansas Sports Hall of Fame

- 1990 Jack Hartman (*head coach*)
- 1996 Ernie Barrett (*player*)
Bob Boozer (*player*)
- 1997 Fred "Tex" Winter (*head coach*)
- 1998 Rolando Blackman (*player*)

- 1999 Lon Kruger (*player/head coach*)
- 2000 Jack Gardner (*head coach*)
- 2005 Mike Evans (*player*)
Bill Guthridge (*player*)
Jack Parr (*player*)
- 2007 Gene Keady (*alumnus*)
- 2008 Dick Knostman (*player*)
- 2009 Steve Henson (*player*)
Ken Mahoney (*player*)
- 2014 Ed Nealy (*player*)
Chuckie Williams (*player*)
- 2019 Bob Chipman (*player*)



ALL-CENTURY TEAM

Ernie Barrett

guard // wellington, kan. // 1948-51

Affectionately known as "Mr. K-State," **Ernie Barrett** enjoyed a storybook senior season in 1950-51, as he led the Wildcats to the NCAA Championship game, earned first team All-America honors from the Helms Foundation, *The Sporting News* and International News Service and played on the team that opened iconic Ahearn Field House.

Rolando Blackman

guard // brooklyn, n.y. // 1977-81

One of just three players to earn first team All-America honors in consecutive seasons, **Rolando Blackman** was selected as a first team All-American as a senior in 1980-81 when he was chosen to the Helms Foundation, *The Sporting News*, *Converse Yearbook* and John R. Wooden Award teams in helping K-State to the 1981 West Regional Final... He was also the 1980 Big Eight Player of the Year and twice named Big Eight Defensive Player of the Year.

Bob Boozer

forward // omaha, neb. // 1956-59

Considered to be K-State's most decorated player, **Bob Boozer** was the landslide vote-getter for the All-Century Basketball Team and remains the only Wildcat to be a two-time consensus first team All-American... A three-time letterman for head coach **Tex Winter**, he was a first team All-American in 1957-58 and 1958-59 and averaged a double-double for his 77-game career with 21.9 points on 44 percent shooting with 10.7 rebounds per game.

Mike Evans

guard // goldsboro, n.c. // 1974-78

The first player in school history to total 2,000 career points, **Mike Evans** earned first team All-America honors from the Helms Foundation as a senior in 1978... In addition to his All-America accolades, he is one of just two players to be named Big Eight Player of the Year twice (1977, 1978) and one of just three to receive the honor.

Steve Henson

guard // mcperson, kan. // 1986-90

The first player to lead the school to four consecutive NCAA Tournaments, **Steve Henson** was once described as "K-State's stick of dynamite"... Considered the school's greatest point guard, he broke 21 school records and etched his name among the Top 10 in 41 categories... He still owns career marks for assists (582), free throw percentage (90.0), minutes played (4,474) and consecutive starts (118).

Lon Kruger

guard // silver lake, kan. // 1971-74

One of only two K-State players ever to be named the Big Eight Player of the Year twice, **Lon Kruger** led the Wildcats to a pair of Big Eight Championships and two Elite Eight appearances during his three seasons playing for head coach **Jack Hartman**... He is one of only three Wildcats to earn Academic All-America honors twice.

Ed Nealy

forward // bonner springs, kan. // 1978-82

The only player to earn All-America honors on and off the court, **Ed Nealy** was a four-year letterman for coach **Jack Hartman** from 1978-82, leading the Wildcats to 85 wins and three NCAA Tournament appearances... He is the only Wildcat to total more than 1,000 career points and rebounds with a school-best 1,069 career boards.

Jack Parr

center // richmond, va. // 1955-58

Known for his hook shot and a soft "face the basket" jumper playing for **Tex Winter**, the two-time All-American **Jack Parr** still ranks among the Top 10 in several school statistical categories, including first in both single season (14.5 rpg.) and career (12.7 rpg.) rebounding averages and second in career double-doubles (40).

Mitch Richmond

forward // fort lauderdale, fla. // 1986-88

One of the more recognizable players in school history, **Mitch Richmond** led K-State to a then school-record tying 25-wins, a second-place finish in the Big Eight and the 1988 Elite Eight... His 1,327 points are the most by a player in a two-year career, while his 786 points as a junior in 1987-88 rank second on the single season list.

Chuckie Williams

guard // columbus, ohio // 1972-76

One of the school's most potent scorers, **Chuckie Williams** paced the Wildcats in scoring at 22.1 points per game en route to the 1975 Elite Eight... His 47 points vs. Holy Cross in 1975 stood as the school record for 19 years.

COACHES

Jack Gardner

head coach // 1939-42, 1946-53

A member of the Naismith Basketball Hall of Fame, **Jack Gardner** led the Wildcats to 146 wins during two stints as head coach (1939-42; 1946-53) to go with two Final Fours (1948, 1951) and three Big Seven titles.

Fred "Tex" Winter

head coach // 1953-68

A member of both the Naismith and National Collegiate Basketball Halls of Fame, **Tex Winter** led the Wildcats to 261 wins as head coach (1953-68) to go with two Final Fours (1959, 1968) and eight Big Seven/Eight titles.

Jack Hartman

head coach // 1970-86

The program's all-time winningest coach with 295 victories from 1970-86, **Jack Hartman** helped the Wildcats to seven NCAA Tournament, including four trips to the Elite Eights, as well as four Big Eight Championships.

Wildcats™



POSTSEASON

Conference Champ. History // 188-189
Postseason History // 190-191
Postseason Records // 192-193
Postseason Boxscores // 194-201
2024 Big 12 Championship // 202

1980 BIG EIGHT TOURNAMENT CHAMPIONS



Conference Championship Highs

Team

Most Points:

Big 8: 101 vs. Iowa State (2/26/1980)
Big 12: 87 vs. Texas A&M (3/4/1999)

Fewest Points:

Big 8: 41 vs. Nebraska (3/6/1984)
Big 12: 50 vs. West Virginia (3/10/2017)

Most Field Goals Made

Big 8: 43 vs. Iowa State (2/26/1980)
Big 12: 30 vs. Texas A&M (3/4/1999)

Most Field Goals Attempted

Big 8: 82 vs. Missouri (3/4/1977)
Big 12: 69 vs. Kansas (3/13/2010)

Highest Field Goal Percentage

Big 8: 59.7 (43-72) vs. Iowa State (2/26/1980)
Big 12: 58.8 (30-51) vs. Texas A&M (3/4/1999)

Most 3-Point Field Goals Made

Big 8: 7, several times
Big 12: 10 vs. Texas Tech (3/9/2007)

Most 3-Point Field Goals Attempted

Big 8: 19, twice
 (last vs. Kansas (3/9/1996)
Big 12: 30 vs. TCU (3/9/2023)

Highest 3-Point Field Goal Percentage (Min. 10 att.)

Big 8: 70.0 (7-10) vs. Nebraska (3/6/1987)
Big 12: 54.5 (6-11) vs. Texas A&M (3/4/1999)

Most Free Throws Made

Big 8: 37 vs. Iowa State (2/26/1977)
Big 12: 28 vs. Missouri (3/5/1999)

Most Free Throws Attempted

Big 8: 50 vs. Nebraska (3/11/1988)
Big 12: 38 vs. Missouri (3/5/1999)

Highest Free Throw Percentage (Min. 10 att.)

Big 8: 92.0 (23-25) vs. Oklahoma State (3/8/1991)
Big 12: 84.0 (21-25) vs. Texas A&M (3/4/1999)

Most Rebounds

Big 8: 50 vs. Iowa State (2/26/1980)
Big 12: 50 vs. Missouri (3/5/1999)

Most Assists

Big 8: 24 vs. Iowa State (2/26/1980)
Big 12: 22 vs. Texas A&M (3/4/1999)

Most Steals

Big 8: 11 vs. Oklahoma State (3/9/1990)
Big 12: 11 vs. Baylor (3/11/2021)

Most Blocked Shots

Big 8: 5 vs. Kansas (3/2/1982)
Big 12: 9 vs. Iowa State (3/11/2004)

Individual

Most Points

Big 8: 27, five times
 (last: Steve Henson vs. Oklahoma State, 3/9/1990)
Big 12: 29 by Makol Mawien vs. Kansas, 3/9/2018

Most Field Goals Made

Big 8: 13 by Mike Evans vs. Missouri (3/4/1977)
Big 12: 13 by Makol Mawien vs. Kansas (3/9/2018)

Most Field Goals Attempted

Big 8: 27 by Mike Evans vs. Missouri (3/4/1977)
Big 12: 21, twice
 (last: Michael Beasley vs. Texas A&M, 3/14/2008)

Most 3-Point Field Goals Made

Big 8: 6 by Steve Henson vs. Oklahoma (3/13/1988)
Big 12: 7 by Lance Harris vs. Kansas (3/11/2005)

Most 3-Point Field Goals Attempted

Big 8: 12 by Steve Henson vs. Oklahoma State (3/9/1990)
Big 12: 13 by Lance Harris vs. Kansas (3/11/2005)

Most Free Throws Made

Big 8: 13 by Curtis Redding vs. Kansas (3/3/1977)
Big 12: 11, twice
 (last: Jamar Samuels vs. Oklahoma State (3/11/2010)

Most Free Throws Attempted

Big 8: 15 by Curtis Redding vs. Kansas (3/3/1977)
Big 12: 14 by Jamar Samuels vs. Oklahoma State (3/11/2010)

Most Rebounds

Big 8: 16 by Larry Dassie vs. Missouri (3/4/1977)
Big 12: 14, three times
 (last: Jordan Henriquez vs. Baylor, 3/8/2012)

Most Assists

Big 8: 14 by Tim Jankovich vs. Kansas (3/7/1981)
Big 12: 10, twice
 (last: Denis Clemente vs. Oklahoma State (3/11/2010)

Most Steals

Big 8: 5 by Glenn Marshall vs. Iowa State (2/26/1980)
Big 12: 4, four times
 (last: DaJuan Gordon vs. Baylor (3/11/2021)

Most Blocked Shots

Big 8: 4 by Les Craft vs. Iowa State (2/26/1980)
Big 12: 6 by Tony Kitt vs. Kansas (3/6/1999)

Big 6/7/8 Holiday Tournament

For 33 years, the Big Six/Seven/Eight Conference sponsored one of the most successful basketball tournaments in the nation - the Big Six/Seven Eight Holiday Basketball Tournament. The four-day tournament included eight teams, each guaranteed three games with consolation and winner brackets.

The event began in 1946 when the Big Six Conference invited SMU and Arkansas to complete the field of eight. In 1947, the Big Seven invited Missouri Valley Conference member Oklahoma A&M (now Oklahoma State) to participate. Completing the field until it became the Big Eight in 1958 were: Harvard (1948); Michigan (1949); Minnesota (1950); Stanford (1951); Yale (1952); Washington (1953); California (1954); Cornell (1955); Michigan State (1956); Princeton (1957).

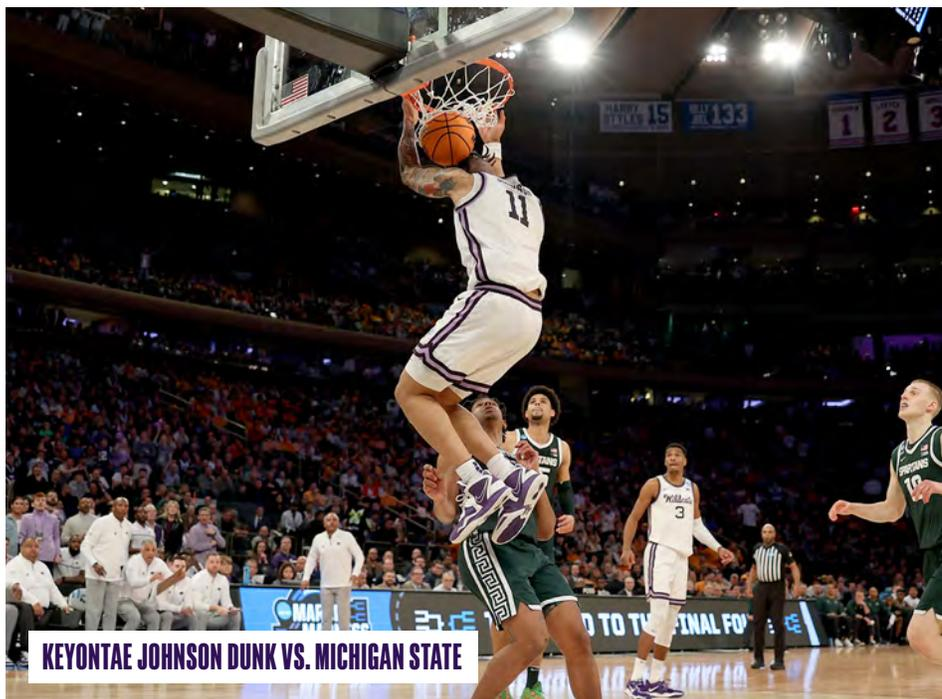
The 1946 and 1947 tournament were conducted prior to Christmas, being held on the second weekend of December. For the remainder of the event, it was held following Christmas, either December 26-29 or 27-30. Pairings were based on the previous year's conference standings until 1964, but beginning in 1965 the first-round match-ups were based on a set rotation.

The tournament was held at Municipal Auditorium in Kansas City, Mo., from 1946-73. Beginning with the 1974 tourney, Kemper Arena became the home to the event. The last Holiday Tournament was in 1978, and cancelled because the league also conducted a postseason tournament for automatic NCAA Tournament qualification. The two tournaments were conducted in the same year three times: 1976-77; 1977-78; 1978-79.

Year	Champion	MVP, School
1946	SMU	
1947	Kansas State	
1948	Oklahoma	
1949	Missouri	
1950	Kansas State	
1951	Kansas	
1952	Kansas State	
1953	Kansas	
1954	Missouri	
1955	Iowa State	
1956	Kansas	
1957	Kansas	
1958	Kansas State	
1959	Iowa State	Vinnie Brewer, Iowa State
1960	Kansas State	Bill Bridges, Kansas
1961	Kansas State	Jerry Gardner, Kansas
1962	Kansas	Nolen Ellison, Kansas
1963	Kansas State	Willie Murrell, K-State
1964	Kansas	Riney Lochmann, Kansas
		Pat Frink, Colorado
1965	Kansas	Delvy Lewis, Kansas
1966	Kansas	JoJo White, Kansas
1967	Nebraska	JoJo White, Kansas
1968	Kansas	JoJo White, Kansas
1969	Oklahoma	Garfield Heard, Kansas
1970	Kansas	Dave Robisch, Kansas
1971	Missouri	John Brown, Missouri
1972	Missouri	Al Eberhard, Missouri
1973	Missouri	Al Eberhard, Missouri
1974	Kansas	Alvan Adams, Oklahoma
1975	Missouri	Willie Smith, Missouri
1976	Missouri	Herb Nobles, Kansas
1977	Kansas	Donnie Von Moore, Kansas
1978	Kansas	Darnell Valentine, Kansas



1947-48 TEAM



KEYONTAE JOHNSON DUNK VS. MICHIGAN STATE

NCAA Tournament Superlatives

Career NCAA Tournament Appearances

1.	4	Steve Henson	1986-90
	4	Lance Simmons	1985-90
	4	Jordan Henriquez	2009-13
	4	Martavious Irving	2009-13
	4	Rodney McGruder	2009-13
	4	Shane Southwell	2010-14
	4	Will Spradling	2010-14
	4	Nino Williams	2010-15
9.	3	Fred Barton	1976-81
	3	Tyrone Adams	1978-82
	3	Ed Nealy	1978-82
	3	Tim Jankovich	1979-82
	3	Les Craft	1979-83
	3	Eduardo Galvao	1979-83
	3	Jacob Pullen	2007-11
	3	Victor Ojeleye	2008-12
	3	Jamar Samuels	2008-12
	3	Omari Lawrence	2011-14
	3	Thomas Gipson	2011-15
	3	Shawn Meyer	2011-15
	3	D.J. Johnson	2012-17
	3	Barry Brown, Jr.	2015-19
	3	Kamau Stokes	2015-19
	3	Dean Wade	2015-19
	3	Xavier Sneed	2016-20

■ Multiple players have 2 NCAA Tournament appearances.

Career NCAA Tournament Games Played

1.	9	Tyrone Adams	1978-82
	9	Ed Nealy	1978-82
	9	Tim Jankovich	1979-82
	9	Les Craft	1979-83
	9	Jordan Henriquez	2009-13
	9	Martavious Irving	2009-13
	9	Rodney McGruder	2009-13
8.	8	Fred Barton	1976-81
	8	Steve Henson	1986-90
	8	Jacob Pullen	2007-11
	8	Jamar Samuels	2008-12
12.	7	Randy Reed	1980-82
	7	Eduardo Galvao	1979-83
	7	Mark Dobbins	1985-89
	7	Barry Brown, Jr.	2015-19
	7	Kamau Stokes	2015-19
	7	Xavier Sneed	2016-20

■ 22 players have played in 6 NCAA Tournament games.

Career NCAA Tournament Wins

1.	6	Tyrone Adams	1978-82
	6	Tim Jankovich	1979-82
	6	Ed Nealy	1978-82
	6	Les Craft	1979-83
5.	5	Fred Barton	1976-81
	5	Randy Reed	1980-82
	5	Eduardo Galvao	1979-83
	5	Jacob Pullen	2007-11
	5	Jamar Samuels	2008-12
	5	Jordan Henriquez	2009-13
	5	Martavious Irving	2009-13
	5	Rodney McGruder	2009-13
13.	4	Rolando Blackman	1977-81
	4	Ron Meyer	1984-88
	4	Mark Dobbins	1985-89
	4	Steve Henson	1986-90
	4	Charles Bledsoe	1986-88
	4	Mitch Richmond	1986-88
	4	Will Scott	1986-88
	4	Luis Colon	2006-10
	4	Chris Merriewether	2006-10
	4	Dominique Sutton	2007-10
	4	Curtis Kelly	2009-11
	4	Barry Brown, Jr.	2015-19
	4	Kamau Stokes	2015-19
	4	Dean Wade	2015-19
	4	Xavier Sneed	2016-20

Career NCAA Tournament Winning Percentage

1.	.750	Ed Head [3-1]	1948-51
	.750	Jack Stone [3-1]	1948-51
	.750	Don Upson [3-1]	1948-52
	.750	Lew Hitch [3-1]	1949-51
	.750	Dick Peck [3-1]	1949-52
	.750	Dick Knostman [3-1]	1950-53
	.750	Bob Rousey [3-1]	1950-53
	.750	Dan Schuyler [3-1]	1950-54
	.750	Denis Clemente [3-1]	2008-10
	.750	Markquis Nowell [3-1]	2022-23
	.750	Keyontae Johnson [3-1]	2022-23
	.750	Nae'Qwan Tomlin [3-1]	2022-23
	.750	Desi Sills [3-1]	2022-23
	.750	Cam Carter [3-1]	2022-23
	.750	David N'Guessan [3-1]	2022-23
	.750	Ishmael Massoud [3-1]	2022-23
	.750	Abayomi Iyiola [3-1]	2022-23

■ 14 players have a winning percentage of .667 in NCAA Tournament play.

K-State vs. Postseason

Arkansas	2-0 [1980, 1982]
Arizona	1-0 [1951]
Baylor	0-1 [1948]
Boston College	1-1 [1975, 1982]
BYU	2-0 [1951, 2010]
Butler	0-1 [2010]
Cincinnati	1-3 [1958, 1959, 1961, 2017]
Creighton	1-0 [2018]
DePaul	2-1 [1959, 1988, 2007]
Florida Atlantic	0-1 [2023]
Fresno State	1-0 [1994]
Georgia	1-0 [1987]
Gonzaga	1-0 [1994]
Holy Cross	0-1 [1951]
Houston	3-0 [1956, 1961, 1970]
Illinois	1-0 [1981]
Illinois State	1-0 [2009]
Kansas	0-1 [1988]
Kentucky	2-3 [1976, 2014, 2018, 2023]
La Salle	1-1 [1988, 2013]
Louisiana	1-0 [1973]
Louisville	0-3 [1968, 1972, 1980]
Loyola Chicago	0-1 [2018]
Marquette	0-1 [1977]
UC Irvine	0-1 [2019]
UMBC	1-0 [2018]
Memphis	0-1 [1973]
Michigan	0-1 [1964]
Michigan State	1-0 [2023]
Minnesota	0-1 [1989]
Mississippi State	1-0 [1994]
Montana State	1-0 [2023]
UNLV	0-1 [1987]
New Mexico	0-1 [1996]
New Mexico State	0-1 [1970]
North Carolina	0-1 [1981]
N.C. State	0-1 [1998]
Notre Dame	0-1 [1992]
North Texas	2-0 [2010]
Northern Illinois	1-0 [1982]
Oklahoma City	0-1 [1956]
Oklahoma State	2-0 [1951, 1958]
Oregon State	1-0 [1981]
Pennsylvania	1-0 [1975]
Providence	1-0 [1977]
Purdue	1-0 [1988]
San Diego State	0-1 [2023]
San Francisco	1-0 [1981]
Seattle	0-1 [1964]
Siena	0-1 [1994]
Southern Miss	1-0 [2012]
Syracuse	0-2 [1975, 2012]
Temple	0-1 [1958]
TCU	0-1 [1999]
Texas	1-0 [1972]
TCU	0-1 [1999]
Texas-El Paso	1-0 [1964]
Tulane	0-1 [1993]
UCLA	0-1 [1964]
USC	1-0 [2008]
Utah State	1-0 [2011]
Vanderbilt	0-1 [1994]
Vermont	1-0 [2007]
Wake Forest	1-0 [2017]
Western Kentucky	1-0 [1992]
Wichita State	1-0 [1964]
Wisconsin	0-2 [2008, 2011]
Wyoming	1-0 [1948]
Xavier	1-1 [1990, 2010]

K-State vs. NCAA seeds

K-State by NCAA Seed Since 1979		K-State vs. NCAA Seeds Since 1979	
1	0-0	1	2-2
2	3-1	2	0-2
3	3-1	3	0-1
4	3-3	4	2-1
5	3-2	5	2-1
6	0-2	6	2-3
7	1-1	7	2-1
8	4-2	8	2-2
9	4-3	9	2-1
10	0-1	10	1-0
11	2-3	11	1-3
12	0-0	12	2-0
13	0-0	13	1-2
14	0-0	14	0-0
15	0-0	15	1-0
16	0-0	16	1-0



■ 1948

Game 1

K-State 58, Wyoming 48
NCAA West Regional Semifinals, March 19, 1948
at Municipal Auditorium (Kansas City, Mo.)

K-State (58) - Rick Harman 5 2 12, David Weatherby 1 0 2, Harold Howey 1 0 2, Allan Langton 0 0 0, Clarence Brannum 3 2 8, Ward Clark 3 2 8, Howie Shannon 4 6 14, Joe Thornton 0 0 0, John Dean 5 2 12, Lloyd Krone 0 0 0, Ken Mahoney 0 0 0, William Thurston 0 0 0, **Totals: 22 14 58**

Wyoming (48) - Leonard Larson 1 1 3, Lay Doty 5 1 11, Mack Peyton 9 2 20, Araie Flian 0 0 0, Gerry Reed 1 1 3, Jack Cotton 0 0 0, Jim Collins 0 0 0, Johnnie Mankin 0 0 0, John Pilch 2 5 9, Keith Bloom 1 0 2, Dorin Bloom 0 0 0, **Totals: 19 10 48**
Halftime - n/a, Fouled Out - Reed, Pilch, Brannum, Total Fouls - Wyoming 20, K-State 13, Technical Fouls - None, A - n/a.

Game 2

Baylor 60, K-State 52
NCAA West Regional Finals, March 20, 1948
at Municipal Auditorium (Kansas City, Mo.)

K-State (52) - Rick Harman 3 6 12, David Weatherby 0 0 0, Harold Howey 3 3 9, Allan Langton 1 1 3, Clarence Brannum 3 1 7, Ward Clark 1 3 5, Howie Shannon 14 6, Lloyd Krone 0 2 2, **Totals: 15 22 52**

Baylor (60) - James Owens 3 2 8, Bill DeWitt 3 0 6, Odell Preston 1 3 5, William Hickman 0 0 0, Don Heathington 3 9 15, Bill Johnson 4 5 13, Ralph Pulley 1 0 2, Jack Robinson 5 1 11, **Totals: 20 20 60**
Halftime - n/a, Fouled Out - Howey, Brannum, Clark, Owens, DeWitt, Total Fouls - K-State 29, Baylor 22, Technical Fouls - None, A - n/a

Game 3

Holy Cross 60, K-State 54
NCAA National Third Place Game, March 23, 1948
at Municipal Auditorium (Kansas City, Mo.)

K-State (54) - Rick Harman 3 3 9, David Weatherby 0 0 0, Harold Howey 4 2 10, Allan Langton 0 0 0, Clarence Brannum 1 2 4, Ward Clark 0 0 0, Howie Shannon 6 5 17, Joe Thornton 0 0 0, John Dean 5 2 12, Lloyd Krone 1 0 2, Ken Mahoney 0 0 0, **Totals: 20 14 54**

Holy Cross (60) - Bob Cousy 2 1 5, Demie O'Connell 5 0 10, Frank Oftring 4 3 11, George Kaftan 4 3 11, Charlie Bollinger 1 0 2, Bob Curran 2 1 5, Bob McMullan 3 0 6, Joe Mullaney 3 0 6, Andy Laska 2 0 4, **Totals: 26 8 60**

Halftime - Holy Cross 36, K-State 24, Fouled Out - None, Total Fouls - K-State 12, Holy Cross 21, Technical Fouls - None, A - n/a.



■ 1951

Game 4

K-State 61, Arizona 59
NCAA West Regional First Round, March 21, 1951
at Municipal Auditorium (Kansas City, Mo.)

Game 4: K-State vs. Arizona, NCAA West Regional First Round, March 21, 1951 at Municipal Auditorium (Kansas City, Mo.)

K-State (61) - Ed Head 6-13 1-2 13, Dick Peck 1-2 1-1 3, Dan Schuyler 0-0 0-1 0, Jack Stone 2-8 2-3 6, John Gibson 0-0 1-3 1, Lew Hitch 5-8 2-6 12, Dick Knostman 0-7 2-3 2, Jim Iverson 4-11 1-3 9, Don Upson 0-1 0-0 0, Ernie Barrett 3-12 1-1 7, Bob Rousey 3-10 2-3 8, **Totals: 24-73 13-24 61**

Arizona (59) - Robert Honea 7-19 1-1 15, David Schuff 3-5 2-3 8, Leo Johnson 3-9 3-3 9, Jerome Dillon 2-8 0-4 4, Jack Howell 2-8 0-4 4, William Kemmeries 2-4 0-4 0, Roger Johnson 6-17 3-4 15, **Totals: 25-70 9-15 59**

Halftime - K-State 36, Arizona 20, Fouled Out - Schuff, Total Fouls - K-State 14, Arizona 26, Technical Fouls - None, A - n/a.

Game 5

K-State 64, BYU 54
NCAA West Regional Semifinals, March 23, 1951
at Municipal Auditorium (Kansas City, Mo.)

K-State (64) - Ed Head 5-11 1-2 11, Jack Stone 4-13 3-9 11, John Gibson 1-1 1-1 3, Lew Hitch 3-6 0-1 6, Dick Knostman 1-1 1-1 3, Jim Iverson 3-9 1-2 7, Ernie Barrett 4-9 2-2 10, Bob Rousey 5-9 3-13 13, **Totals: 26-59 12-21 64**

BYU (54) - Joe Richey 6-15 0-2 12, Roland Minson 5-17 2-3 12, Russ Hillman 4-10 1-3 9, Mel Hutchins 5-13 0-1 10, Boyd Jarman 0-2 1-1 1, Harold Christensen 0-0 0-0 0, Dick Jones 1-2 0-0 2, Jerry Romney 1-9 6-6 8, **Totals: 22-68 10-18 54**

Halftime - K-State 39, BYU 21, Fouled Out - Barrett, Hillman, Total Fouls - K-State 17, BYU 25, Technical Fouls - None, A - n/a.

Game 6

K-State 68, Oklahoma State 44
NCAA West Regional Final, March 24, 1951
at Municipal Auditorium (Kansas City, Mo.)

K-State (68) - Ed Head 4-9 1-1 9, Dan Schuyler 2-4 0-1 4, Jack Stone 5-5 0-0 10, John Gibson 0-0 0-2 0, Dick Knostman 4-8 3-6 11, Jim Iverson 3-4 3-3 9, Don Upson 3-4 0-0 6, Ernie Barrett 1-7 3-3 5, Bob Rousey 0-1 1-4 1, Lew Hitch 4-11 4-6 12, Dick Peck 0-1 1-1 1, **Totals: 26-54 16-27 68**

Oklahoma State (44) - Don Johnson 2-10 3-3 7, Emmett McAfee 0-1 0-0 0, John Miller 0-2 0-0 0, Gerald Stockton 0-0 0-0 0, Maurice Ward 1-2 0-0 2, Pete Darcey 2-5 0-1 4, Bob Peger 5-10 1-2 11, Keith Smith 0-0 0-0 0, Louis Amaya 1-2 0-0 2, Harold Rogers 2-5 0-0 4, Gale McArthur 1-11 5-5 7, Kendall Sheets 2-4 1-1 5, **Totals: 16-52 12-14 44**

Halftime - K-State 37, Oklahoma State 14, Fouled Out - None, Total Fouls - K-State 18, Oklahoma State 25, Technical Fouls - None, A - n/a.

Game 7

Kentucky 68, K-State 58
NCAA National Championship, March 27, 1951
at Williams Arena (Minneapolis, Minn.)

K-State (58) - Ed Head 3-11 2-2 8, Dan Schuyler 1-2 0-0 2, Jack Stone 3-8 6-8 12, John Gibson 0-2 1-1 1, Dick Knostman 1-4 1-2 3, Jim Iverson 3-12 1-2 7, Don Upson 0-1 0-0 0, Ernie Barrett 2-12 0-2 4, Bob Rousey 2-10 0-0 4, Lew Hitch 6-15 1 13, Dick Peck 2-3 0-0 4, **Totals: 23-80 12-18 58**

Kentucky (68) - Cliff Hagan 5-6 0-2 10, Shelby Linville 2-7 4-8 8, Bill Spivey 9-29 4-6 22, Luyu Tsioropoulos 1-4 0-0 2, Bobby Watson 3-8 2-4 8, Frank Ramsey 4-10 1-3 9, Lucian Whitaker 4-5 1-9 9, C.M. Newton 0-0 0-0 0, **Totals: 28-69 12-24 68**

Halftime - K-State 29, Kentucky 27, Fouled Out - Gibson, Linville, Ramsey, Hagan, Rebounds - K-State 30 (Hitch 9, Stone 6, Barrett 3, Knostman 3, Head 3, Rousey 2, Upson 2, Schuyler 1, Gibson 1), Kentucky 45 (Spivey 21, Linville 8, Tsioropoulos 3, Watson 3, Hagan 4, Ramsey 4, Whitaker 2), Total Fouls - K-State 23, Kentucky 23, Technical Fouls - None, A - 15, 348.

Kansas State Collegian
Kentucky 68 - 58 Kansas State
National Title Hopes Blasted
Celebration Planned For NCAA Western Big Seven Champs
Activity Fee May Be Raised
Movie Is Frisky
Nehru Digs MacArthur
Solons Push Excise Tax
Smith Heads Entomologists
4-H Judges Are Named



■ 1956

Game 8

Oklahoma City 97, K-State 93
NCAA Midwest Regional Semifinal, March 16, 1956
at Allen Fieldhouse (Lawrence, Kan.)

K-State (93) - Hayden Abbott 1-4 0-0 2, Larry Fischer 0-1 0-0 0, Joe Powell 0-2 0-1 1, Dick Stone 6-15 2-2 14, Jack Parr 3-12 13-19 9, Jack Kiddoo 3-4 3-4 9, Fritz Schneider 4-13 2-2 10, Pachin Vicens 4-10 7-8 15, Eddie Wallace 9-18 5-6 23, **Totals: 30-79 33-44 93**

Oklahoma City (97) - Dunbar 0-0 0-1 0, Griffin 6-14 8-9 20, Holloway 5-9 7-9 17, Lee 5-13 10-15 20, Reed 6-11 3-4 15, Bradshaw 3-7 1-3 7, Jeter 0-0 0-0 0, Juby 1-2 0-1 2, Magana 5-9 6-6 16, **Totals: 31-65 35-46 97**

Halftime - OCU 47, K-State 43, Fouled Out - Abbott, Schneider, Vicens, Holloway, Reed, Bradshaw, Rebounds - K-State 48 (Parr 17, Schneider 8, Stone 7, Wallace 5, Vicens 3, Abbott 2, Powell 2, Fischer 1), OCU 42 (Bradshaw 9, Lee 9, Holloway 7, Magana 6, Griffin 5, Reed 4, Dunbar 1, Jeter 1), Total Fouls - K-State 28, OCU 23, Technical Fouls - None, A - n/a.

Game 9

K-State 89, Houston 70
NCAA Midwest Regional Consolation, March 17, 1956
at Allen Fieldhouse (Lawrence, Kan.)

K-State (89) - Hayden Abbott 0-1 0-0 0, Larry Fischer 0-1 1-2 1, Bob Jedwabny 2-5 0-1 4, Dean Plagge 0-0 0-0 0, Joe Powell 0-0 0-0 0, Dick Stone 6-15 8-8 20, Jack Parr 7-20 7-10 21, Jack Kiddoo 4-8 3-1 11, Don Richards 0-1 0-0 0, Fritz Schneider 2-4 0-1 4, Pachin Vicens 4-11 4-6 12, Eddie Wallace 6-13 4-6 16, **Totals: 31-79 27-37 89**

Houston (70) - Dean Evans 1-9 0-0 2, Jack Foster 2-10 0-0 4, Art Helms 4-10 0-8 8, Harlow Tucker 2-3 2-2 6, Don Boldebeck 5-29 11-17 21, Danny Dotson 6-14 2-2 14, Lupe Lopez 4-5 1-2 9, Andy McElween 0-1 0-0 0, Sam Sells 1-4 4-4 6, **Totals: 25-85 20-29 70**

Halftime - K-State 40, Houston 37, Fouled Out - Helms, Rebounds - K-State 59 (Parr 20, Stone 10, Vicens 8, Wallace 5, Kiddoo 3, Schneider 2, Fischer 1, Jedwabny 2, Richards 1), Houston 58 (Boldebeck 24, Dotson 6, Evans 6, Helms 6, Foster 2, Lopez 2, McElween 2, Tucker 2), Total Fouls - K-State 17, Houston 22, Technical Fouls - None, A - n/a.



■ 1958


Game 10

K-State 83, Cincinnati 80
NCAA Midwest Regional Semifinal, March 14, 1958
at Allen Fieldhouse (Lawrence, Kan.)

K-State (83) - Bob Boozer 9-25 6-11 24, Wally Frank 5-10 2-2 12, Hayden Abbott 0-1 0-0 0, Larry Fischer 1-1 3-4 5, Jack Parr 7-22 3-4 17, Don Matuszak 2-6 5-7 9, Roy DeWitz 4-10 7-10 15, Jim Holwerda 0-0 1-2 1, **Totals: 28-75 27-40 83**

Cincinnati (80) - Wayne Stevens 4-15 5-7 13, Oscar Robertson 12-20 6-8 30, Connie Dierking 4-17 10-13 18, Ralph Davis 4-12 2-4 10, Mike Mendenhall 3-10 3-3 9, Spud Hornsby 0-0 0-0 0, Ron Dykes 0-2 0-2 0, Larry Willey 0-0 0-1 0, Rod Nall 0-0 0-0 0, Bill Whitaker 0-0 0-0 0, **Totals: 27-76 26-38 80**

Halftime - Cincinnati 40, K-State 39, Regulation - K-State 74, Cincinnati 74, Fouled Out - Matuszak, Frank, Stevens, Robertson, Dierking, Rebounds - K-State 52 (Boozer 14, Parr 12, DeWitz 9, Frank 5, Matuszak 4, Abbott 2, Fischer 2), Cincinnati 37 (Robertson 14, Stevens 6, Dierking 5, Mendenhall 3, Willey 2, Davis 2, Dykes 1), Total Fouls - K-State 24, Cincinnati 26, Technical Fouls - None, A - n/a.



BOB BOOZER

Game 11

K-State 69, Oklahoma State 57
NCAA Midwest Regional Final, March 15, 1958
at Allen Fieldhouse (Lawrence, Kan.)

K-State (69) - Bob Boozer 12-16-2-5 26, Wally Frank 4-11-2-2 10, Hayden Abbott 0-1 0-0 0, Glen Long 0-0 0-0 0, Larry Fischer 0-0 0-0 0, Jack Parr 5-14 3-5 13, Don Matuszak 6-7 2-2 14, Roy DeWitz 3-6 0-2 6, Jim Holwerda 0-0 0-0 0, Sonny Ballard 0-0 0-0 0, **Totals: 30-55 9-17 69**

Oklahoma State (57) - Eddie Sutton 2-2 1-1 5, Joe Crutchfield 2-8 2-2 6, Arlen Clark 8-22 8-12 24, Roy Carberry 0-3 2-2 2, Jerry Adair 2-10 3-4 7, Larry Hale 4-9 3-4 11, Don Heffington 0-0 0-0 0, Dick Soergel 0-1 2-2 2, Dennis Walker 0-0 0-0 0, **Totals: 18-55 21-27 57**

Halftime - K-State 38, OSU 31, Fouled Out - None, Rebounds - K-State 36 (Parr 10, Boozer 9, Frank 8, Matuszak 5, DeWitz 2), OSU 21 (Clark 8, Adair 5, Hale 5, Crutchfield 1, Heffington 1), Total Fouls - K-State 19, OSU 14, Technical Fouls - None, A - n/a.


Game 12

Seattle 73, K-State 51
NCAA National Semifinal, March 21, 1958
at Freedom Hall (Louisville, Ky.)

K-State (51) - Bob Boozer 6-15 3-5 15, Wally Frank 6-12 3-4 15, Hayden Abbott 0-4 0-0 0, Glen Long 2-6 0-1 4, Larry Fischer 0-1 0-0 0, Jack Parr 2-11 0-1 4, Don Matuszak 3-8 1-3 7, Roy DeWitz 2-7 2-3 6, Jim Holwerda 0-2 0-0 0, **Totals: 21-66 9-17 51**

Seattle (73) - Don Ogorek 3-9 1-2 7, Jerry Frizzell 2-4 6-7 10, Jude Petrie 0-0 0-0 0, Elgin Baylor 9-21 5-7 23, Jim Harney 0-4 0-0 0, Charles Brown 5-6 4-5 14, Francis Saunders 5-11 2-3 12, Don Piasecki 1-1 3-4 5, John Kootneckoff 1-1 0-0 2, **Totals: 26-57 21-28 73**

Halftime - Seattle 37, K-State 32, Fouled Out - None, Rebounds - K-State 33 (Parr 8, Matuszak 7, Frank 7, Boozer 4, Long 4, Abbott 2, Holwerda 1), Seattle 56 (Baylor 22, Brown 13, Saunders 8, Ogorek 4, Frizzell 2, Harney 2), Total Fouls - K-State 18, Seattle 14, Technical Fouls - None, A - n/a.



Game 13

Temple 67, K-State 57
NCAA National Third Place Game, March 22, 1958
at Freedom Hall (Louisville, Ky.)

K-State (57) - Bob Boozer 6-19 7-9 19, Wally Frank 3-9 2-3 8, Hayden Abbott 6-11 2-2 14, Jack Parr 1-13 5-8 7, Don Matuszak 1-4 1-3 3, Roy DeWitz 3-12 0-1 6, Jim Holwerda 0-1 0-0 0, Sonny Ballard 0-1 0-0 0, Steve Douglas 0-1 0-0 0, **Totals: 20-71 17-26 57**

Temple (67) - Jay Norman 1-11 5-8 7, Mel Brodsky 4-13 2-5 10, Tink Van Patton 1-6 1-3 3, Dan Fleming 2-3 3-3 7, Bill Kennedy 8-16 7-9 23, Guy Rodgers 7-17 3-3 17, **Totals: 23-66 21-31 67**

Halftime - n/a, Fouled Out - Van Patton, Rebounds - K-State 51 (Boozer 12, Frank 11, Parr 10, DeWitz 4, Abbott 3, Matuszak 2, Douglas 1), Temple 54 (Norman 13, Brodsky 12, Van Patton 12, Fleming 6, Rodgers 4), Total Fouls - K-State 22, Temple 17, Technical Fouls - None, A - n/a.



1959

Game 14

K-State 102, DePaul 70
NCAA Midwest Regional Semifinal, March 13, 1959
at Allen Fieldhouse (Lawrence, Kan.)

K-State (102) - Wally Frank 9-13 5-6 23, Bob Boozer 7-21 2-3 16, Cedric Price 3-13 8-10 14, Don Matuszak 2-6 2-3 6, Steve Douglas 7-8 1-1 15, Mickie Heinz 1-5 4-4 6, Bill Guthridge 2-4 0-0 4, Glen Long 0-2 1-2 1, Jerry Johnson 2-2 0-0 4, Jim Holwerda 5-8 1-1 11, Gary Balding 0-0 0-0 0, Bob Graham 1-1 0-0 2, **Totals: 39-83 24-30 102**

DePaul (70) - Mike Salzinski 2-4 2-2 6, McKinley Cowsen 3-18 1-3 7, Jim Flemming 3-7 2-4 8, Bill Haig 3-11 3-4 9, Howie Carl 7-23 8-10 22, Paul Ruddy 6-10 6-7 18, **Totals: 24-73 22-30 70**

Halftime - K-State 49, DePaul 32, Fouled Out - Ruddy, Rebounds - K-State 62 (Boozer 12, Price 8, Douglas 6, Frank 4, Matuszak 4, Heinz 4, Johnson 3, Holwerda 2, Balding 2, Guthridge 1, Long 1), DePaul 51 (Flemming 11, Cowsen 9, Carl 6, Ruddy 6, Haig 5, Salzinski 1), Total Fouls - K-State 19, DePaul 20, Technical Fouls - None.

Game 15

Cincinnati 85, K-State 75
NCAA Midwest Regional Final, March 14, 1959
at Allen Fieldhouse (Lawrence, Kan.)

K-State (75) - Bob Boozer 11-26 10-13 32, Wally Frank 4-16 2-4 10, Cedric Price 1-6 9-10 11, Don Matuszak 4-7 0-0 8, Steve Douglas 1-5 1-1 3, Jim Holwerda 3-11 0-0 6, Mickie Heinz, Jerry Johnson 0-2 0-0 0, Bill Guthridge 1-3 1-2 3, **Totals: 26-82 23-31 75**

Cincinnati (85) - Oscar Robertson 8-19 8-9 24, Bob Wiesenbahn 6-12 0-1 12, Dave Tenwick 5-16 12-15 22, Ralph Davis 6-16 1-2 13, Bill Whitaker 1-4 2-3 4, Mel Landfried 4-5 2-3 10, Carl Bouldin 0-1 0-0 0, **Totals: 30-73 25-33 85**

Halftime - K-State 41, Cincinnati 39, Fouled Out - Boozer, Price, Douglas, Wiesenbahn, Rebounds - K-State 55 (Boozer 13, Heinz 8, Price 5, Matuszak 4, Douglas 4, Frank 3, Holwerda 3, Guthridge 2), Cincinnati 52 (Robertson 17, Landfried 10, Wiesenbahn 9, Tenwick 9, Davis 2), Total Fouls - K-State 23, Cincinnati 20, Technical Fouls - None, A - n/a.



1961

Game 16

K-State 75, Houston 64
NCAA Midwest Regional Semifinal, March 17, 1961
at Allen Fieldhouse (Lawrence, Kan.)

K-State (75) - Larry Comley 7-15 4-5 18, Pat McKenzie 3-7 1-3 7, Cedric Price 2-6 8-11 12, Al Peithman 1-8 2-2 4, Richard Ewy 2-3 0-1 4, Dave Nelson 1-5 4-4 6, Warren Brown 1-2 4-4 6, Mike Wroblewski 3-4 1-2 7, Phil Heitmeyer 2-3 1-1 5, George Davidson 2-2 2-2 6, Jerry Roy 0-0 0-0 0, Jim Baxter 0-0 0-0 0, **Totals: 24-55 27-35 75**

Houston (64) - Richard Molchany 1-1 1-1 3, Tommy Thomson 5-12 4-5 14, Ted Luckenbill 1-7 3-5 3, Jack Thompson 1-5 6-9 8, Gary Phillips 6-14 10-11 22, Lyle Harger 2-5 1-4 5, Dick Thurman 2-4 0-2 4, Norman Tuffli 0-1 1-1 1, Jim Lemmon 1-2 0-0 2, Denny Bishop 0-0 0-0 0, Bob Pollan 0-1 0-0 0, Bill Brown 0-0 0-0 0, **Totals: 19-51 26-36 64**

Halftime - K-State 33, Houston 29, Fouled Out - Luckenbill, Rebounds - K-State 48 (Comley 12, Price 12, McKenzie 4, Nelson 4, Heitmeyer 3, Wroblewski 3, Peithman 1, Brown 1, Davidson 1, Baxter 1), UH 39 (Luckenbill 7, Phillips 6, Harger 6, Thomson 5, Thurman 2, Tuffli 2, Molchany 1, Pollan 1), Total Fouls - K-State 26, UH 22, Technical Fouls - None, A - 8,500.

Game 17

Cincinnati 69, K-State 64
NCAA Midwest Regional Final, March 18, 1961
at Allen Fieldhouse (Lawrence, Kan.)

K-State (64) - Larry Comley 7-19 2-2 16, Pat McKenzie 1-4 1-1 3, Cedric Price 3-8 4-6 10, Al Peithman 5-11 0-0 10, Richard Ewy 3-5 1-4 7, Mike Wroblewski 3-7 5-5 11, Phil Heitmeyer 0-1 1-2 1, Dave Nelson 1-5 2-2 4, George Davidson 0-0 2-2 2, **Totals: 23-60 18-24 64**

Cincinnati (69) - Bob Wiesenbahn 8-12 6-9 22, Tom Thacker 5-11 6-10 16, Paul Hogue 3-6 2-6 8, Tony Yates 1-5 6-7 8, Carl Bouldin 4-16 2-4 10, Dale Heidtting 2-4 1-1 5, Fred Dierking 0-1 0-0 0, Tom Sizer 0-0 0-0 0, **Totals: 23-55 23-69**

Halftime - K-State 33, Cincinnati 33, Fouled Out - McKenzie, Ewy, Hogue, Heidtting, Rebounds - K-State 36 (Comley 9, Price 6, McKenzie 5, Nelson 3, Wroblewski 2, Peithman 1, Ewy 1, Heitmeyer 1), Cincinnati 52 (Wiesenbahn 12, Thacker 12, Hogue 7, Heidtting 5, Yates 4, Bouldin 2, Dierking 1), Total Fouls - K-State 26, Cincinnati 17, Technical Fouls - None, A - 10,000.



1964

Game 18

K-State 64, Texas-El Paso [UTEP] 60
NCAA Midwest Regional Semifinal, March 13, 1964
at Leavitt Arena (Wichita, Kan.)

K-State (64) - Max Moss 0-3 2-2 2, Willie Murrell 9-24 6-8 24, Sammy Robinson 5-6 4-6 14, Roger Suttner 5-10 6-8 16, Jeff Simons 2-7 2-3 6, Gary Williams 1-2 0-0 2, **Totals: 25-68 10-14 60**

UTEP (60) - Jim Barnes 1-5 2-3 4, Orsten Artis 1-12 0-1 2, Steve Tredennick 0-1 0-0 0, Andy Stoglin 5-12 2-2 12, Harry Flournoy 3-5 1-1 7, Charlie Banks 8-16 4-6 20, Bob Dibler 6-15 1-1 13, Ron Shockley 1-2 0-0 2, **Totals: 25-68 10-14 60**

Halftime - K-State 23, UTEP 21, Fouled Out - Barnes, Stoglin, Rebounds - K-State 46 (Suttner 13, Murrell 11, Moss 4, Robinson 4, Simons 4), UTEP 40 (Barnes 9, Banks 6, Stoglin 5, Flournoy 5, Artis 4, Dibler 4), Assists - K-State 10 (Moss 4, Simons 4), UTEP 13 (Artis 4, Flournoy 3, Dibler 3), Total Fouls - K-State 11, UTEP 19, Technical Fouls - None, A - 10,811.

■ 1964

Game 19

K-State 94, Wichita State 86
NCAA Midwest Regional Final, March 14, 1964
at Leavitt Arena (Wichita, Kan.)

K-State (94) - Max Moss 4-8 3-5 11, Willie Murrell 11-24 6-10 28, Sammy Robinson 2-7 7-10 11, Roger Suttner 7-11 2-4 16, Jeff Simons 6-14 2-3 14, Gary Williams 3-3 2-2 8, Ron Paradis 2-2 2-3 6, **Totals: 35-69 24-37 94**

Wichita State (86) - Dave Stallworth 14-22 9-12 37, Nate Bowman 4-6 4-5 12, Dave Leach 3-10 1-1 7, Criss 4-9 1-1 9, Smith 2-3 0-0 4, Nosich 0-0 0-0 0, Davis 0-1 0-0 0, Rowland 0-0 0-0 0, Kelly Pete 7-12 3-3 17, **Totals: 34-63 18-22 86**

Halftime - K-State 46, Wichita State 33, Fouled Out - Suttner, Simons, Bowman, Leach, Criss, Rebounds - K-State 40 (Murrell 10, Robinson 7, Suttner, Simons 6, Williams 6, Moss 2, Paradis 1), WSU 40 (Stallworth 16, Bowman 8, Leach 5, Pete 5, Smith 3, Davis 2, Criss 1), Assists - K-State 14 (Robinson 5, Simons 3), WSU 14 (Criss 6, Leach 3), Total Fouls - K-State 20, WSU 25, Technical Fouls - None, A - 10,815.

Game 20

UCLA 90, K-State 84
NCAA National Semifinal, March 20, 1964
at Municipal Auditorium (Kansas City, Mo.)

K-State (84) - Max Moss 3-9 1-1 7, Sammy Robinson 2-7 0-1 4, Jeff Simons 10-17 4-6 24, Roger Suttner 3-9 0-5 6, Willie Murrell 13-22 3-5 29, Ron Paradis 5-9 0-0 10, Gary Williams 1-1 2-3 4, Dave Nelson 0-1 0-0 0, Joe Gottfrid 0-0 0-0 0, Dick Barnard 0-1 0-0 0, **Totals: 37-76 10-21 84**

UCLA (90) - Gail Goodrich 7-18 0-0 14, Fred Slaughter 2-6 0-0 4, Walt Hazzard 7-10 5-7 19, Jack Hirsch 2-11 0-0 4, Keith Erickson 10-21 8-9 28, Doug McIntosh 3-5 2-3 8, Kenny Washington 5-11 3-4 13, **Totals: 36-82 18-23 90**

Halftime - UCLA 43, K-State 41, Fouled Out - None, Rebounds - K-State 42 (Murrell 13, Suttner 10, Simons 7, Robinson 5, Moss 5, Paradis 1, Williams 1), UCLA 45 (Erickson 10, McIntosh 10, Hazzard 7, Goodrich 6, Washington 6, Slaughter 5, Hirsch 1), Assists - K-State 14 (Moss 4, Robinson 2, Simons 2, Murrell 2, Paradis 2), UCLA 13 (Hazzard 9, Goodrich 2), Total Fouls - K-State 19, UCLA 19, Technical Fouls - None, A - 10,731.

Game 21

Michigan 100, K-State 90
NCAA National Third Place Game, March 21, 1964
at Municipal Auditorium (Kansas City, Mo.)

K-State (90) - Max Moss 4-9 3-3 11, Sammy Robinson 6-11 0-0 12, Jeff Simons 4-8 3-3 11, Roger Suttner 7-15 6-8 20, Willie Murrell 10-19 0-0 20, Gary Williams 2-4 0-1 4, Dave Nelson 2-6 1-1 5, Ron Paradis 1-4 3-4 5, Joe Gottfrid 1-1 0-0 2, Dick Barnard 0-1 0-0 0, Lou Poma 0-1 0-0 0, Jim Hoffman 0-0 0-0 0, **Totals: 37-79 16-20 90**

Michigan (100) - Bill Buntin 9-18 15-17 33, Bob Cantrell 8-17 4-5 20, Doug Hermer 0-3 0-0 0, Larry Tregoning 6-13 4-5 16, Oliver Darden 8-16 1-3 17, Jim Myers 3-10 1-2 7, George Pomey 2-4 0-0 4, John Clawson 1-3 1-2 3, **Totals: 37-84 26-34 100**

Halftime - Michigan 52, K-State 47, Fouled Out - Moss, Rebounds - K-State 37 (Murrell 10, Robinson 6, Suttner 5, Moss 3, Simons 3, Barnard 3, Williams 2, Nelson 2, Gottfrid 2, Poma 1), Michigan 50 (Buntin 14, Darden 14, Tregoning 8, Myers 6, Cantrell 3, Pomey 2, Clawson 2, Hermer 1), Assists - K-State 19 (Moss 6, Suttner 6), Michigan 18 (Buntin 4, Cantrell 4, Hermer 4), Total Fouls - K-State 23, Michigan 13, Technical Fouls - None, A - n/a.



■ 1968

Game 22

TCU 77, K-State 72
NCAA Midwest Regional Semifinal, March 15, 1968
at Leavitt Arena (Wichita, Kan.)

K-State (72) - Steve Honeycutt 7-17 5-5 19, Jeff Webb 4-12 3-6 11, Nick Pino 7-21 1-5 15, Earl Seyfert 4-9 2-5 10, Gene Williams 5-9 2-2 12, Fred Arnold 0-1 0-0 0, Ray Willis 0-2 0-0 0, Kent Litton 2-3 1-1 5, George Shupe 0-0 0-0 0, **Totals: 29-74 14-24 72**

TCU (77) - Mickey McCarty 8-23 1-1 17, Tom Swift 6-12 1-1 13, James 5-9 0-0 10, Rick Wittenbraker 6-14 6-8 18, Bill Swanson 0-4 1-2 1, Carey Sloan 0-2 5-5 5, Mike Sechrist 1-3 0-1 2, Jeff Harp 3-5 5-6 11, Randy Kerth 0-3 0-1 0, **Totals: 29-75 19-25 77**

Halftime - n/a, Fouled Out - Honeycutt, Swift, Rebounds - K-State 53 (Webb 12, Williams 10, Seyfert 9, Pino 8, Honeycutt 4, Willis 2, Litton 2), TCU 54 (McCarty 15, Wittenbraker 6, Sechrist 6, Cash 5, Swanson 5, Swift 4, Sloan 3, Harp 1, Kerth 1), Assists - K-State 12 (Webb 4, Williams 4), TCU 14 (Wittenbraker 4, Swanson 4), Total Fouls - K-State 17, TCU 18, Technical Fouls - None, A - 10,938.

Game 23

Louisville 93, K-State 63
NCAA Midwest Regional Consolation, March 16, 1968
at Leavitt Arena (Wichita, Kan.)

K-State (63) - Steve Honeycutt 8-22 2-4 18, Jeff Webb 2-7 0-2 4, Earl Seyfert 4-11 0-1 8, Gene Williams 1-3 4-4 6, Fred Arnold 0-1 0-0 0, Ray Willis 1-7 0-1 2, Kent Litton 0-1 0-0 0, George Shupe 0-1 0-0 0, Greg Dickerson 1-7 0-2 2, Mike Barber 7-13 3-8 17, Al Peithman 0-1 0-0 0, Mike Third 2-6 2-4 6, **Totals: 26-80 11-24 63**

Louisville (93) - Wes Unsled 9-14 7-10 25, Jerry King 6-13 0-0 12, Mike Grosso 2-6 2-2 6, Butch Beard 9-13 3-3 21, Fred Holden 6-10 4-4 16, Marv Selvy 4-6 0-1 8, Ed Lino-nis 1-1 0-2 2, Dennis Deeken 1-5 1-1 3, Gordon Minner 0-1 0-1 0, Gary Holland 0-0 0-0 0, **Totals: 38-69 17-24 93**

Halftime - Louisville 47, K-State 21, Fouled Out - None, Rebounds - K-State 49 (Barber 10, Third 7, Webb 5, Honeycutt 4, Seyfert 4, Williams 4, Willis 4, Dickerson 2, Litton 1, Shupe 1), Louisville 55 (Unsled 19, King 5, Beard 5, Selvy 5, Grosso 4, Holden 4, Deeken 2, Lino-nis), Assists - K-State 15 (Webb 3), Louisville 20 (Unsled 8), Total Fouls - K-State 17, Louisville 18, Technical Fouls - None, A - n/a



■ 1970

Game 24

New Mexico State 70, K-State 66
NCAA Midwest Regional Semifinals, March 12, 1970
at Allen Fieldhouse (Lawrence, Kan.)

K-State (66) - Bob Zender 3-10 1-2 7, Jerry Venable 12-30 2-8 26, David Hall 5-16 6-11 16, Jeff Webb 4-17 0-0 8, Wheeler Hughes 2-7 2-4 6, Terry Snider 1-4 0-0 2, Jack Thomas 0-0 0-1 0, David Lawrence 0-1 1-3 1, Eddie Smith 0-0 0-0 0, **Totals: 27-85 12-29 66**

NMSU (70) - John Burgess 0-4 3-3 3, Jeff Smith 3-10 2-3 8, Sam Lacey 5-12 5-7 15, Charlie Criss 4-9 5-7 13, Jimmy Collins 8-19 7-9 23, Bill Moore 0-0 0-0 0, Chito Reyes 2-3 2-2 6, Roy Neal 1-1 0-1 2, Milton Horne 0-0 0-0 0, **Totals: 23-58 24-32 70**

Halftime - NMSU 35, K-State 27, Fouled Out - Hall, Neal, Rebounds - K-State 58 (Hall 21, Venable 14, Zender 9, Snider 6, Lawrence 4, Hughes 3, Webb 1), NMSU 44 (Lacey 11, Burgess 10, Smith 7, Collins 6, Criss 4, Reyes 2, Neal 2, Moore 1, Horne 1), Total Fouls - K-State 22, NMSU 22, Technical Fouls - None, A - 10,200.

Game 25

K-State 107, Houston 98
NCAA Midwest Regional Consolation, March 14, 1970
at Allen Fieldhouse (Lawrence, Kan.)

K-State (107) - Bob Zender 7-13 1-3 15, Jerry Venable 11-26 2-4 24, David Hall 12-19 1-3 25, Jeff Webb 7-13 0-0 14, Wheeler Hughes 4-8 1-2 9, David Lawrence 2-4 2-6 6, Terry Snider 2-4 3-5 7, Eddie Smith 2-6 2-2 6, Jack Thomas 0-0 1-1 1, Mike Barber 0-0 0-0 0, Kent Litton 0-1 0-0 0, **Totals: 47-94 13-26 107**

Houston (98) - Ollie Taylor 10-18 6-11 26, Dwight Davis 7-14 2-3 16, Melvin Bell 0-0 0-0 0, Tom Gribben 6-16 5-9 17, Poo Welch 5-18 4-5 14, Jeff Hickman 7-12 2-2 16, Sonny Willis 0-3 1-3 1, Bob Hall 2-5 0-0 4, Mars Evans 0-2 0-0 0, John Youngdale 2-2 0-0 4, **Totals: 39-90 20-33 98**

Halftime - K-State 51, Houston 46, Fouled Out - Gribben, Venable, Hughes, Rebounds - K-State 65 (Hall 19, Venable 10, Zender 10, Smith 7, Webb 6, Hughes 5, Lawrence 5, Snider 1, Litton 1), Houston 47 (Taylor 13, Gribben 10, Davis 9, Hickman 6, Welch 5, Hall 4), Total Fouls - K-State 26, Houston 24, Technical Fouls - None, A - 8,400.



JERRY VENABLE



■ 1972


Game 26

K-State 66, Texas 55
NCAA Midwest Regional Semifinal, March 16, 1972
at Hilton Coliseum (Ames, Iowa)

K-State (66) - Ernie Kusnyer 5-9 5-12 20, Bob Zender 2-6 2-2 6, David Hall 4-6 5-6 13, Lon Kruger 4-9 3-4 11, Danny Beard 8-18 4-7 20, Larry Williams 1-4 0-0 2, Steve Mitchell 1-2 0-0 2, **Totals: 25-54 16-24 66**

Texas (55) - Larry Robinson 10-14 2-3 22, Eric Goscurth 0-5 0-1 0, B.G. Brosterhous 4-8 2-5 10, Joe Lenox 6-12 2-3 14, Harry Larrabee 2-10 1-1 5, Jack Louis 2-5 0-1 4, Jimmy Blacklock 0-0 0-0 0, **Totals: 24-54 7-14 55**

Halftime - K-State 36, Texas 25, Fouled Out - Larrabee, Rebounds - K-State 38 (Hall 12, Zender 9, Kusnyer 6, Williams 4, Kruger 3, Beard 2, Mitchell 2), Texas 27 (Larrabee 8, Louis 5, Goscurth 5, Brosterhous 4, Robinson 3, Lenox 2), Total Fouls - K-State 14, Texas 19, A - 10,000.



Game 27

Louisville 72, K-State 65
NCAA Midwest Regional Final, March 18, 1972
at Hilton Coliseum (Ames, Iowa)

K-State (65) - Ernie Kusnyer 4-6 5-5 13, Bob Zender 2-6 0-1 4, David Hall 4-9 0-2 8, Lon Kruger 3-8 8-9 14, Danny Beard 4-9 0-1 8, Bob Chipman 0-1 0-2 0, Steve Mitchell 3-7 0-0 6, Larry Williams 6-8 0-1 12, Lindbergh White 0-2 0-0 0, **Totals: 26-64 13-21 65**

Louisville (72) - Ron Thomas 6-10 6-10 18, Mike Lawhon 3-8 4-5 10, Al Vilcheck 4-9 0-0 8, Henry Bacon 4-10 0-3 8, Jim Price 11-16 3-4 25, Larry Carter 0-1 0-0 0, Bill Bun-ton 0-2 1-1 3, Ken Bradley 0-2 0-0 0, **Totals: 29-57 14-23 72**

Halftime - Louisville 42, K-State 26, Fouled Out - Vilcheck, Rebounds - K-State 32 (Hall 10, Kusnyer 6, Mitchell 5, Zender 4, Williams 3, Kruger 2, Beard 2), Louisville 39 (Thomas 14, Lawhon 7, Vilcheck 7, Bunton 6, Bacon 5), Total Fouls - K-State 19, Louisville 16, Technical Fouls - None, A - 10,000



■ 1973

Game 28

K-State 66, Louisiana 63
NCAA Midwest Regional Semifinal, March 15, 1973
at Hofheinz Pavilion (Houston, Texas)

K-State (66) - Lon Kruger 6-11 4-6 16, Bob Chipman 4-6 3-5 11, Larry Williams 2-8 0-0 4, Ernie Kusnyer 7-15 1-3 15, Steve Mitchell 4-7 0-0 8, Danny Beard 0-1 0-0 0, Jerry Thurston 1-3 1-2 3, Gene McVey 4-5 1-4 9, **Totals: 28-56 10-20 66**

Louisiana (63) - Dwight Lamar 8-21 2-2 18, Jerry Bisbano 2-7 0-0 4, Fred Saunders 4-8 0-0 8, Larry Fogle 4-14 2-3 10, Roy Ebron 5-15 6-7 16, Percy Wells 0-0 0-0 0, Andre Brown 0-0 0-0 0, Robert Wilson 3-7 1-2 7, **Totals: 26-72 11-14 63**

Halftime - K-State 38, Louisiana 26, Fouled Out - Mitchell, Bisbano, Rebounds - K-State 30 (Williams 7, Kusnyer 7, Mitchell 5, Thurston 3, McVey 3, Kruger 2, Chipman 2, Beard 1), Louisiana 39 (Ebron 12, Saunders 7, Fogle 7, Wilson 6, Lamar 4, Bisbano 2, Brown 1), Assists - K-State 18 (Chipman 6, Kruger 4), Louisiana 9 (Lamar 3, Saunders 2, Ebron 2), Turnovers - K-State 23, Louisiana 18, Total Fouls - K-State 18, Louisiana 21, Technical Fouls - None, A - 10,060.

Game 29

Memphis 92, K-State 72
 NCAA Midwest Regional Final, March 17, 1973
 at Hofheinz Pavilion (Houston, Texas)

K-State (72) - Lon Kruger 6-12 3-3 15, Bob Chipman 1-4 1-2 3, Larry Williams 2-8 0-0 4, Ernie Kusnyer 8-19 5-10 21, Steve Mitchell 6-14 0-1 12, Danny Beard 0-3 1-2 1, Doug Snider 0-3 0-0 0, Jerry Thruston 2-3 0-2 4, Gene McVey 4-7 4-4 12,
Totals: 29-73 14-24 72

Memphis (92) - Bill Laurie 2-4 4-4 8, Billy Buford 2-5 0-0 4, Larry Finch 10-16 12-12 32, Ronnie Robinson 7-10 0-0 14, Larry Kenon 7-12 0-0 14, Jerry Zetzlaff 0-1 0-2 0, Jim Liss 1-1 0-0 2, Ken Andrews 0-0 0-0 0, Doug McKinney 0-1 0-0 0, Wes Westfall 5-6 0-0 10, Bill Cook 3-6 2-2 8, Clarence Jones 0-0 0-0 0, **Totals: 37-62 18-20 92**
Halftime - Memphis 44, K-State 34, Fouled Out - None, Rebounds - K-State 34 (Mitchell 6, Kruger 5, Williams 5, Kusnyer 5, McVey 4, Chipman 2, Beard 1, Thruston 1), Memphis 47 (Robinson 16, Kenon 7, Westfall 6, Laurie 3, Buford 3, Cook 3, Finch 2, Laurie 2), Assists - K-State 12 (Kruger 4, Chipman 2, Kusnyer 2, Beard 2), Memphis 22 (Laurie 11, Finch 3), Turnovers - K-State 12, Memphis 17, Steals - K-State 14 (Kruger 3, Chipman 2, Beard 2, Snider 2, Thruston 2), Memphis 6 (Laurie 1, Buford 1, Finch 1, Robinson 1, Kenon 1, McKinney 1), Blocks - K-State 3 (Chipman 1, Williams 1, Kusnyer 1), Memphis 2 (Robinson 1, Kenon 1), Total Fouls - K-State 19, Memphis 22, Technical Fouls - None, A - 10,060.



■ **1975**

Game 30

K-State 69, Penn 62
 NCAA East Regional First Round, March 15, 1975
 at The Palestra (Philadelphia, Pa.)

K-State (69) - Doug Snider 2-6 1-2 5, Dan Droge 3-10 3-4 9, Carl Gerlach 8-13 4-5 20, Chuckie Williams 10-22 0-1 20, Mike Evans 4-10 5-5 13, Bob Noland 1-5 0-0 2, Jim Molinari 0-1 0-0 0, **Totals: 28-67 13-17 69**

Pennsylvania (62) - Henry Johnson 5-12 2-3 12, Robert Bigelow 7-16 1-2 15, Ron Haigler 8-21 1-3 17, Mark Lonetto 7-14 0-0 14, John Beecroft 1-4 0-0 2, Ed Stefanski 1-1 0-0 2, Myron Jones 0-2 0-0 0, **Totals: 29-70 4-8 62**

Halftime - K-State 40, Penn 28, Fouled Out - None, Rebounds - K-State 42 (Gerlach 16, Noland 10, Droge 8, Williams 3, Snider 2, Evans 2, Molinari 1), Penn 38 (Johnson 17, Haigler 9, Bigelow 8, Lonetto 2, Beecroft 1, Stefanski 1), Assists - K-State 11 (Evans 7, Gerlach 1), Penn 12 (Lonetto 4, Stefanski 3), Turnovers - K-State 15, Penn 17, Steals - K-State 6 (Droge 2, Snider 1, Gerlach 1, Evans 1, Noland 1), Penn 6 (Lonetto 3, Bigelow 1, Haigler 1, Beecroft 1), Blocks - K-State 3 (Gerlach 2, Noland 1), Penn 4 (Haigler 3, Johnson 1), Total Fouls - K-State 14, Penn 20, Technical Fouls - None, A - n/a.

Game 31

K-State 74, Boston College 65
 NCAA East Regional Semifinal, March 20, 1975
 at Providence Civic Center (Providence, R.I.)

K-State (74) - Chuckie Williams 15-25 2-23 2, Mike Evans 3-6 1-2 7, Doug Snider 3-3 0-0 6, Bob Noland 1-1 1-1 3, Carl Gerlach 9-10 2-4 20, Dan Droge 3-9 0-0 6,
Totals: 34-54 6-9 74

Boston College (65) - Jeff Jurgens 0-0 0-0 0, Mel Helkin 2-10 2-2 6, Mike Shirey 0-0 0-0 0, Bob Carrington 5-15 4-5 14, Jeff Hailey 5-14 0-0 10, Wil Morrison 7-20 3-4 17, Bill Collins 8-16 2-2 18, **Totals: 27-75 11-13 65**

Halftime - K-State 39, Boston College 36, Fouled Out - Carrington, Rebounds - K-State 39 (Gerlach 13, Droge 7, Evans 5, Snider 4, Williams 3), BC 34 (Morrison 9, Collins 8, Carrington 4, Hailey 3, Helkin 2), Assists - K-State 14 (Snider 6, Droge 3), BC 7 (Carrington 3, Helkin 2), Turnovers - K-State 22, BC 10, Steals - K-State 4 (Williams 2, Evans 2), BC 6 (Helkin 2, Carrington 2), Blocks - K-State 4 (Gerlach 2, Evans 1, Snider 1), BC 4 (Collins 2, Hailey 1, Morrison 1), Total Fouls - K-State 14, BC 7, Technical Fouls - None, A - 10,631.

Game 32

Syracuse 95, K-State 87 [OT]
 NCAA East Regional Final, March 22, 1975
 at Providence Civic Center (Providence, R.I.)

K-State (87) - Chuckie Williams 14-27 7-9 35, Mike Evans 6-21 8-20 4, Jim Molinari 0-0 0-0 0, Doug Snider 5-10 1-3 11, Bob Noland 0-1 2-2 2, Carl Gerlach 0-4 0-0 0, Dan Droge 5-15 1-2 11, Darryl Winston 4-6 0-0 8, **Totals: 34-84 19-24 87**

Syracuse (95) - Jim Lee 10-17 5-7 25, Larry Arrington 0-0 0-0 0, Ross Kindel 3-5 2-2 8, Jim Williams 4-8 2-2 10, Kevin King 4-7 2-2 10, Steve Shaw 0-0 0-1 0, Rudy Hackett 10-21 8-15 28, Earnie Seibert 1-4 0-0 2, Chris Sease 5-12 2-2 12,
Totals: 37-74 21-32 95



Halftime - K-State 38, Syracuse 36, Regulation - K-State 76, Syracuse 76, Fouled Out - Evans, Noland, Gerlach, Lee, Williams, Rebounds - K-State 54 (Droge 18, Williams 7, Evans 7, Snider 6, Noland 5, Gerlach 4), Syracuse 49 (Hackett 16, Sease 10, King 4, Kindel 4, Seibert 3, Williams 3, Lee 3, Shaw 1), Assists - K-State 13 (Evans 5, Williams 4), Syracuse 20 (Hackett 8, Lee 4), Turnovers - K-State 21, Syracuse 23, Steals - K-State 10 (Williams 2, Evans 2, Noland 2, Droge 2), Syracuse 9 (Williams 3, Kindel 2, Lee 2), Blocks - K-State 1 (Evans 1), Syracuse 7 (Hackett 3, King 2), Total Fouls - K-State 28, Syracuse 24, Technical Fouls - None, A - 9,295.



■ **1977**

Game 33

K-State 87, Providence 80
 NCAA Midwest Regional First Round, March 12, 1977
 at Lloyd Noble Center (Norman, Okla.)

Game 33: K-State vs. Providence, NCAA Midwest Regional First Round, March 12, 1977 at Lloyd Noble Center (Norman, Okla.)

K-State (87) - Curtis Redding 14-18 4-4 32, Larry Dassie 4-11 0-0 8, Darryl Winston 1-5 4-6 6, Scott Langton 9-12 1-2 19, Mike Evans 9-19 2-2 20, Dan Droge 0-2 0-0 0, Tyrone Ladson 1-2 0-0 2, Jerry Black 0-1 0-0 0, **Totals: 38-77 11-14 87**

Providence (80) - Bill Eason 6-9 0-0 12, Bruce Campbell 3-8 0-2 6, Robert Cooper 5-11 1-2 11, Joe Hassett 13-19 0-0 26, Dwight Williams 4-14 3-11, Robert Misevicius 7-15 0-0 14, Paul Oristaglin 0-1 0-0 0, **Totals: 38-77 4-7 80**

Halftime - PC 40, K-State 37, Fouled Out - None, Rebounds - K-State 42 (Dassie 11, Redding 9, Winston 9, Evans 4, Langton 3, Ladson 2, Black 1), PC 28 (Cooper 8, Misevicius 8, Hassett 6, Eason 2, Williams 2, Oristaglin 1), Assists - K-State 12 (Langton 6, Droge 2), PC 10 (Hassett 3, Misevicius 3), Turnovers - K-State 14, PC 10, Steals - K-State 8 (Redding 3, Winston 2, Evans 2), PC 8 (Williams 4, Campbell 1, Hassett 1, Misevicius 1, Oristaglin 1), Blocks - K-State 6 (Dassie 3, Winston 1, Langton 1, Ladson 1), PC 0, Total Fouls - K-State 12, PC 13, Technicals - None, A - 10,831.

Game 34

Marquette 67, K-State 66
 NCAA Midwest Regional Semifinals, March 17, 1977
 at Myriad Convention Center (Oklahoma City, Okla.)

K-State (66) - Curtis Redding 4-16 4-4 12, Larry Dassie 7-12 4-4 18, Darryl Winston 5-6 2-4 12, Scott Langton 3-5 2-2 8, Mike Evans 8-14 0-0 16, Dan Droge 0-1 0-0 0, Tyrone Ladson 0-0 0-0 0, **Totals: 27-54 12-14 66**

Marquette (67) - Bill Neary 0-2 0-0 0, Bo Ellis 5-14 9-11 19, Jerome Whitehead 1-9 0-0 2, Butch Lee 12-23 2-2 26, Jim Boylan 4-4 0-0 8, Gary Rosenberger 0-4 0-0 0, Bernard Toone 2-4 4-5 8, Jim Dudley 2-3 0-0 4, **Totals: 26-63 15-18 67**

Halftime - K-State 36, Marquette 28, Fouled Out - Redding, Rebounds - K-State 40 (Redding 14, Winston 11, Dassie 6, Langton 5), MU 29 (Whitehead 6, Toone 5, Lee 4, Neary 3, Ellis 3, Duoley 3, Boylan 2, Rosenberger 1), Assists - K-State 12 (Redding 4, Evans 3, Langton 3), MU 5 (Lee 2, Neary 1, Ellis 1, Duoley 1), Turnovers - K-State 22, MU 13, Steals - K-State 4 (Winston 2, Evans 1, Ladson 1), MU 7 (Lee 2, Boylan 2), Blocks - K-State 3 (Dassie 2, Redding 1), MU 1 (Ellis 1), Total Fouls - K-State 19, MU 15, Technical Fouls - MU Bench, A - 10,185.





■ 1980

Game 35

#7 seed K-State 71, #10 seed Arkansas 53
NCAA Midwest Regional First Round, March 6, 1980
at Devaney Sports Center (Lincoln, Neb.)

K-State (71) - Ed Nealy 3-5 4-5 10, Jari Wills 6-10 0-1 12, Les Craft 2-2 1-2-5, Glenn Marshall 6-10 0-2 12, Rolando Blackman 5-8 5-8 15, Tim Jankovich 0-1 2-2-2, Tyrone Adams 2-4 3-5 7, Billy Lewis 0-0 0-0 0, Manley Ray 1-2 2-3 4, Dean Danner 1-1 0-0 2, Eric Salter 1-2 0-0 2, Greg Prudhoe 0-0 0-0 0, Eduardo Galvao 0-0 0-0 0,
Totals: 27-45 17-28 71

Arkansas (53) - Brad Friess 1-3 3-4 5, Alan Zahn 6-11 1-2 13, Scott Hastings 3-10 2-2 8, Keith Hilliard 1-3 0-0 2, U.S. Reed 8-18 0-0 16, Leroy Sutton 0-1 0-0 0, Mike Young 1-3 0-1 2, Tony Brown 0-4 2-4 2, Greg Skulman 0-0 0-0 0, Carey Kelly 1-3 3-4 5,
Totals: 21-56 11-17 53

Halftime - K-State 27, UA 21, Fouled Out - None, Rebounds - K-State 32 (Nealy 8, Wills 4, Marshall 4, Blackman 4, Ray 4), UA 33 (Zahn 14, Reed 8), Assists - K-State 13 (Craft 4, Blackman 2, Jankovich 2), UA 15 (Hastings 4, Zahn 3, Hilliard 3, Brown 3), Turnovers - K-State 18, UA 20, Steals - K-State 13 (Marshall 6, Nealy 3), UA 8 (Zahn 4, Hastings 2), Blocks - K-State 3 (Nealy 1, Marshall 1, Adams 1), UA 4 (Zahn 2, Hastings 1, Hilliard 1), Total Fouls - K-State 19, UA 23, Technical Fouls - None, A - 8,000.

Game 36

#2 seed Louisville 71, #7 seed K-State 69
NCAA Midwest Regional Second Round, March 8, 1980
at Devaney Sports Center (Lincoln, Neb.)

K-State (69) - Ed Nealy 3-12 3-9, Jari Wills 3-5 3-4 9, Les Craft 3-4 0-0 6, Glenn Marshall 8-14 0-0 16, Rolando Blackman 6-18 7-8 19, Tyrone Adams 5-9 0-0 10,
Totals: 28-62 13-15 69

Louisville (71) - Rodney McCray 4-6 0-0 8, Derek Smith 9-14 2-2 20, Wiley Brown 4-5 1-2 9, Jerry Eaves 0-3 0-0 0, Darrell Griffith 8-20 2-3 18, Tony Branch 1-1 0-0 2, Roger Burkman 1-1 2-2 4, Poncho Wright 4-6 2-2 10, **Totals: 31-56 9-11 71**
Halftime - UofL 39, K-State 37, Regulation - K-State 67, UofL 67, Fouled Out - None, Rebounds - K-State 33 (Nealy 11, Wills 6), UofL 29 (Brown 6, Griffith 6), Assists - K-State 21 (Marshall 8, Blackman 7), UofL 17 (Griffith 8, Burkman 3), Turnovers - K-State 14, UofL 19, Steals - K-State 9 (Wills 3, Marshall 3), UofL 4 (McCray 1, Eaves 1, Burkman 1, Wright 1), Blocks - K-State 0, UofL 3 (McCray 1, Burkman 1, Wright 1), Total Fouls - K-State 15, Louisville 15, Technical Fouls - None, A - 14,558.




■ 1981

Game 37

#8 seed K-State 64, #9 seed San Francisco 60
NCAA West Regional First Round, March 12, 1981
at Pauley Pavilion (Los Angeles, Calif.)

K-State (64) - Tyrone Adams 2-11 0-1 4, Ed Nealy 3-10 2-3 8, Randy Reed 11-13 2-3 24, Rolando Blackman 4-6 0-0 8, Tim Jankovich 1-2 0-0 2, Fred Barton 1-4 0-0 2, Les Craft 5-6 0-0 10, Eduardo Galvao 2-3 2-3 6, Greg Prudhoe 0-0 0-0 0, **Totals: 29-55 6-10 64**
San Francisco (60) - John Hegwood 4-8 0-0 8, Bart Bowers 4-8 0-0 8, Wallace Bryant 7-20 1-4 15, Ken McAlister 4-4 1-2 9, Quintin Dailey 8-18 4-5 20, Eric Slaymaker 0-0 0-0 0, Crossetti Speight 0-1 0-0 0, **Totals: 27-59 6-11 60**

Halftime - USF 34, K-State 25, Fouled Out - None, Rebounds - K-State 26 (Craft 6, Reed 5, Nealy 5, Blackman 5), USF 33 (Hegwood 9, Bowers 7), Assists - K-State 19 (Nealy 5, Adams 5), USF 12 (McAlister 5, Bowers 2, Dailey 2), Turnovers - K-State 9, USF 6, Steals - K-State 1 (Galvao 1), USF 5 (Hegwood 1, Bowers 1, Bryant 1, McAlister 1, Dailey 1), Blocks - K-State 2 (Reed 1, Blackman 1), USF 0, Total Fouls - K-State 14, USF 18, Technical Fouls - None, A - n/a.



ROLANDO BLACKMAN

Game 38

#8 seed K-State 50, #1 seed Oregon State 48
NCAA West Regional Second Round, March 14, 1981
at Pauley Pavilion (Los Angeles, Calif.)

K-State (50) - Tyrone Adams 4-5 4-5 12, Ed Nealy 2-3 7-7 11, Randy Reed 2-5 1-2 5, Rolando Blackman 6-13 2-2 14, Eduardo Galvao 3-5 2-2 8, Fred Barton 0-0 0-0 0, Les Craft 0-2 0-0 0, Steve Reid 0-0 0-0 0, Tim Jankovich 0-0 0-0 0,
Totals: 17-33 16-18 50

Oregon State (48) - Lester Conner 3-5 0-0 6, Charlie Sitton 2-6 0-1 4, Steve Johnson 5-10 6-8 16, Mark Radford 3-6 2-3 8, Ray Blume 5-10 0-0 10, Jeff Stott 2-4 0-0 4, Rob Holbrook 0-1 0-0 0, Bill McShane 0-0 0-0 0, **Totals: 20-42 8-12 48**

Halftime - OSU 26, K-State 19, Fouled Out - Johnson, Rebounds - K-State 21 (Nealy 9, Reed 4), OSU 16 (Johnson 6, Sitton 4, Blume 4), Assists - K-State 8 (Blackman 2, Nealy 2), OSU 9 (Johnson 3, Conner 2), Turnovers - K-State 20, OSU 13, Steals - K-State 3 (Nealy 2, Adams 1), OSU 8 (Conner 5, Radford 2), Blocks - K-State 1 (Craft 1), OSU 2 (Johnson 2), Fouls - K-State 15, OSU 18, Technical Fouls - None, A - n/a.

Game 39

#8 seed K-State 57, #4 seed Illinois 52
NCAA West Regional Semifinal, March 19, 1981
at Huntsman Center (Salt Lake City, Utah)

K-State (57) - Tyrone Adams 5-6 1-2 11, Ed Nealy 4-9 4-4 12, Randy Reed 3-3 1-2 7, Tim Jankovich 2-5 4-7 8, Rolando Blackman 4-9 4-6 12, Fred Barton 1-1 0-0 2, Eduardo Galvao 1-6 3-4 5, Les Craft 0-0 0-0 0, **Totals: 20-39 17-25 57**

Illinois (52) - Eddie Johnson 7-15 1-1 15, Mark Smith 5-10 0-0 10, Derek Holcomb 2-4 0-0 4, Derek Harper 0-7 0-0 0, Perry Range 5-9 0-0 10, Craig Tucker 2-10 1-2 5, James Griffin 4-7 0-0 8, Quinn Richardson 0-0 0-0 0, **Totals: 25-62 2-3 52**

Halftime - K-State 30, Illinois 27, Fouled Out - None, Rebounds - K-State 27 (Nealy 14, Blackman 3), Illinois 34 (Johnson 9, Holcomb 7), Assists - K-State 11 (Jankovich 5, Adams 4), Illinois 14 (Harper 7, Smith 5), Turnovers - K-State 7, Illinois 7, Steals - K-State 7 (Nealy 3, Jankovich 1, Blackman 1, Barton 1, Craft 1), Illinois 1 (Holcomb 1), Blocks - K-State 0, Illinois 3 (Harper 2, Johnson 1), Fouls - K-State 9, Illinois 22, Technical Fouls - None, A - 15,429.

Game 40

#2 seed Illinois 82, #8 seed K-State 68
NCAA West Regional Final, March 21, 1981
at Huntsman Center (Salt Lake City, Utah)

K-State (68) - Tyrone Adams 2-9 0-1 4, Ed Nealy 6-10 0-0 12, Randy Reed 6-12 7-19, Tim Jankovich 1-6 2-4 4, Rolando Blackman 10-17 1-1 21, Steve Reid 0-1 0-0 0, Fred Barton 2-4 0-0 0, Eduardo Galvao 2-8 0-0 4, Les Craft 0-2 0-0 0,
Totals: 29-69 10-13 68

North Carolina (82) - Al Wood 10-17 1-1 21, James Worthy 6-16 3-4 15, Sam Perkins 7-14 2-2 16, Mike Pepper 2-2 0-0 4, Jimmy Black 1-3 6-6 8, Jim Braddock 1-1 0-0 2, Eric Kenny 0-1 0-0 0, Pette Budko 0-0 0-0 0, Jeb Barlow 0-0 0-0 0, Matt Doherty 6-7 4-6 16, Chris Brust 0-0 0-0 0, Cecil Exum, **Totals: 33-61 16-19 82**

Halftime - UNC 42, K-State 29, Fouled Out - None, Rebounds - K-State 30 (Blackman 10, Adams 7, Nealy 7), UNC 39 (Wood 17, Perkins 11), Assists - K-State 17 (Jankovich 7, Adams 3, Nealy 3), UNC 20 (Worthy 5, Perkins 4), Turnovers - K-State 8, UNC 8, Steals - K-State 4 (Nealy 3, Galvao 1), UNC 6 (Worthy 2, Doherty 2), Blocks - K-State 1 (Reed 1), UNC 2 (Wood 1, Perkins 1), Total Fouls - K-State 19, UNC 16, Technical Fouls - UNC Bench, Worthy, Perkins, A - 15,429.



■ 1982

Game 41

#5 seed K-State 77, #12 seed Northern Illinois 68
NCAA Midwest Regional First Round, March 12, 1982
at Reunion Arena (Dallas, Texas)

K-State (77) - Ed Nealy 2-7 1-2 5, Randy Reed 7-9 1-4 15, Les Craft 5-7 11-11 21, Tim Jankovich 3-6 7-8 13, Tyrone Adams 4-9 2-2 10, Lafayette Watkins 0-2 0-0 0, Ed Galvao 3-4 7-8 13, Kenny Williams 0-0 0-0 0, Chris Rorabaugh 0-0 0-0 0,
Totals: 24-44 29-35 77

Northern Illinois (68) - Jon Collins 0-5 0-0 0, Tim Dillon 4-10 0-0 8, Allen Rayhorn 6-13 5-8 17, Keith Gray 4-9 2-2 10, Leonard Hayes 9-17 0-0 18, Carl Armato 1-1 0-0 2, Terry Green 0-1 0-0 0, Ron Lindfors 4-7 1-2 9, Bruce Johnson 1-1 2-2 4, Mike Padden 0-0 0-0 0, Kerry Mitchell 0-1 0-0 0, Joe Parys 0-0 0-0 0,
Totals: 29-65 10-14 68

Halftime - K-State 31, NIU 25, Fouled Out - Dillon, Rayhorn, Rebounds - K-State 30 (Craft 8, Nealy 5, Galvao 5), NIU 33 (Rayhorn 13, Lindfors 4), Assists - K-State 15 (Craft 4, Jankovich 4), NIU 22 (Dillon 6, Hayes 5), Turnovers - K-State 14, NIU 9, Steals - K-State 3 (Adams 2, Nealy 1), NIU 8 (Hayes 4, Rayhorn 2), Blocks - K-State 4 (Craft 3, Reed 1), NIU 3 (Rayhorn 2, Gray 1), Total Fouls - K-State 15, NIU 25, Technical Fouls - None, A - n/a.

Game 42

#5 seed K-State 65, #4 seed Arkansas 64
NCAA Midwest Regional Second Round, March 14, 1982
at Reunion Arena (Dallas, Texas)

K-State (65) - Ed Nealy 5-7 1-1 11, Randy Reed 4-9 0-0 8, Les Craft 6-11 1-1 13, Tim Jankovich 4-7 0-0 8, Tyrone Adams 8-11 5-6 21, Lafayette Watkins 0-1 0-0 0, Ed Galvao 2-2 0-2 4, **Totals: 29-48 7-13 65**

Arkansas (64) - Tony Brown 7-11 1-2 15, Keith Peterson 5-7 0-0 10, Scott Hastings 8-17 0-2 16, Darrell Walker 5-12 3-6 13, Alvin Robertson 1-4 4-4 6, Brad Friess 0-0 0-0 0, Ricky Norton 1-3 2-2 4, Carey Kelly 0-0 0-0 0, **Totals: 27-54 10-16 64**

Halftime - Arkansas 32, K-State 31, Fouled Out - Craft, Rebounds - K-State 30 (Nealy 9, Reed 9), Arkansas 25 (Walker 10, Hastings 8), Assists - K-State 21 (Craft 6, Adams 4), Arkansas 17 (Walker 6, Brown 4), Turnovers - K-State 17, Arkansas 14, Steals - K-State 8 (Nealy 5, Reed 1, Craft 1, Jankovich 1), Arkansas 9 (Walker 4, Robertson 3), Blocks - K-State 5 (Craft 5), Arkansas 4 (Walker 3, Brown 1), Total Fouls - K-State 17, Arkansas 17, A - 13,500.

Game 43

#8 seed Boston College 69, #5 seed K-State 65
NCAA Midwest Regional Semifinal, March 19, 1982
at Kiel Auditorium (St. Louis, Mo.)

K-State (65) - Ed Nealy 3-6 0-0-6, Randy Reed 5-10 6-7 16, Les Craft 2-4 0-0-4, Tim Jankovich 5-10 0-0-10, Tyrone Adams 8-17 0-2 16, Lafayette Watkins 3-6 1-2-7, Ed Galvao 3-5 0-0-6, Eddie Elder 0-0 0-0-0, **Totals: 29-58 7-11 65**

Boston College (69) - Rich Shrigley 0-1 0-0-0, Martin Clark 2-5 3-3 7, Jay Murphy 2-6 7-8 11, Dwan Chandler 1-3 0-0-2, John Bagley 4-12 2-2 10, Michael Adams 7-8 6-8 20, John Garris 7-14 4-5 18, Mark Schmidt 0-0 0-0-0, Burnett Adams 0-0 1-2 1, **Totals: 23-49 23-28 69**

Halftime - K-State 41, BC 36, Fouled Out - None, Rebounds - K-State 20 (Nealy 10, Reed 5, Adams 5), BC 32 (Murphy 7, Garris 7), Assists - K-State 20 (Jankovich 7, Nealy 4), BC 14 (Shrigley 4, Adams 3), Turnovers - K-State 13, BC 12, Steals - K-State 5 (Galvao 3, Jankovich 1, Reed 1), BC 7 (Chandler 2, Bagley 2), Blocks - K-State 4 (Craft 4), BC 5 (Garris 4, Murphy 1), Total Fouls - K-State 21, BC 17, A - 18,050.



■ 1987

Game 44

#9 seed K-State 82, #8 seed Georgia 79 (OT)
NCAA West Regional First Round, March 12, 1987
at Huntsman Center (Salt Lake City, Utah)

K-State (82) - Charles Bledsoe 6-12 1-4 13, Lance Simmons 0-1 0-0-0, Mitch Richmond 10-19 9-12 34, Lynn Smith 0-0 0-0-0, Steve Henson 1-3 2-2 4, William Scott 5-8 4-4 17, Mark Dobbins 0-0 0-0-0, Norris Coleman 6-12 2-4 14, Ron Meyer 0-0 0-0-0, **Totals: 28-55 18-26 82**

Georgia (79) - Chad Kessler 7-11 2-4 16, Derrick Kirce 1-2 0-0-2, Eric Burdette 3-5 2-2 8, Dennis Williams 3-12 0-0-6, Willie Anderson 13-20 6-6 35, Milt Blakeley 1-4 0-2 2, Mike Harron 0-0 1-2 1, Alec Kessler 4-5 1-2 9, **Totals: 32-59 12-16 79**

Halftime - K-State 31, Georgia 29, Regulation - K-State 72, Georgia 72, Fouled Out - None, Rebounds - K-State 32 (Richmond 11, Coleman 11), Georgia 31 (Kessler, C 6, Kessler, A 6), Assists - K-State 17 (Henson 5, Richmond 5), Georgia 18 (Kirce 5, Williams 5, Anderson 5), Turnovers - K-State 17, Georgia 17, Steals - K-State 6 (Henson 2, Scott 2), Georgia 8 (Anderson 2, Kessler, C 1, Kirce 1, Burdette 1, Williams 1, Blakeley 1, Kessler, A 1), Blocks - K-State 2 (Bledsoe 2), Georgia 0, 3-Point FGs - K-State 8-9 (Richmond 5-5, Scott 3-4), Georgia 3-7 (Anderson 3-5, Blakeley 0-2), Total Fouls - K-State 16, Georgia 21, Technical Fouls - None, A - n/a.

Game 45

#1 seed UNLV 80, #8 seed K-State 61
NCAA West Regional Second Round, March 14, 1987
at Huntsman Center (Salt Lake City, Utah)

K-State (61) - Charles Bledsoe 3-4 1-2 7, Lance Simmons 0-2 0-1 0, Mitch Richmond 8-18 3-6 19, Lynn Smith 0-2 0-0-0, Steve Henson 3-9 0-0 6, William Scott 4-7 3-5 13, Mark Dobbins 0-0 0-0-0, Percy Eddie 0-0 0-0-0, Norris Coleman 6-9 2-3 14, Ron Meyer 1-1 0-0-2, **Totals: 25-52 9-17 61**

UNLV (80) - Mark Wade 1-5 0-1 2, Freddie Banks 5-13 2-5 15, Gerald Paddio 4-15 0-0 10, Armon Gilliam 9-17 6-6 24, Jarvis Basnight 4-4 6-6 14, Stacey Cvijanovich 0-0 2-2, Gary Graham 3-5 2-2 9, Eldridge Hudson 1-1 0-0-2, David Willard 1-4 0-0-2, **Totals: 28-64 18-19 80**

Halftime - UNLV 36, K-State 27, Fouled Out - Graham, Smith, Rebounds - K-State 32 (Richmond 14, Coleman 4), UNLV 35 (Gilliam 11, Basnight 10), Assists - K-State 11 (Henson 4, Richmond 4), UNLV 18 (Wade 13, Banks 1, Gilliam 1, Cvijanovich 1, Graham 1, Willard 1), Turnovers - K-State 16, UNLV 23, Steals - K-State 5 (Bledsoe 2, Smith 1, Richmond 1, Coleman 1), UNLV 8 (Wade 2, Hudson 2), Blocks - K-State 4 (Coleman 2, Richmond 1, Bledsoe 1), UNLV 5 (Banks 2, Willard 2), 3-Point FGs - K-State 2-5 (Scott 2-2, Henson 0-2 Richmond 0-1), UNLV 6-25 (Banks 3-10, Paddio 2-10, Graham 1-3, Wade 0-2), Fouls - K-State 18, UNLV 20, Fouls - None, A - n/a.



MITCH RICHMOND



■ 1988

Game 46

#4 seed K-State 66, #13 seed La Salle 53
NCAA Midwest Regional First Round, March 17, 1988
at the Joyce Center (South Bend, Ind.)

K-State (66) - Mitch Richmond 9-17 10-10 30, Charles Bledsoe 3-4 1-2 7, Ron Meyer 3-3 1-1 7, Steve Henson 1-6 0-0 3, William Scott 6-12 0-0 17, Buster Glover 1-2 0-0-2, Carlos Diggins 0-0 0-0-0, Favio De Almeida 0-0 0-0-0, Mark Dobbins 0-0 0-0-0, Fred McCoy 0-1 0-0-0, **Totals: 23-45 12-13 66**

LaSalle (53) - Lionel Simmons 7-14 6-12 20, Tim Legler 4-9 0-0 10, Craig Conlin 3-6 0-0 6, Doug Overton 4-10 0-0 9, Rich Tarr 1-1 0-0 3, Sam Rines 1-2 0-0 3, Bob Johnson 1-4 0-0 2, Ralph Flowers 0-1 0-0 0, Eric Lee 0-0 0-0 0, Ken Palczewski 0-0 0-0 0, **Totals: 21-57 6-12 53**

Halftime - K-State 34, LaSalle 23, Fouled Out - None, Rebounds - K-State 36 (Bledsoe 8, Richmond 7), LaSalle 23 (Simmons 10, Conlin 3, Overton 3, Tarr 3), Assists - K-State 19 (Richmond 9, Scott 3, Glover 3), LaSalle 9 (Legler 3, Simmons 2, Tarr 2), Turnovers - K-State 13, LaSalle 6, Steals - K-State 2 (Richmond 1, Meyer 1), LaSalle 6 (Overton 2, Simmons 1, Tarr 1, Johnson 1, Flowers 1), Blocks - K-State 2 (Richmond 1, Meyer 1), LaSalle 2 (Simmons 1, Legler 1), 3-Point FGs - K-State 8-20 (Scott 5-11, Richmond 2-5, Henson 1-4), LaSalle 5-19 (Legler 2-6, Overton 1-4, Tarr 1-7, Rines 1-1, Flowers 0-1), Total Fouls - K-State 8, LaSalle 13, Technical Fouls - None, A - 10,760.

Game 47

#4 seed K-State 66, #5 seed DePaul 58
NCAA Midwest Regional Second Round, March 19, 1988
at the Joyce Center (South Bend, Ind.)

K-State (66) - Mitch Richmond 6-14 6-7 19, Charles Bledsoe 2-7 0-3 4, Ron Meyer 4-4 1-2 9, Steve Henson 3-7 2-4 10, William Scott 7-10 2-2 23, Mark Nelson 0-0 0-0 0, Buster Glover 0-0 0-0 0, Mark Dobbins 0-0 0-0 0, Fred McCoy 0-1 1-1 1, **Totals: 22-43 12-19 66**

DePaul (58) - Andy Laux 2-5 0-0 6, Kevin Holland 4-5 0-0 8, Stanley Brundy 2-5 4-6 8, Rod Strickland 7-19 2-4 19, Kevin Edwards 3-14 0-0 6, Terence Greene 3-10 0-2 9, James Hamby 0-0 0-0 0, Kevin Golden 1-1 0-0 2, **Totals: 22-59 6-12 58**

Halftime - K-State 30, DePaul 29, Fouled Out - None, Rebounds - K-State 28 (Bledsoe 10, Richmond 8), DePaul 36 (Brundy 11, Holland 9), Assists - K-State 15 (Henson 4, Scott 4), DePaul 17 (Strickland 8, Edwards 4), Turnovers - K-State 11, DePaul 6, Steals - K-State 3 (Meyer 1, Henson 1, Scott 1), DePaul 8 (Edwards 3, Holland 2, Brundy 2), Blocks - K-State 0, DePaul 2 (Brundy 1, Hamby 1), 3-Point FGs - K-State 10-13 (Scott 7-8, Henson 2-3, Richmond 1-2), DePaul 8-21 (Greene 3-7, Strickland 3-8, Laux 2-5, Edwards 0-1), Total Fouls - K-State 9, DePaul 18, Technical Fouls - None, A - 10,760.

Game 48

#4 seed K-State 73, #1 seed Purdue 70
NCAA Midwest Regional Semifinals, March 25, 1988
at Silverdome (Pontiac, Mich.)

K-State (73) - Mitch Richmond 10-20 5-8 27, Charles Bledsoe 2-6 1-3 5, Ron Meyer 2-8 1-2 5, Steve Henson 1-3 2-2 5, William Scott 6-11 0-0 17, Buster Glover 1-1 0-0-2, Fred McCoy 4-8 0-1 8, Mark Dobbins 2-4 0-0 4, **Totals: 28-61 9-16 73**

Purdue (70) - Kip Jones 0-0 0-0 0, Todd Mitchell 6-15 1-4 13, Melvin McCants 5-12 3-4 13, Everette Stephens 7-11 1-1 20, Troy Lewis 5-11 5-6 19, Tony Jones 1-3 0-2 2, Steve Scheffler 0-0 1-2 1, Ryan Berning 1-1 0-0 2, **Totals: 25-53 11-17 70**

Halftime - PU 43, K-State 34, Fouled Out - None, Rebounds - K-State 33 (Richmond 11, McCoy 6), PU 35 (Mitchell 9, Jones 6), Assists - K-State 18 (Henson 12, Richmond 3, Meyer 3), PU 18 (Stephens 9, Jones 6), Turnovers - K-State 7, PU 12, Steals - K-State 4 (Bledsoe 2, Henson 2), PU 4 (Jones 2, Mitchell 1, Lewis 1), Blocks - K-State 3 (Meyer 2, Bledsoe 1), PU 5 (McCants 2, Stephens 2), 3-Point FGs - K-State 8-10 (Scott 5-5, Richmond 2-4, Henson 1-1), PU 9-16 (Stephens 5-7, Lewis 4-8, Mitchell 0-1), Total Fouls - K-State 20, PU 18, Technical Fouls - None, A - 31,309.


Game 49

#6 seed Kansas 71, #4 seed K-State 58
NCAA Midwest Regional Final, March 27, 1988
at Silverdome (Pontiac, Mich.)

K-State (58) - Mitch Richmond 4-14 2-4 11, Charles Bledsoe 5-6 0-4 10, Ron Meyer 1-3 0-0 2, Steve Henson 2-8 0-0 6, William Scott 6-15 2-2 18, Fred McCoy 3-5 3-4 9, Buster Glover 1-3 0-0 2, Carlos Diggins 0-0 0-0 0, Mark Dobbins 0-0 0-0 0, Todd Stanfield 0-0 0-0 0, **Totals: 22-54 7-14 58**

Kansas (71) - Milt Newton 7-10 2-2 18, Chris Piper 3-6 0-2 6, Danny Manning 10-18 0-1 20, Kevin Pritchard 2-7 3-4 8, Jeff Gueldner 0-3 0-0 0, Scooter Barry 5-6 4-4 15, Keith Harris 2-3 0-0 4, Lincoln Minor 0-1 0-0 0, Mike Maddox 0-0 0-0 0, Clint Normore 0-0 0-0 0, Marvin Maddox 0-0 0-0 0, **Totals: 29-54 9-14 71**

Halftime - K-State 29, KU 27, Rebounds - K-State 29 (Bledsoe 9, McCoy 5), KU 32 (Newton 9, Manning 6), Assists - K-State 15 (Henson 5, Richmond 5), KU 22 (Newton 7, Pritchard 7), Turnovers - K-State 12, KU 10, Steals - K-State 4 (Scott 2, Meyer 1, Henson 1), KU 6 (Pritchard 2, Harris 2), Blocks - K-State 3 (Bledsoe 1, Henson 1, Scott 1), KU 1 (Manning 1), 3-Point FGs - K-State 7-22 (Scott 4-10, Henson 2-6, Richmond 1-5, Glover 0-1), KU 4-11 (Newton 2-3, Pritchard 1-3, Barry 1-1, Piper 0-1, Manning 0-1, Gueldner 0-1), Total Fouls - K-State 14, KU 13, Technical Fouls - None, A - 31,632.



■ 1989


Game 50

#11 Minnesota 86, #6 seed K-State 75
NCAA East Regional First Round, March 16, 1989
at Greensboro Coliseum (Greensboro, N.C.)

K-State (75) - Lance Simmons 3-3 2-2 8, Mark Dobbins 0-3 0-0 0, Fred McCoy 5-7 2-5 12, LaKeith Humphrey 5-15 5-6 16, Steve Henson 8-23 3-4 24, Todd Stanfield 0-0 0-0 0, Steve Fritz 0-0 0-0 0, Carlos Diggins 1-7 0-0 2, Reggie Britt 2-2 1-3 5, Billy Ray Smith 3-5 0-0 6, Tony Massop 1-1 0-0 2, Troy Maydew 0-1 0-0 0, **Totals: 28-67 13-20 75**

UM (86) - Willie Burton 8-15 11-11 29, Walter Bond 3-5 2-2 8, Jim Shikhenjanski 3-7 1-2 7, Kevin Lynch 6-10 4-7 18, Melvin Newbern 4-8 2-2 12, Mario Green 0-0 0-0 0, Connell Lewis 0-0 0-0 1, Ray Gaffney 3-7 2-2 10, Rob Metcalf 0-0 2-4 2, Bob Martin 0-0 0-0 0, **Totals: 27-52 24-31 86**

Halftime - UM 41, K-State 31, Fouled Out - Newbern, Rebounds - K-State 33 (McCoy 6, Dobbins 5, Smith 5, Massop 5), UM 38 (Burton 13, Lynch 6), Assists - K-State 9 (Humphrey 5, Simmons 1, Henson 1, Britt 1, Smith 1), UM 16 (Gaffney 5, Bond 3, Newbern 3), Turnovers - K-State 15, UM 18, Steals - K-State 12 (Humphrey 5, Massop 3), UM 9 (Newbern 5, Bond 2), Blocks - K-State 1 (Massop 1), UM 1 (Martin 1), 3-Point FGs - K-State 6-29 (Henson 5-15, Humphrey 1-6, Diggins 0-2, Diggins 0-6), UM 8-12 (Burton 2-4, Lynch 2-2, Newbern, Gaffney 2-4), Total Fouls - K-State 24, UM 19, Technical Fouls - None, A - n/a.



■ 1990


Game 51

#6 seed Xavier 87, #11 seed K-State 79
NCAA Midwest Regional First Round, March 16, 1990
at Hoosier Dome (Indianapolis, Ind.)

K-State (79) - Askia Jones 6-13 0-2 13, Lance Simmons 2-5 0-0 4, Tony Massop 1-5 0-0 2, Steve Henson 11-19 7-7 35, Jean Derouillere 4-13, 4-7 12, Jeff Wires 0-0 0-0 0, Jeff Malham 0-0 0-0 0, Keith Amerson 1-1 0-0 2, Nick Weigel 0-0 0-0 0, Patrick Sams 0-0 0-0 0, Reggie Britt 2-3 0-0 4, Billy Ray Smith 0-1 3-4 3, Wylie Howard 0-1 0-0 0, John Rettiger 1-2 2-4 4, **Totals: 28-63 16-24 79**

Xavier (87) - Maurice Brantley 2-3 4-4 8, Tyrone Hill 6-12 12-18 29, Derek Strong 4-10 9-11 17, Jamal Walker 5-11 0-1 11, Jamie Gladden 5-9 2-2 12, Michael Davenport 1-4 5-7 8, Aaron Williams 1-2 0-0 2, **Totals: 24-51 37-43 87**

Halftime - Xavier 42, K-State 32, Fouled Out - Simmons, Rettiger, Rebounds - K-State 27 (Massop 6, Derouillere 5), Xavier 40 (Hill 14, Strong 11), Assists - K-State 9 (Derouillere 5, Henson 2), Xavier 10 (Walker 6, Gladden 1, Brantley 1, Strong 1, Davenport 1), Turnovers - K-State 6, Xavier 10, Steals - K-State 7 (Henson 4, Amerson 1, Derouillere 1, Smith 1), Xavier 2 (Hill 1, Walker 1), Blocks - K-State 2 (Simmons 1, Derouillere 1), Xavier 4 (Strong 2, Walker 1, Williams), 3-Point FGs - K-State 7-14 (Jones 1-1, Henson 6-11, Derouillere 0-1, Howard 0-1), Xavier 2-6 (Walker 1-3, Gladden 0-1, Davenport 1-2), Total Fouls - K-State 31, Xavier 19, Technical Fouls - None, A - 39,417.



■ 1993

Game 52

#11 seed Tulane 55, #6 seed K-State 53
NCAA South Regional First Round, March 18, 1993
at Orlando Arena (Orlando, Fla.)

K-State (53) - Vincent Jackson 5-16, 1-2-11, Aaron Collier 8-12-2-2 18, Deryl Cunningham 4-9 1-2-9, Anthony Beane 2-7 0-0-4, Askia Jones 3-7 0-0-9, Brian Henson 1-2 0-0-2, Ron Lucas 0-1 0-0-0, **Totals: 23-54 4-6 53**
Tulane (55) - Matt Greene 6-7 1-2-13, Carlin Hartman 4-9 0-0-8, Anthony Reed 6-15 0-5 12, Pointer Williams 4-8 2-2 12, G.J. Hunter 0-0 0-0-0, LeVeldro Simmons 2-7 1-2 6, Antonio Jackson 1-1 0-2-2, Carter Nichols 0-1 0-0-0, Makeba Perry 1-3 0-0-2, **Totals: 24-51 4-13 55**
Halftime - Tulane 28, K-State 26, Fouled Out - None, Rebounds - K-State 39 (Cunningham 13, Collier 9), Tulane 26 (Reed 7, Hartman 5), Assists - K-State 14 (Jackson 5, Beane 4), Tulane 12 (Williams 5), Turnovers - K-State 20, Tulane 15, Steals - K-State 9 (Jones 3, Beane 2, Jackson 2), Tulane 10 (Williams 5, Greene 2, Reed 2), Blocks - K-State 2 (Cunningham 1, Jackson 1), Tulane 3 (Greene 1, Reed 1, Perry 1), 3-Point FGS - K-State 3-12 (Jones 3-7, Henson 0-1, Beane 0-2, Jackson 0-2), Tulane 3-11 (Williams 2-5, Simmons 1-4, Reed 0-2), Total Fouls - K-State 13, Tulane 12, Technical Fouls - None, A - 14,326.



■ 1996

Game 53

#7 seed New Mexico 69, #10 seed K-State 48
NCAA East Regional First Round, March 15, 1996
at Richmond Coliseum (Richmond, Va.)

K-State (48) - Mark Young 1-6 2-2-4, Tyrone Davis 3-10 1-3-7, Gerald Eaker 3-6 0-2-6, Eliot Hatcher 2-14 8-10 14, Ayome May 3-6 1-1-7, Aaron Swartzendruber 0-1 0-0-0, Brian Gavin 0-0 0-0-0, George Hill 0-0 0-0-0, Chris Marsh 0-0 0-0-0, Manny Dies 3-9 3-4 9, Johnnie Williams 0-0 1-4 1, **Totals: 15-52 16-26 48**
New Mexico (69) - Clayton Shields 8-18 6-7 25, Greg Shornstein 5-10 1-2 14, Kenny Thomas 2-3 0-0-4, Charles Smith 7-19 0-0 15, David Gibson 2-2 0-0-5, Kavossy Franklin 0-2 0-0 0, Marcos White 0-0 0-0-0, Tre Carruthers 0-1 0-0-0, Royce Olney 0-2 0-0-0, Chris Paddock 0-0 0-0-0, Daniel Santiago 0-0 2-2-2, Marty Cotwright 1-4 2-2-4, **Totals: 25-61 11-13 69**
Halftime - UNM 31, K-State 30, Fouled Out - None, Rebounds - K-State 42 (Davis 8, Dies 8), UNM 35 (Shields 10, Cotwright 7), Assists - K-State 6 (Davis 2, Hatcher 2, Swartzendruber 2), UNM 15 (Smith 4, Shornstein 3, Gibson 3), Turnovers - K-State 14, UNM 6, Steals - K-State 2 (Hatcher 1, Dies 1), UNM 10 (Shields 4, Shornstein 2, Smith 2), Blocks - K-State 2 (Davis 1, Dies 1), UNM 2 (Thomas 1, Santiago 1), 3-Point FGS - K-State 2-6 (Hatcher 2-4, Swartzendruber 0-1, Young 0-1), UNM 8-24 (Shields 3-7, Shornstein 3-7, Smith 1-6, Gibson 1-1, Franklin 0-1, Olney 0-2), Total Fouls - K-State 13, UNM 21, Technical Fouls - None, A - 11,859.



ELIOT HATCHER



■ 2008

Game 54

#11 seed K-State 80, #6 seed USC 67
NCAA Midwest Regional First Round, March 18, 2008
at Qwest Center (Omaha, Neb.)

K-State (80) - Blake Young 0-4 0-2-0, Clent Stewart 2-6 0-0-6, Bill Walker 7-12 5-5 22, Dominique Sutton 2-4 1-2-6, Michael Beasley 7-12 1-1 8-10, Jacob Pullen 5-10 1-3 11, Fred Brown 0-0 0-0-0, Andre Gilbert 0-3 0-2-0, Ron Anderson 5-7 0-2 10, Darren Kent 1-2 0-0-2, Luis Colon 0-0 0-0-0, **Totals: 29-60 15-26 80**
USC (67) - Daniel Hackett 2-6 4-4-9, Dwight Lewis 3-10 0-0-8, O.J. Mayo 6-16 6-7 20, Davon Jefferson 7-9 1-4 15, Taj Gibson 1-5 8-12 10, Angelo Johnson 1-1 0-0-3, Marcus Simmons 0-0 0-0-0, Keith Wilkinson 1-3 0-0-2, **Totals: 21-50 19-27 67**
Halftime - K-State 37, USC 27, Fouled Out - Jefferson, Gibson, Rebounds - K-State 44 (Beasley 11, Anderson 8), USC 27 (Gibson 9, Hackett 6, Jefferson 6), Assists - K-State 15 (Pullen 5, Stewart 3), USC 12 (Mayo 5, Hackett 2), Turnovers - K-State 13, USC 11, Steals - K-State 7 (Stewart 2, Anderson 2), USC 6 (Hackett 1, Lewis 1, Mayo 1, Jefferson 1, Gibson 1, Wilkinson 1), Blocks - K-State 1 (Beasley 1), USC 4 (Gibson 3, Jefferson 1), 3-Point FGS - K-State 7-16 (Walker 3-4, Stewart 2-5, Beasley 1-1, Sutton 1-1, Kent 0-1, Young 0-2, Pullen 0-2), USC 6-12 (Lewis 2-5, Mayo 2-4, Johnson 1-1, Hackett 1-2), Total Fouls - K-State 21, USC 24, Technical Fouls - None, A - 17,162.


Game 55

#3 seed Wisconsin 72, #11 seed K-State 55
NCAA Midwest Regional Second Round, March 20, 2008
at Qwest Center (Omaha, Neb.)

K-State (55) - Blake Young 2-4 0-0-4, Clent Stewart 0-4 0-0-0, Bill Walker 7-11 4-4 18, Dominique Sutton 0-1 2-2-2, Michael Beasley 8-19 7-7 23, Jacob Pullen 2-7 0-2-4, Fred Brown 0-0 0-0-0, Andre Gilbert 0-1 0-0-0, Chris Merriewether 0-0 0-0-0, Ron Anderson 1-2 0-1-2, Darren Kent 1-3 0-0-2, Luis Colon 0-0 0-0-0, James Franklin 0-0 0-0-0, **Totals: 21-53 13-16 55**
Wisconsin (72) - Trevon Hughes 8-14 5-8 25, Michael Flowers 5-6 2-2 15, Marcus Landry 0-2 4-2 4, Joe Krabbenhoft 1-5 0-0-2, Brian Butch 3-7 2-4 9, Jason Bohannon 1-4 2-3 5, Tanner Bronson 0-0 0-0-0, Brett Valentyn 0-0 0-0-0, Tim Jarmusz 0-1 0-0-0, Joe Leuer 0-0 0-0-0, Greg Stiemsma 6-9 2-3 14, Keaton Nankivill 0-0 0-0-0, **Totals: 24-46 15-24 72**
Halftime - UW 39, K-State 33, Fouled Out - Walker, Rebounds - K-State 36 (Beasley 13, Walker 6), UW 26 (Stiemsma 7, Flowers 5, Krabbenhoft 5), Assists - K-State 4 (Stewart 2, Pullen 1, Kent 1), UW 10 (Flowers 4, Hughes 3), Turnovers - K-State 13, UW 10, Steals - K-State 4 (Beasley 2, Brown 1, Stewart 1), UW 3 (Hughes 1, Flowers 1, Landry 1), Blocks - K-State 1 (Sutton 1), UW 0, 3-Point FGS - K-State 0-13 (Beasley 0-4, Pullen 0-3, Walker 0-2, Young 0-1, Stewart 0-1, Sutton 0-1, Kent 0-1), UW 9-22 (Hughes 4-9, Flowers 3-3, Butch 1-3, Bohannon 1-4, Jarmusz 0-1, Krabbenhoft 0-2), Total Fouls - K-State 23, UW 18, Technical Fouls - Walker, Butch, A - 17,162.



MICHAEL BEASLEY



■ 2010

Game 56

#2 seed K-State 82, #15 seed North Texas 62
NCAA West Regional First Round, March 18, 2010
at Ford Center (Oklahoma City, Okla.)

K-State (82) - Jacob Pullen 5-11 3-4 15, Denis Clemente 6-12 2-2 17, Dominique Sutton 4-6 4-6 12, Curtis Kelly 6-10 3-5 15, Luis Colon 3-4 0-0-6, Jordan Henriquez 0-2 1-2 1, Martavious Irving 1-3 0-0-2, Victor Ojeleye 0-0 0-0-0, Nick Russell 1-2 0-0-3, Rodney McGruder 1-2 0-0-3, Chris Merriewether 0-0 0-0-0, Jamar Samuels 1-3 0-0-2, Wally Judge 3-6 0-1-6, **Totals: 31-61 13-20 82**
North Texas (62) - Shannon Shorter 1-4 0-0-2, Josh White 1-10 1-2 3, Tristan Thompson 7-15 10-10 28, George Odufuwa 4-10 2-8 10, Eric Tramiel 3-12 5-5 11, Alzee Williams 0-0 0-0-0, Antwone Matlock 0-0 0-0-0, Collin Mangrum 1-3 2-2 5, Jacob Holmen 0-0 0-0-0, Cameron Spencer 0-1 3-4 3, **Totals: 17-55 23-31 62**
Halftime - K-State 41, North Texas 25, Fouled Out - Tramiel, Rebounds - K-State 40 (Sutton 8, Henriquez 6, Judge 6), North Texas 36, Assists - K-State 12 (Clemente 6, Pullen 3), North Texas 8, Turnovers - K-State 11, North Texas 16, Steals - K-State 9 (Pullen 3, Clemente 2, Sutton 2), North Texas 2, Blocks - K-State 10 (Kelly 4, Colon 2, Henriquez 2), North Texas 0, 3-Point FGS - K-State 7-18 (Clemente 3-7, Pullen 2-6, Russell 1-2, McGruder 1-2), North Texas 5-19, Total Fouls - K-State 25, North Texas 17, Technical Fouls - None, A - 13,382.

Game 57

#2 seed K-State 84, #7 seed BYU 72
NCAA West Regional Second Round, March 20, 2010
at Ford Center (Oklahoma City, Okla.)

K-State (84) - Jacob Pullen 8-15 11-11 34, Denis Clemente 7-18 2-2 19, Dominique Sutton 1-5 2-2 4, Curtis Kelly 2-4 6-6 10, Luis Colon 1-1 0-0-2, Martavious Irving 0-1 2-2 2, Nick Russell 0-0 0-0-0, Rodney McGruder 1-3 0-0-3, Chris Merriewether 0-0 1-2 1, Jamar Samuels 0-6 1-2 1, Wally Judge 3-3 2-3 8, **Totals: 23-56 27-30 84**
BYU (72) - Jackson Emery 4-7 2-2 13, Tyler Haws 4-6 6-6 14, Jimmer Fredette 5-13 10-11 21, Noah Hartsock 3-7 2-2 8, Chris Miles 0-1 0-0-0, Brandon Davies 1-2 3-4 5, Charles Abouo 0-2 2-3 2, Lamont Morgan, Jr. 0-0 0-0-0, Michael Loyd, Jr. 1-5 0-0-2, Logan Magnusson 0-0 0-0-0, Brock Zylstra 0-0 0-0-0, James Anderson 0-0 0-0-0, Jonathan Tavernari 3-10 0-0-7, **Totals: 21-53 25-28 72**
Halftime - K-State 41, BYU 31, Fouled Out - Hartsock, Davies, Rebounds - K-State 39 (Judge 8, Kelly 7), BYU 29, Assists - K-State 14 (Clemente 3, Sutton 3, Kelly 3, Samuels 3), BYU 12, Turnovers - K-State 15, BYU 13, Steals - K-State 7 (Pullen 4, Sutton 2), BYU 7, Blocks - K-State 3 (Kelly 1, Sutton 1, Samuels 1), BYU 2, 3-Point FGS - K-State 11-27 (Pullen 7-12, Clemente 3-9, McGruder 1-3), BYU 5-16, Total Fouls - K-State 20, BYU 24, Technical Fouls - None, A - 15,668.

Game 58

#2 seed K-State 101, #6 seed Xavier 96 (2 OTs)
NCAA West Regional Semifinals, March 25, 2010
at EnergySolutions Arena (Salt Lake City, Utah)

K-State (101) - Jacob Pullen 9-20 4-4 28, Denis Clemente 10-24 3-3 25, Dominique Sutton 2-3 0-1 4, Curtis Kelly 9-17 3-6 21, Luis Colon 1-1 0-0-3, Jordan Henriquez 0-1 0-0-0, Martavious Irving 0-1 0-0-0, Rodney McGruder 0-1 0-0-0, Chris Merriewether 0-0 3-4 3, Jamar Samuels 4-7 6-8 14, Wally Judge 2-3 0-0-4, **Totals: 37-78 19-29 101**
Xavier (96) - Dante Jackson 4-7 0-0 11, Terrell Holloway 6-14 10-13 26, Jordan Crawford 13-29 3-4 32, Jamel McLean 0-2 5-6 5, Jason Love 5-13 1-2 11, Brian Walsh 0-0 0-0-0, Mark Lyons 1-3 0-0-2, Brad Redford 2-4 0-0-6, Kevin Feeney 0-0 0-0-0, Andrew Taylor 0-0 3-4 3, Kenny Frease 0-0 0-0-0, **Totals: 31-72 22-29 96**
Halftime - Xavier 32, K-State 31, Regulation - K-State 72, Xavier 72, First Overtime - K-State 87, Xavier 87, Fouled Out - Sutton, Judge, McLean, Rebounds - K-State 40 (Kelly 8, Clemente 5, Samuels 5), Xavier 51, Assists - K-State 19 (Clemente 5, Kelly 4), Xavier 12, Turnovers - K-State 12, Xavier 16, Steals - K-State 5 (Irving 2), Xavier 8, Blocks - K-State 11 (Kelly 5, Colon 3), Xavier 4, 3-Point FGS - K-State 8-19 (Pullen 6-12, Clemente 2-6, Samuels 0-1), Xavier 12-28, Total Fouls - K-State 25, Xavier 28, Technical Fouls - Clemente, Lyons, A - 17,254.

Game 59

#5 seed Butler 63, #2 seed K-State 56
NCAA West Regional Final, March 27, 2010
at EnergySolutions Arena (Salt Lake City, Utah)

K-State (56) - Jacob Pullen 4-13 4-4 14, Denis Clemente 7-17 1-4 18, Dominique Sutton 0-5 0-3 0, Curtis Kelly 6-10 2-3 14, Luis Colon 1-2 0-0-2, Martavious Irving 0-0 0-0-0, Rodney McGruder 2-3 0-0-4, Chris Merriewether 0-0 0-0-0, Jamar Samuels 0-4 0-0-0, Wally Judge 2-3 0-0-4, **Totals: 22-57 7-14 56**
Butler (63) - Shelvin Mack 5-11 3-4 16, Ronald Nored 2-5 0-4, Willie Veasley 1-4 0-0 3, Gordon Hayward 7-14 6-6 22, Matt Howard 2-4 8-8, Shawn Vanzant 2-3 0-0-5, Zach Hahn 0-1 0-0-0, Avery Jukes 1-3 0-0-2, Andrew Smith 1-3 1-2 3, **Totals: 21-46 14-20 63**

Halftime - Butler 27, K-State 20, Fouled Out - None, Rebounds - K-State 29 (Sutton 7, Judge 5, Kelly 5), Butler 41, Assists - K-State 8 (Kelly 2, Irving 2), Butler 9, Turnovers - K-State 13, Butler 20, Steals - K-State 11 (Pullen 6, Clemente 2, Irving 2), Butler 7, Blocks - K-State 6 (Kelly 3, Sutton 1, Colon 1, McGruder 1), Butler 4, 3-Point FGs - K-State 5-15 (Clemente 3-7, Pullen 2-6, McGruder 0-1, Samuels 0-1), Butler 7-15, Total Fouls - K-State 19, Butler 16, Technical Fouls - None, A - 17,587.



■ 2011

Game 60

#5 seed K-State 73, #12 seed Utah State 68
NCAA Southeast Regional Second Round, March 17, 2011 at McKale Arena (Tucson, Ariz.)

K-State (73) - Curtis Kelly 5-11 0-0 15, Jamar Samuels 2-6 0-0 4, Jacob Pullen 6-13 9-12 22, Shane Southwell 2-5 6-6 10, Rodney McGruder 3-9 2-2 10, Martavius Irving 0-0 0-0 0, Jordan Henriquez 2-5 2-2 6, Will Spradling 2-5 0-0 6,

Totals: 22-54 24-28 73

Utah State (68) - Nate Bendall 2-7 0-0 4, Tai Wesley 7-10 4-8 18, Brockeith Pane 4-9 8-9 17, Pooh Williams 6-12 0-0 16, Tyler Newbold 0-3 0-0 0, James Walker III 0-0 0-0 0, Brady Jardine 2-3 0-0 4, Brian Green 2-6 2-7 7, **Totals: 23-50 16-21 68**

Halftime - K-State 33, Utah State 22, Fouled Out - Samuels, Wesley, Rebounds - K-State 33 (Kelly 6, McGruder 6, Samuels 5, Henriquez 5), Utah State, Assists - K-State 14 (Pullen 5, Kelly 3, Southwell 3), Utah State, Turnovers - K-State 11, Utah State 12, Steals - K-State 2 (Kelly 1, Pullen 1), Utah State 2, Blocks - K-State 1 (Kelly 1), Utah State 2, 3-Point FGs - K-State 5-17 (McGruder 2-4, Spradling 2-5, Pullen 1-5), Utah State 6-18, Total Fouls - K-State 17, Utah State 25, Technical Fouls - None, A - 10,293.

Game 61

#4 seed Wisconsin 70, #5 seed K-State 65
NCAA Southeast Regional Third Round, March 19, 2011 at McKale Arena (Tucson, Ariz.)

K-State (65) - Curtis Kelly 5-12 1-4 11, Jamar Samuels 4-6 0-0 8, Jacob Pullen 13-22 6-8 38, Shane Southwell 0-2 0-0 0, Rodney McGruder 0-2 3-4 3, Martavius Irving 0-0 0-0 0, Juevel Myles 0-1 2-1 2, Nick Russell 0-1 0-0 0, Jordan Henriquez 0-1 2-2 2, Will Spradling 0-2 2-2 2, **Totals: 22-48 15-22 65**

Wisconsin (70) - Tim Jarmusz 3-3 0-0 8, Jon Leuer 6-12 6-9 19, Keaton Nankivil 2-6 0-0 5, Jordan Taylor 2-16 6-6 12, Josh Gasser 3-4 4-4 11, Ryan Evans 1-3 0-0 2, Mike Bruesewitz 3-4 3-4 11, Jared Berggren 1-2 0-0 2, **Totals: 21-50 19-23 70**

Halftime - Wisconsin 36, K-State 30, Fouled Out - None, Rebounds - K-State 32 (Kelly 9, Samuels 9), Wisconsin 30, Assists - K-State 7 (McGruder 2, Pullen 2), Wisconsin 12, Turnovers - K-State 8, Wisconsin 5, Steals - K-State 3 (Samuels 3), Wisconsin 4, Blocks - K-State 0, Wisconsin 2, 3-Point FGs - K-State 6-12 (Pullen 6-8, McGruder 0-2, Samuels 0-1, Spradling 0-1), Wisconsin 9-20, Total Fouls - K-State 22, Wisconsin 18, Technical Fouls - None, A - 11,267.



■ 2012

Game 62

#8 seed K-State 70, #9 seed Southern Miss 64
NCAA East Regional Second Round, March 15, 2012 at CONSOL Energy Center (Pittsburgh, Pa.)

K-State (70) - Jordan Henriquez 3-6 9-10 9, Jamar Samuels 0-0 1-2 1, Angel Rodriguez 4-11 5-8 13, Rodney McGruder 11-16 6-8 30, Will Spradling 1-4 0-0 2, Shane Southwell 0-1 0-0 0, Martavius Irving 1-3 2-4, Victor Ojeleye 0-0 0-0 0, Thomas Gipson 1-1 3-4 5, **Totals: 21-42 26-34 70**

Southern Miss (64) - Maurice Bolden 1-4 2-6 4, Jonathan Mills 0-1 2-1 3, Lashay Page 5-16 2-2 15, Angelo Johnson 4-13 0-0 9, Darnell Dodson 5-12 3-3 14, Neil Watson 5-11 4-16, Cedric Jenkins 2-2 0-0 5, **Totals: 22-60 12-17 64**

Halftime - K-State 30, USM 27, Fouled Out - Johnson, Dodson, Rebounds - K-State 31 (Henriquez 9, Samuels 8, McGruder 4, Southwell 4, Gipson 3, Rodriguez 3), USM 34, Assists - K-State 12 (Rodriguez 4, Samuels 3, Henriquez 2, Spradling 1, Southwell 1, Irving 1), USM 8, Turnovers - K-State 11, USM 10, Steals - K-State 4 (McGruder 4), USM, Blocks - K-State 7 (Henriquez 6), USM 0, 3-Point FGs - K-State 2-12 (McGruder 2-5, Rodriguez 0-3, Spradling 0-3, Irving 0-1), USM 8-23, Total Fouls - K-State 18, USM 25, Technical Fouls - None, A - 18,927.

Game 63

#1 seed Syracuse 75, #8 seed K-State 59
NCAA East Regional Third Round, March 17, 2012 at CONSOL Energy Center (Pittsburgh, Pa.)

K-State (59) - Jordan Henriquez 7-17 0-1 14, Thomas Gipson 2-9 4-8 8, Angel Rodriguez 3-11 4-4 12, Rodney McGruder 5-13 5-6 15, Will Spradling 4-11 0-0 10, Shane Southwell 0-1 0-0 0, Martavius Irving 0-3 0-0 0, Victor Ojeleye 0-0 0-0 0, Adrian Diaz 0-1 0-0 0, Jeremy Jones 0-1 0-0 0, **Totals: 21-67 13-19 59**

Syracuse (75) - C.J. Fair 0-3 3-6 3, Kris Joseph 2-7 7-8 11, Raakeem Christmas 4-7 0-0 8, Scoop Jardine 5-9 3-4 16, Brandon Triche 2-4 0-0 4, Dion Waiters 5-9 7-7 18, Baye Keita 0-0 0-0 0, James Southerland 5-6 3-4 15, **Totals: 23-45 23-29 75**

Halftime - Syracuse 25, K-State 24, Fouled Out - Spradling, Rebounds - K-State 41 (Henriquez 17, Gipson 8, Rodriguez 4, McGruder 4, Spradling 3), Syracuse 32, Assists - K-State 8 (Henriquez 3, McGruder 2), Syracuse 13, Turnovers - K-State 14, Syracuse 14, Steals - K-State 5 (Gipson 2, Southwell 2), Syracuse 6, Blocks - K-State 0, Syracuse 8, 3-Point FGs - K-State 4-17 (Rodriguez 2-7, Spradling 2-6, McGruder 0-2, Irving 0-1, Jones 0-1), Syracuse 6-9, Total Fouls - K-State 20, Syracuse 18, A - 18,588.



■ 2013

Game 64

#13 seed La Salle 63, #4 seed K-State 61
NCAA West Regional Second Round, March 22, 2013 at Sprint Center (Kansas City, Mo.)

K-State (61) - Jordan Henriquez 7-10 3-8 17, Shane Southwell 7-10 0-0 17, Angel Rodriguez 0-6 2-3 2, Rodney McGruder 5-17 2-3 13, Will Spradling 1-2 0-0 2, Martavius Irving 1-4 0-0 2, Nino Williams 0-1 0-0 0, Thomas Gipson 3-7 2-3 8, **Totals: 24-57 9-17 61**

La Salle (63) - Jerrell Wright 6-6 9-10 21, D.J. Peterson 1-2 0-0 3, Tyreek Duren 1-7 0-0 3, Sam Mills 4-7 0-0 10, Ramon Galloway 6-15 4-4 19, Tyrone Garland 1-8 0-0 2, Rohan Brown 2-4 1-2 5, **Totals: 21-49 14-16 63**

Halftime - La Salle 44, K-State 26, Fouled Out - None, Rebounds - K-State 36 (Henriquez 12, McGruder 6, Gipson 4, Southwell 4, Irving 2, Rodriguez 1, Spradling 1), La Salle 30, Assists - K-State 12 (Rodriguez 4, Irving 3, McGruder 2, Spradling 2, Southwell 1), La Salle 12, Turnovers - K-State 9, La Salle 8, Steals - K-State 6 (McGruder 2, Rodriguez 2), La Salle 4, Blocks - K-State 7 (Henriquez 5), La Salle 5, 3-Point FGs - K-State 4-13 (Southwell 3-3, McGruder 1-5, Irving 0-2, Rodriguez 0-2, Spradling 0-1), La Salle 7-18, Total Fouls - K-State 14, La Salle 13, Technical Fouls - None, A - 18,301.



■ 2014

Game 65

#9 seed Kentucky 56, #8 seed K-State 49
NCAA Midwest Regional Second Round, March 21, 2014 at Scottrade Center (St. Louis, Mo.)

Game 64: K-State (#8 seed) vs. Kentucky (#9 seed), NCAA Midwest Regional Second Round, March 21, 2014 at Scottrade Center (St. Louis, Mo.)

K-State (49) - Nino Williams 0-2 0-0 0, Wesley Iwundu 3-4 1-4 7, Thomas Gipson 4-6 2-4 10, Marcus Foster 7-18 0-15, Will Spradling 1-8 0-0 3, Shane Southwell 3-10 2-2 11, Jevon Thomas 1-2 0-0 2, Omari Lawrence 0-1 0-0 0, Nigel Johnson 0-2 0-0 0, Brian Rohleder 0-0 0-0 0, D.J. Johnson 0-0 1-2 1, **Totals: 19-53 6-12 49**

Kentucky (56) - James Young 3-13 1-1 7, Julius Randle 7-12 5-8 19, Dakari Johnson 0-1 0-0 0, Aaron Harrison 6-10 4-6 18, Andrew Harrison 1-6 4-6 7, Jarrod Polson 0-0 0-0 0, Willie Cauley-Stein 1-4 0-0 2, Alex Poythress 1-4 0-0 3, **Totals: 19-50 14-21 56**

Halftime - Kentucky 29, K-State 23, Fouled Out - None, Rebounds - K-State 28 (Gipson 7, Foster 3, Iwundu 3, N. Johnson 3, Williams 2, Spradling 1, Southwell 1, Thomas 1, Lawrence 1, D. Johnson 1), Kentucky 40, Assists - K-State 8 (Foster 5, Iwundu 2, Spradling 1), Kentucky 8, Turnovers - K-State 10, Kentucky 15, Steals - K-State 7 (N. Johnson 2, Williams 1, Iwundu 1, Foster 1, Spradling 1, Southwell 1), Kentucky 4, Blocks - K-State 3 (Iwundu 1, Southwell 1, D. Johnson 1), Kentucky 7, 3-Point FGs - K-State 5-21 (Southwell 3-6, Foster 1-7, Spradling 1-7, N. Johnson 0-1), Kentucky 4-15, Total Fouls - K-State 20, Kentucky 11, Technical Fouls - Southwell, Rohleder, A - 19,223.



■ 2017

Game 66

#11 seed K-State 95, #11 seed Wake Forest 88
NCAA First Four, March 14, 2017 at UD Arena (Dayton, Ohio)

K-State (95) - D.J. Johnson 8-9 2-2 18, Wesley Iwundu 6-9 11-13 24, Dean Wade 3-4 2-3 8, Kamau Stokes 5-9 7-8 22, Barry Brown 6-10 2-4 14, Carlbe Ervin II 3-3 1-2 7, Brian Patrick 0-1 0-0 0, Xavier Sneed 0-2 2-4 2, **Totals: 31-47 27-36 95**

Wake Forest (88) - John Collins 9-13 8-8 26, Austin Arians 5-7 3-3 17, Dinis Mitoglou 1-5 4-6 7, Keyshawn Woods 2-8 0-0 4, Bryant Crawford 5-11 9-9 20, Brandon Childress 1-5 4-4 7, Mitchell Wilbekin 2-4 1-2 7, Greg McClinton 0-0 0-0 0, Sam Japhet-Mathias 0-0 0-0 0, Trent Vanhorn 0-0 0-0 0, **Totals: 25-53 29-32 88**

Halftime - K-State 40, WFU 36, Fouled Out - Woods, Rebounds - K-State 29 (Iwundu 6, Johnson 6, Brown 5, Ervin 4, Sneed 2, Stokes 2, Wade 2, Maurice 1), WFU 21, Assists - K-State 18 (Iwundu 7, Brown 3, Stokes 3, Sneed 2, Wade 2, Ervin 1), WFU 14, Turnovers - K-State 15, WFU 11, Steals - K-State 6 (Sneed 4), WFU 8, Blocks - K-State 3 (Johnson 2), WFU 1, 3-Point FGs - K-State 6-16 (Stokes 5-8, Iwundu 1-2, Patrick 0-1, Wade 0-1, Brown 0-2, Sneed 0-2), WFU 8-23, Total Fouls - K-State 26, WFU 25, Technical Fouls - None, A - 11,855.

Game 67

#6 seed Cincinnati 75, #11 seed K-State 61
NCAA South Regional First Round, March 17, 2017 at Golden 1 Center (Sacramento, Calif.)

K-State (61) - D.J. Johnson 3-6 2-2 8, Wesley Iwundu 5-10 6-6 19, Dean Wade 4-9 0-0 9, Kamau Stokes 2-10 0-0 5, Barry Brown 3-10 0-0 7, Carlbe Ervin II 1-3 1-2 4, Isaiah Maurice 2-5 1-3 5, Brian Patrick 0-0 0-0 0, Mason Schoen 0-0 0-0 0, Zach Winter 1-1 0-0 2, Xavier Sneed 0-0 2-2 2, **Totals: 21-54 12-15 61**

Cincinnati (75) - Gary Clark 6-10 2-4 15, Kyle Washington 5-6 6-8 16, Jacob Evans 4-8 0-0 9, Troy Caupain 7-10 7-7 23, Kevin Johnson 1-3 0-1 2, Nysier Brooks 0-1 1-2 1, Jarron Cumberland 4-5 0-0 9, **Totals: 27-43 16-22 75**

Halftime - Cincinnati 39, K-State 28, Fouled Out - None, Rebounds - UC 31, K-State 23 (Iwundu 4, Brown 3, Stokes 3, Wade 3, Ervin 2, Maurice 2, Sneed 2), Assists - K-State 10 (Iwundu 3, Wade 2, Ervin 2, Brown 1, Maurice 1, Stokes 1), UC 10, Turnovers - K-State 7, UC 11, Steals - K-State 7 (Brown 4), UC 4, Blocks - K-State 2 (Maurice 2), UC 4, 3-Point FGs - K-State 7-18 (Iwundu 3-5, Ervin 1-1, Wade 1-3, Brown 1-4, Stokes 1-5), UC 5-11, Total Fouls - K-State 19, UC 12, A - 16,154.



WES IWUNDU



■ 2018

Game 68

#9 seed K-State 69, #8 seed Creighton 59
NCAA South Regional First Round, March 16, 2018
at Spectrum Center (Charlotte, N.C.)

K-State (69) - Makol Mawien 1-2-2-5, Xavier Sneed 3-8-1-3-9, Cartier Diarra 2-4-2-3, Kamau Stokes 5-9-0-2-11, Barry Brown, Jr. 5-14-7-10-18, Mike McGill 6-10-2-3-17, Amaad Wainright 0-0-2-0, Levi Stockard III 1-3-0-0-2, **Totals: 23-50 14-25 69**

Creighton (59) - Toby Hegner 5-12-1-1-12, Marcus Foster 2-11-0-0-5, Davion Mintz 4-10-0-0-10, Khyri Thomas 4-9-1-2-9, Mitch Ballock 5-14-2-2-16, Ronnie Harrell, Jr., 1-3-0-0-2, Ty-Shon Alexander 1-5-0-0-3, Tyler Clement 0-1-0-0-0, Jacob Epperson 1-3-0-0-2, Manny Suarez 0-0-0-0, **Totals: 23-68 4-5 59**

Halftime - K-State 32, Creighton 26, Fouled Out - Diarra, Rebounds - K-State 35 (Brown 6, Sneed 6, Mawien 4, Diarra 4, Stokes 4, McGill 4), Creighton 45, Assists - K-State 12 (Diarra 3, Stokes 3, Brown 3), Creighton 12, Turnovers - K-State 11, Creighton 13, Steals - K-State 6 (Brown 2, Mawien 2), Creighton 6, Blocks - K-State 5 (Mawien 2, Diarra 2), Creighton 3, 3-Point FGs - K-State 9-19 (McGuirl 3-5, Sneed 2-5, Mawien 1-1, Brown 1-2, Stokes 1-4, Brown 1-2), Creighton 9-34, Total Fouls - K-State 11, Creighton 21, Technical Fouls - None, A - 17,943.

Game 69

#9 seed K-State 50, #16 seed UMBC 43
NCAA South Regional Second Round, March 18, 2018
at Spectrum Center (Charlotte, N.C.)

K-State (50) - Makol Mawien 4-7-3-4-11, Xavier Sneed 4-9-0-0-8, Cartier Diarra 2-5-0-4-5, Kamau Stokes 2-6-0-0-4, Barry Brown, Jr. 5-13-8-18, Mike McGill 0-2-2-2-2, Amaad Wainright 1-2-0-0-2, **Totals: 18-44 13-18 50**

UMBC (43) - Daniel Akin 1-1-1-4-3, Arkel Lamar 2-8-0-0-5, Jairus Lyles 4-15-3-6-12, K.J. Maura 3-6-2-3-10, Joe Sherburne 0-9-0-1-0, Isaiah Rogers 1-1-0-0-2, Josh Rosario 0-1-0-0-0, Jourdan Grant 1-3-3-4-6, Max Curran 2-3-0-0-5, **Totals: 14-47 9-18 43**

Halftime - K-State 25, UMBC 20, Fouled Out - Grant, Rebounds - K-State 35 (Sneed 7, Diarra 7, Mawien 6, Stokes 6), UMBC 28, Assists - K-State 4 (Sneed 2, Stokes 2), UMBC 6, Turnovers - K-State 18, UMBC 17, Steals - K-State 13 (Sneed 4, Diarra 3), UMBC 11, Blocks - K-State 2 (Mawien 2), UMBC 2, 3-Point FGs - K-State 6-22 (Sneed 0-3, Diarra 1-2, Stokes 0-3, Brown 0-1, McGill 0-2, Wainright 0-1), UMBC 6-22, Total Fouls - K-State 17, UMBC 17, Technical Fouls - None, A - 18,485.

Game 70

#9 seed K-State 61, #9 seed Kentucky 58
NCAA South Regional Semifinals, March 22, 2018
at Philips Arena (Atlanta, Ga.)

K-State (61) - Makol Mawien 0-4-0-0-0, Xavier Sneed 7-14-3-7-22, Cartier Diarra 2-6-0-1-5, Kamau Stokes 2-7-1-1-6, Barry Brown, Jr. 4-15-4-5-13, Mike McGill 1-3-0-0-3, Amaad Wainright 2-3-2-4-6, Dean Wade 1-2-2-2-4, Levi Stockard III 0-0-2-2-2, **Totals: 19-54 14-22 61**

Kentucky (58) - Nick Richards 0-0-1-2-1, Kevin Knox 5-10-2-2-13, P.J. Washington 5-7-8-20-18, Hamidou Diallo 1-4-0-0-2, Shai Gilgeous-Alexander 2-10-11-12-15, Quade Green 2-5-0-0-6, Sacha Killeye-Jones 0-1-0-0-0, Wenyen Gabriel 1-5-1-3-3, **Totals: 16-42 23-37 58**

Halftime - K-State 33, Kentucky 29, Fouled Out - Mawien, Sneed, Stockard, Rebounds - K-State 29 (Sneed 9, Stokes 5, Wainright 4), Kentucky 38, Assists - K-State 12 (Stokes 3, Brown 3), Kentucky 6, Turnovers - K-State 10, Kentucky 15, Steals - K-State 11 (Stokes 4, Diarra 2, Sneed 2), Kentucky 5, Blocks - K-State 2 (Mawien 2), Kentucky 3, 3-Point FGs - K-State 9-22 (Sneed 5-8, Diarra 1-2, Stokes 1-5, Brown 1-4, McGill 1-2, Wainright 0-1), Kentucky 3-12, Total Fouls - K-State 30, Kentucky 21, Technical Fouls - Kentucky - TEAM, A - 15,616.

Game 71

#11 seed Loyola Chicago 78, #9 seed K-State 62
NCAA South Regional Final, March 24, 2018
at Philips Arena (Atlanta, Ga.)

K-State (62) - Makol Mawien 2-8-0-0-4, Xavier Sneed 6-10-0-0-16, Cartier Diarra 2-8-2-2-7, Kamau Stokes 4-12-4-4-13, Barry Brown, Jr. 6-16-2-3-14, Mike McGill 2-9-1-1-5, Mawdo Sallah 0-1-0-0-0, Amaad Wainright 1-2-0-0-2, Levi Stockard III 0-0-1-2-1, **Totals: 23-66 10-12 62**

Loyola Chicago (78) - Dontre Ingram 4-6-2-2-12, Cameron Krutwig 4-8-1-1-9, Marques Townes 4-6-5-5-13, Clayton Custer 2-8-2-7, Ben Richardson 7-10-3-3-23, Lucas Williamson 3-6-2-3-8, Cameron Satterwhite 0-0-0-2-0, Aundre Jackson 3-3-0-0-6, **Totals: 27-47 15-18 78**

Halftime - Loyola Chicago 36, K-State 24, Fouled Out - None, Rebounds - K-State 28 (Sneed 6, Diarra 5, Wainright 4), Loyola 36, Assists - K-State 9 (Stokes 4, Brown 2), Loyola 17, Turnovers - K-State 6, Loyola 15, Steals - K-State 7 (Brown 3, Mawien 2, Wainright 2), Loyola 2, Blocks - K-State 2 (Sneed, Stokes), Loyola 2, 3-Point FGs - K-State 6-26 (Sneed 4-6, Diarra 1-3, Stokes 1-6, Mawien 0-1, Brown 0-4, McGill 0-5, Wainright 0-1), Loyola 9-18, Total Fouls - K-State 19, Loyola 15, A - 15,477.



■ 2019

Game 72

#13 seed UC Irvine 70, #4 seed K-State 64
NCAA South Regional First Round, March 22, 2019
at SAP Center (San Jose, Calif.)

K-State (64) - Makol Mawien 6-11-2-2-14, Xavier Sneed 4-10-0-0-9, Cartier Diarra 3-5-0-0-9, Kamau Stokes 4-12-7-9-18, Barry Brown, Jr. 2-9-0-0-5, Mike McGill 2-7-3-4-7, Levi Stockard III 1-2-0-0-2, Shaun Neal-Williams 0-2-0-0-1, Austin Trice 0-1-0-0-0, **Totals: 22-59 12-15 64**

UC Irvine (70) - Jonathan Galloway 1-3-1-1-3, Tommy Rutherford 0-0-0-0-0, Max Hazzard 5-14-4-4-19, Robert Cartwright 4-11-0-0-10, Evan Leonard 4-7-9-9-19, Eyassu Worku 0-1-0-2-0, Spencer Rivers 0-2-0-0-0, Collin Welp 3-4-2-2-8, Elston Jones 5-8-1-1-11, J.C. Butler 0-0-0-0-0, **Totals: 22-50 17-19 70**

Halftime - K-State 30, UC Irvine 30, Fouled Out - Sneed, Rebounds - K-State 34 (Mawien 12, Sneed 7, Brown 5, Stokes 4, McGill 2, Brown 1, Diarra 1), UC 33, Assists - K-State 10 (Stokes 4), UC 10, Turnovers - K-State 13, UC 14, Steals - K-State 5 (Mawien 1, Diarra 1, Stokes 1, Brown 1, McGill 1), UC 9, Blocks - K-State 1 (Neal-Williams 1), UC 1, 3-Point FGs - K-State 8-27 (Stokes 3-9, Diarra 3-4, Sneed 1-6, Brown 1-4), UC 9-23, Total Fouls - K-State 18, UC 13, Technical Fouls - None, A - 14,331.



■ 2023

Game 73

#3 seed K-State 77, #14 seed Montana State 65
NCAA East Regional First Round, March 17, 2023
at Greensboro Coliseum (Greensboro, N.C.)

K-State (77) - Keyontae Johnson 8-15-2-2-18, Nae'Qwan Tomlin 6-9-1-1-13, Markquis Nowell 7-12-0-0-17, Cam Carter 3-4-1-2-8, Desi Sills 3-5-1-2-7, David N'Guessan 4-7-2-3-10, Abayomi Iyiola 1-1-0-0-2, Ismael Massoud 0-2-2-2-2, Tykei Greene 0-0-0-0-0, Nate Ambrey 0-0-0-0-0, **Totals: 32-55 9-12 77**

Montana State (65) - Great Osobor 5-6-1-2-11, Jubrilo Belo 2-4-1-4-5, Caleb Fuller 1-3-0-0-2, Darius Brown II 5-12-0-1-12, RaeQuan Battle 9-17-6-8-27, Tyler Patterson 1-5-0-0-2, Robert Ford III 0-4-1-2-1, Sam Lecholat 0-0-0-0-0, Nick Gazelas 1-2-0-0-3, Alex Germer 0-0-0-0-0, Carter Ash 0-0-0-0-0, Luca Colceag 0-0-0-0-0, Jed Miller 1-1-0-0-2, **Totals: 25-54 9-17 65**

Halftime - K-State 34, MSU 28, Fouled Out - None, Rebounds - K-State 29 (Johnson 8, Nowell 6, Sills 3, Iyiola 2, N'Guessan 2, Tomlin 1, Carter 1, Massoud 1, Greene 1), MSU 27, Assists - K-State 21 (Nowell 14), MSU 14, Turnovers - K-State 14, MSU 16, Steals - K-State 9 (Nowell 3), MSU 8, Blocks - K-State 3 (Johnson 1, Tomlin 1, N'Guessan 1), MSU 3, 3-Point FGs - K-State 4-15 (Nowell 3-6, Carter 1-1), MSU 6-21, Total Fouls - K-State 16, MSU 13, Technical Fouls - None, A - 17,150.



MARKQUIS NOWELL

Game 74

#3 seed K-State 75, #6 seed Kentucky 69
NCAA East Regional Second Round, March 19, 2023
at Greensboro Coliseum (Greensboro, N.C.)

K-State (75) - Keyontae Johnson 5-14-2-2-13, Nae'Qwan Tomlin 6-8-0-2-12, Markquis Nowell 7-14-10-11-27, Cam Carter 2-6-0-0-4, Desi Sills 3-5-6-7-12, David N'Guessan 2-4-0-0-4, Abayomi Iyiola 0-0-0-0-0, Ismael Massoud 1-2-0-0-3, Tykei Greene 0-1-0-0-0, **Totals: 26-54 18-22 75**

Kentucky (69) - Jacob Toppin 1-7-0-0-2, Chris Livingston 5-13-0-2-11, Oscar Tshiebewe 8-13-9-11-25, Antonio Reeves 1-15-2-2-5, Cason Wallace 9-11-2-2-21, C.J. Fredrick 1-3-0-0-3, Daimion Collins 0-0-0-0-0, Lance Ware 1-1-0-0-2, Adou Theiro 0-0-0-0-0, **Totals: 26-63 13-17 69**

Halftime - K-State 29, UK 26, Fouled Out - N'Guessan, Toppin, Wallace, Rebounds - K-State 25 (Tomlin 6, Johnson 4, Sills 4, N'Guessan 4, Carter 3, Nowell 2), UK 44, Assists - K-State 14 (Nowell 9), UK 12, Turnovers - K-State 8, UK 16, Steals - K-State 11 (Nowell 3, N'Guessan 3), UK 6, Blocks - K-State 4 (Tomlin 4), UK 1, 3-Point FGs - K-State 5-21 (Nowell 3-8, Johnson 1-4, Massoud 1-1), UK 4-20, Total Fouls - K-State 17, UK 17, Technical Fouls - None, A - 16,517.

Game 75

#3 seed K-State 98, #7 seed Michigan State 93 (OT)
NCAA East Regional Semifinals, March 23, 2023
at Madison Square Garden (New York, N.Y.)

K-State (98) - Keyontae Johnson 10-18-1-2-22, Nae'Qwan Tomlin 4-9-3-4-11, Markquis Nowell 7-18-4-4-20, Cam Carter 5-6-0-0-12, Desi Sills 2-4-2-2-7, David N'Guessan 5-5-0-2-11, Ismael Massoud 5-8-1-2-15, Abayomi Iyiola 0-0-0-0-0, **Totals: 38-68 11-16 98**

Michigan State (93) - Joey Hauser 5-11-4-5-18, Mady Sissoko 2-3-1-1-5, Tyson Walker 6-16-0-0-16, Jaden Akins 5-9-0-0-14, A.J. Hoggard 7-14-10-11-25, Jaxon Kohler 1-2-0-0-2, Malik Hall 5-8-3-5-13, Tre Holloman 0-0-0-0-0, Carson Cooper 0-0-0-0-0, **Totals: 31-63 18-22 93**

Halftime - K-State 43, MSU 38, End of Regulation - K-State 82, MSU 82, Fouled Out - Sills, Rebounds - K-State 31 (Tomlin 7, Carter 6, Johnson 6, Nowell 3, Sills 2, Massoud 2, N'Guessan 1), MSU 37, Assists - K-State 26 (Nowell 19), MSU 18, Turnovers - K-State 5, MSU 13, Steals - K-State 10 (Nowell 5), MSU 2, Blocks - K-State 3 (Tomlin 2), MSU 6, 3-Point FGs - K-State 11-24 (Massoud 4-6, Carter 2-3, Nowell 2-6, Johnson 1-4, Sills 1-3, N'Guessan 1-1), MSU 13-25, Total Fouls - K-State 24, MSU 16, Technical Fouls - None, A - 19,624.

Game 76

#9 Florida Atlantic 79, #3 seed K-State 76
NCAA East Regional Finals, March 25, 2023
at Madison Square Garden (New York, N.Y.)

K-State (76) - Keyontae Johnson 4-7-0-3-9, Nae'Qwan Tomlin 6-11-1-1-14, Markquis Nowell 8-21-9-10-30, Cam Carter 2-5-0-0-5, Desi Sills 4-8-0-1-9, David N'Guessan 1-1-0-0-2, Ismael Massoud 1-3-2-3-5, Abayomi Iyiola 1-1-0-0-2, Tykei Greene 0-1-0-0-0, **Totals: 27-58 12-18 76**

FAU (79) - Vladislav Goldin 6-11-2-2-14, Johnell Davis 5-12-3-4-13, Nick Boyd 1-4-1-3-4, Bryan Greenlee 4-7-4-5-16, Alijah Martin 6-11-2-2-17, Giancarlo Rosado 1-2-0-0-2, Michael Forrest 1-2-4-4-6, Brandon Weatherspoon 2-3-2-2-7, Jalen Gaffney 0-2-0-0-0, **Totals: 26-54 18-22 79**

Halftime - FAU 42, K-State 38, Fouled Out - Johnson, N'Guessan, Greenlee, Rebounds - K-State 22 (Tomlin 6, Carter 3, Nowell 3, Johnson 2, Massoud 1, Sills 1), FAU 44, Assists - K-State 14 (Nowell 12), FAU 17, Turnovers - K-State 12, FAU 22, Steals - K-State 13 (Nowell 5), FAU 4, Blocks - K-State 1 (Tomlin 1), FAU 5, 3-Point FGs - K-State 10-22 (Nowell 5-11, Johnson 1-1, Tomlin 1-2, Carter 1-2, Sills 1-3, Massoud 1-2), FAU 9-23, Total Fouls - K-State 21, FAU 18, Technical Fouls - None, A - 19,680.

Wildcats™



HISTORY

A Championship Tradition // 204-207
Coaching History // 208-209
All-Time Lettermen // 210-211
All-Time Jersey Numbers // 212-213
Career Statistics // 214-224
Traditions // 225
Nichols Gym // 226
Ahearn Field House // 227
This is K-State Basketball // 228

A CHAMPIONSHIP

TRADITION

K-State's coaching ledger reads like a **who's who** of **basketball's greatest minds**. These **11 coaches** guided the **Wildcats** to some of their **most successful seasons**, including nearly **1,400 wins**, **4 Final Fours**, **31 NCAA Tournaments** and **17 league titles**.

JACK GARDNER

1939-42; 1946-53

146-81



Jack Gardner had great numbers, great teams and great results. That is why he is enshrined in the Naismith Hall of Fame, basketball's highest reward. It's also the reason that he is often credited with beginning the great basketball tradition that exists at Kansas State today.

Simply stated, Gardner got it all started. Interestingly, he is the only head coach in school history to hold the top position on two different occasions (1939-42; 1946-53).


His second stint at the school resulted in some of the best basketball ever played in Manhattan.

Entering the 1946-47 season, Kansas State hadn't finished above the .500 mark for 15 years, but Gardner, renowned for his tactical prowess, rallied the Wildcats to a 14-10 season in the initial season of his second go-around. By his second season in 1947-48, the Wildcats had posted their first-ever 20-win season and captured both the Big Seven regular-season and Holiday Tournament titles. The 1950-51 squad, perhaps the school's best-ever, would soar to a 25-4 record and become the only team to play for a national championship, losing to Kentucky, 68-58, in the finals. Gardner's teams won a total of three conference crowns in seven years and captured two Big Eight Holiday Tournament titles, in addition to finishing the year ranked in the Top 20 on two occasions. He would finish his tenure with a 146-81 (.643) record, including a stunning 126-47 (.730) mark in his final seven seasons.

Aside from his on-the-court achievements, Gardner is remembered as the force behind the construction of Ahearn Field House in 1950. His successful teams of the late 1940s drove basketball fans in the state of Kansas into a frenzy, and tickets were as rare as the losses. After nearly a decade of trying to persuade state legislators, the new arena became a reality in December 1950.

Gardner, a native of New Mexico and a graduate of USC, responded with the 1950-51 team which was arguably the best in school history and one of two that would go to the Final Four during his tenure (the other was in 1947-48).


The 1950-51 squad led by All-American **Ernie Barrett** is still the only team in school history to advance to the NCAA title game.



Gardner left K-State in 1953 to take over the head coaching reins at Utah, where he remained for 18 years. He led the Utes to six NCAA Tournament appearances and two trips to the Final Four. He finished his career in Salt Lake City with a 339-154 record while winning seven conference titles. Between 1959-62, his Utah teams posted a 72-14 record. Overall, he posted a 486-235 (.674) mark in 28 seasons as a head coach.

Gardner, who was inducted into the Kansas Sports Hall of Fame in 2000, has been inducted into 11 different Hall of Fames. He is also a member of the Southern Utah Hall of Fame, Utah All-Sports Hall of Fame, State of Utah Basketball Hall of Fame, Naismith Basketball Hall of Fame, Helms Foundation Hall of Fame, the Crimson Club (Utah), the Modesto (Calif.) Junior College Hall of Fame and the Redlands (Calif.) High School Hall of Fame and the College Basketball Hall of Fame. He was the 1982 winner of the National Association of Basketball Coaches' Golden Anniversary Award.

Gardner worked as a consultant for the NBA's Utah Jazz from 1979 until 1991. Gardner, who passed away on April 9, 2000, is credited with discovering Gonzaga's **John Stockton** while working for the Jazz.



LON KRUGER
1987-90

JACK GARDNER
1939-42; 1946-53



JACK HARTMAN
1970-86

LOWELL "COTTON" FITZSIMMONS
1968-70

FRED "TEX" WINTER
1954-68

FRED 'TEX' WINTER

1953-68

261-118



Morice Fredrick "Tex" Winter was an assistant coach during **Jack Gardner's** glory years. He was a natural to succeed his mentor, although the early years were tough. So tough, in fact, that at one point signs sprouted saying, "Spring is here, Winter must go."

Fortunately, Winter stayed, and it was a "long, hard Winter" for K-State foes for 15 years. An innovator of the "triangle offense," he earned a reputation as one of the most

creative offensive coaches in the land and in 1962, published a book on the offense entitled *The Triple-Post Offense*.

Winter owns the second-most wins (261) of any Kansas State coach, and laid claim to more league titles (eight) than any other Wildcat coach. He would lead the school to postseason play seven times, including six trips to the NCAA Tournament. K-State won the Big Eight Holiday Tournament four times under his leadership, and achieved top 20 finishes on four occasions.

He helped the Wildcats to a No. 1 ranking twice in his career, including for the first time in school history for four weeks in late February and early March 1958 and again for two weeks at the end of the 1959 season. Eleven players achieved all-league honors under Winter, and two (**Jack Parr** and **Bob Boozer**) were All-Americans. He was also named the United Press International (UPI) National Coach of the Year in 1959.

There were several outstanding teams under Winter, two of which made trips to the Final Four in 1959 and 1964. Spearheaded by the play of **Bob Boozer**, the 1958-59 team was ranked among the nation's top-5 for most of the season and spent numerous weeks at the nation's No. 1 ranked team before falling in the Midwest Regional Finals to **Oscar Robertson** and No. 5 Cincinnati. Then, in 1964, the Wildcats charged back to the Final Four, finally being eliminated by eventual champion UCLA, 90-84.

A native of Huntington Park, Calif., Winter began his coaching career as the first full-time assistant at K-State for **Jack Gardner** from 1947-51. Like Gardner, he graduated from USC [in 1947], where he learned the triangle offense from **Sam Barry**. An All-American pole vaulter for the Trojans, he became the youngest coach in the nation at Marquette in 1951, guiding the Warriors to the National Catholic Championship in his first season. After his second season at Marquette, he replaced Gardner as head coach at K-State in 1953.

Following his departure from K-State in 1968, Winter served shorter stints as head coach at Washington (1969-72), the NBA's Houston Rockets (1972-74), Northwestern (1975-78) and Long Beach State (1978-83). In total, he won 454 games in college, while he went 51-78 with the Rockets.

In 1985, Winter started another chapter of his life, serving as an assistant coach with the NBA's Chicago Bulls under famed 11-time championship head coach **Phil Jackson** and teaching the triangle offense to **Michael Jordan**. Winter was hired to the position by Chicago general manager **Jerry Krause**, an old friend he had met while at K-State.

As an assistant to Jackson, Winter was an integral part of the Bulls' NBA championships in 1991, 1992, 1993, 1996, 1997 and 1998. He followed Jackson to the Los Angeles Lakers in 1999, where he collected four more championship rings in 2000, 2001, 2002, and 2009.

A member of both the state of Kansas Sports Hall of Fame and K-State Sports Hall of Fame, Winter earned recognition to the National Collegiate Basketball Hall of Fame in 2010 and the Naismith Memorial Basketball Hall of Fame in 2011. He is the fourth person with K-State ties in the Naismith Hall of Fame, joining former mentor **Jack Gardner** who was elected in 1984, former player **Bob Boozer**, who was a part of the 1960 U.S. Olympic Team elected in 2010 and **Mitch Richmond**, who was selected in 2014.

This was Winter's second honor from the Naismith Hall of Fame, as he was named the 1998 winner of the John Bunn Award for lifetime achievement. K-State once again honored Winter in January 2015 by dedicating the drive leading to the Wildcats' Ice Family Basketball Center in his name.

One of only two people to be affiliated with all four of K-State's Final Four teams, Winter passed away at the age of 96 on October 10, 2018 at his home in Manhattan, Kansas.

LOWELL 'COTTON' FITZSIMMONS

1968-70

34-20



Lowell "Cotton" Fitzsimmons and **Tex Winter** had at least three things in common. Neither used their given first name, both took over the head coaching job at K-State after serving as an assistant coach and both are remembered for a coaching style marked by personality and their winning ways.

Fitzsimmons was a menace in the Big Eight in his two years, winning 34 games, including 19 in league play, and finishing

among the top two in both seasons. His 1968-69 squad was the league runner-up in his initial campaign, then won the league crown in his second and final season with a 10-4 mark in 1969-70. His second team eclipsed the 20-win mark, advanced to the Sweet 16 of the NCAA Tournament and earned Fitzsimmons 1970 Big Eight Coach of the Year honors. It was the school's first 20-win season and first trip to the NCAA Tournament in six seasons since advancing to the 1964 Final Four. He saw three players earn All-Big Eight honors in his tenure, including **Steve Honeycutt** in 1969 and **Jerry Venable** and **Bob Zender** in 1970.

Fitzsimmons was colorful, literally. He became the first coach to ever add a third color to the uniforms, when he attached a gold trim during his stay. Of a less literal, Fitzsimmons' style drew attention, too. His first team finished 14-12, but that 1968-69 squad averaged more fans (12,166 per game) than any team in the history of Ahearn Field House.

A native of Hannibal, Missouri, Fitzsimmons began his coaching career at Moberly (Mo.) Junior College, where he compiled a 224-58 (.794) record in 11 years and won national titles in 1966 and 1967. He was twice named the National Junior College Coach of the Year. He spent one season as an assistant coach to Winter before being named head coach in 1968, helping the Wildcats to a 1969 Big Eight title and the NCAA Midwest Regional Semifinals.

Fitzsimmons left K-State in 1970 to become head coach of the Phoenix Suns, the first of three coaching stints with the franchise. He went on to coach 21 seasons in the NBA, compiling the 16th-most victories in the league's history with an 832-775 (.518) record with five teams - Phoenix (1970-72; 1988-92; 1996-97), Atlanta Hawks (1972-76), Buffalo Braves (1977-78), Kansas City Kings [currently the Sacramento Kings] (1978-84) and San Antonio Spurs (1984-86). He was twice named NBA Coach of the Year, first in 1978-79 with the Kansas City Kings and lastly in 1988-89 with the Phoenix Suns.

Fitzsimmons received the highest honor of his esteemed career in 2021, as he was one of 16 individuals selected to the 2021 class of the Naismith Memorial Basketball Hall of Fame. Formally inducted on September 11, 2021, he is the fifth individual with K-State ties named to the Hall of Fame and third head coach. He was also inducted into the Phoenix Suns' Ring of Honor in 2005.

Fitzsimmons was Senior Executive Vice President for the organization before his passing at the age of 72 in July 2004 due to complications from lung cancer.



COTTON FITZSIMMONS

JACK HARTMAN

1970-86

295-169



Shrewd, calculating and intense all describe the winningest coach in Kansas State history. **Jack Hartman** endeared himself to K-Staters for a number of reasons, but none more memorable than his ability to take seemingly less talented teams and consistently come out on top.

Hartman led K-State to 295 wins, three Big Eight titles, two Big Eight Tournament championships and nine postseason appearances during his 16 seasons as head

coach. He saw the Wildcats register 20 or more wins seven times, including 24 wins in both 1976-77 and 1980-81. He also guided the Wildcats to the NCAA Tournament seven times (1972, 1973, 1975, 1977, 1980, 1981, 1982), including four trips (1972, 1973, 1975, 1981) to the Elite Eight. His teams finished the season ranked among the Top 20 five times, including the No. 7 (UPI) and No. 9 (AP) rankings in 1972-73.

Hartman was honored as National Coach of the Year by the National Association of Basketball Coaches (NABC) after the 1980-81 season. Led by All-American **Rolando Blackman**, the eight-seeded Wildcats charged into the NCAA West Regional Finals on the strength of upset wins over San Francisco, No. 2 Oregon State and No. 19 Illinois. The Wildcats were denied their first Final Four in 17 years by No. 6 North Carolina in the finals. He was also named Big Eight Coach of the Year following the 1974-75 and 1976-77 seasons.

In 23 years of coaching at the Division I level (the other seven coming at Southern Illinois from 1962-70), Hartman compiled a 439-233 (.653) record. He also enjoyed success in the community college ranks, posting a 150-46 (.765) mark in seven seasons at Coffeyville (Kan.) Community College from 1955-62. During his stint at Coffeyville, he was one of the few coaches to take a junior college team through a season undefeated, including the national title, as his 1962 squad went 32-0. In addition, he was the head coach for the United States at the 1983 Pan American Games, and led the Americans to the gold medal.

Hartman coached a number of future pros. While at Southern Illinois, he tutored **Walt Frazier**, and at Kansas State, he produced players like legends **Rolando Blackman**, **Mike Evans**, **Lon Kruger**, **Ed Nealy** and **Chuckie Williams**. In all, he coached 10 All-Americans, five Big Eight Players of the year and 16 first team All-Big Eight selections.

A native of Dewey, Oklahoma and a two-sport star at Oklahoma State, Hartman played professionally on the gridiron. After garnering All-Missouri Valley Conference honors as the Cowboys' quarterback, he played for the CFL's Saskatchewan. He was also an outstanding basketball player for OSU, and played for the legendary **Henry Iba**.

After retiring from coaching in 1986, Hartman served as a color analyst for the Wildcat Television Network as well as the Big Eight television package. He served as interim coach of the women's basketball team during the 1995-96 season, guiding the squad to a 3-4 record. He remained active in K-State Athletics until his death at the age of 73 on November 6, 1998.



LON KRUGER

1987-90

81-46



A two-time Big Eight Player of the Year for K-State in 1973 and 1974, **Lon Kruger** is remembered for many accomplishments as the Wildcats' head coach from 1986-90. At the top of that list, one will find four consecutive trips to the NCAA Tournament.

Despite K-State's reputation, no coach had been able to secure four straight trips to the prestigious event. Kruger changed all that by taking the Wildcats to the NCAA Tournament in each of his four years at the helm, and became the first coach in school history to win 20 games in his initial season.

His best team was the 1987-88 club, which featured All-American and 2014 Naismith Hall of Fame inductee **Mitch Richmond**. That squad tied the school record for wins at 25-9 and advanced all the way to the Midwest Regional title game at Pontiac, Michigan, where the Wildcats lost to eventual champion Kansas. Following that season, he was named NABC District Coach of the Year.

With a coaching style marked by calculated precision and calm under pressure, Kruger led the Wildcats to several triumphs that will be recalled for many years to come. His upsets of some of the nation's highest-ranked teams became almost routine as his trips to the NCAA Tournament.

A native of Silver Lake, Kansas, Kruger was a three-year letterman for head coach **Jack Hartman** from 1971-74, winning Big Eight Player of the Year accolades in both 1973 and 1974. He scored 1,063 points in his career, including a 17.6-point average his senior year, and his jersey was retired in 2006.

Kruger served as an assistant to Hartman for four years from 1978-81 before becoming head coach at Texas-Pan American (now UTRGV) in 1982. He spent five years at UTRGV before becoming at head coach at K-State in 1986.

Following his stint at K-State, Kruger moved onto Florida for six seasons (1990-96) where he led the Gators to 104 wins and the 1994 Final Four. He left Florida in 1996 to become head coach at Illinois for four years (1996-2000), guiding the Fighting Illini to 81 victories, three three NCAA Tournaments (1997, 1998, 2000) and a Big Ten crown in 1998. He left to take over as head coach of the NBA's Atlanta Hawks in May 2000, compiling a 69-122 record with the Hawks before being replaced on Dec. 26, 2002.

Kruger returned to the college game in March 2004 when he was named head coach at UNLV. He led the Runnin' Rebels to 161 wins and six postseason appearances in seven seasons (2004-11), which included four NCAA Tournaments (2007, 2008, 2010, 2011).

Kruger left Las Vegas in 2011 to take the head coaching job at Oklahoma, where he led the Sooners to 195 wins and



LON KRUGER

seven NCAA Tournament appearances in 10 seasons before retiring in March 2021. His Sooners tenure was highlighted by his second trip to the Final Four in 2016.

In 2012-13, Kruger became the first coach in NCAA history to take five different schools (K-State, Florida, Illinois, UNLV and Oklahoma) to the NCAA Tournament, while he was the first to take four schools to the Sweet 16 since the tournament expanded to 64 teams. He was also the first coach to take five schools to multiple NCAA Tournament appearances.


Kruger retired from the coaching profession on March 25, 2021 to help his son, **Kevin**, who was named the head coach at UNLV. He finished his career with a 674-432 (.609) record in 35 seasons, including 100 or more wins at Florida (104), UNLV (161) and Oklahoma (195). His teams advanced to the NCAA Tournament 20 times, including Final Four appearances in 1994 and 2016. He was inducted into the College Basketball Hall of Fame in 2022.

>>>JACK HARTMAN AND MIKE EVANS

DANA ALTMAN

1990-94

68-54



Although his four-year tenure as head coach only produced one NCAA Tournament, **Dana Altman's** tenure will be remembered most for his uncanny ability to win close ball games, and for pulling off some of the biggest upsets in school history, including top-ranked Kansas in 1994 at historic Allen Fieldhouse.

Altman's teams were a remarkable 28-13 in games decided by six points or less, which included a 6-1 mark in one-point games.

Picked to finish last in the Big Eight, his 1992-93 club won 11 games in the final minute, earned the school's first Top 25 ranking in five seasons, finished 19-11, reached the championship game of the Big Eight Tournament and returned K-State to the NCAA Tournament for the first time since 1990. Altman was named Big Eight Coach of the Year in 1993 and he capped the season by upsetting No. 6 Kansas, 74-67, in the Big Eight Tournament semifinals.

The following season, Altman made it two in a row over Kansas when he upset the top-ranked Jayhawks, 68-64, at Allen Fieldhouse. The 1993-94 squad finished the year with a 20-14 record and advanced to the NIT Final Four in New York City. During the team's run to the NIT semifinals, **Askia Jones** broke the school single-season scoring mark with 62 points against Fresno State on March 24, 1994. Jones still holds single-game records for 3-point field goals (14) and attempted (18) for his historic performance as well as single-season marks for 3-point field goals made (110) and attempted (279).

Altman has posted a 710-367 (.659) record in 35 seasons as head coach, which includes stints at Marshall (1989-90), Creighton (1994-2010) and Oregon (2010-present). He built the Bluejays into one of the top mid-major programs, posting 327 wins in 16 seasons with three Missouri Valley Conference regular season and six tournament titles and seven trips to the NCAA Tournament. He has continued his impressive work at Oregon, where he has led the Ducks to 321 wins, seven NCAA Tournaments and a trip to the 2017 Final Four.

Altman's teams have made 25 consecutive postseason appearances (1998-2023), including 14 trips to the NCAA Tournament with three Sweet 16s (2013, 2019, 2021), two Elite Eights (2016, 2017) and a Final Four (2017).

TOM ASBURY

1994-2000

85-88



Tom Asbury continued the rich tradition of Kansas State basketball, guiding the Wildcats to 85 wins from 1994 to 2000 to go with three postseason appearances, including a trip to the NCAA Tournament in 1996.

Asbury was hired after an impressive six-year stint at Pepperdine, where he guided the Waves to 125-59 (.679) record from 1989-94 and three West Coast Conference regular-season and tournament titles. He also led the Waves to five trips to the postseason,

including three NCAA Tournaments (1991, 1992 and 1994). He was also named the West Coast Conference (WCC) Coach of the Year following the 1990-91 and 1991-92 seasons.

Known for developing tough defensive teams, Asbury guided K-State to its first NCAA Tournament appearance in three seasons in just his second season at the helm, as his 1995-96 squad advanced to the East Region where they lost to No. 23 New Mexico.

Asbury helped the team to back-to-back trips to the Postseason NIT in 1997-98 and 1998-99. His 1998-99 team led the nation in field goal percentage defense, as the Wildcats held opponents to just 37.1 percent shooting from the field. That squad posted the 19th 20-win season in school history and the first in five years.

Upon leaving K-State, Asbury entered private business before returning to bench as an assistant coach to **Mark Gottfried** at Alabama from 2003-07. After a brief retirement, he returned to the sidelines in 2008 for his second stint at Pepperdine, guiding the Waves for three seasons (2008-10) before retiring for good in 2010. He concluded his career with a 242-212 (.533) record in 15 seasons at Pepperdine (1988-94; 2008-10) and K-State (1994-2000).

JIM WOOLDRIDGE

2000-06

83-90



When **Jim Wooldridge** was hired as K-State's head coach in 2000, he brought with him the reputation as a builder of programs. After all, he spent 16 years mastering the art at places like as Central Missouri, Texas State and Louisiana Tech.

Hired after a stint coaching with the NBA's Chicago Bulls, alongside **Tim Floyd** and coaching icon **Tex Winter**, Wooldridge rebuilt a program that had won just nine games the year before he arrived to

double-digit wins in each of his six seasons (2000-06) at the helm. His 83 wins rank eighth on the all-time coaching wins list.

After slowing but steadily improving the K-State program, Wooldridge guided the Wildcats to their first winning season in six years in 2004-05 with a 17-12 record. The team started the year with eight wins in a row, which represented the best start by a squad since the 1979-80 team also started 8-0 en route to the school's best non-league record (10-1) since 1993-94. The Wildcats went on to tally six wins over teams that advanced to the postseason. The squad had a number of near misses, as seven of their Big 12 losses came by 10 points or less, including two on last-second shots and two in overtime. Despite 17 wins, including a sweep of Missouri, the team did not advance to the postseason.

Wooldridge again had the Wildcats off to quick start in 2005-06, as the team won seven of its first eight games and ended non-league play with a 9-2 mark. However, his tough luck continued as the Wildcats set a school-record by losing nine games (including seven in Big 12 play) by five points or less. Two of these defeats came in overtime and two came in back-to-back one-point losses to No. 7 Texas and No. 20 Oklahoma.

Wooldridge returned to the coaching ranks at UC Riverside in 2007, posting a 70-112 record before retiring from coaching in 2013 to become the school's athletics director. He moved two years later to become athletics director at Riverside City College before retiring in 2020. He finished his coaching career with a 382-349 (.537) overall record in 25 seasons.

BOB HUGGINS

2006-07

23-12



Although his tenure as Kansas State's head coach lasted just one season in 2006-07, legend **Bob Huggins** left an indelible mark upon the program.

Hired as the 22nd head coach on March 23, 2006, Huggins came to K-State as one of the most successful coaches in the country with over 500 career wins and 15 trips to the NCAA Tournament to his credit, including the 1992 Final Four.

Huggins helped guide the Wildcats to their first 20-win season and first postseason appearance in eight seasons, as his squad posted a 23-12 record and advanced to the second round of the Mastercard NIT. The 23 wins were the most-ever by a first-year coach in school history and the most since the 1987-88 squad tied the school record with 25 victories.

In addition, Huggins also helped the program to one of its best ever in the Big 12 era, as the Wildcats earned their first bye in the league tournament with a fourth-place finish and a 10-6 record. In the process, K-State snapped nationally-ranked Texas' 22-game home court winning streak (its only home loss), swept the series from rivals Missouri (just second time since 1982), Iowa State and Colorado. The team's win over Vermont in the first round of the NIT was the Wildcats' first postseason victory since 1994.

Huggins left K-State in 2007 to become head coach at his alma mater, West Virginia, where he led the Mountaineers to 345 wins and 11 NCAA Tournament appearances in 16 seasons, including a trip to the 2010 Final Four.

One of just six coaches in NCAA Division I history to win 900 games, Huggins received the ultimate honor in 2022 when he was inducted into the Naismith Basketball Hall of Fame. He retired from college basketball coaching in July 2023, as he finished in his career with a 935-414 (.693) overall record in 41 seasons with 25 NCAA Tournaments and 12 conference titles to his credit.

FRANK MARTIN

2007-12

117-54



Just like it had done twice before when it elevated assistants **Tex Winter** (1953) and **Cotton Fitzsimmons** (1968) to the head coaching spot, K-State tapped **Bob Huggins'** top assistant **Frank Martin** as his replacement in 2007.

The fiery Martin, a native of Miami, Florida, took the baton from Huggins and led the school to one of its greatest stretches in its long and storied history. He helped the Wildcats to a 117-54 (.684) overall record,

including a 50-32 (.610) mark in Big 12 play, and the team advanced to the postseason each of his five seasons, including four trips to the NCAA Tournament (2008, 2010, 2011 and 2012). He is the first head coach in school history to post five consecutive 20-win seasons and the first to guide the Wildcats to the postseason in each of his first five years. His 117 wins rank fifth in school history.

Hired as the 23rd head coach on April 6, 2007, Martin posted one of the most successful inaugural campaigns in school history. He guided the Wildcats to a 21-12 record in 2007-08, including a third-place finish in the Big 12, and broke a 12-year drought in the NCAA Tournament. He became just the second rookie head coach in school history to lead his team to the NCAA Tournament and the first since **Lon Kruger** in 1986-87. Under his tutelage, **Michael Beasley** posted one of the greatest seasons ever by a college freshman, averaging 26.2 points and 12.4 rebounds en route to earning consensus National Freshman of the Year honors and National Player of the Year honors from a number of outlets. Beasley became the first consensus first team All-American since 1959.

After an NIT finish in year two, Martin helped K-State to its first Elite Eight appearance in 22 seasons in 2009-10. Led by All-Americans **Denis Clemente** and **Jacob Pullen**, the Wildcats won a school-record 29 games and finished in a tie for second in the Big 12. In all, the team set 23 team and individual school records, including the scoring mark (2,949). For his effort, Martin was the Big 12 Coach of the Year and a runner-up for the AP's National Coach of the Year.

Martin left K-State in March 2012 for the head coaching job at South Carolina, where he won 171 games and advanced to the 2017 Final Four in 10 seasons. He was hired as the head coach at Massachusetts [UMass] on March 22, 2022, where enters the 2023-24 season with 303 career victories.

BRUCE WEBER

2012-22

184-147



K-State turned to one of the winningest active Division I coaches to replace Martin, as **Bruce Weber** was selected as the school's 24th head coach on March 31, 2012.

Mentored by K-State alumnus **Gene Keady** during his 19 years as an assistant coach at Purdue before head coaching stints at Southern Illinois (1998-2003) and Illinois (2003-11), Weber enjoyed immediate success, guiding the Wildcats to a 27-8 record and a 14-4 mark in league play en

route to its first-ever Big 12 regular-season title and a school-record fifth consecutive trip to the NCAA Tournament in 2012-13. The 27 wins remain the second-most in school history, while the 14 in conference play tied the school record held by the 1958-59 team (and again tied in 2018-19). The league title was the 18th in school history and the first since the 1976-77 season, as he became the first sixth coach to be named league Coach of the Year.

Weber helped K-State to four more trips to the NCAA Tournament, including three in a row from 2017-19, while his 2018 team made the school's first trip to the Elite Eight in eight years, which included the first-ever win over Kentucky in the Sweet 16. During the 2018 NCAA Tournament run, he became just the 10th Division I head coach to take three schools to the Sweet 16. The following season in 2018-19, he guided the Wildcats to a second Big 12 title with a 14-4 mark.

Weber's 184 wins are the third-most by a head coach in school history, trailing Hall of Famers **Jack Hartman** and **Fred "Tex" Winter**. He is one of four coaches with multiple conference championships (**Zora Clevenger**, **Jack Gardner** and Winter). He is the fourth coach to take the school to at least five NCAA Tournaments in a tenure, while only Hartman (with seven) had more 20-win seasons. Among his five 20-win seasons were consecutive 25-win campaigns in 2017-18 and 2018-19 for the first time in school history. He currently works as a college basketball analyst on the Big Ten Network.

All-Time Head Coaches

Coach (Alma Mater)	Years	Years	Games	Overall		Conf.		Conf. Titles	Conf. Tourn.		NCAA		20-win Seasons	.500+ Seasons	vs. Top 25
				W-L	Pct.	W-L	Pct.		W-L	Pct.	App.	W-L			
C.W. Melick	1905-06	1	15	6-9	.400	—	—	—	—	—	—	—	0	—	
Mike Ahearn (Massachusetts State College, '04)	1906-11	4	46	22-24	.478	—	—	—	—	—	—	—	2	—	
Guy Lowman (Springfield College, '05)	1911-14	4	59	38-21	.644	7-5	.583	—	—	—	—	—	4	—	
Carl J. Merner	1914-16	2	34	19-15	.559	13-13	.500	—	—	—	—	—	1	—	
Zora G. Clevenger (Indiana, '03)	1916-20	4	71	54-17	.761	38-17	.691	2	—	—	—	—	4	—	
E.A. Knoth	1920-21	1	17	12-5	.706	9-4	.692	—	—	—	—	—	1	—	
E.C. Curtiss	1921-23	2	33	5-28	.152	5-24	.172	—	—	—	—	—	0	—	
Charles Corsaut	1923-33	10	170	89-81	.524	61-63	.492	—	—	—	—	—	7	—	
Frank Root (Kansas State, '14)	1933-39	6	110	38-72	.345	19-47	.288	—	—	—	—	—	2	—	
*Jack Gardner (USC, '32)	1939-42	3	54	20-34	.370	8-22	.267	—	—	—	—	—	0	—	
Chili Cochran	1942-43	1	20	6-14	.300	1-9	.100	—	—	—	—	—	0	—	
Cliff Rock (Emporia State, '38)	1943-44	1	22	7-15	.318	1-9	.100	—	—	—	—	—	0	—	
Fritz Knorr (Kansas State, '32)	1944-46	2	47	14-33	.298	6-14	.300	—	—	—	—	—	0	—	
*Jack Gardner (USC, '32)	1946-53	7	173	126-47	.728	58-24	.707	3	—	—	2	4-3	2	7	7-7
Fred "Tex" Winter (USC, '47)	1953-68	15	379	261-118	.689	144-56	.720	8	—	—	6	7-9	5	14	16-20
Lowell "Cotton" Fitzsimmons (Midwestern, '55)	1968-70	2	54	34-20	.630	19-9	.679	1	—	—	1	1-1	1	2	4-3
#Jack Hartman (Oklahoma State, '50)	1970-86	16	464	295-169	.636	133-91	.594	1	6-7	.462	7	11-7	7	13	22-48
Lon Kruger (Kansas State, '75)	1986-90	4	127	81-46	.638	34-22	.607	—	4-4	.500	4	4-4	2	4	8-19
Dana Altman (Eastern New Mexico, '80)	1990-94	4	122	68-54	.557	19-37	.339	—	2-4	.333	1	0-1	1	3	6-18
Tom Asbury (Wyoming, '68)	1994-2000	6	173	85-88	.491	29-63	.315	—	4-6	.400	1	0-1	1	3	3-39
%Jim Wooldridge (Louisiana Tech, '78)	2000-06	6	173	83-90	.480	32-64	.333	—	3-6	.333	—	—	—	3	5-33
Bob Huggins (West Virginia, '77)	2006-07	1	35	23-12	.657	10-6	.625	—	1-1	.500	—	—	1	1	1-4
Frank Martin (Florida International, '93)	2007-12	5	171	117-54	.684	50-32	.610	—	2-5	.286	4	6-4	5	5	19-21
^Bruce Weber (Wisconsin-Milwaukee, '78)	2012-22	10	331	184-147	.556	82-98	.456	2	8-9	.471	5	4-5	5	6	29-71
Jerome Tang (Charter Oak State College, '07)	2022-present	1	36	26-10	.722	11-7	.611	—	0-1	.000	1	3-1	1	1	7-5

*Gardner served as head coach on two occasions (1939-42 and 1946-53), posting a combined 146-81 (.643) record.

#Assistant coach Darryl Winston served as interim head coach for the last 15 games of the 1984-85 season after Hartman suffered a heart attack, posting a 5-10 record.

%Assistant coach Jimmy Elgas served as interim head coach for 2 games during the 2005-06 season after Wooldridge underwent neck surgery, posting a 1-1 record.

^Weber missed 2 games in early 2022 due to COVID-19 health and safety protocols. Assistant coach Shane Southwell served as interim coach vs. Texas on Jan. 4, 2022, while assistant coach Jermaine Henderson served as interim coach at West Virginia on Jan. 8, 2022.

Coaching Honors and Records

National Coach of the Year

- 1958 Fred "Tex" Winter (UPI)
- 1980 Jack Hartman (NABC)
- 2023 **Jerome Tang (Naismith)**

Conference Coach of the Year

- 1958 Fred "Tex" Winter
- 1959 Fred "Tex" Winter
- 1960 Fred "Tex" Winter
- 1970 Lowell "Cotton" Fitzsimmons
- 1975 Jack Hartman
- 1977 Jack Hartman
- 1993 Dana Altman
- 2010 Frank Martin
- 2013 Bruce Weber
- 2023 **Jerome Tang**

NABC District Coach of the Year

- 1988 Lon Kruger
- 2010 Frank Martin
- 2023 **Jerome Tang**

USBWA District Coach of the Year

- 2007 Bob Huggins
- 2010 Frank Martin
- 2019 Bruce Weber
- 2023 **Jerome Tang**

Seasons Coached

1. 16 Jack Hartman [1970-86]
2. 15 Fred "Tex" Winter [1954-68]
3. 10 Charles Corsaut [1923-33]
- 10 Jack Gardner [1939-42; 1946-53]
- 10 Bruce Weber [2012-22]

Games Coached

1. 464 Jack Hartman [1970-86] _____ 295-169
2. 379 Fred "Tex" Winter [1953-68] _____ 261-118
3. 331 Bruce Weber [2012-22] _____ 184-147
4. 227 Jack Gardner [1939-42; 1946-53] _____ 146-81
5. 173 Tom Asbury [1994-2000] _____ 85-88
- 173 Jim Wooldridge [2000-06] _____ 83-90

Career Wins

1. 295 Jack Hartman [1970-86] _____ 295-169
2. 261 Fred "Tex" Winter [1953-68] _____ 261-118
3. 184 Bruce Weber [2012-22] _____ 184-147
4. 146 Jack Gardner [1939-42; 1946-53] _____ 146-81
5. 117 Frank Martin [2007-12] _____ 117-54

Highest Winning Percentage

1. .761 Zora G. Clevenger [1916-20] _____ 54-17
2. **.722 Jerome Tang [2022-present]** _____ **26-10**
3. .706 E.A. Knoth [1920-21] _____ 12-5
4. .689 Fred "Tex" Winter [1953-68] _____ 261-118
5. .684 Frank Martin [2007-12] _____ 117-54

Conference Regular Season Wins

1. 144 Fred "Tex" Winter [1953-68]
2. 133 Jack Hartman [1970-86]
3. 82 Bruce Weber [2012-22]
4. 66 Jack Gardner [1939-42; 1946-53]
5. 61 Charles Corsaut [1923-33]

Highest Conference Winning Percentage

1. .720 Fred "Tex" Winter [1953-68] _____ 144-56
2. .692 E.A. Knoth [1920-21] _____ 9-4
3. .691 Zora G. Clevenger [1916-20] _____ 38-17
4. .679 Lowell "Cotton" Fitzsimmons [1968-70] _____ 19-9
5. .625 Bob Huggins [2006-07] _____ 10-6

Conference Regular Season Titles

1. 8 Fred "Tex" Winter [1953-68]
2. 3 Jack Gardner [1939-42; 1946-53]
3. 2 Zora G. Clevenger [1916-20]
- 2 Bruce Weber [2012-22]
5. 1 Lowell "Cotton" Fitzsimmons [1968-70]
- 1 Jack Hartman [1970-86]

Conference Tournament Wins

1. 8 Bruce Weber [2012-22] _____ 8-9
2. 6 Jack Hartman [1970-86] _____ 6-7
3. 4 Lon Kruger [1986-90] _____ 4-4
- 4 Tom Asbury [1994-2000] _____ 4-6
5. 3 Jim Wooldridge [2000-06] _____ 3-6

Conference Tournament Titles

1. 2 Jack Hartman [1970-86]

NCAA Appearances

1. 7 Jack Hartman [1970-86]
2. 6 Fred "Tex" Winter [1953-68]
3. 5 Bruce Weber [2012-22]
4. 4 Lon Kruger [1986-90]
- 4 Frank Martin [2007-12]

NCAA Tournament Games

1. 18 Jack Hartman [1970-86] _____ 11-7
2. 16 Fred "Tex" Winter [1953-68] _____ 7-9
3. 10 Frank Martin [2007-12] _____ 6-4
4. 9 Bruce Weber [2012-22] _____ 4-5
5. 8 Lon Kruger [1986-90] _____ 4-4

NCAA Tournament Wins

1. 11 Jack Hartman [1970-86] _____ 11-7
2. 7 Fred "Tex" Winter [1953-68] _____ 7-9
3. 6 Frank Martin [2007-12] _____ 6-4
4. 4 Jack Gardner [1939-42; 1946-53] _____ 4-3
- 4 Lon Kruger [1986-90] _____ 4-4
- 4 Bruce Weber [2012-22] _____ 4-5

Postseason Appearances

[NCAA and NIT Appearances]

1. 8 Jack Hartman [1970-86] _____ 7 NAAs, 1 NIT
2. 6 Fred "Tex" Winter [1953-68] _____ 6 NAAs
3. 5 Bruce Weber [2012-22] _____ 5 NAAs
- 5 Frank Martin [2007-12] _____ 4 NAAs, 1 NIT
5. 4 Lon Kruger [1986-90] _____ 4 NAAs

20 or more win Seasons

1. 7 Jack Hartman [1970-86]
2. 5 Fred "Tex" Winter [1953-68]
- 5 Frank Martin [2007-12]
- 5 Bruce Weber [2012-22]

Single Season Wins

1. 29 Frank Martin [2009-10] _____ 29-8
2. 27 Bruce Weber [2012-13] _____ 27-8
3. **26 Jerome Tang [2022-23]** _____ **26-10**
4. 25 Jack Gardner [1950-51] _____ 25-4
- 25 Fred "Tex" Winter [1958-59] _____ 25-2
- 25 Lon Kruger [1987-88] _____ 25-9
- 25 Bruce Weber [2017-18] _____ 25-12
- 25 Bruce Weber [2018-19] _____ 25-9

Single Season Conference Wins

1. 14 Fred "Tex" Winter [1958-59] _____ 14-0
- 14 Bruce Weber [2012-13] _____ 14-4
- 14 Bruce Weber [2018-19] _____ 14-4
4. 13 Fred "Tex" Winter [1960-61] _____ 13-1
5. 12 four times
- Jack Hartman [1972-73] (most recently) _____ 12-2

All-Time Assistant Coaches

*Assistant Coaches By Name

(Since 1947)

Coach	Years at K-State
Marvin Adams	1973-76
Steve Aggers	1994-95
Jimmy Allen	1984-86
Dana Altman	1986-89
Chad Altadonna	2003-05
Andy Assaley%	2006-12
Bailey Bachamp%	2022-present
Charles Baker	2000-06
Sonny Ballard	1966-67
Brent Bargen%	1997-2000
Ernie Barrett	1958-64
Marco Borne#@	2022-present
Alvin Brooks III	2012-16
David Campbell^	1994-99
Dennis Cutts	2005-06
Dean Danner	1980-81
Ken Darting	1985-86
Roy DeWitz	1964-66
Jareem Dowling	2022-present
Jim Eads	1977-83
Jimmy Elgas%	2000-06
Lamont Evans	2011-12
Matt Figger	2007-12
Lowell "Cotton" Fitzsimmons	1967-68
Mark Fox	1994-2000
Chester Frazier	2012-19
Charles Garrett	1970-75
Bob Gottlieb	1971-73
Greg Gensing	1986-94
Bill Guthridge	1964-67
Bob Hanson	1995-98
Hank Harris	1982-84
Butch Hawking	1998-2000
Jermaine Henderson	2019-22
Pete Herrmann	1992-94
Dalonte Hill^	2006-11
Jerry Holmes	1975-77, '83-84
Tim Jankovich	1984-86
Ben Kelso	2005-06
Jim Kerwin	1990-92
Brad Korn%	2012-13; 2016-20
Lon Kruger	1978-82
Robbie Laing	2000-02
Keith Lambert	1951-54
Chris Lowery^	2012-22
Ulric Maligi^	2022-present
Erik Martin	2006-07
Frank Martin	2006-07
Glenn Marshall	1984-86
Robert McCullum	1989-90
Mike Miller^	2000-05
Rodney Perry	2022-present
Mark Reiner	1976-78
Gene Robbins	1968-70
Howard Shannon	1954-64
Shane Southwell	2020-22
Drew Speraw%	2013-22
Randy Stange	1986-88
Ron Stewart	1987-90
Kevin Sutton	2022-23
Ken Turner	1990-94
Brad Underwood^	2006-12
Larry Weigel	1969-71
Anthony Winchester@&	2023-present
Darryll Winston	1979-80, '82-86
Fred "Tex" Winter	1947-51
Ernie Zeigler	1999-2000

*Includes all full-time staff (assistant coaches and support staff)
^Associate Head Coach
%Director of Operations
#Chief of Staff
&Special Assistant to the Head Coach
@Added assistant coach duties after changes were made to NCAA rules in 2023-24.

Below is a listing of assistant men's basketball coaches at K-State since the 1947-48 season. According to the archives, Fred "Tex" Winter became the first official assistant coach in 1947-48 for head coach Jack Gardner. However, coaches of the freshman team were used as assistant coaches prior to that.

Assistant Coaches By Head Coach and Year

Head Coach Jack Gardner [1946-53]

1947-48	Fred "Tex" Winter
1948-49	Fred "Tex" Winter
1949-50	Fred "Tex" Winter
1950-51	Fred "Tex" Winter
1951-52	Keith Lambert
1952-53	Keith Lambert

Head Coach Fred "Tex" Winter [1953-68]

1953-54	Keith Lambert
1954-55	Howard Shannon
1955-56	Howard Shannon
1956-57	Howard Shannon
1957-58	Howard Shannon
1958-59	Howard Shannon, Ernie Barrett, Bob Bremner
1959-60	Howard Shannon, Ernie Barrett
1960-61	Howard Shannon, Ernie Barrett
1961-62	Howard Shannon, Ernie Barrett
1962-63	Howard Shannon, Ernie Barrett
1963-64	Howard Shannon, Ernie Barrett
1964-65	Bill Guthridge, Roy DeWitz
1965-66	Bill Guthridge, Roy DeWitz
1966-67	Bill Guthridge
1967-68	Lowell "Cotton" Fitzsimmons

Head Coach Lowell "Cotton" Fitzsimmons [1968-70]

1968-69	Gene Robbins
1969-70	Gene Robbins, Larry Weigel

Head Coach Jack Hartman [1970-86]

1970-71	Charles Garrett, Larry Weigel
1971-72	Charles Garrett, Bob Gottlieb
1972-73	Charles Garrett, Bob Gottlieb
1973-74	Charles Garrett, Marvin Adams
1974-75	Charles Garrett, Marvin Adams
1975-76	Marvin Adams, Jerry Holmes
1976-77	Jerry Holmes, Mark Reiner
1977-78	Jim Eads, Mark Reiner
1978-79	Jim Eads, Lon Kruger
1979-80	Jim Eads, Lon Kruger
1980-81	Jim Eads, Lon Kruger
1981-82	Jim Eads, Lon Kruger
1982-83	Jim Eads, Darryl Winston
1983-84	Darryl Winston, Jerry Holmes
1984-85	Darryl Winston, Jimmy Allen
1985-86	Darryl Winston, Jimmy Allen, Tim Jankovich

Head Coach Lon Kruger [1986-90]

1986-87	Dana Altman, Greg Gensing, Ron Stewart
1987-88	Dana Altman, Greg Gensing, Ron Stewart
1988-89	Dana Altman, Greg Gensing, Ron Stewart
1989-90	Greg Gensing, Robert McCullum, Ron Stewart

Head Coach Dana Altman [1990-94]

1990-91	Jim Kerwin, Ken Turner, Greg Gensing
1991-92	Jim Kerwin, Ken Turner, Greg Gensing
1992-93	Ken Turner, Greg Gensing, Pete Herrmann
1993-94	Ken Turner, Greg Gensing, Pete Herrmann

Head Coach Tom Asbury [1994-2000]

1994-95	Steve Aggers, David Campbell, Mark Fox
1995-96	David Campbell, Mark Fox, Bob Hanson, Brent Bargen^
1996-97	David Campbell, Mark Fox, Bob Hanson, Brent Bargen^
1997-98	David Campbell*, Mark Fox, Bob Hanson, Brent Bargen^
1998-99	David Campbell*, Mark Fox, Butch Hawking, Brent Bargen^
1999-2000	Mark Fox, Ernie Zeigler, Butch Hawking, Brent Bargen^

Head Coach Jim Wooldridge [2000-06]

2000-01	Mike Miller*, Charles Baker, Robbie Liang, Jimmy Elgas^
2001-02	Mike Miller*, Charles Baker, Robbie Liang, Jimmy Elgas^
2002-03	Mike Miller*, Charles Baker, Jimmy Elgas
2003-04	Mike Miller*, Charles Baker, Jimmy Elgas, Chad Altadonna^
2004-05	Mike Miller*, Charles Baker, Jimmy Elgas, Chad Altadonna^
2005-06	Charles Baker, Jimmy Elgas, Ben Kelso, Dennis Cutts^

Head Coach Bob Huggins [2006-07]

2006-07	Frank Martin, Dalonte Hill, Erik Martin, Brad Underwood^
---------	--

Head Coach Frank Martin [2007-12]

2007-08	Dalonte Hill*, Brad Underwood, Matt Figger, Andy Assaley^
2008-09	Dalonte Hill*, Brad Underwood, Matt Figger, Andy Assaley^
2009-10	Dalonte Hill*, Brad Underwood, Matt Figger, Andy Assaley^
2010-11	Dalonte Hill*, Brad Underwood, Matt Figger, Andy Assaley^
2011-12	Brad Underwood*, Matt Figger, Lamont Evans, Andy Assaley^

Head Coach Bruce Weber [2012-22]

2012-13	Chris Lowery*, Alvin Brooks III, Chester Frazier, Brad Korn^
2013-14	Chris Lowery*, Alvin Brooks III, Chester Frazier, Drew Speraw^
2014-15	Chris Lowery*, Alvin Brooks III, Chester Frazier, Drew Speraw^
2015-16	Chris Lowery*, Alvin Brooks III, Chester Frazier, Drew Speraw^
2016-17	Chris Lowery*, Chester Frazier, Brad Korn, Drew Speraw^
2017-18	Chris Lowery*, Chester Frazier, Brad Korn, Drew Speraw^
2018-19	Chris Lowery*, Chester Frazier, Brad Korn, Drew Speraw^
2019-20	Chris Lowery*, Brad Korn, Jermaine Henderson, Drew Speraw^
2020-21	Chris Lowery*, Jermaine Henderson, Shane Southwell, Drew Speraw^
2021-22	Chris Lowery*, Jermaine Henderson, Shane Southwell, Drew Speraw^

Head Coach Jerome Tang [2022-present]

2022-23	Ulric Maligi*, Jareem Dowling, Rodney Perry, Marco Borne & Bailey Bachamp^
2023-24	Ulric Maligi*, Jareem Dowling, Rodney Perry, Marco Borne & Anthony Winchester & Bailey Bachamp^

*Associate Head Coach | ^Director of Operations | &Chief of Staff | &Special Assistant to Head Coach

Support Staff By Year

Director of Operations

1995-2000	Brent Bargen	2007-12	Andy Assaley
2000-02	Jimmy Elgas	2012-13	Brad Korn
2003-05	Chad Altadonna	2013-22	Drew Speraw
2006-07	Brad Underwood	2022-	Bailey Bachamp

Director of Student-Athlete Development

2007-08	Bruce Shingler, Jr.	2017-19	Jermaine Henderson
2008-12	Doug Edwards	2019-22	Mike Furlong
2012-13	Wayne McClain	2022-	Austin Carpenter
2013-17	Matt McCumber		

Video Coordinator

1993-95	Brian Fish	2017-19	Mike Furlong
2006-07	Andy Assaley	2020-21	Mason Schoen
2007-12	Dylan Lockwood	2021-22	Nate Michael
2012-13	Drew Speraw	2022-23	Anthony Winchester
2013-17	Dustin Yoder	2023-	Franklin Miskelly

Strength Coach

1997-2000	Marty Lehman	2012-16	Jimmy Price
2000-03	Marcus Kinney	2016-21	Ben O'Donnell
2003-06	Karl Kasselman	2021-22	A.J. Kloss
2006-12	Scott Greenawalt	2022-	Phil Baier

Athletic Trainer

1951-80	Porky Morgan	1997-98	Jim Whalen
1980-82	Richard Ray	1998-2000	Woody Graham
1982-86	Carl Cramer	2000-06	Daren Badura
1986-87	Charles Greene	2006-08	Cory Driskill
1987-90	Steve Brace	2008-09	Mike Lopriore
1990-92	Trey Maurer	2009-14	Brandon Yoder
1992-93	John Thomas	2014-	Luke Sauber
1993-97	Brant Berkstreser		

Graduate Assistants

1966-67	Sonny Ballard	2009-11	Lamont Evans
1968-69	Larry Weigel		Josh McCowan
1969-70	Steve Honeycutt	2011-12	Darren Kent
1970-72	Rex Barker		Eric Rodriguez
1971-73	David Lawrence	2012-13	Eric Rodriguez
1973-74	Dennis Lull		Dustin Yoder
1974-75	Michael Schaeffer	2013-15	Dennan Morrow
1975-77	Jim Eads		Kevin O'Connor
1977-78	Lon Kruger	2015-17	Mike Furlong
1978-80	Darryll Winston		Aaron Proctor
1980-81	Dean Danner	2017-19	Shane Southwell
1981-84	Hank Harris		Ryan Strohm
1984-85	Tim Jankovich	2019-20	Mason Schoen
	Glenn Marshall	2019-21	Jordan Henriquez-Roberts
	Ken Darting		Nate Michael
1985-86	Robert Turner	2021-22	Zack Price
1986-87	Robert Stang	2021-23	Curtis Kelly
1987-88	Robert Turner	2022-23	Jeremie Hart
1989-91	Dan O'Dowd		Matthew Parker
2000-02	Matt Mardis		Brandon Branch
2002-03	Chris Salinas	2022-	Jaycee Cruz
2003-04	none		Nate Awbrey
2004-06	Jon Craig	2023-	Chris Efreteui
2005-06	Rob Heil		Jared Hollis
2006-07	Josh Ellert		
2006-08	Dylan Lockwood		
	Brendan Foley		
	Erik Pastrana		
2008-09		Volunteer Analyst	
		2022-23	Al Grushkin

A--A--A

Abbott, James H. (F)	1956, 57, 58
Adams, Nugent (F)	1955
Adams, R.V.	1914, 15, 16
Adams, Tyrone (G/F)	1979, 80, 81, 82
Afeli, Serge (F/C)	2006, 07
Alfaro, Tom (F/G)	1984, 85
Allen, Curtis (G)	2005, 06
Amerson, Keith (F)	1990, 91
Anderson, Ron (F)	2008, 09
Armstrong, Richard	1935
Arnold, Frederick O. (F)	1968
Atchison, Phineas (G)	2001, 02
Atkins, Dana M.	1945
Auker, Eldon	1930, 31, 32
Awaji, Buchi (G)	2009
Awbrey, Nate (G)	2023

B--B--B

Baird, H.S. "Harry"	1909
Balding, Gary L.	1959
Ballard, Ross B. "Sonny" (G)	1958, 60
Barber, Michael (C)	1968, 69, 70
Barnard, Richard L. (G)	1964, 65, 66
Barrett, Ernie D. (G)	1949, 50, 51
Barrett, Ralph	1946
Barton, Fred (G)	1977, 78, 79, 80
Baxter, James N. (F)	1961, 62, 63
Baxter, Mark (F)	1975
Beane, Anthony (G)	1993, 94
Beard, Danny M. (G)	1972, 73, 74
Beasley, Michael (F)	2008
Beaumont, Larry	1941, 42
Bell	1910
Bell, Jack F. (G)	1945
Bengston, A.E.	1915
Bennett, Jason (C)	2007
Bergen, Gary (F)	1953
Berkholtz, Dennis L. (G)	1965, 66, 67
Bidnick, J.S.	1934
Black, Jerry (C)	1976, 77, 78
Blackman, Rolando (G/F)	1978, 79, 80, 81
Blair, G.Y.	1919
Blair, Roscoe Eugene	1909, 10
Blake, Cool	1906, 07
Bledsoe, Charles (F)	1987, 88
Boes, Glenn H.	1939
Bohm, Mark, G	1984, 85
Bolden, Brandon (F)	2015
Boozer, Robert L. (F/C)	1957, 58, 59
Bortka, John	1942, 43
Boyd, Francis W.	1932, 33, 34
Bradford, Davion (F)	2021, 22
Brannum, Clarence D. (C)	1947, 48, 49, 50
Breen, Emmet	1932, 33
Britt, Reggie (F)	1989, 90
Brittlan, Maurice (F/C)	1991
Broberg, William	1911, 13, 14
Brockway, S.H.	1928, 31, 32
Brooks, R.V.	1928
Brown, Jr., Barry (G)	2016, 17, 18, 19
Brown, Fred (G)	2008, 09
Brown, Warren S. (G)	1960, 61, 62
Bryan, L.J. "Rocky"	1921
Buchanan, Quentin (F)	2000, 01, 02, 03
Budke, Austin (F)	2016, 17
Bunger, H.L.	1919, 20, 21
Bunker, K.R.	1924, 25
Burns, Allen W.	1936, 37, 38
Byers, Clifton	1925, 26, 27

C--C--C

Campbell, Josh (G)	2005, 06
Canby, Travis (F)	2002, 03, 04, 05
Carby, Jack (C/F)	1952, 53
Carpenter, C.C.	1909, 10
Carr, Clifford H.	1906, 07
Carter, Cam (G)	2023
Cassell, B.	1905
Chipman, Robert A. (G)	1972, 73
Clark, Ward L. (C)	1948
Clarke, John Allen	1917, 18, 19
Clemente, Denis (G)	2009, 10
Cleveland, H.W.	1937, 38
Cody, Jonas (G)	1983, 84
Coleman, Norris (F)	1986, 87
Collier, Aaron (F)	1992, 93
Colón, Luis (C)	2007, 08, 09, 10
Comley, Larry R. (F/G)	1960, 61
Cooley, Charles	1944
Cowell, E.R. "Shorty"	1919, 20, 21
Cowell, W.C.	1920, 21, 22
Craft, Les (F/C)	1980, 81, 82, 83
Craft, Roger L. (C)	1954, 55
Crist, Guinn	1944
Cronkite, H.O.	1930, 31
Cunningham, Deryl (F/C)	1992, 93, 94
Cushman, J.H.	1916, 17

D--D--D

Da Barros, Marcelo (F)	2002
Dalton, Lloyd Henry	1931, 32, 33
Danner, Dean, F	1977, 78, 79, 80
Dassie, Larry (F)	1976, 77
Davidson, George A. (G)	1961, 62
Davis, Demond (G)	1994, 95
Davis, Duane (G)	1998
Davis, Tyrone (F)	1995, 96
DeAlmeida, Fabio (F)	1988
Dean, John R. (G)	1947, 48, 49
Degner, Neal (F/C)	1982, 83
DeJesus, Gilson (F)	2002, 03
Derouillere, Jean (G)	1990, 91
DeWitz, Roy A. (G/F)	1956, 57, 58
Diarra, Cartier (G)	2018, 19, 20
Diarra, Dramane (F)	2004, 06
Diaz, Adrian (F)	2012, 13
Dickerson, Greg A. (G)	1968
Dicus, G.B.	1927
Dies, Manny (F)	1996, 97, 98, 99
Diggins, Carlos (G/F)	1988, 89
Dirks, B. Marlo	1942, 43, 47
Dix, Kenyatta (G)	2000
Dobbins, Mark (G)	1986, 87, 88, 89
Dobson, Maurille	1922
Doolen, A.H.	1923, 24, 25
Douglas, Steve A. (F/G)	1958, 59, 60
Dowlan, Art	1925
Doyen, Lee	1944
Dreier, Clarence	1939
Dresser, William (C)	1949
Droge, Dan (F)	1975, 76, 77

E--E--E

Eaker, Gerald (C)	1996, 97
Eddie, Percy (F)	1986, 87
Edwards, A.R. "Monk"	1926, 27, 28
Edwards, E.J.	1909, 10, 11
Edwards, Justin (G)	2015, 16
Ekblad, Robert	1944
Elder, Eddie (G)	1983, 84, 85
Ellis, Tim (G)	2003, 04
Ervin II, Carlbe (G)	2016, 17
Evans, Mike (G)	1975, 76, 77, 78
Ewy, Richard D. (G)	1960, 61, 62
Ezeagu, Kaosi (F)	2021, 22

F--F--F

Fairbank, Paul E.	1930, 31, 32
Ferris, Frank E.	1906, 07
Findley, Donald	1944
Finister, Dorian (G)	2023
Fischer, Larry L. (F)	1956, 57, 58
Flynn, Ronald J. (G/F)	1955
Foltz, G.A.	1918, 19
Foster, Marcus (G)	2014, 15
Foval, F.	1921, 22, 23
Foveaux, Myron	1944
Fowler, I. Loren	1910
Frank, Wally (F)	1958, 59, 60
Franklin, James (G)	2007, 08
Frazier, Keith (G)	1976, 77
Freeland, James R.	1934, 35
Freeman, A.H.	1928, 29, 30
Freeman, Ron	2016
Frederick, Mark (F)	2005, 06
Frick, Galen C. (F)	1966, 67
Fritz, Steve (G)	1989, 91
Fullington, D.M.	1917
Fulton, Floyd W.	1938

G--G--G

Galvao, Eduardo (G)	1981, 82, 83
Gann, E.L.	1928, 29
Gavin, Brian (G)	1993, 94, 95, 96
George, Robert E. (G)	1966, 67
Gerlach, Carl R. (C/F)	1973, 74, 75, 76
Gibson, John P. "Hoot" (F)	1950, 51, 52
Gilbert, Andre (F)	2008
Gilpin, Paul	1935, 36
Gipson, Thomas (F)	2012, 13, 14, 15
Gish, Norvelle	1944
Glover, Buster (G)	1988
Gordon, Antonio (F)	2020, 21
Gordon, DaJuan (G)	2020, 21
Gottfrid, Joe N. (C)	1962, 63, 64
Graham, Kenneth	1940, 41
Graham, Ralph M.	1932, 33, 34
Graham, Robert K. (F/G)	1959
Green, Benny (G)	1986
Green, Ronald J. (G)	1971
Greene, Tykei (G)	2023
Griffin, Chris (G)	1997, 98, 99
Grothusen, L.W.	1923
Groves, Cortez (G)	1999, 00
Groves, Frank	1935, 36, 37
Guerrant, D.S.	1940
Gumming, Harry	1916
Guthridge, Bill (G)	1959, 60
Guy, Tom	1941

H--H--H

Hahn, Isaac	1911, 12
Hahn, Ray	1922, 23
Hall, David (C/F)	1970, 71, 72
Hamilton, Stanley (F)	1994, 95
Harman, Richard J. (F)	1947, 48, 49, 50
Harris, Dean (F)	1974
Harris, Lance (G)	2004, 05, 06, 07
Harris, Malek (F)	2015
Harris, Tre (G)	2015
Hart, Jarrett (G)	2003, 04
Hatcher, Elliot (G)	1995, 96
Hauck, John Harold (F)	1950
Hayden, Marques (F)	2003, 04
Haynes, L.G.	1906, 07, 09
Head, Ed (F)	1949, 50, 51
Heidrick, Jay (F)	1998, 99
Heinz, Michael K. (F)	1959, 60
Heitmeyer, J. Phil (F)	1960, 61, 62
Henson, Brian (G)	1992, 93, 94
Henson, Steve (G)	1987, 88, 89, 90
Henriquez, Jordan (F)	2010, 11, 12, 13
Hickert, Dan (C)	1978
Hill, George (C)	1993, 94, 95, 96
Hinds, G.W.	1918, 19, 20
Hinds, J.B.	1918
Hitch, Lewis R. (C)	1950, 51
Hoffman, James N. (F)	1964, 65, 66
Holman, Bruce	1942, 43, 47
Holmes, J.C.	1912
Holstrom, Norris	1940, 41
Holwerda, Jim R. (G)	1957, 58, 59
Honas, Drew (G)	2021, 22
Honeycutt, Steven F. (G)	1967, 68, 69
Horacek, Jack	1940, 41, 42
Hoskins, David (G/F)	2006, 07
Howard, Burt	1946
Howard, Wylie (C)	1990, 91, 92
Howe, Daniel	1941, 42
Howell, Kelvin (F/C)	2000, 01
Howey, Harold (F)	1947, 48
Howse, Derrick (F)	1985
Hughes, Tyler (F)	2004, 05, 06
Hughes, Wheeler M. (G)	1969, 70
Hull, William L. (F)	1955
Humphrey, LaKeith (G)	1989
Hurt, Stephen (F)	2015, 16
Hutchinson, Don	1934
Hutto, L.E.	1913

I--I--I

Irving, Martavious (G)	2010, 11, 12, 13
Iverson, James (G)	1950, 51, 52
Iwundu, Wesley (G/F)	2014, 15, 16, 17
Iyoila, Abayomi (F)	2023

J--J--J

Jackson, Tyrone (F)	1983, 84, 85
Jackson, Vincent (F)	1992, 93
Jackson, W. Roscoe (F)	1966
Jankovich, Tim (G)	1980, 81, 82
Jedwabny, Robert L. (F)	1956
Jennings, G.S.	1919, 20, 21
Jilka, Bernard	1944
Johnson, Brady (F)	2007
Johnson, D.J. (F)	2013, 14, 16, 17
Johnson, Jerry (F)	1959
Johnson, Jerry (G)	1960, 62, 63
Johnson, Keyontae (F)	2023
Johnson, Nigel (G)	2014, 15
Johnson, O.L.	1915
Johnson, Robert A. (G)	1949
Jones, Askia (G)	1990, 92, 93, 94
Jones, E.C.	1913, 14, 15
Jones, Dax	1997
Jones, Jeremy	2012
Jones, Walter	1928
Judge, Wally (F)	2010
Jung, Jerry (C)	1953, 54, 55

K--K--K

Kasubke, Luke (G)	2021, 22
Kecker, K.H.	1917, 19
Kelly, Curtis (F)	2010, 11
Kent, Darren (F)	2006, 07, 08, 09
Kiddoo, Clyde H. (G)	1956, 57
Kimm, Josh (G)	1999, 00
Kincheloe, Jack	1945
Kinnamon, Kade (G)	2017, 18
Kitt, Tony (F)	1999, 00
Klimesk, Ed	1936, 37, 38
Knostman, Dick (C)	1951, 52, 53
Knostman, William	1917, 20, 21
Koch, Fritz	1924, 25, 26
Kohl, Fred	1942, 43
Kohl, William F., G	1954
Kramer, George R.	1937, 38, 39
Kramer, Karl	1946
Krone, Lloyd A. (G/F)	1947, 48, 49, 50

Kruger, Lon (G)	1972, 73, 74
Kusnyer, Ernie (G/F)	1971, 72, 73
Kuykendall, Charles	1921

L--L--L

Ladson, Tyrone (G)	1977
Laketa, Parker (F)	1983, 84
Lallott, J.	1909
Landers, Logan (F)	2022
Langton, Allan L. (G)	1947, 48, 49, 50
Langton, Scott (G)	1976, 77, 78
Langvardt, Chris	1940, 41
Larson, E.	1909, 10, 11
Larson, H.	1907
Lawrence, David (F)	1969, 70
Lawrence, Omar (G)	2012, 13, 14
Leonard, Joe (C)	1989, 90, 00, 01
Leonard, Lawrence	1914, 15, 16
Lewis, Kevin (C)	1994, 95
Lewis, Seryee (F)	2021
Lill, Dean	1941, 43
Linguard, Jr., Carlton (F)	2021, 22
Litton, Kent D. (F)	1968, 69, 70
Long, Glen C. (F)	1958, 59, 60
Lopez, Adam (G)	1998
Love III, James (F)	2018, 19, 20
Lucas, Ron (F)	1993, 94
Lull, Dennis S. (G)	1971, 72

M--M--M

Mahoney, Ken (G)	1948, 49
Marriott, Gary A. (F)	1962, 63
Marsh, Chris (G)	1996, 97
Marshall, Fred (G)	1983
Marshall, Glenn (G)	1979, 80
Martin, Cartier (G/F)	2004, 05, 06, 07
Martin, Roy	1907
Massey, Jeremiah (F)	2004, 05
Massop, Tony (F/C)	1989, 90
Massoud, Ismael [Ish] (F)	2022, 23
Matuszak, Don V. (G)	1957, 58, 59
Matuszak, Edwin J. (G)	1961, 62, 63
Maurice, Isiah (F)	2017
Mawien, Makol (F)	2018, 19, 20
May, Ayome "Paco" (G)	1996, 97, 98, 99
Maybank, Jermaine (G)	2007
Maydew, Troy (G)	1989
McAtee, Pierson (F)	2017, 18, 19, 20
McCallum, D.C.	1911, 12, 13
McCloughry, Larry	1945
McCullough, Marcus (G/F)	1997, 98
McConnell, James R. (G)	1964
McCoy, Fred (F/C)	1988, 89
McEntyre, Kenny (G)	1993
McGuire, Mike (G)	2018, 19, 20, 21, 22
McGruder, Rodney (G)	2010, 11, 12, 13
McIlrath, C.F.	1914, 15, 16
McKee, Andrew J.	1922
McKenzie, Patrick B. (F)	1960, 61, 62
McMillan, R.L.	1915, 16, 17
McNall, P.	1909, 11
McVey, L. Eugene (C)	1972, 73, 74
Meives, Joseph R. (F)	1969
Mendenhall, George	1941, 42, 43
Merriewether, Chris (G)	2007, 08, 09, 10
Mertel, Elmer	1926, 27, 28
Merten, Robert L. (F)	1957
Messner, Kenneth	1942
Meyer, Ron (C/F)	1985, 86, 87, 88
Meyer, Shawn (G)	2012, 13, 14, 15
Miguel, Seltou (F)	2021, 22
Miller, Ernest	1939, 40
Miller, Jack	1936, 37
Mills, Arnold	1935
Mills, Marvin (G)	1953
Mitchell, Ben (F)	1983, 84, 85, 86
Mitchell, Steve (C)	1971, 72, 73
Molinari, James R. (G)	1974, 75
Morgan, Lee T.	1934
Morrison, Galen (G)	2000
Mourning, Judd (G)	1994
Moss, Max R. (G)	1962, 63, 64
Muff, Kevin (F)	1985, 86
Muldoon, Patrick (F)	2019
Murphy, Brent (F)	1978, 79
Murphy, Montavious (F)	2020, 21
Murrell, Willie V. (F)	1963, 64
Myles, Juevol (G)	2011

N--N--N

Nealy, Ed (F)	1979, 80, 81, 82
Nelson, David E. (F)	1962, 63, 64
Nelson, Mark (G)	1987, 88
N'Gnessan, David (F)	2023
Nickerson, Gaylon (G)	1992
Nigro, Alex	1929, 30, 31
Noland, Belvis (F)	1994, 95
Noland, Robert E. (F)	1974, 75, 76
Nowell, Markquis (G)	2022, 23
Nystrom, Amer B.	1906, 07

O--O--O

Oberg, Kenneth D.	1946
Ojeleye, Victor (F)	2009, 10, 11, 12
Olson, John W. (C)	1965, 67
Olson, Norris	1944
Orris, Michael (G)	2013
Osborne, R.R.	1926

P--P--P

Pack, Nijel (G)	2021, 22
Paradis, Ronald E. (G)	1964, 65, 66
Parks, F.T.	1910
Parr, Jack (C/F)	1956, 57, 58
Pasco, Pervis (F)	2002, 03
Patrick, Brian (G)	2017, 18
Patrick, Gerald H. (C/F)	1947
Patzwald, Ryan (G)	2007
Payton, Jay (G)	1945, 46
Peck, Richard B. (F)	1950, 51, 52
Peete, Fred (G)	2005
Peithman, Allen E. (G)	1961, 62, 63
Peithman, Loren E. (G)	1968, 69, 70
Peterson, Devon (G)	2011
Petrakis, Joe (F)	2021
Pino, Nick (C)	1966, 67, 68
Plagge, Ernest D. (F)	1956, 57
Poma, Louis L. (F)	1963, 64, 65
Poore, Lee Kent (G)	1954, 55
Poppenhouse, Gerhard	1937, 38
Powell, Larry Joe (C/F)	1955, 56
Potuzak, Alex (F)	2011
Price, Gedric L. (C)	1959, 60, 61
Priscock, Jesse W. (C/F)	1952, 53, 54
Prudhoe, Greg (C)	1980, 81, 82
Pullen, Jacob (G)	2008, 09, 10, 11

R--R--R

Railsback, Lee T.	1935, 36
Ramsey, Earl	1915, 16
Redding, Curtis (F)	1977, 78
Reed, Randy (F)	1981, 82
Reid, Ervin	1938, 39, 40
Reid, Josh (G/F)	1997, 98, 99, 00
Reid, Larry (G)	2001, 02
Reid, Steve (G)	1981
Rettiger, John (C/F)	1989, 90, 91, 92
Reynolds, F.I.	1915, 16, 17
Reynolds, Travis (F)	1999, 00, 01
Rhodes, Shawn (F)	1996, 97, 98, 99
Richards, Donald E. (G)	1958
Richards, Frank (G)	2003, 04
Richards, William H.	1946
Richardson, C.D.	1929, 30
Richmond, Mitch (G/F)	1987, 88
Ries, David (F)	1998, 99
Ridgway, Joe	1943, 45
Robertson, Joe	1939, 40
Robinson, Bernard (G)	1973
Robinson, Sammy J. (G/F)	1964, 65, 66
Roder, Jim (G)	1983, 84

Rodriguez, Angel (G)	2012, 13
Rogers, Courtney G. (F)	1970
Rohleder, Brian (G)	2012, 14, 15, 16
Root, Frank	1913, 14
Rousey, Robert L. (G)	1951, 52, 53
Roy, Jerry (G)	1961
Rumold, Perry	1923
Russell, Nick (G)	2010, 11
Russell, Ray	1929, 30

S--S--S

Sallah, Mawdo (F)	2018
Salter, Eric (F)	1980
Sams, Patrick (G)	1990, 91
Samuels, Jamar (F)	2009, 10, 11, 12
Sanders, Martin	1911, 12, 13
Schierlamann, Charles	1936, 37
Schmidt, Todd (G)	1994
Schneider, Frederick R. (F/G)	1955, 56
Schoen, Mason (G)	2015, 16, 17, 18
Schultz, Ryan (F)	2013, 14
Schultz, William	1945, 46
Schuyler, Dan C. (G)	1951
Schwartz, Robert	1944
Scott, William (G)	1987, 88
Sechler, Phillip	1943
Seelye, Melvin	1939, 40
Seyfert, Earl H. (F)	1966, 67, 68
Shadd, Marlon (G)	1991
Shadd, Nigel (F)	2018, 19, 20
Shannon, Howard (F/G)	1948
Sharp, Guy "Jack"	1946
Shull, Dave	1913, 14
Shupe, George E. (F/G)	1968
Siebrandt, Matt (F)	2001, 02, 03
Sills, Desi (G)	2023
Silverwood, Kermit	1929, 30
Simmons, Lance (F)	1986, 87, 89, 90
Simmons, Jeffrey C. (F)	1963, 64, 65
Sims, Ty (F)	1998, 99
Skradski, Andrew	1931, 32, 33
Skradski, Ed J.	1927, 28, 29
Sloan, David (G)	2020
Small, Louis (G)	1968
Smith, Billy Ray (F)	1989, 90
Smith, Eddie C. (F)	1969, 70, 71
Smith, Lynn (G)	1986, 87
Smith, James A. (G)	1953, 54, 55
Smith, Mark (G)	2022
Smith, Robert W. (G)	1954
Smith, Roy O. (C)	1965, 66, 67
Sneed, Xavier (F)	2017, 18, 19, 20
Snider, Douglas L. (F)	1973, 74, 75
Snider, Terry S. (G)	1969, 70, 71
Snyder, John R. (G)	1954, 55
Soldner, Steve (F)	1977, 78, 79
Souders, M.W.	1911, 12, 13
Southwell, Shane (G/F)	2011, 12, 13, 14
Specht, Henry (G)	1949, 50
Spencer, Dale	1943
Spencer, Richard	1945
Spradling, Will (G)	2011, 12, 13, 14

Stanfield, Todd (G)	1988, 89
Stauffer, Gene A. (G)	1952, 53, 54
Stohler, Brian (G)	1942
Stewart, Clint (G)	2005, 06, 07, 08
Stockard III, Levi (F)	2018, 19, 20
Stokes, Kamau W. (G)	2016, 17, 18, 19
Stone, Francis R. (F)	1954, 55, 56
Stone, Jack (F)	1949, 50, 51
Stoner, Oren P.	1933, 34, 35
Strickland, Hamilton (C)	1992, 93, 94, 95
Stuesser, Ralph	1945
Sulic, Ivan (F)	2000, 01, 02
Suttner, Roger W. (C)	1962, 63, 64
Sutton, Dominique (F)	2008, 09, 10
Swartzendruber, Aaron (G)	1995, 96, 97, 98

T--T--T

Talbott, J.	1909
Taybron, Mario (G)	2006
Taylor, Kyle (F)	2005, 06
Tebow, E.T. "Eric"	1924, 25, 26
Tellejohn, Arthur	1935
Terry, Richie (G)	2001
Third, Michael (F)	1968
Thomas, Jack Lee (G)	1970, 71, 72
Thomas, Jevon (G)	2014, 15
Thomas, Keith M.	1947
Thomas, Schyler (G)	2003, 04, 05, 06
Thornbrough, G. Wayne	1935, 36
Thornton, Joe (G)	1948, 49
Thurston, Jerry (F)	1973
Thuston, William (F)	1948
Tomlin, Nae'Qwan (F)	2023
Topping, C.	1906, 07
Trice, Austin (F)	2019
Turner, Lewis	1946

U--U--U

Underwood, Brad (G)	1985, 86
Upson, Donald (F)	1950, 51, 52

V--V--V

Vale, Joe	1912
Vance, Warren	1944
Vantrine, R.A.	1916, 17, 18
Vasiljevic, Pero (F)	1998
Vavter, Raymond (C)	1950
Venable, Jerry N. (F)	1969, 70
Vicens, Juan "Pachin" (G)	1955, 56
Vohs, Ralph	1930, 31

W--W--W

Wade, Dean (F)	2016, 17, 18, 19
Wainright, Amaad (G)	2018
Walker, Bill (F)	2007, 08
Walker, Ty (G)	1986
Wallace, Donnie (F)	2000, 01
Wallace, Harry E. (G)	1956, 57
Wann, Gill	1924

Warta, Ben (G)	1994
Watkins, Lafayette (F/G)	1982, 83, 84
Watson, Eric (G)	1984, 85
Weatherby, James	1945
Weatherby, David J. (F)	1946, 47, 48
Webb, Jeffrey W. (G)	1968, 69, 70
Webber, H.G.	1922, 23, 24
Weddle, H.M.	1925, 26, 27
Weigel, Larry N. (G)	1965, 66, 67
Weller, Harold R.	1929, 34
Wells, Eddie D.	1917
Werner, Justin (G)	2009
Wesche, Homer	1937, 38, 39
Whedon, E.F.	1918
Whipple, G.	1911
White, Lindbergh (G)	1971, 72
Wiggins, George	1930, 31, 32
Williams, Alex (F)	1984, 85
Williams, Chuckie (G)	1974, 75, 76
Williams, Eugene (F)	1968, 69
Williams, Fred	1920, 21, 22
Williams, Gary W. (F)	1964
Williams, Johnny (F/C)	1996
Williams, Kenny (G)	1982
Williams, Larry D. (F)	1972, 73, 74
Williams, Nick (G)	2002
Williams, Nino (F)	2012, 13, 14, 15
Williams, Justin (F)	2004, 05
Williams, Rudi (G)	2021
Williams, Shaun (G)	2019
Willingham, Dez (G)	2004
Willis, Ray (G)	1967, 68
Willis, Jari (F/C)	1979, 80
Wilson, John L. (F)	1954
Winger, Justin (G)	2006
Winston, Darryl S. (F/C)	1974, 75, 76, 77
Winter, M.S.	1919
Winter, Zach (G)	2016, 17
Wires, Jeff (G)	1990, 91
Woody, Forrest	1924
Woolf, Frank	1940
Wooster, David	1917
Wright, Akeem (G)	2006, 07
Wright, Joe (G)	1985, 86
Wright, Walter (F)	1988
Wroblewski, Mike (C)	1960, 61, 62

Y--Y--Y

Yearby, Deilvez (F)	2006, 07
Yelley, Clifford R.	1943
Young, Blake (G)	2007, 08
Young, Mark (F)	1995, 96, 97
Young, Spin	1912
Youngman, Richard	1928

Z--Z--Z

Zeigler, Marcus (G)	1991, 92
Zender, Robert (F/C)	1970, 71, 72

All-Time Team Captains

1906-07 C.H. Carr	1919-20 G.W. Hinds	1932-33 Andy Skradski	1945-46 Jay Payton	1957-58 Roy DeWitz	1970-71 Terry Snider David Hall	1980-81 Rolando Blackman Fred Barton	1990-91 Keith Amerson	2000-01 to 2005-06 No Captains Chosen	2014-15 Thomas Gipson Nino Williams
-----------------------------	------------------------------	---------------------------------	------------------------------	------------------------------	--	---	---------------------------------	---	--

1907-08 L.G. Haynes	1920-21 H.L. Bunger	1933-34 F.W. Boyd	1946-47 Bruce Holman	1958-59 Don Matuszak	1971-72 Robert Zender David Hall	1981-82 Ed Nealy Tyrone Adams	1991-92 Wylie Howard John Rettiger Marcus Zeigler	2006-07 David Hoskins Cartier Martin	2015-16 Justin Edwards Stephen Hurt Brian Rohleder
-------------------------------	-------------------------------	-----------------------------	--------------------------------	--------------------------------	---	--	---	---	--

1908-09 C. Carpenter	1921-22 W.C. Cowell	1934-35 Oren Stoner	1947-48 Howard Shannon	1959-60 Wally Frank	1972-73 Ernie Kusnyer	1982-83 Les Craft Eduardo Galvao	1992-93 Aaron Collier Vincent Jackson	2007-08 Clint Stewart Blake Young	2016-17 Carlbe Ervin II Wesley Iwundu D.J. Johnson
--------------------------------	-------------------------------	-------------------------------	----------------------------------	-------------------------------	---------------------------------	---	--	--	--

1909-10 C. Carpenter	1922-23 F.L. Foval	1935-36 Lee Railsback	1948-49 Lloyd Krone John Dean	1960-61 Cedric Price	1973-74 Lon Kruger Eugene McVey	1983-84 Jim Roder Eddie Elder	1993-94 Anthony Beane Askia Jones Deryl Cunningham	2008-09 Darren Kent Jacob Pullen	2017-18 Barry Brown, Jr. Mason Schoen
--------------------------------	------------------------------	---------------------------------	--	--------------------------------	--	--	--	---	--

1910-11 E.J. Edwards	1923-24 Howard Webber	1936-37 Frank Groves	1949-50 Lloyd Krone Allan Langton	1961-62 Richard Ewy	1974-75 Douglas Snider Carl Gerlach	1984-85 Eddie Elder	1994-95 Demond Davis	2009-10 Chris Merriewether Jacob Pullen	2018-19 Barry Brown, Jr. Kamau Stokes Dean Wade
--------------------------------	---------------------------------	--------------------------------	--	-------------------------------	--	-------------------------------	--------------------------------	--	---

1911-12 Isaac Hahn	1924-25 Art Dovlan	1937-38 Al Burns	1950-51 Ernie Barrett	1962-63 Al Peithman	1975-76 Chuckie Williams Carl Gerlach	1985-86 Ben Mitchell	1995-96 Tyrone Davis	2010-11 Victor Ojeleye Jacob Pullen	2019-20 Makoi Mawien Xavier Sneed
------------------------------	------------------------------	----------------------------	---------------------------------	-------------------------------	--	--------------------------------	--------------------------------	--	--

1912-13 Don McCallum	1925-26 Fritz Koch	1938-39 Homer Wesche	1951-52 Jim Iverson	1963-64 Max Moss	1976-77 Darryl Winston Mike Evans	1986-87 Lynn Smith	1996-97 Gerald Eaker Aaron Swartzendruber	2011-12 Rodney McGruder Will Spradling	2020-21 Mike McGuire
--------------------------------	------------------------------	--------------------------------	-------------------------------	----------------------------	--	------------------------------	--	---	--------------------------------

1913-14 F.P. Root	1926-27 A.R. Edwards	1939-40 Ernest Miller	1952-53 Dick Knostman	1964-65 Jeff Simons	1977-78 Mike Evans	1987-88 Mitch Richmond Ron Meyer	1997-98 Aaron Swartzendruber	2012-13 Jordan Henriquez Martavious Irving Rodney McGruder	2021-22 Mike McGuire Mark Smith
-----------------------------	--------------------------------	---------------------------------	---------------------------------	-------------------------------	------------------------------	---	--	--	--

1914-15 Addell C. Jones	1927-28 A.R. Edwards	1940-41 Norris Holstrom	1953-54 Jesse Priscock Gene Stauffer	1965-66 Sammy Robinson	1978-79 Steve Soldner	1988-89 Mark Dobbins Steve Henson	1998-99 Chris Griffin Shawn Rhodes	2013-14 Shane Southwell Will Spradling	2022-23 Markquis Nowell Keyontae Johnson
-----------------------------------	--------------------------------	-----------------------------------	---	----------------------------------	---------------------------------	--	---	---	---

1915-16 R.V. Adams	1928-29 Ed Skradski	1941-42 Danny Howe	1954-55 Kent Poore	1966-67 Dennis Berkholz	1979-80 Rolando Blackman	1989-90 Steve Henson Tony Massop	1999-00 Tony Kitt Josh Reid		
------------------------------	-------------------------------	------------------------------	------------------------------	-----------------------------------	------------------------------------	---	--	--	--

1916-17 Roscoe McMillan	1929-30 C.D. Richardson	1942-43 George Mendenhall	1955-56 Dick Stone	1967-68 Steve Honeycutt Earl Seyfert	1968-69 Steve Honeycutt				
-----------------------------------	-----------------------------------	-------------------------------------	------------------------------	---	-----------------------------------	--	--	--	--



Below are the jersey numbers of former and current Wildcats. Some players changed their jersey numbers during their career and some had different numbers for home and road games. Those players are listed under each number they wore.

0

Pullen, Jacob _____ 2008, 09, 10, 11
Glover, Ques _____ **2024**

00

Guthridge, Bill _____ 1959, 60
 Kimm, Josh _____ 1999, 00, 01
 Matuszak, Edwin J. _____ 1961, 62, 63
 McGuiri, Mike _____ 2018, 19, 20, 21, 22

1

Brown, Fred _____ 2008, 09
 Ervin II, Carlbe _____ 2016, 17
 Ezeagu, Kaosi _____ 2021
 Hayes, Marcus _____ 2002
 Morrison, Galen _____ 2000
N'Guessan, David _____ **2023**
 Nowell, Markquis _____ 2022, 23
 Patzwald, Ryan _____ 2007
 Sallah, Mawdo _____ 2018
 Southwell, Shane _____ 2011, 12, 13, 14
 Thomas, Jevon _____ 2015
 Thomas, Schyler _____ 2003, 04, 05, 06
 Williams, Shaun _____ 2019, 20

2

Diarra, Cartier _____ 2017, 18, 19, 20
 Edwards, Maximus _____ 2022
 Foster, Marcus _____ 2014, 15
 Groves, Cortez _____ 2000
 Henriquez, Jordan _____ 2010
 Miguel, Selton _____ 2021
Perry, Tylor _____ **2024**
 Peterson, Devon _____ 2011
 Young, Blake _____ 2007, 08

3

Buchanan, Quentin _____ 2000, 01, 02, 03
Finister, Dorian _____ **2024**
 George, Robert E. _____ 1966, 67
 Gordon, DaJuan _____ 2020, 21
 Guthridge, Bill _____ 1959, 60
 Harris, Lance _____ 2004, 05, 06, 07
 Hatcher, Elliot _____ 1995, 96
 Head, Ed _____ 1949, 50, 51
 Hutchinson, Don _____ 1934
 Irving, Martavious _____ 2010, 11, 12, 13
 Karapetyan, Jack _____ 2014
 Miguel, Selton _____ 2022
 N'Guessan, David _____ 2023
 Plagge, Ernest D. _____ 1956, 57
 Reynolds, Travis _____ 1999
 Shannon, Howard _____ 1948
 Stokes, Kamau _____ 2016, 17, 18, 19
 Vasiljivic, Pero _____ 1998

4

Allen, Curtis _____ 2005, 06
Ames, Dai Dai _____ **2024**
 Davidson, George A. _____ 1961, 62
 Dies, Manny _____ 1996, 97, 98, 99
 Gilbert, Andre _____ 2008
 Greene, Tykei _____ 2023
 Guthridge, William W. _____ 1959, 60
 Hamilton, Stanley _____ 1994, 95
 Honeycutt, Steven _____ 1967, 68, 69
 Johnson, D.J. _____ 2016, 17
 Kitt, Tony _____ 2000
 Langton, Allan L. _____ 1947, 48, 49, 50
 Lewis, Seryee _____ 2021, 2022
 Myles, Juevol _____ 2011
 Plagge, Ernest D. _____ 1956, 57
 Poore, Lee Kent _____ 1954, 55
 Sloan, David _____ 2020

5

Bauer, Blake _____ 2004
 Brown, Jr., Barry _____ 2016, 17, 18, 19
Carter, Cam _____ **2023, 24**
 Davis, Demond, G _____ 1994, 95
 Griffin, Chris _____ 1997, 98, 99
 Guthridge, William W. _____ 1959, 60
 Harris, Tre _____ 2015
 Kiddoo, Clyde H. _____ 1956, 57
 Reynolds, Travis _____ 2000, 01, 02

Rousey, Robert L. _____ 1951, 52, 53
 Stewart, Clent _____ 2005, 06, 07, 08
 Thomas, Jevon _____ 2014
 Thuston, William _____ 1948
 Williams, Rueadale "Rudi" _____ 2021
 Young, Mark _____ 1995, 96, 97
 Zeigler, Marcus _____ 1991, 92

6

Bidnick, J.S. _____ 1934
 Dean, John R. _____ 1947, 48, 49
 Stoner, Oren P. _____ 1933, 34, 35

7

Dean, John R. _____ 1947, 48, 49
 Patrick, Gerald H. _____ 1947

8

Breen, Emmet _____ 1932, 33
 Harman, Rick _____ 1947, 48, 49, 50
Jones, R.J. _____ **2024**

9

Barrett, Ernie D. _____ 1949, 50, 51
 Boyd, Francis W. _____ 1932, 33, 34
 Howey, Harold _____ 1947, 48

10 (honored)

Ballard, Ross B. (Sonny) _____ 1958, 60
 Berkholtz, Dennis L. _____ 1965, 66, 67
 Bohm, Mark _____ 1984, 85
 Dalton, Lloyd Henry _____ 1931, 32, 33
 DeWitz, Roy A. _____ 1956, 57, 58
 Green, Benny _____ 1986
 Harris, Malek _____ 2015
 Honeycutt, Steven _____ 1967, 68, 69
 Humphrey, LaKeith _____ 1989
 Ladson, Tyrone _____ 1977
Lindsey, Taymont _____ **2024**
 Marshall, Fred _____ 1983
 Marshall, Glenn _____ 1979, 80
 Maurice, Isaiah _____ 2016, 17
 McEntyre, Kenny _____ 1993
 Moss, Max R. _____ 1962, 63, 64
 Nelson, Mark _____ 1987, 88
 Ojeleye, Victor _____ 2009, 10, 11, 12
 Peithman, Loren E. _____ 1968, 69, 70
 Reid, Steve _____ 1981
 Roy, Jerry _____ 1961
 Shadd, Marlon _____ 1991
 Stone, Jack _____ 1949, 50, 51
 Weatherby, David J. _____ 1946, 47, 48
 White, Lindbergh _____ 1971, 72
 Williams, Chuckie _____ 1974, 75, 76
 Willingham, Dez _____ 2004
 Winger, Justin _____ 2006

11

Ballard, Ross B. (Sonny) _____ 1958, 60
 Campbell, Josh _____ 2005, 06
 DeWitz, Roy A. _____ 1956, 57, 58
 Ellis, Tim _____ 2003, 04
 Freeland, James R. _____ 1934, 35
 Glover, Buster _____ 1988
 Gordon, Antonio _____ 2020, 21
 Johnson, Keyontae _____ 2023
 Langton, Scott _____ 1976, 77, 78
 Lopez, Adam _____ 1998
 Patrick, Brian _____ 2017, 18
 Peithman, Loren E. _____ 1968, 69, 70
 Reid, Larry _____ 2001, 02
 Robinson, Bernard _____ 1973
 Robinson, Sammy J. _____ 1964, 65, 66
 Skradski, Andrew _____ 1931, 32, 33
 Smith, Lynn _____ 1986, 87
 Thornton, Joe _____ 1948, 49
 Upson, Donald _____ 1950, 51, 52
 White, Lindbergh _____ 1971, 72
 Williams, Nino _____ 2012, 13, 14, 15
 Wires, Jeff _____ 1990, 91

12 (honored)

Balding, Gary L. _____ 1959
 Ballard, Ross B. (Sonny) _____ 1958, 60
 Clark, Ward L. _____ 1948
 Elliott, Josh _____ 2004
 Evans, Mike _____ 1975, 76, 77, 78
 Ewy, Richard D. _____ 1960, 61, 62
 George, Robert E. _____ 1966, 67
 Hauck, John Harold _____ 1950

Henson, Brian _____ 1992, 93, 94
 Henson, Steve _____ 1987, 88, 89, 90
 Jankovich, Tim _____ 1980, 81, 82
 Jung, Jerry _____ 1953, 54, 55
 Kruger, Lon _____ 1972, 73, 74
 Lawrence, Omari _____ 2012, 13, 14
 Linguard, Jr., Carlton _____ 2021, 22
 May, Ayome _____ 1996, 97, 98, 99
 Morgan, Lee T. _____ 1934
 Peete, Fred _____ 2005
 Roder, Jim _____ 1983, 84
 Russell, Nick _____ 2010, 11
 Schoen, Mason _____ 2015, 16, 17, 18
 Smith, Eddie C. _____ 1969, 70, 71
 Thomas, Anthony _____ 2023
 Walker, Bill _____ 2007, 08

13

Balding, Gary L. _____ 1959
 Ballard, Ross B. (Sonny) _____ 1958, 60
 Da Barrosa, Marcelo _____ 2002, 03
 Griffin, Chris _____ 1997
 Krone, Lloyd A. _____ 1947, 48, 49, 50
McNair Jr, Will _____ **2024**
 Ries, David _____ 1998, 99
 Rodriguez, Angel _____ 2012, 13
 Schuyler, Dan C. _____ 1951
 Sils, Desi _____ 2023
 Smith, Mark _____ 2022
 Smith, Eddie C. _____ 1969, 70, 71
 Wallace, Harry E. _____ 1956, 57
 Werner, Justin _____ 2009
 Winter, Zach _____ 2016, 17

14

Afeli, Serge _____ 2006, 07
 Brown, Warren S. _____ 1960, 61, 62
 Edwards, Justin _____ 2015, 16
 Douglas, Steve A. _____ 1958, 59, 60
 Graham, Ralph M. _____ 1932, 33, 34
 Holwerda, Jim R. _____ 1957, 58, 59
 Honas, Drew _____ 2021, 22
 Lull, Dennis S. _____ 1971, 72
 Mahoney, Kenneth J. _____ 1948, 49
 Mawien, Makol _____ 2018, 19, 20
 Mourning, Judd _____ 1994
 Peithman, Loren E. _____ 1968, 69, 70
 Scott, William _____ 1987, 88
 Snyder, John R. _____ 1954, 55
 Watson, James _____ 2012

15

Amerson, Keith _____ 1990, 91
 Asprilla, Freddy _____ 2011
 Colon, Luis _____ 2009, 10
 Dirks, B. Mario _____ 1942, 43, 47
 Douglas, Steve A. _____ 1958, 59, 60
 Gavin, Brian _____ 1993, 94, 95, 96
 Harris, Trey _____ 2022
 Holwerda, Jim R. _____ 1957, 58, 59
 Hoskins, David _____ 2006, 07, 08
 Iverson, James _____ 1950, 51, 52
 Lull, Dennis S. _____ 1971, 72
Manning, Taj _____ **2023, 24**
 Massey, Jeremiah _____ 2004, 05
 Mills, Marvin _____ 1953
 Paradis, Ronald E. _____ 1964, 65, 66
 Peithman, Loren E. _____ 1968, 69, 70
 Richards, Donald E. _____ 1958
 Schmidt, Todd _____ 1994
 Williams, Dante _____ 2016

17

Dresser, William _____ 1949
 Specht, Henry _____ 1949, 50

18

Brannum, Clarence D. _____ 1947, 48, 49, 50

19

Barton, Fred _____ 1977, 78, 79, 80

20

Baxter, Mark _____ 1975
 Brannum, Clarence D. _____ 1947, 48, 49, 50
 Chipman, Robert A. _____ 1972, 73
Colbert, Jerrell _____ **2023, 24**
 Derouillere, Jean _____ 1990, 91
 Diaz, Adrian _____ 2012, 13
 Dickerson, Greg A. _____ 1968

Ezeagu, Kaosi _____ 2022
 Green, Ronald J. _____ 1971
 Langton, Allan L. _____ 1947, 48, 49, 50
 Langton, Scott _____ 1976, 77, 78
 Martin, Cartier _____ 2004, 05, 06, 07
 Matuszak, Don V. _____ 1957, 58, 59
 Peithman, Allen E. _____ 1961, 62, 63
 Poppenhouse, Gerhard _____ 1937, 38
 Ridgway, Joe _____ 1943, 45
 Rogers, Courtney G. _____ 1970
 Seelye, Melvin _____ 1939, 40
 Sneed, Xavier _____ 2017, 18, 19, 20
 Stanfield, Todd _____ 1988, 89
 Stone, Francis R. _____ 1954, 55, 56
 Vawter, Raymond _____ 1950
 Weigel, Larry N. _____ 1965, 66, 67
 Williams, Kenny _____ 1982
 Wright, Joe _____ 1985, 86

21

Awbrey, Nate _____ 2023
 Baxter, Mark _____ 1975
 Bradford, Davion _____ 2021, 22
 Bell, Jack F. _____ 1945
 Bolden, Brandon _____ 2015
 Clemente, Denis _____ 2009, 10
 Diarra, Dramane _____ 2004, 06
 Dickerson, Greg A. _____ 1968
 Gibson, John P. "Hoot" _____ 1950, 51, 52
 Green, Ronald J. _____ 1971
 Henriquez, Jordan _____ 2011, 12, 13
 Jackson, Vincent _____ 1992, 93
 Love III, James _____ 2017, 18, 19, 20
 Matuszak, Don V. _____ 1957, 58, 59
 Rogers, Courtney G. _____ 1970
 Samuels, Jamar _____ 2008
 Simons, Jeffrey C. _____ 1963, 64, 65
 Stanfield, Todd _____ 1988, 89
 Sulic, Ivan _____ 2000, 01, 02
 Swartzendruber, Aaron _____ 1995, 96, 97, 98
 Upson, Donald _____ 1950, 51, 52

22 (honored)

Barnard, Richard L. _____ 1964, 65, 66
 Barrett, Ernie D. _____ 1949, 50, 51
 Baxter, James N. _____ 1961, 62, 63
 Cleveland, H.W. _____ 1937, 38
 Douglas, Steve A. _____ 1958, 59, 60
 Frank, Wally _____ 1958, 59, 60
 George, Robert E. _____ 1966, 67
 Horacek, Jack _____ 1940, 41, 42
 Howard, Wylie _____ 1990, 91, 92
 Jedwabny, Robert L. _____ 1956
 Johnson, Robert A. _____ 1949
 Kasubke, Luke _____ 2021, 22
 Lull, Dennis S. _____ 1971, 72
 McGruder, Rodney _____ 2010, 11, 12, 13
 Reid, Josh _____ 1997, 98, 99, 00
 Richards, Frank _____ 2003, 04
 Smith, James A. _____ 1953, 54, 55
 Snider, Terry S. _____ 1969, 70, 71
 Taybron, Mario _____ 2006
 Thornton, Joe _____ 1948, 49
 Warta, Ben _____ 1994

23

Atchison, Phineas (Tony) _____ 2001, 02
 Beane, Anthony _____ 1993, 94
 Brooks, Jordan _____ 2022
 Dix, Kenyatta _____ 2000
 Douglas, Steve A. _____ 1958, 59, 60
 Ekblad, Robert _____ 1944
 Frank, Wally _____ 1958, 59, 60
 Freeman, Ron _____ 2016
 Hayden, Marques _____ 2003, 04, 05
 Heinz, Michael K. _____ 1959, 60
 Iyiola, Abayomi _____ 2023
 Jackson, W. Roscoe _____ 1966
 Johnson, Nigel _____ 2014, 15
 Kramer, George R. _____ 1937, 38, 39
 Maybank, Jermaine _____ 2007
 Mendenhall, George _____ 1941, 42, 43
 Murphy, Montavious _____ 2020, 21
 Nickerson, Gaylon _____ 1992
 Peck, Richard B. _____ 1950, 51, 52
Rich, Macaleab _____ **2024**
 Richmond, Mitch _____ 1987, 88
 Schneider, Frederick R. _____ 1955, 56
 Smith, Robert W. _____ 1954
 Snider, Terry S. _____ 1969, 70, 71
 Suttner, Roger W. _____ 1962, 63, 64
 Sutton, Dominique _____ 2008, 09, 10
 Thornbrough, G. Wayne _____ 1935, 36
 Trice, Austin _____ 2019
 Wainright, Amaad _____ 2018

24

Atkins, Dana M.	1945
Davis, Demond	1994, 95
Finister, Dorian	2023
Frederick, Mark	2004, 05, 06
Fritz, Steve	1989, 91
Gilpin, Paul	1935, 36
Graham, Robert K.	1959
Groves, Cortez	1999
Holwerda, Jim R.	1957, 58, 59
Howey, Harold	1947, 48
Jones, Askia	1990, 92, 93, 94
Jones, Jeremy	2012
Kaluma, Arthur	2024
Kelly, Curtis	2010, 11
Krone, Lloyd A.	1947, 48, 49, 50
Lull, Dennis S.	1971, 72
McAttee, Pierson	2016, 17, 18, 19, 20
Nelson, David E.	1962, 63, 64
Pack, Nijel	2021, 22
Reid, Ervin	1938, 39, 40
Richards, William H.	1946
Schultz, Ryan	2013, 14
Shupe, George E.	1968
Simons, Jeffrey C.	1963, 64, 65
Vicens, Juan Pachin	1955, 56
Webb, Jeffrey W.	1968, 69, 70
Williams, Nick	2002

25 (honored)

Awaji, Buchi	2009
Blackman, Rolando	1978, 79, 80, 81
Cody, Jonas	1983, 84
Dean, John R.	1947, 48, 49
Diggins, Carlos	1988, 89
Fischer, Larry L.	1956, 57, 58
Gavin, Brian	1993, 94, 95, 96
Gibson, John P. "Hoot"	1950, 51, 52
Graham, Robert K.	1959
Iwundu, Wesley	2014, 15, 16, 17
Johnson, Jerald F.	1959
Jung, Jerry	1953, 54, 55
Klimek, Ed	1936, 37, 38
Lull, Dennis S.	1971, 72
Massoud, Ismael	2022, 23
Marsh, Chris	1996, 97
McConnell, James R.	1964
Miller, Jack	1936, 37
Sams, Patrick	1990, 91
Walker, Ty	1986
Webb, Jeffrey W.	1968, 69, 70
Williams, Kenny	1982
Willis, Ray	1967, 68

26

Harman, Rick	1947, 48, 49, 50
Holstrom, Norris	1940, 41
Payton, Jay	1945, 46
Schierlamann, Charles	1936, 37
St. John, John M.	1942

27

Bell, Jack F.	1945
Cleveland, H.W.	1937, 38
Holman, Bruce	1942, 43, 47
McLaughry, Larry	1945
Miller, Ernest	1939, 40
Patrick, Gerald H.	1947

28

Kohl, Fred	1942, 43
Langvardt, Chris	1940, 41
Weatherby, David J.	1946, 47, 48

29

Klimek, Ed	1936, 37, 38
Kramer, Karl	1946

30 (honored)

Beard, Danny M.	1972, 73, 74
Beasley, Michael	2008
Bergen, Gary	1953
Boozler, Bob	1957, 58, 59
Davis, Duane	1998
DeAlmeida, Fabio	1988
Foveaux, Myron	1944
Frazier, Keith	1976, 77
Hart, Jarrett	2003, 04
Hoffman, James N.	1964, 65, 66
Howe, Daniel	1941, 42

Hughes, Wheeler M.	1969, 70
Molinari, Jim	1974, 75
Shannon, Howard	1948
Taylor, Kyle	2005, 06
Wroblewski, Mike	1960, 61, 62

31

Boozler, Bob	1957, 58, 59
Britt, Reggie	1989, 90
Galvao, Eduardo	1981, 82, 83
Harman, Rick	1947, 48, 49, 50
Hughes, Wheeler M.	1969, 70
McCullough, Marcus	1997, 98
Merriewether, Chris	2007, 08, 09, 10
Potuzak, Alex	2011
Pino, Nick	1966, 67, 68
Redding, Curtis	1977, 78
Snider, Douglas L.	1973, 74, 75
Specht, Henry	1949, 50
Wesche, Homer	1937, 38, 39

32

Adams, Tyrone	1979, 80, 81, 82
Beuder, Evan	2015
Black, Jerry	1976, 77, 78
Bledsoe, Charles	1987, 88
Cunningham, Deryl	1992, 93, 94
DeJesus, Gilson	2002, 03
Frick, Galen C.	1966, 67
Hall, David	1970, 71, 72
Heidrick, Jay	1998, 99
Langton, Scott	1976, 77, 78
Merten, Robert L.	1957
Mitchell, Ben	1983, 84, 85, 86
Parr, Jack	1956, 57, 58
Price, Cedric L.	1959, 60, 61
Samuels, Jamar	2009, 10, 11, 12
Smith, Billy Ray	1989, 90
Stauffer, Gene A.	1952, 53, 54
Terry, Richie	2001
Thomas, Keith M	1947
Thurston, Jerry	1973
Turner, Lewis	1946
Wade, Dean	2016, 17, 18, 19
Williams, Gary W.	1964
Yearby, Deilvez	2006, 07

33 (honored)

Barrett, Ralph	1946
Bortka, John	1942, 43
Brannum, Clarence D.	1947, 48, 49, 50
Hall, David	1970, 71, 72
Hill, George	1993, 94, 95, 96
Judge, Wally	2010, 11
Knotsman, Dick	1951, 52, 53
Landers, Logan	2022
Leonard, Joe	1998, 99, 00, 01
Ojeleye, Victor	2009
Parr, Jack	1956, 57, 58
Price, Cedric L.	1959, 60, 61
Rohleder, Brian	2012, 13, 14, 15, 16, 17
Schultz, William	1945, 46
Seyfert, Earl H.	1966, 67, 68

34

Arnold, Fred	1968
Dirks, B. Marlo	1942, 43, 47
Frank, Wally	1958, 59, 60
Galvao, Eduardo	1981, 82, 83
Gottfried, Joe N.	1962, 63, 64
Groves, Frank	1935, 36, 37
Jones, Dax	1997
Lawrence, David	1969, 70
Lewis, Kevin	1994, 95
Marsh, Chris	1996, 97
Olson, John W.	1965, 67
Richards, Donald E.	1958
Sharp, Guy "Jack"	1946
Siebrandt, Matt	2001, 02, 03
Simmons, Lance	1986, 87, 89, 90
Stockard III, Levi	2018, 19, 20
Watson, Eric	1984, 85
Wright, Akeem	2006, 07
Wright, Walter	1988

35

Adams, Nugent	1955
Bell, Jack F.	1945
Brannum, Clarence D.	1947, 48, 49, 50
Budke, Austin	2016, 17
Dreier, Clarence	1939
Frank, Wally	1958, 59, 60

Hitch, Lew	1950, 51
Howse, Derrick	1985
Lawrence, David	1969, 70
Messner, Kenneth	1942
Muldoon, Patrick	2018, 19
Petrakis, Joe	2020, 21
Railsback, Lee T.	1935, 36
Rhodes, Shawn	1996, 97, 98, 99
Richards, Donald E.	1958
Tomlin, Nae'Qwan	2023, 24
Watkins, Lafayette	1982, 83, 84

36

Cooley, Charles	1944
Dirks, B. Marlo	1942, 43, 47
Oberg, Kenneth D.	1946
Reid, Ervin	1938, 39, 40

40

Anderson, Ron	2008, 09
Canby, Travis	2002, 03, 04, 05
Kiddoo, Clyde H.	1956, 57
Kinnamon, Kade	2018
Laketa, Parker	1983, 84
Long, Glen C.	1958, 59, 60
Marriott, Gary A.	1962, 63
Meives, Joseph R.	1969
Meyer, Shawn	2012, 13, 14, 15
Noland, Robert F.	1974, 75, 76
Soldner, Steve	1977, 78, 79
Stauffer, Gene A.	1952, 53, 54
Thomas, Jack Lee	1970, 71, 72
Underwood, Brad	1985, 86
Washington, Rashad	2001

41

Carby, Jack	1952, 53
Craft, Les	1980, 81, 82, 83
Dobbins, Mark	1986, 87, 88, 89
Hurt, Stephen	2015, 16, 17
Long, Glen C.	1958, 59, 60
Meives, Joseph R.	1969
Noland, Belvis	1999, 94, 95
Olson, John W.	1965, 67
Strickland, Hamilton	1992, 93, 94, 95
Thomas, Jack Lee	1970, 71, 72
Wallace, Donnie	2000, 01
Williams, Larry D.	1972, 73, 74

42

Gipson, Thomas	2012, 13, 14, 15
Graham, Robert K.	1959
Harris, Dean	1974
Hill, George	1993, 94, 95, 96
Johnson, Jerald F.	1959
Kent, Darren	2006, 07, 08, 09
Kitt, Tony	1999
Kusnyer, Ernie	1971, 72, 73
Litton, Kent D.	1968, 69, 70
Massop, Tony	1989, 90
McKenzie, Pat	1960, 61, 62
Poma, Louis L.	1963, 64, 65
Spurlock, Janerio	2002, 03

43

Ackerman, Peyton	2023
Danner, Dean	1977, 78, 79, 80
Eddie, Percy	1986, 87
Gerlach, Carl R.	1973, 74, 75, 76
Graham, Robert K.	1959
Hull, William L.	1955
Jackson, Tyrone	1983, 84, 85
Johnson, Jerald F.	1959
Kusnyer, Ernie	1971, 72, 73
Litton, Kent D.	1968, 69, 70
Maydew, Troy	1989
Priscock, Jesse W.	1952, 53, 54
Rettiger, John	1989, 90, 91, 92
Zender, Robert	1970, 71, 72

44

Alfaro, Tom	1984, 85
Coleman, Norris	1986, 87
Comley, Larry R.	1960, 61
Craft, Roger L.	1954, 55
Davis, Tyrone	1955, 96
Fischer, Larry L.	1956, 57, 58
Howell, Kelvin	2000, 01
McCoy, Fred	1988, 89
Murrell, Willie	1963, 64
Noland, Belvis	1994, 95

Orris, Michael	2013
Pasco, Pervis	2002, 03
Sims, Ty	1998, 99
Third, Michael	1968
Venable, Jerry N.	1969, 70
Williams, Gary W.	1964

45

Eaker, Gerald	1996, 97
Fischer, Larry L.	1956, 57, 58
Heitmeier, J. Phil	1960, 61, 62
Kinnamon, Kade	2017
Meyer, Ron	1985, 86, 87, 88
Nealy, Ed	1979, 80, 81, 82
Powell, Larry Joe	1955, 56
Shadd, Nigel	2018, 19, 20
Smith, Roy O.	1965, 66, 67
Venable, Jerry N.	1969, 70
Hoffman, James N.	1964, 65, 66

49

Barber, Michael	1968, 69, 70
-----------------	--------------

50

Colón, Luis	2007, 08
Dies, Manny	1996
Droge, Dan	1975, 76, 77
Elder, Eddie	1983, 84, 85
Heinz, Michael K.	1959, 60
Holwerda, Jim R.	1957, 58, 59
Johnson, D.J.	2013, 14, 15
Lucas, Ron	1993, 94
McVey, L. Eugene	1972, 73, 74
Murphy, Brent	1978, 79
Wilson, John L.	1954

51

Barber, Michael	1968, 69, 70
Degner, Neal	1982, 83
Flynn, Ronald J.	1955
Franklin, James	2008
Heinz, Michael K.	1959, 60
Holwerda, Jim R.	1957, 58, 59
Kohl, William F.	1954
Muff, Kevin	1985, 86
Salter, Eric	1980
Winston, Darryl	1974, 75, 76, 77

52

Brittian, Maurice	1991
Collier, Aaron	1992, 93
Hickert, Dan	1978
Merten, Robert L.	1957
Mitchell, Steve	1971, 72, 73
Reed, Randy	1981, 82
Williams, Alex	1984, 85
Willis, Jari	1979, 80
Zender, Robert	1970, 71, 72

53

Dassie, Larry	1976, 77
Merten, Robert L.	1957
Prudhoe, Greg	1980, 81, 82
Williams, Johnny	1996
Zender, Robert	1970, 71, 72

54

Barber, Michael	1968, 69, 70
Herrera, Abdul	2009
Mitchell, Steve	1971, 72, 73
Williams, Eugene	1968, 69
Williams, Justin	2004, 05

55

Barber, Michael	1968, 69, 70
Bennett, Jason	2007
Hughes, Tyler	2004, 05, 06
Darting, Kerry	2000, 01
Mitchell, Steve	1971, 72, 73
Rettiger, John	1989, 90, 91, 92
Spradling, Will	2011, 12, 13, 14

Hayden Abbott																		
Forward/Guard • 6-3 • 185 • Olathe, Kan. (High)																		
YEAR	GP-GS	MIN	AVG	FG-A	PCT	3PT-A	PCT	FT-A	PCT	REB	AVG	PF-FO	A	TO	BLK	ST	PTS	AVG
1955-56	21	---	---	84-198	424	---	---	39-57	69	97	4.6	---	---	---	---	---	210	10.0
1956-57	21-13	---	---	60-154	390	---	---	16-25	64	81	3.9	---	---	---	---	---	136	6.5
1957-58	26-24	---	---	84-233	361	---	---	31-58	53	132	5.1	---	---	---	---	---	199	7.7
Totals	68-37	---	---	228-585	389	---	---	89-152	585	310	4.6	---	---	---	---	---	545	8.0

Tyrone Adams																		
Forward • 6-6 • 195 • Chicago, Ill. (Martin Luther King)																		
YEAR	GP-GS	MIN	AVG	FG-A	PCT	3PT-A	PCT	FT-A	PCT	REB	AVG	PF-FO	A	TO	BLK	ST	PTS	AVG
1978-79	28-17	---	---	94-196	480	---	---	39-57	68	85	3.0	74-2	64	---	---	---	227	8.1
1979-80	23-15	---	---	98-188	521	---	---	44-53	83	90	3.9	53-0	51	---	---	---	240	10.4
1980-81	28-27	---	---	132-274	482	---	---	58-74	78	122	4.3	79-2	79	---	---	---	322	11.5
1981-82	31-31	---	---	191-360	531	---	---	80-105	76	80	2.6	83-2	129	---	---	---	462	14.9
Totals	110-90	---	---	515-1018	506	---	---	221-289	765	377	3.4	289-6	323	---	---	---	1251	11.4

Nugent Adams																		
Forward • 6-3 • 185 • Kansas City, Mo. (Northeast)																		
YEAR	GP-GS	MIN	AVG	FG-A	PCT	3PT-A	PCT	FT-A	PCT	REB	AVG	PF-FO	A	TO	BLK	ST	PTS	AVG
1952-53	15	---	---	6-11	545	---	---	14-30	583	---	---	---	---	---	---	---	19	1.3
1953-54	12	---	---	3-24	125	---	---	14-30	466	---	---	---	---	---	---	---	20	1.7
1954-55	19	---	---	50-122	410	---	---	50-65	769	---	---	---	---	---	---	---	150	7.9
Totals	46	---	---	59-157	376	---	---	71-107	664	---	---	---	---	---	---	---	189	4.1

Serge Afeli																		
Forward • 6-9 • 235 • Abidjan, Ivory Coast																		
YEAR	GP-GS	MIN	AVG	FG-A	PCT	3PT-A	PCT	FT-A	PCT	REB	AVG	PF-FO	A	TO	BLK	ST	PTS	AVG
2005-06	18-0	120	6.7	4-11	364	0-0	0.000	3-6	500	41	2.3	25-1	5	12	4	5	11	0.6
2006-07	28-1	138	4.9	18-36	500	0-0	0.000	0-8	0.000	35	1.3	22-0	4	8	5	3	36	1.3
Totals	46-1	258	5.6	22-47	468	0-0	0.000	3-14	214	76	1.7	47-1	9	20	9	8	47	1.0

Tom Alfaro																		
Guard/Forward • 6-6 • 190 • Fresno, Calif. (McLane/Fresno City JC)																		
YEAR	GP-GS	MIN	AVG	FG-A	PCT	3PT-A	PCT	FT-A	PCT	REB	AVG	PF-FO	A	TO	BLK	ST	PTS	AVG
1983-84	27-21	801	29.7	155-313	495	---	---	40-59	769	67	2.5	45-1	36	47	0	17	340	12.6
1984-85	28-25	840	30.0	171-302	566	---	---	32-54	778	63	1.9	62-2	63	57	2	27	384	13.7
Totals	55-46	1641	29.8	326-615	530	---	---	72-93	774	120	2.2	107-3	99	104	2	44	724	13.2

Curtis Allen																		
Guard • 6-4 • 190 • Long Beach, Calif. (Poly)																		
YEAR	GP-GS	MIN	AVG	FG-A	PCT	3PT-A	PCT	FT-A	PCT	REB	AVG	PF-FO	A	TO	BLK	ST	PTS	AVG
2004-05	21-0	109	5.2	14-32	438	2-8	250	2-4	500	17	0.8	14-0	5	0	4	32	1.5	
2005-06	22-0	160	7.3	20-55	364	2-5	400	10-12	833	39	1.8	12-0	13	18	1	15	52	2.4
Totals	43-0	269	6.3	34-87	391	4-13	308	12-16	750	56	1.3	26-0	18	23	1	19	84	2.0

Keith Amerson																		
Guard/Forward • 6-4 • 185 • Los Angeles, Calif. (Hamilton/Santa Monica JC)																		
YEAR	GP-GS	MIN	AVG	FG-A	PCT	3PT-A	PCT	FT-A	PCT	REB	AVG	PF-FO	A	TO	BLK	ST	PTS	AVG
1989-90	29-4	298	10.3	24-40	400	1-2	500	9-16	563	36	1.2	35-1	16	2	13	58	2.0	
1990-91	28-28	788	28.1	94-202	465	9-37	243	40-68	588	172	6.1	85-6	67	45	7	35	297	8.5
Totals	57-32	1086	19.1	118-262	450	10-39	256	49-84	583	208	3.7	120-7	102	61	9	48	295	5.2

Ron Anderson																		
Forward • 6-8 • 245 • Upper Marlboro, Md. (McCallie Tenn. School)																		
YEAR	GP-GS	MIN	AVG	FG-A	PCT	3PT-A	PCT	FT-A	PCT	REB	AVG	PF-FO	A	TO	BLK	ST	PTS	AVG
2007-08	30-6	360	12.0	40-73	548	0-0	0.000	18-39	462	108	3.6	39-0	14	15	6	11	98	3.3
2008-09	34-0	638	18.8	59-113	522	0-1	0.000	59-117	504	180	5.3	67-1	36	33	15	24	117	5.2
Totals	64-6	998	15.6	99-186	532	0-1	0.000	77-156	494	288	4.5	106-1	50	48	21	35	215	4.3

Fred Arnold																		
Forward • 6-7 • 215 • Novato, Calif. (Marin City JC)																		
YEAR	GP-GS	MIN	AVG	FG-A	PCT	3PT-A	PCT	FT-A	PCT	REB	AVG	PF-FO	A	TO	BLK	ST	PTS	AVG
1966-67	18	---	---	15-35	429	---	---	9-19	474	41	2.2	25	---	---	---	---	39	2.1
1967-68	19	---	---	27-55	491	---	---	3-8	375	36	1.9	25	---	---	---	---	57	3.0
Totals	37	---	---	42-90	467	---	---	12-27	444	77	2.1	50	---	---	---	---	96	2.6

Freddy Asprilla																		
Forward • 6-10 • 275 • Villavicencio, Colombia (The Patterson [N.C.] School/Florida International)																		
YEAR	GP-GS	MIN	AVG	FG-A	PCT	3PT-A	PCT	FT-A	PCT	REB	AVG	PF-FO	A	TO	BLK	ST	PTS	AVG
2010-11	16-13	260	16.3	33-66	500	0-0	0.000	12-36	333	79	4.9	45-2	10	23	17	7	78	4.9

Phineas [Tony] Atchison																		
Guard • 6-1 • 170 • Greenville, Ill. (Greenville/Central Florida CC)																		
YEAR	GP-GS	MIN	AVG	FG-A	PCT	3PT-A	PCT	FT-A	PCT	REB	AVG	PF-FO	A	TO	BLK	ST	PTS	AVG
2000-01	28-6	724	25.9	110-285	386	47-116	405	60-76	789	63	2.3	45-0	21	52	1	12	337	11.7
2001-02	29-4	494	17.0	78-211	370	43-119	361	33-40	825	46	1.6	23-0	25	26	1	10	232	8.0
Totals	57-10	1,218	21.4	188-496	379	95-235	404	93-116	802	109	1.9	68-0	46	78	2	22	559	9.8

Buchi Awaji																		
Guard • 6-3 • 185 • Los Angeles, Calif. (Loyola/Flores International/Central College)																		
YEAR	GP-GS	MIN	AVG	FG-A	PCT	3PT-A	PCT	FT-A	PCT	REB	AVG	PF-FO	A	TO	BLK	ST	PTS	AVG
2008-09	25-0	269	10.8	34-68	500	10-33	424	18-22	818	48	1.9	16-0	17	10	2	9	100	4.0

Nate Awbrey																		
Guard • 6-3 • 190 • Manhattan, Kan. (Manhattan/Manhattan Christian College)																		
YEAR	GP-GS	MIN	AVG	FG-A	PCT	3PT-A	PCT	FT-A	PCT	REB	AVG	PF-FO	A	TO	BLK	ST	PTS	AVG
2022-23	10-0	12	1.2	0-6	0.000	0-1	0.000	3-4	750	0	0.0	0-0	1	2	0	0	3	0.3

Gary Balding																		
Guard • 6-0 • 165 • Hazelton, Kan. (High/Oklahoma)																		
YEAR	GP-GS	MIN	AVG	FG-A	PCT	3PT-A	PCT	FT-A	PCT	REB	AVG	PF-FO	A	TO	BLK	ST	PTS	AVG
1958-59	9-0	---	---	4-7	571	---	---	1-1	1,000	11	1.2	---	---	---	---	---	9	1.0

Sonny Ballard																		
Guard • 6-0 • 160 • Manhattan, Kan. (High)																		
YEAR	GP-GS	MIN	AVG	FG-A	PCT	3PT-A	PCT	FT-A	PCT	REB	AVG	PF-FO	A	TO	BLK	ST	PTS	AVG
1957-58	11-0	---	---	5-18	278	---	---	4-8	500	7	0.6	---	---	---	---	---	14	1.3
1958-59	16-9	---	---	35-101	347	---	---	18-21	857	42	2.6	---	---	---	---	---	88	5.5
1959-60	25-15	---	---	76-178	427	---	---	24-34	706	43	1.7	42-1	---	---	---	---	176	7.0
Totals	52-25	---	---	116-297	391	---	---	46-63	730	92	1.8	42-1	---	---	---	---	278	5.3

Mike Barber																		
Center • 6-11 • 215 • Roswell, N.M. (High)																		
YEAR	GP-GS	MIN	AVG	FG-A	PCT	3PT-A	PCT	FT-A	PCT	REB	AVG	PF-FO	A	TO	BLK	ST	PTS	AVG
1967-68	16	---	---	16-40	400	---	---	10-21	476	35	2.2	16	---	---	---	---	42	2.6
1968-69	16	---	---	39-73	411	---	---	24-39	615	57	3.5	22						

Fred Brown
Guard * 6-3 * 185 * West Palm Beach, Fla. (William T. Dwyer)

YEAR	GP-GS	MIN	AVG	FG-A	PCT	3PT-A	PCT	FTA	PCT	REB	AVG	PF-FO	A	TO	BLK	ST	PTS	AVG
2007-08	27-0	248	9.2	39-98	.398	20-53	.377	8-16	.500	34	1.3	20	0	13	3	12	106	3.9
2008-09	34-2	695	20.4	99-235	.421	54-130	.415	22-37	.595	55	1.6	53	1	45	4	23	274	8.1
Totals	61-2	943	15.5	138-331	.414	74-183	.404	30-53	.566	89	1.5	73	1	63	5	35	380	6.2

Warren Brown
Guard * 6-2 * 170 * Lee's Summit, Mo. (High)

YEAR	GP-GS	MIN	AVG	FG-A	PCT	3PT-A	PCT	FTA	PCT	REB	AVG	PF-FO	A	TO	BLK	ST	PTS	AVG
1959-60	20-10	---	---	20-64	.313	---	---	11-23	.478	50	2.5	26	0	---	---	---	51	2.6
1960-61	26-1	---	---	21-66	.318	---	---	17-20	.850	57	2.2	26	0	---	---	---	59	2.3
1961-62	23-7	---	---	43-116	.371	---	---	21-33	.636	66	2.9	38	---	---	---	---	107	4.7
Totals	69-18	---	---	84-246	.342	---	---	49-76	.645	173	2.5	90	---	---	---	---	217	3.2

Quentin Buchanan
Guard * 6-7 * 200 * Junction City, Kan. (High)

YEAR	GP-GS	MIN	AVG	FG-A	PCT	3PT-A	PCT	FTA	PCT	REB	AVG	PF-FO	A	TO	BLK	ST	PTS	AVG
1999-00	28-7	510	18.2	53-128	.414	8-26	.308	12-21	.571	87	3.1	37	28	35	12	14	126	4.5
2000-01	29-26	793	27.3	82-201	.408	4-17	.235	45-60	.750	108	3.8	80	43	69	11	21	213	7.3
2001-02	29-14	454	15.0	31-84	.369	0-8	.000	11-18	.611	71	2.4	48	27	38	16	14	73	2.5
2002-03	27-1	215	8.0	19-45	.422	0-2	.000	16-25	.640	36	1.3	30	8	5	7	1	58	2.0
Totals	113-48	1952	17.3	185-458	.404	12-53	.226	84-124	.677	303	2.7	195	106	147	46	50	466	4.1

Austin Budke
Forward * 6-6 * 227 * Beloit, Kan. (High/Hutchinson CC)

YEAR	GP-GS	MIN	AVG	FG-A	PCT	3PT-A	PCT	FTA	PCT	REB	AVG	PF-FO	A	TO	BLK	ST	PTS	AVG
2015-16	33-0	431	13.1	21-55	.382	2-11	.182	33-44	.750	67	2.0	70	13	20	3	4	77	2.3
2016-17	23-0	109	4.7	6-20	.300	3-13	.231	5-10	.500	10	0.4	15	5	3	1	4	20	0.9
Totals	56-0	540	9.6	27-75	.360	5-24	.208	38-54	.704	77	1.4	85	18	23	4	12	97	1.7

Warren Bullock
Guard * 6-0 * 170 * Norton, Kan. (High)

YEAR	GP-GS	MIN	AVG	FG-A	PCT	3PT-A	PCT	FTA	PCT	REB	AVG	PF-FO	A	TO	BLK	ST	PTS	AVG
1953-54	12	---	---	5-22	.227	---	---	4-14	.286	---	---	---	---	---	---	---	14	1.2
1954-55	3	---	---	0-2	.000	---	---	0-0	.000	---	---	---	---	---	---	---	0	0.0
Totals	15	---	---	5-24	.208	---	---	4-14	.286	---	---	---	---	---	---	---	14	0.9

Josh Campbell
Guard * 5-11 * 165 * Hoxie, Kan. (Hoxie/Cloud County CC)

YEAR	GP-GS	MIN	AVG	FG-A	PCT	3PT-A	PCT	FTA	PCT	REB	AVG	PF-FO	A	TO	BLK	ST	PTS	AVG
2004-05	2-0	3	1.5	0-0	.000	0-0	.000	0-0	.000	0	0.0	0	0	1	2	0	0	0.0
2005-06	2-0	2	1.0	0-0	.000	0-0	.000	0-0	.000	0	0.0	0	0	0	0	0	0	0.0
Total	4-0	5	1.3	0-0	.000	0-0	.000	0-0	.000	0	0.0	0	0	2	2	0	0	0.0

Travis Canby
Forward * 6-9 * 233 * Atlanta, Ga. (Fork Union Military Academy)

YEAR	GP-GS	MIN	AVG	FG-A	PCT	3PT-A	PCT	FTA	PCT	REB	AVG	PF-FO	A	TO	BLK	ST	PTS	AVG
2001-02	22-0	169	7.7	7-15	.467	0-0	.000	5-9	.556	32	1.5	34	0	4	5	2	19	0.9
2002-03	26-0	109	4.2	3-8	.375	0-0	.000	3-7	.429	16	0.6	10	6	4	1	2	9	0.3
2003-04	19-1	138	7.3	8-12	.667	0-0	.000	0-0	.000	19	1.0	20	7	10	1	4	16	0.8
2004-05	8-0	20	2.5	1-1	1.00	0-0	.000	2-4	.500	5	0.6	3	0	2	0	0	4	0.5
Total	75-1	436	5.8	19-36	.528	0-0	.000	10-19	.526	72	1.0	65	21	20	7	8	48	0.6

Jack Carby
Forward * 6-7 * 235 * Kansas City, Mo. (Westport/Kansas)

YEAR	GP-GS	MIN	AVG	FG-A	PCT	3PT-A	PCT	FTA	PCT	REB	AVG	PF-FO	A	TO	BLK	ST	PTS	AVG
1951-52	23	---	---	73-197	.371	---	---	51-80	.638	---	---	86	---	---	---	---	197	8.6
1952-53	21	---	---	35-93	.374	---	---	33-53	.623	---	---	86	---	---	---	---	103	4.9
Totals	44	---	---	108-290	.372	---	---	84-133	.632	---	---	86	---	---	---	---	300	6.8

Glenn Channell
Center * 6-5 * 190 * Kansas City, Kan.

YEAR	GP-GS	MIN	AVG	FG-A	PCT	3PT-A	PCT	FTA	PCT	REB	AVG	PF-FO	A	TO	BLK	ST	PTS	AVG
1950-51	9	---	---	2-6	.333	---	---	5-7	.714	---	---	---	---	---	---	---	9	1.0

Bob Chipman
Guard * 6-2 * 185 * Davison, Mich. (Flint Northwestern/Genesee CC)

YEAR	GP-GS	MIN	AVG	FG-A	PCT	3PT-A	PCT	FTA	PCT	REB	AVG	PF-FO	A	TO	BLK	ST	PTS	AVG
1971-72	22-2	---	---	11-32	.344	---	---	24-60	.400	30	1.3	27	0	---	---	---	46	2.0
1972-73	28-18	---	---	87-170	.512	---	---	45-60	.750	78	2.8	47	1	---	---	---	219	7.8
Totals	50-20	---	---	98-202	.485	---	---	69-120	.575	108	2.2	74	1	---	---	---	265	5.3

Ward Clark
Center * 6-1 * 190 * Eureka, Kan. (High)

YEAR	GP-GS	MIN	AVG	FG-A	PCT	3PT-A	PCT	FTA	PCT	REB	AVG	PF-FO	A	TO	BLK	ST	PTS	AVG
1947-48	6	---	---	9-21	.429	---	---	32-43	.744	---	---	41	---	---	---	---	120	4.3
1948-49	6	---	---	5-17	.294	---	---	5-7	.714	---	---	41	---	---	---	---	23	3.8
Totals	12	---	---	14-38	.371	---	---	37-50	.720	---	---	82	---	---	---	---	143	4.2

Denis Clemente
Guard * 6-1 * 175 * Bayamon, Puerto Rico (Calusa [Fla.] Prep/Miami)

YEAR	GP-GS	MIN	AVG	FG-A	PCT	3PT-A	PCT	FTA	PCT	REB	AVG	PF-FO	A	TO	BLK	ST	PTS	AVG
2008-09	32-32	952	29.8	167-412	.405	59-161	.366	87-109	.798	78	2.4	76	112	84	4	27	400	15.6
2009-10	37-37	1284	34.7	213-526	.405	88-256	.341	99-133	.744	88	2.4	78	112	84	0	40	613	16.0
Totals	69-69	2236	32.4	380-938	.405	147-417	.351	186-242	.769	166	2.4	154	226	156	4	67	1093	15.8

Jonas Cody
Guard * 6-0 * 195 * St. Louis, Mo. (Vashon)

YEAR	GP-GS	MIN	AVG	FG-A	PCT	3PT-A	PCT	FTA	PCT	REB	AVG	PF-FO	A	TO	BLK	ST	PTS	AVG
1982-83	24-3	---	---	32-86	.372	---	---	30-52	.577	17	0.7	34	0	12	1	94	3.9	
1983-84	22-3	217	9.9	22-57	.386	---	---	18-32	.563	13	0.7	26	0	17	0	7	64	2.9
Totals	46-6	---	---	55-143	.385	---	---	48-84	.571	30	0.7	60	0	35	3	0	158	3.4

Larry Cochan
Guard * 6-2 * 170 * Bonner Springs, Kan. (High)

YEAR	GP-GS	MIN	AVG	FG-A	PCT	3PT-A	PCT	FTA	PCT	REB	AVG	PF-FO	A	TO	BLK	ST	PTS	AVG
1962-63	11	---	---	5-20	.250	---	---	9-13	.692	3	0.3	10	0	---	---	---	19	1.7

Norris Coleman
Forward * 6-8 * 210 * Jacksonville, Fla. (Paxon Senior)

YEAR	GP-GS	MIN	AVG	FG-A	PCT	3PT-A	PCT	FTA	PCT	REB	AVG	PF-FO	A	TO	BLK	ST	PTS	AVG
1985-86	28-28	992	35.4	254-490	.518	---	---	101-136	.743	225	8.0	65	21	41	27	25	609	21.8
1986-87	19-12	613	32.3	154-303	.508	1-13	.077	85-113	.752	160	8.4	83	4	33	27	17	394	20.3
Totals	47-40	1605	34.2	408-793	.515	1-13	.077	186-249	.747	385	8.2	108	29	74	54	42	1003	21.7

Aaron Collier
Forward * 6-6 * 220 * Kansas City, Mo. (Northeast/State Fair CC)

YEAR	GP-GS	MIN	AVG	FG-A	PCT	3PT-A	PCT	FTA	PCT	REB	AVG	PF-FO	A	TO	BLK	ST	PTS	AVG
1991-92	24-9	373	15.5	43-96	.448	0-0	.000	21-39	.538	104	4.3	37	13	3	19	3	107	4.5
1992-93	30-30	796	26.5	117-234	.500	0-0	.000	38-54	.704	197	6.6	61	22	42	3	19	272	9.1
Totals	54-39	1169	21.7	160-330	.485	0-0	.000	59-93	.634	301	5.6	98	35	61	6	23	379	7.0

Luis Colon
Center * 6-10 * 275 * Carolina, Puerto Rico (Kros [Fla.] J.C.)

Charles Dinkins													Forward • 6-5 • 180 • Brooklyn, N.Y. (Lincoln/Southwestern CC)												
YEAR	GP-GS	MIN	AVG	FG-A	PCT	3PT-A	PCT	FTA	PCT	REB	AVG	PF-FO	A	TO	BLK	ST	PTS	AVG							
1997-98	5-0	31	6.2	6-14	.429	2-4	.500	1-3	.333	3	0.6	2-0	0	2	0	2	15	3.0							
B. Mario Dirks													Guard • 6-2 • 170 • Gainsville, Fla. (High)												
YEAR	GP-GS	MIN	AVG	FG-A	PCT	3PT-A	PCT	FTA	PCT	REB	AVG	PF-FO	A	TO	BLK	ST	PTS	AVG							
1946-47	22			33				19-35	.543			28					85	3.9							
Kenyatta Dix													Guard/Forward • 6-5 • 205 • Humboldt, Kan. (High)												
YEAR	GP-GS	MIN	AVG	FG-A	PCT	3PT-A	PCT	FTA	PCT	REB	AVG	PF-FO	A	TO	BLK	ST	PTS	AVG							
1999-00	27-4	313	11.6	35-86	.407	5-27	.185	34-46	.739	21	0.8	35-0	34	47	2	21	109	4.0							
Mark Dobbins													Guard • 6-4 • 190 • Manhattan, Kan. (High)												
YEAR	GP-GS	MIN	AVG	FG-A	PCT	3PT-A	PCT	FTA	PCT	REB	AVG	PF-FO	A	TO	BLK	ST	PTS	AVG							
1985-86	19-1	206	10.8	32-73	.438			4-4	1.000	38	2.0	20-1	13	10	1	7	68	3.6							
Steve Douglas													Center • 6-11 • 245 • Chicago, Ill. (St. Joseph's/Ohio State/Southeastern CC)												
YEAR	GP-GS	MIN	AVG	FG-A	PCT	3PT-A	PCT	FTA	PCT	REB	AVG	PF-FO	A	TO	BLK	ST	PTS	AVG							
1949-49	7			4-6	.667			0-1	.000			0					8	1.1							
Dan Droeg													Guard • 6-4 • 195 • Frankfort, Kan. (High)												
YEAR	GP-GS	MIN	AVG	FG-A	PCT	3PT-A	PCT	FTA	PCT	REB	AVG	PF-FO	A	TO	BLK	ST	PTS	AVG							
1974-75	25-6			54-125	.432			16-32	.500	103	4.1	51-0					124	5.0							
Gerald Eaker													Guard • 6-8 • 185 • Milwaukee, Wis. (Milwaukee Tech/Cobly CC)												
YEAR	GP-GS	MIN	AVG	FG-A	PCT	3PT-A	PCT	FTA	PCT	REB	AVG	PF-FO	A	TO	BLK	ST	PTS	AVG							
1995-96	27-25	657	24.3	77-169	.456	0-0	.000	35-68	.515	127	4.7	76-3	25	45	59	10	189	7.0							
Justin Edwards													Guard • 6-4 • 200 • Whitby, Ontario (Anderson CVI/Maine)												
YEAR	GP-GS	MIN	AVG	FG-A	PCT	3PT-A	PCT	FTA	PCT	REB	AVG	PF-FO	A	TO	BLK	ST	PTS	AVG							
2014-15	32-14	675	21.1	75-193	.389	21-71	.296	32-56	.571	105	3.3	75-0	54	34	11	37	203	6.3							
Eddie Elder													Center/Forward • 6-9 • 215 • Tulsa, Okla. (Cascia Hall)												
YEAR	GP-GS	MIN	AVG	FG-A	PCT	3PT-A	PCT	FTA	PCT	REB	AVG	PF-FO	A	TO	BLK	ST	PTS	AVG							
1981-82	8-0			0-2	.000			1-4	.250	7	1.2	2-0	0				1	0.2							
Josh Elert													Forward • 6-7 • 205 • Osborne, Kan. (Osborne/Cloud County CC)												
YEAR	GP-GS	MIN	AVG	FG-A	PCT	3PT-A	PCT	FTA	PCT	REB	AVG	PF-FO	A	TO	BLK	ST	PTS	AVG							
2003-03	4-0	6	1.5	0-1	.000	0-0	.000	4-1	0.0	0	0.0	0-0	0	1	1	0	0	0.0							
Tim Ellis													Guard • 6-3 • 180 • Seattle, Wash. (Rainier Beach/Col. of Southern Idaho)												
YEAR	GP-GS	MIN	AVG	FG-A	PCT	3PT-A	PCT	FTA	PCT	REB	AVG	PF-FO	A	TO	BLK	ST	PTS	AVG							
2002-03	30-15	744	24.8	104-238	.437	42-110	.382	43-82	.525	88	2.8	56-2	43	32	14	13	283	9.4							
Carle Ervin II													Guard • 6-3 • 202 • Oklahoma City, Okla. (Edmond North/Connors State)												
YEAR	GP-GS	MIN	AVG	FG-A	PCT	3PT-A	PCT	FTA	PCT	REB	AVG	PF-FO	A	TO	BLK	ST	PTS	AVG							
2015-16	33-0	593	15.2	36-94	.383	5-28	.179	26-34	.765	64	1.9	44-1	49	31	1	16	103	3.1							
Mike Evans													Guard • 6-1 • 170 • Goldsboro, N.C. (Laurinburg Prep)												
YEAR	GP-GS	MIN	AVG	FG-A	PCT	3PT-A	PCT	FTA	PCT	REB	AVG	PF-FO	A	TO	BLK	ST	PTS	AVG							
1974-75	29-28			213-446	.478			66-81	.815	103	3.6	54-1					492	7.0							
Richard Ewy													Guard • 6-1 • 185 • Wichita Falls, Texas (Hirsch)												
YEAR	GP-GS	MIN	AVG	FG-A	PCT	3PT-A	PCT	FTA	PCT	REB	AVG	PF-FO	A	TO	BLK	ST	PTS	AVG							
1959-60	25-11			35-98	.357			19-30	.633	60	2.4	35-0					89	3.6							
Ron Flynn													Guard • 6-1 • 170 • Eau Claire, Wis. (Regis)												
YEAR	GP-GS	MIN	AVG	FG-A	PCT	3PT-A	PCT	FTA	PCT	REB	AVG	PF-FO	A	TO	BLK	ST	PTS	AVG							
1954-55	17			9-38	.237			8-11	.727								26	1.5							
Kaosi Ezeagu													Guard • 6-7 • 205 • Brampton, Ontario (GTA Prep/UTEP)												
YEAR	GP-GS	MIN	AVG	FG-A	PCT	3PT-A	PCT	FTA	PCT	REB	AVG	PF-FO	A	TO	BLK	ST	PTS	AVG							
2020-21	19-6	323	17.0	37-66	.561	0-0	.000	24-52	.462	61	3.2	49-2	6	24	13	7	98	5.2							
Larry Fischer													Guard • 6-1 • 185 • Rochester, N.Y. (McQuaid Jesuit)												
YEAR	GP-GS	MIN	AVG	FG-A	PCT	3PT-A	PCT	FTA	PCT	REB	AVG	PF-FO	A	TO	BLK	ST	PTS	AVG							
1955-56	18-0			21-63	.333			22-32	.688	43	2.4						64	3.6							
Ron Flynn													Guard • 6-1 • 185 • Eau Claire, Wis. (Regis)												
YEAR	GP-GS	MIN	AVG	FG-A	PCT	3PT-A	PCT	FTA	PCT	REB	AVG	PF-FO	A	TO	BLK	ST	PTS	AVG							
1954-55	17			9-38	.237			8-11	.727								26	1.5							
Marcus Foster													Guard • 6-2 • 170 • Wichita Falls, Texas (Hirsch)												
YEAR	GP-GS	MIN	AVG	FG-A	PCT	3PT-A	PCT	FTA	PCT	REB	AVG	PF-FO	A	TO	BLK	ST	PTS	AVG							
2013-14	33-33	969	29.4	177-418	.423	39-109	.358	80-109	.734	106	3.2	71-4	84	73	7	19	513	15.5							
Wally Frank													Forward • 6-8 • 230 • Norton, Kan. (High)												
YEAR	GP-GS	MIN	AVG	FG-A	PCT	3PT-A	PCT	FTA	PCT	REB	AVG	PF-FO	A	TO	BLK	ST	PTS	AVG							
1957-58	27-5			88-184	.478			55-79	.696	135	5.0						231	8.6							

James Franklin													Guard • 6-0 • 190 • Kansas City, Kan. (Blue Valley West/Cowley County CC)												
YEAR	GP-GS	MIN	AVG	FG-A	PCT	3PT-A	PCT	FTA	PCT	REB	AVG	PF-FO	A	TO	BLK	ST	PTS	AVG							
2006-07	3-0	4	1.3	0-0	.000	0-0	.000	0-0	.000	0	0.0	0-0	0	1	0	0	0	0.0							
Keith Frazier													Guard • 6-2 • 180 • Atlanta, Ga. (Douglas)												
YEAR	GP-GS	MIN	AVG	FG-A	PCT	3PT-A	PCT	FTA	PCT	REB	AVG	PF-FO	A	TO	BLK	ST	PTS	AVG							
1975-76	13-0			1-18	.056			8-9	.889	9	0.8	9-0					10	0.8							
Mark Frederick													Guard • 6-5 • 191 • Lawrence, Kan. (High)												
YEAR	GP-GS	MIN	AVG	FG-A	PCT	3PT-A	PCT	FTA	PCT	REB	AVG	PF-FO	A	TO	BLK	ST	PTS	AVG							
2003-04	5-0	7	1.4	3-4	.750	0-0	.000	0-0	.000	2	0.5	0-0	0	2	0	0	6	1.2							
Ron Freeman													Guard • 6-5 • 185 • Los Angeles, Calif. (Junipero Serra/Future Prep)												
YEAR	GP-GS	MIN	AVG	FG-A	PCT	3PT-A	PCT	FTA	PCT	REB	AVG	PF-FO	A	TO	BLK	ST	PTS	AVG							
2015-16	11-0	19	1.7	3-12	.250	0-0	.000	1-2	.500	1	0.1	4-0	1	1	1	1	7	0.6							
Thomas Freeman													Guard • 6-3 • 185 • Lynwood, Calif. (High)												
YEAR	GP-GS	MIN	AVG	FG-A	PCT	3PT-A	PCT	FTA	PCT	REB	AVG	PF-FO	A	TO	BLK	ST	PTS	AVG							
1977-78	6-0			1-9	.111			4-6	.667	2	0.3	0-0					6	1.0							
Galen Frick													Forward • 6-4 • 200 • Durham, Kan. (High/Dodge City CC)												
YEAR	GP-GS	MIN	AVG	FG-A	PCT	3PT-A	PCT	FTA	PCT	REB	AVG	PF-FO	A	TO	BLK	ST	PTS	AVG							
1965-66	22-3			45-94	.479			19-35	.543	97	4.4	35					109	5.0							
Steve Fritz													Guard • 6-4 • 190 • Gypsum, Kan. (Southeast Saline/Hutchinson CC)												
YEAR	GP-GS	MIN	AVG	FG-A	PCT	3PT-A	PCT	FTA	PCT	REB	AVG	PF-FO	A	TO	BLK	ST	PTS	AVG							
1988-89	12-0	48	4.0	2-5	.400	1-0	.000	3-5	.600	2	0.2	4-0	4	5	1	1	7	0.6							
Eduardo Galvao													Guard • 6-5 • 185 • Sao Paulo, Brazil												
YEAR	GP-GS	MIN	AVG	FG-A	PCT	3PT-A	PCT	FTA	PCT	REB	AVG	PF-FO	A	TO	BLK	ST	PTS	AVG							
1979-80	3-0			0-1	.000			0-0	.000	0	0.0	0-0	0				0	0.0							
Bob Garcia													Forward • 5-8 • 140 • El Dorado, Kan. (High/El Dorado JC)												
YEAR	GP-GS	MIN	AVG	FG-A	PCT	3PT-A	PCT	FTA	PCT	REB	AVG	PF-FO	A	TO	BLK	ST	PTS	AVG							
1950-51	9			1-8	.125			0-1	.000								2	0.2							
Dan Gaskin													Guard/Forward • 6-2 • 175 • Derby, Kan. (High)												
YEAR	GP-GS	MIN	AVG	FG-A	PCT	3PT-A	PCT	FTA	PCT	REB	AVG	PF-FO	A	TO	BLK	ST	PTS	AVG							
1966-67	9			6-16	.375			2-7	.286	8	0.8	11					14	1.5							
Brian Gavin													Guard • 6-1 • 180 • St. Louis, Mo. (Parkway Central)												
YEAR	GP-GS	MIN	AVG	FG-A	PCT	3PT-A	PCT	FTA	PCT	REB	AVG	PF-FO	A	TO	BLK	ST	PTS	AVG							
1992-93	16-0	109	6.8	6-15	.400	4-7	.571	6-8	.750	12	0.8	18-0	21	15	0	5	22	1.4							
Bob George													Guard • 5-11 • 185 • Colby, Kan. (High/Hutchinson JC)												
YEAR	GP-GS	MIN	AVG	FG-A	PCT	3PT-A	PCT	FTA	PCT	REB	AVG	PF-FO	A	TO	BLK	ST	PTS	AVG							
1965-66	22-3			23-64	.359			9-19	.474	35	1.6	26					55	2.5							
Carl Gerlach													Center • 6-10 • 205 • Leawood, Kan. (Shawnee Mission South)												
YEAR	GP-GS	MIN	AVG	FG-A	PCT	3PT-A	PCT	FTA	PCT	REB	AVG	PF-FO	A	TO	BLK	ST	PTS	AVG							
1972-73	13-0			5-12	.417			3-7	.429	16	1.2	8-0					13	1.0							
John Gibson													Forward • 6-2 • 170 • Pittsburg, Kan. (High)												
YEAR	GP-GS	MIN	AVG	FG-A	PCT	3PT-A	PCT	FTA	PCT	REB	AVG	PF-FO	A	TO	BLK	ST	PTS	AVG							
1949-50	2																								

Bob Graham Forward/Guard * 6-3 * 195 Independence, Mo. (William Chrisman)

YEAR	GP-GS	MIN	AVG	FG-A	PCT	3PT-A	PCT	FTA	PCT	REB	AVG	PF-FO	A	TO	BKLT	ST	PTS	AVG
1958-59	14	---	---	8-26	30.8	---	---	1-5	200	13	0.9	---	---	---	---	---	17	1.2
1959-60	3	---	---	0-3	0.00	---	---	0-2	0.00	4	1.3	1-0	---	---	---	---	0	0.0
Totals	17	---	---	8-29	27.6	---	---	1-7	143	17	1.0	1-0	---	---	---	---	17	1.0

Benny Green Guard * 6-3 * 180 North Little Rock, Ark. (Northeast)

YEAR	GP-GS	MIN	AVG	FG-A	PCT	3PT-A	PCT	FTA	PCT	REB	AVG	PF-FO	A	TO	BKLT	ST	PTS	AVG
1985-86	30-15	750	25.0	96-237	40.5	---	---	52-59	71.2	74	2.5	42-1	88	69	2	32	234	7.8

Tykei Greene Guard * 6-4 * 205 Queens, N.Y. (Long Island Lutheran/Manhattan/Stony Brook)

YEAR	GP-GS	MIN	AVG	FG-A	PCT	3PT-A	PCT	FTA	PCT	REB	AVG	PF-FO	A	TO	BKLT	ST	PTS	AVG
2022-23	32-0	339	10.6	35-81	43.2	6-30	20.0	10-29	34.5	62	1.9	43-0	9	12	4	12	86	2.7

Chris Griffin Guard * 6-2 * 195 Elverta, Calif. (Jesuit/Washington State)

YEAR	GP-GS	MIN	AVG	FG-A	PCT	3PT-A	PCT	FTA	PCT	REB	AVG	PF-FO	A	TO	BKLT	ST	PTS	AVG
1996-97	27-10	553	20.5	24-71	33.8	2-14	14.3	38-57	66.7	64	2.4	49-1	74	53	4	16	88	3.3
1997-98	28-9	444	15.6	30-64	46.9	4-13	30.8	23-37	62.2	52	1.9	45-0	62	41	3	21	87	3.1
1998-99	33-32	50	28.8	70-172	40.7	15-50	30.0	66-103	64.1	98	3.0	66-1	135	74	5	37	221	6.7
Totals	88-51	1947	22.1	124-307	40.4	21-77	27.3	127-197	64.5	214	2.4	160-2	271	168	12	74	396	4.5

Cortez Groves Guard * 6-5 * 185 Raytown, Mo. (High/Moberly JC)

YEAR	GP-GS	MIN	AVG	FG-A	PCT	3PT-A	PCT	FTA	PCT	REB	AVG	PF-FO	A	TO	BKLT	ST	PTS	AVG
1998-99	33-21	774	23.5	115-322	35.7	38-106	35.8	60-81	74.1	107	3.2	57-0	66	72	9	35	328	9.9
1999-00	26-24	742	28.5	146-384	38.0	70-187	37.4	57-80	71.3	55	2.1	65-1	65	78	4	37	419	16.1
Totals	59-45	1516	25.7	261-706	37.0	108-293	36.9	117-161	72.7	162	2.7	122-1	131	150	13	72	747	12.0

Bill Guthridge Guard * 5-10 * 160 Parsons, Kan. (High/Parsons JC)

YEAR	GP-GS	MIN	AVG	FG-A	PCT	3PT-A	PCT	FTA	PCT	REB	AVG	PF-FO	A	TO	BKLT	ST	PTS	AVG
1957-58	6-0	---	---	3-4	75.0	---	---	0-2	0.00	4	0.7	---	---	---	---	---	6	1.0
1958-59	20-2	---	---	16-44	36.4	---	---	24-38	63.2	25	1.3	---	---	---	---	---	56	2.8
1959-60	15-4	---	---	19-50	38.0	---	---	11-17	64.7	22	1.5	23-0	---	---	---	---	49	3.3
Totals	41-6	---	---	38-98	38.8	---	---	35-57	61.4	51	1.2	23-0	---	---	---	---	111	2.7

David Hall Center/Forward * 6-7 * 200 Savannah, Ga. (Beach)

YEAR	GP-GS	MIN	AVG	FG-A	PCT	3PT-A	PCT	FTA	PCT	REB	AVG	PF-FO	A	TO	BKLT	ST	PTS	AVG
1969-70	28-24	---	---	135-268	50.4	---	---	67-120	55.8	276	9.8	80-4	---	---	---	---	337	12.0
1970-71	26-26	---	---	127-256	49.6	---	---	44-101	43.6	284	10.9	95-9	---	---	---	---	298	11.5
1971-72	28-27	---	---	149-321	54.9	---	---	74-123	60.2	267	9.5	81-4	---	---	---	---	372	13.3
Totals	82-77	---	---	411-795	51.7	---	---	185-344	53.8	827	10.1	256-17	---	---	---	---	1007	12.3

Stanley Hamilton Forward * 6-6 * 230 Savannah, Ga. (Dodge City CC)

YEAR	GP-GS	MIN	AVG	FG-A	PCT	3PT-A	PCT	FTA	PCT	REB	AVG	PF-FO	A	TO	BKLT	ST	PTS	AVG
1993-94	30-0	245	8.2	20-36	55.6	0-1	0.00	15-23	65.2	56	1.9	23-0	14	14	1	5	18	1.8
1994-95	27-1	50.1	18.6	84-193	43.5	12-45	26.7	53-142	33.5	42-1	30	33	6	20	206	7.6	7.6	
Totals	57-1	746	13.1	104-229	45.4	12-46	26.1	41-72	56.9	198	3.5	65-1	44	47	7	21	261	4.6

Rick Harman Forward * 6-3 * 190 Hoisington, Kan. (High)

YEAR	GP-GS	MIN	AVG	FG-A	PCT	3PT-A	PCT	FTA	PCT	REB	AVG	PF-FO	A	TO	BKLT	ST	PTS	AVG
1946-47	23	---	---	31	---	---	---	37	63.0	57	---	51	---	---	---	---	99	4.3
1947-48	28	---	---	88	---	---	---	67	79.9	---	---	81	---	---	---	---	262	9.4
1948-49	11	---	---	39-104	37.5	---	---	47-68	69.1	---	---	---	---	---	---	---	125	11.4
1949-50	24	---	---	84-209	40.2	---	---	103-135	76.3	---	---	73	---	---	---	---	271	11.2
Totals	86	---	---	252	---	---	---	254-352	72.2	---	---	205	---	---	---	---	757	8.8

Dean Harris Forward * 6-8 * 185 Edwardsville, Ill. (High)

YEAR	GP-GS	MIN	AVG	FG-A	PCT	3PT-A	PCT	FTA	PCT	REB	AVG	PF-FO	A	TO	BKLT	ST	PTS	AVG
1973-74	27-23	---	---	87-202	43.1	---	---	26-48	54.2	176	6.5	67-2	---	---	---	---	200	7.4

Lance Harris Guard * 6-5 * 185 Columbia, Mo. (Hickman)

YEAR	GP-GS	MIN	AVG	FG-A	PCT	3PT-A	PCT	FTA	PCT	REB	AVG	PF-FO	A	TO	BKLT	ST	PTS	AVG
2003-04	27-0	213	7.9	21-73	28.8	10-42	23.8	6-14	42.9	23	0.9	15-0	16	4	2	6	58	2.1
2004-05	29-8	763	26.3	108-240	45.0	58-140	41.4	27-45	60.0	62	2.1	49-1	66	41	7	21	301	10.4
2005-06	28-13	717	25.6	117-282	41.5	27-100	27.0	38-50	76.0	68	2.4	46-1	49	44	6	16	299	10.7
2006-07	35-30	925	26.4	133-296	44.9	59-157	37.6	38-57	66.7	115	3.3	53-0	67	49	18	14	363	10.4
Totals	119-51	2618	22.0	379-891	42.5	154-439	35.1	109-166	65.7	268	2.3	163-2	198	148	33	57	1021	8.6

Malek Harris Forward * 6-8 * 215 Orlando Park, Ill. (Sandburg)

YEAR	GP-GS	MIN	AVG	FG-A	PCT	3PT-A	PCT	FTA	PCT	REB	AVG	PF-FO	A	TO	BKLT	ST	PTS	AVG
2014-15	27-0	336	12.4	21-53	39.6	0-3	0.00	14-23	60.9	50	1.9	38-0	14	18	0	2	56	2.1

Tre Harris Guard * 6-5 * 195 Edwardsville, Ill. (Edwardsville/Fishburne[Va.] Military School)

YEAR	GP-GS	MIN	AVG	FG-A	PCT	3PT-A	PCT	FTA	PCT	REB	AVG	PF-FO	A	TO	BKLT	ST	PTS	AVG
2014-15	21-1	211	10.0	28-56	50.0	20-44	45.5	4-8	50.0	18	0.9	24-0	11	7	0	5	80	3.8

Trey Harris Guard * 5-11 * 165 Bloomington, Ill. (Bloomington/Indian Hills CC)

YEAR	GP-GS	MIN	AVG	FG-A	PCT	3PT-A	PCT	FTA	PCT	REB	AVG	PF-FO	A	TO	BKLT	ST	PTS	AVG
2021-22	1-0	1	1.0	0-0	0.00	0-0	0.00	0-0	0.00	1	1.0	0-0	0	0	0	0	0	0.0

Jarrett Hart Guard * 6-4 * 205 Little Rock, Ark. (Central/Oklahoma/Arkansas-Fort Smith)

YEAR	GP-GS	MIN	AVG	FG-A	PCT	3PT-A	PCT	FTA	PCT	REB	AVG	PF-FO	A	TO	BKLT	ST	PTS	AVG
2002-03	26-14	626	24.1	70-171	40.9	21-63	33.3	34-57	59.6	88	3.4	40-1	77	48	5	21	195	7.5
2003-04	27-22	835	30.9	102-259	39.4	41-104	39.4	48-62	77.4	96	3.6	47-1	85	49	1	20	283	10.9
Totals	53-36	1461	27.6	172-430	40.0	62-167	37.1	82-119	68.9	184	3.5	87-2	162	97	6	41	488	9.2

Elliot Hatcher Guard * 6-0 * 175 Indianapolis, Ind. (Ritter High/Grayson CC)

YEAR	GP-GS	MIN	AVG	FG-A	PCT	3PT-A	PCT	FTA	PCT	REB	AVG	PF-FO	A	TO	BKLT	ST	PTS	AVG
1994-95	27-27	887	32.9	123-295	41.7	41-102	40.2	74-96	77.1	95	3.5	67-2	82	61	3	53	361	13.4
1995-96	27-27	942	34.9	139-329	42.2	48-129	37.2	116-142	81.7	93	3.4	58-2	89	81	3	65	442	16.4
Totals	54-54	1829	33.9	262-624	42.0	89-231	38.5	190-238	78.8	188	3.5	125-4	171	142	6	118	803	14.9

Marques Hayden Forward * 6-7 * 240 Putnam City, Okla. (High)

YEAR	GP-GS	MIN	AVG
------	-------	-----	-----

Bill Hull		Forward * 6-4 * Irving, Kan. (High)																
YEAR	GP	MIN	AVG	FG-A	PCT	3PT-A	PCT	FT-A	PCT	REB	AVG	PF-FO	A	TO	BLK	ST	PTS	AVG
1954-55	12	---	---	9-25	.360	---	---	3-10	.300	---	---	---	---	---	---	---	21	1.8
LaKeith Humphrey Guard * 6-1 * 170 * Memphis, Tenn. (Tech/Barton County CC)																		
YEAR	GP	MIN	AVG	FG-A	PCT	3PT-A	PCT	FT-A	PCT	REB	AVG	PF-FO	A	TO	BLK	ST	PTS	AVG
1988-89	30-24	973	32.4	131-310	.423	21-51	.412	96-113	.850	78	2.6	42-0	109	71	1	49	379	12.6
Stephen Hurt Forward * 6-11 * 265 * Murfreesboro, Tenn. (Siegel/Lipscomb/Northeast Florida JC)																		
YEAR	GP	MIN	AVG	FG-A	PCT	3PT-A	PCT	FT-A	PCT	REB	AVG	PF-FO	A	TO	BLK	ST	PTS	AVG
2014-15	29-5	388	13.4	46-102	.451	4-14	.286	27-39	.692	81	2.8	54-10	12	31	7	123	4.2	
2015-16	33-24	632	19.2	74-182	.407	16-53	.302	47-63	.746	146	4.4	81-0	22	50	12	16	211	6.4
Totals	62-29	1020	16.5	120-284	.423	20-67	.299	74-102	.725	227	3.7	135-0	34	81	19	23	334	5.4
Wayne Hutchins Center * 6-6 * 230 * Winfield, Kan. (High)																		
YEAR	GP	MIN	AVG	FG-A	PCT	3PT-A	PCT	FT-A	PCT	REB	AVG	PF-FO	A	TO	BLK	ST	PTS	AVG
1955-56	10	---	---	6-14	.429	---	---	7-17	.412	14	1.4	---	---	---	---	---	19	1.9
Martavious Irving Guard * 6-1 * 209 * Fort Lauderdale, Fla. (Boyd Anderson)																		
YEAR	GP	MIN	AVG	FG-A	PCT	3PT-A	PCT	FT-A	PCT	REB	AVG	PF-FO	A	TO	BLK	ST	PTS	AVG
2009-10	33-0	340	10.3	19-48	.279	8-33	.242	14-21	.667	29	0.9	20-0	24	15	1	14	60	1.8
2010-11	33-0	501	15.2	50-122	.410	17-49	.347	16-35	.457	40	1.2	43-1	31	25	2	11	133	4.0
2011-12	31-4	590	19.0	63-141	.447	19-54	.352	24-34	.706	51	1.6	61-0	45	31	0	30	169	5.5
2012-13	33-2	685	20.8	58-154	.377	35-88	.398	17-23	.739	59	1.8	50-0	71	35	2	17	168	5.1
Totals	130-16	2116	16.3	190-485	.392	79-224	.353	71-113	.628	179	1.4	174-0	171	106	5	72	530	4.1
Jim Iverson Guard * 5-10 * 170 * Mitchell, S.D. (Platte)																		
YEAR	GP	MIN	AVG	FG-A	PCT	3PT-A	PCT	FT-A	PCT	REB	AVG	PF-FO	A	TO	BLK	ST	PTS	AVG
1949-50	22	---	---	26-74	.351	---	---	13-20	.650	---	---	18	---	---	---	---	65	2.9
1950-51	29	---	---	95-243	.391	---	---	69-90	.767	---	---	---	---	---	---	---	259	8.9
1951-52	24	---	---	121-291	.416	---	---	67-88	.761	---	---	---	---	---	---	---	389	12.9
Totals	75	---	---	242-608	.398	---	---	149-198	.753	---	---	18	---	---	---	---	633	8.4
Wesley Iwundu Guard/Forward * 6-7 * Houston, Texas (Westland)																		
YEAR	GP	MIN	AVG	FG-A	PCT	3PT-A	PCT	FT-A	PCT	REB	AVG	PF-FO	A	TO	BLK	ST	PTS	AVG
2013-14	33-32	780	23.6	71-154	.461	7-17	.412	71-112	.634	139	4.2	71-0	61	42	12	19	220	6.7
2014-15	31-24	780	25.2	63-156	.404	6-19	.316	47-79	.595	108	3.5	65-0	61	62	20	23	179	5.8
2015-16	33-33	1070	32.4	140-293	.478	6-30	.200	108-156	.692	150	4.5	78-0	123	95	8	44	394	11.9
2016-17	35-35	1098	31.4	151-314	.481	32-85	.376	122-159	.767	221	6.3	63-1	121	81	12	35	456	13.0
Totals	132-124	3728	28.2	425-917	.463	51-151	.338	348-506	.688	618	4.7	277-1	366	280	52	121	1429	9.5
Abayomi Iyiola Center * 6-10 * 220 * Ibadan, Nigeria (Greenforest-McCaleb Christian Academy/Stetson/Arkansas/Hofstra)																		
YEAR	GP	MIN	AVG	FG-A	PCT	3PT-A	PCT	FT-A	PCT	REB	AVG	PF-FO	A	TO	BLK	ST	PTS	AVG
2022-23	31-9	351	11.3	38-68	.559	0-1	.000	30-39	.769	86	2.8	53-1	10	25	11	10	106	3.4
Tyron Jackson Forward * 6-5 * 195 * East St. Louis, Ill. (Lincoln)																		
YEAR	GP	MIN	AVG	FG-A	PCT	3PT-A	PCT	FT-A	PCT	REB	AVG	PF-FO	A	TO	BLK	ST	PTS	AVG
1982-83	27-17	---	---	55-116	.474	---	---	16-30	.533	111	4.1	42-0	27	28	20	15	126	4.7
1983-84	27-3	384	14.2	25-46	.544	---	---	12-19	.632	63	2.3	35-0	9	12	6	12	62	2.3
1984-85	27-8	674	25.0	54-106	.509	---	---	45-65	.692	131	4.9	50-0	27	31	16	23	153	5.7
Totals	81-28	---	---	134-268	.500	---	---	73-114	.640	305	3.8	127-0	63	71	42	50	341	4.2
Roscoe Jackson Forward * 6-5 * 185 * Topeka, Kan. (High)																		
YEAR	GP	MIN	AVG	FG-A	PCT	3PT-A	PCT	FT-A	PCT	REB	AVG	PF-FO	A	TO	BLK	ST	PTS	AVG
1964-65	14-3	---	---	15-33	.455	---	---	25-35	.714	48	3.4	18	---	---	---	---	55	3.9
1965-66	23-9	---	---	39-90	.432	---	---	12-31	.387	92	4.0	54	---	---	---	---	88	3.8
Totals	37-12	---	---	53-123	.431	---	---	37-66	.561	140	3.8	72	---	---	---	---	143	3.9
Vincent Jackson Guard/Forward * 6-4 * 195 * East St. Louis, Ill. (Lincoln/Moberly CC)																		
YEAR	GP	MIN	AVG	FG-A	PCT	3PT-A	PCT	FT-A	PCT	REB	AVG	PF-FO	A	TO	BLK	ST	PTS	AVG
1991-92	30-22	736	24.5	109-241	.441	7-27	.259	48-82	.585	111	3.7	78-1	64	76	2	27	273	9.1
1992-93	30-28	945	31.5	160-349	.458	21-65	.323	71-97	.732	134	4.5	88-3	73	96	6	42	412	13.7
Totals	60-50	1681	28.0	269-596	.451	28-92	.304	119-179	.665	245	4.1	166-4	137	172	8	69	685	11.4
Tim Jankovich Guard * 6-0 * 165 * Manhattan, Kan. (High/Washington State)																		
YEAR	GP	MIN	AVG	FG-A	PCT	3PT-A	PCT	FT-A	PCT	REB	AVG	PF-FO	A	TO	BLK	ST	PTS	AVG
1979-80	27-11	---	---	75-153	.490	---	---	48-61	.787	17	0.6	35-0	43	---	---	---	188	7.3
1980-81	33-27	---	---	98-187	.524	---	---	45-58	.774	39	1.2	82-0	119	---	---	---	241	7.3
1981-82	30-23	---	---	94-187	.503	---	---	55-60	.917	53	1.7	40-0	123	---	---	---	243	8.1
Totals	90-61	---	---	267-527	.507	---	---	148-179	.827	109	1.2	157-0	285	---	---	---	682	7.6
Jerry Janovetz Forward * 6-3 * 175 * Peoria, Ill. (High/Bradley)																		
YEAR	GP	MIN	AVG	FG-A	PCT	3PT-A	PCT	FT-A	PCT	REB	AVG	PF-FO	A	TO	BLK	ST	PTS	AVG
1964-65	12-0	---	---	7-19	.368	---	---	12-14	.857	26	2.2	18	---	---	---	---	26	2.2
Bob Jedwabny Forward * 6-5 * Menasha, Wis. (High)																		
YEAR	GP	MIN	AVG	FG-A	PCT	3PT-A	PCT	FT-A	PCT	REB	AVG	PF-FO	A	TO	BLK	ST	PTS	AVG
1955-56	6	---	---	3-7	.429	---	---	1-4	.250	6	1.0	---	---	---	---	---	7	1.2
Brady Johnson Forward * 6-7 * 220 * Salina, Kan. (El-Salme)																		
YEAR	GP	MIN	AVG	FG-A	PCT	3PT-A	PCT	FT-A	PCT	REB	AVG	PF-FO	A	TO	BLK	ST	PTS	AVG
2006-07	3-0	3	1.0	0-0	.000	0-0	.000	2-4	.500	1	0.3	0-0	2	0	0	0	2	0.7
D.J. Johnson Forward * 6-9 * 250 * St. Louis, Mo. (Parkway North)																		
YEAR	GP	MIN	AVG	FG-A	PCT	3PT-A	PCT	FT-A	PCT	REB	AVG	PF-FO	A	TO	BLK	ST	PTS	AVG
2012-13	30-0	278	9.3	28-50	.560	0-0	.000	12-22	.545	75	2.5	35-1	3	9	11	10	68	2.3
2013-14	33-5	459	13.9	45-88	.511	0-0	.000	24-47	.511	117	3.5	77-2	3	25	18	10	114	3.5
2015-16	32-11	661	20.3	107-176	.608	0-0	.000	82-122	.672	166	5.2	85-6	9	52	29	23	296	9.3
2016-17	34-33	883	26.0	147-236	.623	0-0	.000	91-130	.700	193	5.7	111-6	15	53	52	24	385	11.3
Totals	129-49	2271	17.6	327-550	.595	0-0	.000	209-321	.651	551	4.3	308-15	30	139	110	67	863	6.7
Jerry Johnson Forward * 6-4 * 190 * Hutchinson, Kan. (High)																		
YEAR	GP	MIN	AVG	FG-A	PCT	3PT-A	PCT	FT-A	PCT	REB	AVG	PF-FO	A	TO	BLK	ST	PTS	AVG
1958-59	10-0	---	---	7-26	.269	---	---	9-12	.750	23	2.3	---	---	---	---	---	23	2.3
Jerry Johnson Guard * 6-3 * 195 * North Platte, Neb. (High)																		
YEAR	GP	MIN	AVG	FG-A	PCT	3PT-A	PCT	FT-A	PCT	REB	AVG	PF-FO	A	TO	BLK	ST	PTS	AVG
1959-60	3-0	---	---	2-7	.286	---	---	0-0	.000	8	2.7	0-0	---	---	---	---	4	1.3
1961-62	12-0	---	---	13-31	.419	---	---	2-7	.286	10	0.8	4-0	---	---	---	---	28	2.3
1962-63	16-4	---	---	22-63	.349	---	---	5-8	.625	16	1.0	13-0	---	---	---	---	49	3.1
Totals	31-4	---	---	37-101	.366	---	---	7-15	.467	34	1.1	17-0	---	---	---	---	81	2.6
Keyontae Johnson Forward * 6-6 * 230 * Norfolk, Va. (Oak Hill Academy/Florida)																		
YEAR	GP	MIN	AVG	FG-A	PCT	3PT-A	PCT	FT-A	PCT	REB	AVG	PF-FO	A	TO	BLK	ST	PTS	AVG
2022-23	36-36	1228	34.1	236-457	.516	47-116	.405	108-151	.715	245	6.8	87-2	77	106	7	37	627	17.4
Nigel Johnson Guard * 6-1 * 180 * Ashburn, Va. (Riverdale [Md.] Baptist)																		
YEAR	GP	MIN	AVG	FG-A	PCT</													

Al Langton																
Guard • 5-10 • 165 • Eureka, Kan. (High)																
YEAR	GP	MIN	AVG	FG-A	PCT	3PT-A	PCT	FTA	PCT	REB	AVG	PF-FO	A TO BLK ST PTS			
1946-47	17	---	---	6-	---	---	---	9-18	500	---	---	21-	---	21	1.2	
1947-48	28	---	---	34-	---	---	---	30-53	566	---	---	58-	---	98	3.5	
1948-49	12	---	---	16-51	314	---	---	7-15	467	---	---	---	---	39	3.3	
1949-50	24	---	---	21-88	239	---	---	22-34	647	---	---	28-	---	64	2.7	
Totals	81	---	---	68-120	567	---	---	66-87	759	123	1.9	130-1	111	---	222	2.7

Scott Langton																	
Guard • 5-11 • 165 • Manhattan, Kan. (High)																	
YEAR	GP	MIN	AVG	FG-A	PCT	3PT-A	PCT	FTA	PCT	REB	AVG	PF-FO	A TO BLK ST PTS				
1975-76	11-1	---	---	9-25	360	---	---	7-8	875	17	1.6	13-0	---	---	25	2.3	
1976-77	24-15	---	---	81-167	485	---	---	34-45	778	59	2.5	56-0	53	---	---	197	8.2
1977-78	29-16	---	---	60-161	373	---	---	25-34	732	47	1.6	61-1	58	---	---	145	5.0
Totals	64-32	---	---	150-353	425	---	---	66-87	759	123	1.9	130-1	111	---	---	367	5.7

Bill Laude																	
Forward • 6-4 • 190 • Rockford, Ill. (East)																	
YEAR	GP	MIN	AVG	FG-A	PCT	3PT-A	PCT	FTA	PCT	REB	AVG	PF-FO	A TO BLK ST PTS				
1957-58	6-0	---	---	3-3	1000	---	---	---	---	---	---	---	---	---	---	8	1.3

David Lawrence																
Forward • 6-6 • 205 • Chadbourne, N.C. (West Columbus/Moberly JC)																
YEAR	GP	MIN	AVG	FG-A	PCT	3PT-A	PCT	FTA	PCT	REB	AVG	PF-FO	A TO BLK ST PTS			
1968-69	23-3	---	---	28-75	373	---	---	48-78	615	74	3.2	47-	---	---	104	4.5
1969-70	27-5	---	---	38-85	447	---	---	54-89	607	71	2.6	62-1	---	---	130	4.8
Totals	50-8	---	---	66-160	413	---	---	102-167	611	145	2.9	109-1	---	---	234	4.7

Omari Lawrence																		
Guard • 6-3 • 220 • Bronx, N.Y. (South Kent (Conn.) Prep/St. John's)																		
YEAR	GP	MIN	AVG	FG-A	PCT	3PT-A	PCT	FTA	PCT	REB	AVG	PF-FO	A TO BLK ST PTS					
2011-12	9-0	20	2.2	2-4	500	0-0	0.000	1-2	500	6	0.7	5-0	2	4	0	5	0.6	
2012-13	31-0	26.2	8.5	22-59	373	3-15	200	18-25	720	43	1.4	27-0	15	15	4	16	65	2.1
2013-14	33-1	42.3	12.8	38-90	422	4-24	167	23-38	605	60	1.8	59-0	29	23	7	21	103	3.1
Totals	73-1	70.5	9.7	62-153	405	7-39	179	42-65	646	109	1.5	91-0	46	42	11	37	214	2.4

Joe Leonard																		
Center • 7-1 • 245 • St. Louis, Mo. (Oakville)																		
YEAR	GP	MIN	AVG	FG-A	PCT	3PT-A	PCT	FTA	PCT	REB	AVG	PF-FO	A TO BLK ST PTS					
1997-98	20-0	122	6.1	13-24	542	0-0	0.000	8-14	571	34	1.7	20-0	0	13	9	2	34	1.7
1998-99	30-2	169	5.9	13-42	310	0-0	0.000	14-22	636	43	1.4	20-0	1	10	6	3	40	1.3
1999-00	28-10	334	11.9	28-56	500	0-0	0.000	24-36	667	60	2.1	62-1	10	36	19	8	80	2.9
2000-01	15-0	101	6.7	5-10	500	0-0	0.000	3-6	500	27	1.8	21-1	4	3	6	2	13	0.9
Totals	93-12	726	7.8	59-132	447	0-0	0.000	49-78	628	164	1.8	123-2	15	62	40	15	167	1.8

Billy Lewis																	
Guard • 6-2 • 190 • Mount Healthy, Ohio (High)																	
YEAR	GP	MIN	AVG	FG-A	PCT	3PT-A	PCT	FTA	PCT	REB	AVG	PF-FO	A TO BLK ST PTS				
1979-80	16-0	---	---	17-41	415	---	---	7-13	539	10	0.6	4-0	13	---	---	41	2.6

Kevin Lewis																		
Center • 6-10 • 220 • Midwest City, Okla. (Carl Albert)																		
YEAR	GP	MIN	AVG	FG-A	PCT	3PT-A	PCT	FTA	PCT	REB	AVG	PF-FO	A TO BLK ST PTS					
1993-94	19-0	128	6.7	15-33	455	0-1	0.000	2-8	250	24	1.3	29-0	4	5	2	1	32	1.7
1994-95	21-13	257	12.2	22-56	393	0-0	0.000	10-26	385	40	1.9	30-0	4	5	8	1	54	2.6
Totals	40-13	385	9.6	37-89	416	0-1	0.000	12-34	353	64	1.6	59-0	8	10	10	2	86	2.2

Seryee Lewis																		
Forward • 6-9 • 230 • Chicago, Ill. (Compass Prep (Ariz.))																		
YEAR	GP	MIN	AVG	FG-A	PCT	3PT-A	PCT	FTA	PCT	REB	AVG	PF-FO	A TO BLK ST PTS					
2020-21	18-0	98	5.5	15-24	624	0-0	0.000	6-14	429	20	1.1	17-0	0	7	0	4	36	2.0

Carlton Linquard, Jr.																		
Forward • 7-0 • 220 • San Antonio, Texas (Stevens/Temple College (Texas))																		
YEAR	GP	MIN	AVG	FG-A	PCT	3PT-A	PCT	FTA	PCT	REB	AVG	PF-FO	A TO BLK ST PTS					
2020-21	17-0	113	6.6	16-35	457	4-11	364	2-4	500	22	1.3	12-0	3	5	2	2	38	2.2
2021-22	15-2	122	8.1	7-19	368	0-0	0.000	6-11	545	19	1.3	14-0	0	3	6	2	20	1.3
Totals	32-2	235	7.3	23-54	426	4-15	267	8-15	533	41	1.3	26	3	8	8	4	58	1.8

Kent Litton																
Forward • 6-4 • 180 • Nickerson, Kan. (High)																
YEAR	GP	MIN	AVG	FG-A	PCT	3PT-A	PCT	FTA	PCT	REB	AVG	PF-FO	A TO BLK ST PTS			
1967-68	19-1	---	---	25-54	463	---	---	5-12	417	28	1.5	19-	---	---	55	2.9
1968-69	8-0	---	---	11-29	379	---	---	5-6	833	17	2.1	11-	---	---	27	3.3
1969-70	10-0	---	---	2-6	333	---	---	2-2	1000	12	1.2	5-0	---	---	6	0.6
Totals	37-1	---	---	38-89	427	---	---	12-20	600	57	1.5	35-	---	---	88	2.4

Glen Long																
Forward • 6-4 • 205 • Topeka, Kan. (High)																
YEAR	GP	MIN	AVG	FG-A	PCT	3PT-A	PCT	FTA	PCT	REB	AVG	PF-FO	A TO BLK ST PTS			
1957-58	13-0	---	---	10-30	333	---	---	10-19	526	29	2.2	---	---	---	30	2.3
1958-59	6-2	---	---	9-21	429	---	---	7-10	700	20	3.3	---	---	---	25	4.2
1959-60	14-3	---	---	12-33	364	---	---	13-21	619	43	3.1	26-3	---	---	37	2.6
Totals	33-5	---	---	31-84	369	---	---	30-40	750	92	2.8	26-3	---	---	92	2.8

Adam Lopez																		
Guard • 6-0 • 160 • Glendale, Ariz. (St. Mary's)																		
YEAR	GP	MIN	AVG	FG-A	PCT	3PT-A	PCT	FTA	PCT	REB	AVG	PF-FO	A TO BLK ST PTS					
1997-98	25-2	228	9.9	21-65	232	14-44	318	3-6	500	21	0.9	18-0	26	30	1	5	59	2.6

James Love III																			
Forward • 6-11 • 240 • Fort Lauderdale, Fla. (American Heritage)																			
YEAR	GP	MIN	AVG	FG-A	PCT	3PT-A	PCT	FTA	PCT	REB	AVG	PF-FO	A TO BLK ST PTS						
2017-18	15-0	69	4.6	4-9	444	0-0	0.000	2-5	400	6	0.4	20-0	0	1	5	1	10	0.7	
2018-19	19-0	49	2.6	3-5	600	0-0	0.000	7	0-4	13-1	0	2	0	0	2	0	0	6	0.3
2019-20	1-0	2	2.1	0-0	0.000	0-0	0.000	1	0-0	0-0	0	0	0	0	0	0	0	0	0.0
Totals	35-0	120	3.4	7-14	500	0-0	0.000	2-5	400	14	0.4	33-1	0	3	5	1	16	0.5	

Ron Lucas																		
Forward • 6-7 • 215 • Baltimore, Md. (Clifton Eastern/Vincennes JC)																		
YEAR	GP	MIN	AVG	FG-A	PCT	3PT-A	PCT	FTA	PCT	REB	AVG	PF-FO	A TO BLK ST PTS					
1992-93	30-2	526	17.5	52-107	486	0-1	0.000	36-52	692	94	3.1	54-0	23	41	4	20	140	4.7
1993-94	34-17	747	22.0	59-141	418	0-3	0.000	42-69	609	112	3.3	83-3	20	49	3	13	160	4.7
Totals	64-19	1273	19.9	111-248	448	0-4	0.000	78-121	645	206	3.2	137-3	43	90	7	33	300	4.7

Dennis Lull																
Guard • 6-1 • 180 • Smith Center, Kan. (High)																
YEAR	GP	MIN	AVG	FG-A	PCT	3PT-A	PCT	FTA	PCT	REB	AVG	PF-FO	A TO BLK ST PTS			
1970-71	11-1	---	---	4-7	571	---	---	4-8	500	3	0.3	10-0	---	---	12	1.1
1971-72	5-0	---	---	1-1	1000	---	---	4-8	500	5	1.0	0-0	---	---	6	1.2
Totals	16-1	---	---	5-8	625	---	---	8-16	500	8	0.5	10-0	---	---	18	1.1

Ken Mahoney																
Guard • 6-1 • 175 • Dorrance, Kan. (High)																
YEAR	GP	MIN	AVG	FG-A	PCT	3PT-A	PCT	FTA	PCT	REB	AVG	PF-FO	A TO BLK ST PTS			
1946-47	2	---	---	1-	---	---	---	1-1	1000	---	---	2-0	---	---	3	1.5
1947-48	4	---	---	8-	---	---	---	5-9	556	---	---	18-	---	---	21	1.3
1948-49	4	---	---	3-3	1000	---	---	0-0	0.000	---	---	---	---	---	6	1.5
Totals	22	---	---	12-	---	---	---	6-10	600	---	---	20-0	---	---	30	1.4

Jeff Malham																		
Guard/Forward • 6-6 • 205 • Broken Arrow, Okla. (High)																		
YEAR	GP	MIN	AVG	FG-A	PCT	3PT-A	PCT	FTA	PCT	REB	AVG	PF-FO	A TO BLK ST PTS					
1989-90	12-0	30	2.5	4-19	211	0-1	0.000	5-9	556	13	1.1	4-0	1	1	0	3	13	1.1

Gary Marriott																
Forward • 6-5 • 190 • South Bend, Ind. (Osage City)																
YEAR	GP	MIN	AVG	FG-A	PCT	3PT-A	PCT	FTA	PCT	REB	AVG	PF-FO	A TO BLK ST PTS			
1960-61	13-3	---	---	21-44	477	---	---	4-4	286	37	2.9	17-0	---	---	46	3.5
1961-62	15-5	---	---	96-228	421	---	---	66-93	710	158	6.3	53-	---	---	258	10.3
1962-63	24-22	---	---	126-286	441	---	---	80-110	727	139	5.8	55-1	---	---	332	13.9

Pat McKenzie Forward * 6-5 * 185 * South Bend, Ind. (St. Joseph's)

Gene McVey Center * 6-8 * 193 * Kismet, Kan. (Southwestern Heights)

Joe Meives Forward * 6-3 * 180 * St. Louis, Mo.

Chris Merriewether Guard * 6-4 * 195 * Jacksonville, Fla. (Arlington Country Day)

Bob Merten Forward * 6-3 * 190 * Pratt, Kan. (High)

Mike Mertens Guard * 6-3 * 170 * Denver, Colo.

Ron Meyer Center * 6-9 * 230 * Wichita, Kan. (Campus)

Shawn Meyer Guard * 6-3 * 210 * Lee's Summit, Mo. (Blue Springs South)

Selton Miguel Guard * 6-4 * 210 * Luanda, Angola (West Oaks Academy [Fla.]

Junior Miller Guard/Forward * 6-0 * 195 * Atchison, Kan. (High)

Marvin Mills Guard * 6-0 * Tulsa, Okla. (Will Rogers)

Ben Mitchell Forward * 6-9 * 200 * St. Louis, Mo. (Christian Brothers)

Steve Mitchell Center * 6-10 * 250 * Oklahoma City, Okla. (Northwest Classen)

Jim Molinari Guard * 6-1 * 170 * Glen Ellyn, Ill. (Glenbard West)

Galen Morrison Guard * 6-0 * 200 * Omaha, Neb. (Central/Iowa Western CC)

Bill Mosier Forward * 6-8 * 205 * Collinsville, Ill. (High)

Max Moss Guard * 6-0 * 175 * Hoxie, Kan. (High)

Judd Mourning Guard * 5-11 * 150 * Ottawa, Kan. (High)

Kevin Muff Forward * 6-7 * 220 * Salina, Kan. (Central/Cloud County CC)

Patrick Muldoon Forward * 6-7 * 210 * Basehor, Kan. (Basehor-Linwood/Eastern Illinois)

Brent Murphy Forward * 6-7 * 215 * Clinton, Iowa (St. Mary's)

Montavious Murphy Forward * 6-9 * 230 * Spring, Texas (Concordia Lutheran)

Willie Murrell Forward * 6-6 * 190 * Taft, Okla. (Morton/Eastern Oklahoma A&M)

Juevol Myles Guard * 6-1 * 200 * Ajax, Ontario (Pickering/Tallahassee [Fla. CC)

Ed Nealy Forward * 6-7 * 230 * Bonner Springs, Kan. (High)

Dave Nelson Forward * 6-5 * 185 * Manhattan, Kan. (High)

Mark Nelson Guard * 5-11 * 155 * Pittsburg, Kan. (High/Independence CC)

Gaylon Nickerson Guard * 6-3 * 190 * Wichita, Kan. (North/Butler County CC)

Belvis Noland Guard/Forward * 6-4 * 215 * Tuscaloosa, Ala. (County/Three Rivers JC)

Bobby Noland Forward * 6-6 * 225 * Fayetteville, Ark. (High)

Markus Nowell Guard * 5-8 * 160 * Harlem, N.Y. (The Patrick School [N.J.] * 205.32)

Victor Ojeleye Forward * 6-6 * 225 * Ottawa, Kan. (Ottawa/The Patterson [N.C.] School)

John Olson Center * 6-8 * 205 * Leonardville, Kan. (Riley County)

Michael Orris Guard * 6-2 * 190 * Crete, Ill. (Crete-Monee)

Nijel Pack Guard * 6-0 * 180 * Indianapolis, Ind. (Lawrence Central)

Ron Paradis Guard * 6-2 * 160 * Topeka, Kan. (Washburn Rural)

Jack Parr Center * 6-9 * 210 * Richmond, Va. (St. Christopher's)

Pervis Pasco Forward * 6-9 * 218 * Clearwater, Fla. (High/Pensacola JC)

Brian Patrick Guard * 6-5 * 195 * Fort Lauderdale, Fla. (Boyd Anderson)

Gerald Patrick GP GS MIN AVG FG-A PCT 3PT-A PCT FTA PCT REB AVG PF-FO A TO BLK ST PTS AVG

Ryan Patzwald Guard * 5-11 * 200 * Cincinnati, Ohio (Anderson/Cincinnati)

GP GS MIN AVG FG-A PCT 3PT-A PCT FTA PCT REB AVG PF-FO A TO BLK ST PTS AVG

GP GS MIN AVG FG-A PCT 3PT-A PCT FTA PCT REB AVG PF-FO A TO BLK ST PTS AVG

GP GS MIN AVG FG-A PCT 3PT-A PCT FTA PCT REB AVG PF-FO A TO BLK ST PTS AVG

GP GS MIN AVG FG-A PCT 3PT-A PCT FTA PCT REB AVG PF-FO A TO BLK ST PTS AVG

GP GS MIN AVG FG-A PCT 3PT-A PCT FTA PCT REB AVG PF-FO A TO BLK ST PTS AVG

GP GS MIN AVG FG-A PCT 3PT-A PCT FTA PCT REB AVG PF-FO A TO BLK ST PTS AVG

GP GS MIN AVG FG-A PCT 3PT-A PCT FTA PCT REB AVG PF-FO A TO BLK ST PTS AVG

GP GS MIN AVG FG-A PCT 3PT-A PCT FTA PCT REB AVG PF-FO A TO BLK ST PTS AVG

GP GS MIN AVG FG-A PCT 3PT-A PCT FTA PCT REB AVG PF-FO A TO BLK ST PTS AVG

GP GS MIN AVG FG-A PCT 3PT-A PCT FTA PCT REB AVG PF-FO A TO BLK ST PTS AVG

GP GS MIN AVG FG-A PCT 3PT-A PCT FTA PCT REB AVG PF-FO A TO BLK ST PTS AVG

GP GS MIN AVG FG-A PCT 3PT-A PCT FTA PCT REB AVG PF-FO A TO BLK ST PTS AVG

GP GS MIN AVG FG-A PCT 3PT-A PCT FTA PCT REB AVG PF-FO A TO BLK ST PTS AVG

Dick Peck																		
Forward/Guard - 6-1 * 175 * Anderson, Ind. (High)																		
YEAR	GP	MIN	AVG	FG-A	PCT	3PT-A	PCT	FTA	PCT	REB	AVG	PF-FG	A	TO	BLK	ST	PTS	AVG
1949-50	22	19-63	302	9-19	474	24	47	2.1
1950-51	26	22-66	373	23-32	719	67	2.6
1951-52	24	27-72	335	30-42	714	84	3.5
Totals	72	68-201	338	62-93	667	24	198	2.8

Fred Peete																		
Guard - 6-2 * 200 * Memphis, Tenn. (Pullman (Wash.)/NJC Oklahoma JC)																		
YEAR	GP	MIN	AVG	FG-A	PCT	3PT-A	PCT	FTA	PCT	REB	AVG	PF-FG	A	TO	BLK	ST	PTS	AVG
2004-05	29-29	1011	34.9	122-327	373	44-126	349	90-130	692	146	5.0	68.2	109	73	3	62	378	13.0

Al Peithman																		
Guard - 6-1 * 185 * Hebron, Neb. (High)																		
YEAR	GP	MIN	AVG	FG-A	PCT	3PT-A	PCT	FTA	PCT	REB	AVG	PF-FG	A	TO	BLK	ST	PTS	AVG
1960-61	27-27	103-286	360	52-67	776	101	3.7	68.0	258	9.6
1961-62	25-19	78-226	345	32-47	681	68	2.7	60	188	7.5
1962-63	25-25	80-214	374	31-48	646	81	3.2	68.2	191	7.6
Totals	77-71	261-726	360	115-162	710	250	3.2	196	637	8.3

Loren Peithman																		
Guard - 6-2 * 170 * Hebron, Neb. (High/Garden City CC)																		
YEAR	GP	MIN	AVG	FG-A	PCT	3PT-A	PCT	FTA	PCT	REB	AVG	PF-FG	A	TO	BLK	ST	PTS	AVG
1967-68	8-0	1-8	125	2-4	500	2	0.2	5.0	4	0.5
1968-69	8-0	3-10	300	0-1	000	7	0.8	7.0	6	0.7
1969-70	4-0	0-0	000	0-0	000	2	0.5	0.0	0	0.0
Totals	20-0	4-18	222	2-5	400	11	0.6	12.0	10	0.5

Devon Peterson																		
Guard - 6-3 * 190 * Brooklyn, N.Y. (Lincoln/Broward (Fla.) College)																		
YEAR	GP	MIN	AVG	FG-A	PCT	3PT-A	PCT	FTA	PCT	REB	AVG	PF-FG	A	TO	BLK	ST	PTS	AVG
2010-11	16-0	75	4.7	12-22	545	1-1	1,000	6-10	600	10	0.6	14.1	5	3	0	5	31	1.9

Joe Petrakis																		
Forward - 6-9 * 220 * Wichita, Kan. (Valley Center/Dodge City College)																		
YEAR	GP	MIN	AVG	FG-A	PCT	3PT-A	PCT	FTA	PCT	REB	AVG	PF-FG	A	TO	BLK	ST	PTS	AVG
2020-21	11-0	33	3.0	5-13	385	3-7	429	2-4	500	5	0.5	1.0	0	0	0	0	15	1.5

Nick Pino																		
Center - 7-1 * 270 * Santa Fe, N.M. (St. Michael's)																		
YEAR	GP	MIN	AVG	FG-A	PCT	3PT-A	PCT	FTA	PCT	REB	AVG	PF-FG	A	TO	BLK	ST	PTS	AVG
1965-66	25-14	116-257	451	40-77	520	176	7.0	74	272	10.9
1966-67	22-7	82-190	434	31-66	470	162	7.3	55.4	195	8.8
1967-68	27-25	134-295	452	48-84	571	223	8.2	86.6	316	11.7
Totals	74-46	332-742	447	119-227	524	561	7.6	215.0	783	10.6

Dean Plagge																		
Forward - 6-3 * 200 * Belle Plaine, Kan. (High)																		
YEAR	GP	MIN	AVG	FG-A	PCT	3PT-A	PCT	FTA	PCT	REB	AVG	PF-FG	A	TO	BLK	ST	PTS	AVG
1955-56	9-0	4-8	500	2-2	1,000	4	0.4	1.1
1956-57	9-0	5-13	333	3-8	375	14	1.6	1.3
Totals	18-0	9-23	391	5-10	500	18	1.0	2.4

Lou Poma																		
Forward - 6-4 * 195 * Pagosa Springs, Colo. (High)																		
YEAR	GP	MIN	AVG	FG-A	PCT	3PT-A	PCT	FTA	PCT	REB	AVG	PF-FG	A	TO	BLK	ST	PTS	AVG
1962-63	9-0	5-17	294	2-6	333	15	1.7	8.0	12.3
1963-64	15-0	6-23	261	10-10	1,000	15	1.0	14	22.1
1964-65	21-6	34-93	366	23-38	605	64	3.0	30	91.4
Totals	45-6	45-133	338	35-54	648	94	2.1	52	125.8

Kent Poore																			
Guard - 5-8 * 145 * Anderson, Ind. (High)																			
YEAR	GP	MIN	AVG	FG-A	PCT	3PT-A	PCT	FTA	PCT	REB	AVG	PF-FG	A	TO	BLK	ST	PTS	AVG	
1953-54	21	47-122	385	36-46	782	130	6.2
1954-55	21	51-146	349	53-76	697	155	7.4
Totals	42	98-268	366	89-122	730	285	6.8

Alex Potuzak																		
Forward - 6-11 * 200 * Clyde, Kan. (High)																		
YEAR	GP	MIN	AVG	FG-A	PCT	3PT-A	PCT	FTA	PCT	REB	AVG	PF-FG	A	TO	BLK	ST	PTS	AVG
2010-11	10-0	19	1.9	1-4	250	0-0	0,000	0-0	000	3	0.3	1.0	0	3	0	0	2	0.2

Joe Powell																			
Forward/Center - 6-7 * 180 * Emporia, Kan. (High)																			
YEAR	GP	MIN	AVG	FG-A	PCT	3PT-A	PCT	FTA	PCT	REB	AVG	PF-FG	A	TO	BLK	ST	PTS	AVG	
1953-54	16	22-52	423	23-37	595	66	4.2
1954-55	13	16-60	267	7-12	583	39	3.0
1955-56	20	32-90	356	21-35	600	52	2.6	85	4.3
Totals	49	70-202	347	50-84	595	52	190	3.9

Cedric Price																			
Center - 6-5 * 205 * Ft. Worth, Texas (L.M. Terrell)																			
YEAR	GP	MIN	AVG	FG-A	PCT	3PT-A	PCT	FTA	PCT	REB	AVG	PF-FG	A	TO	BLK	ST	PTS	AVG	
1958-59	26-10	62-169	367	92-147	626	175	6.7	216	8.3
1959-60	24-14	68-199	342	87-140	621	159	6.6	56.3	223	9.3
1960-61	27-26	151-348	434	155-232	668	271	10.0	96.5	457	16.9
Totals	77-50	281-716	392	334-519	644	605	7.9	152	896	11.6

Jesse Prisock																			
Forward - 6-5 * 200 * Emporia, Kan. (High)																			
YEAR	GP	MIN	AVG	FG-A	PCT	3PT-A	PCT	FTA	PCT	REB	AVG	PF-FG	A	TO	BLK	ST	PTS	AVG	
1953-54	24	73-169	432	68-101	673	214	8.9
1952-53	21	72-175	411	63-92	685	207	9.9
1953-54	18	90-207	435	87-108	805	267	14.8
Totals	63	235-551	426	218-301	724	688	10.9

Greg Prudhoe																			
Center - 6-11 * 235 * East Peoria, Ill. (East)																			
YEAR	GP	MIN	AVG	FG-A	PCT	3PT-A	PCT	FTA	PCT	REB	AVG	PF-FG	A	TO	BLK	ST	PTS	AVG	
1977-78	1-0	0-0	000	0-0	000	0	0.0	0.0	0	0	0	0	0	0.0	
1979-80	1-0	27-59	458	11-20	550	47	2.5	33.1	4	65	3.4
1980-81	8-0	9-19	474	2-2	1,000	20	2.0	8.0	3	20	2.0
1981-82	10-0	8-19	421	5-6	833	11	1.4	6.0	3	21	2.6
Totals	38-0	44-97	454	18-28	643	78	2.1	47.1	10	106	2.8

Jacob Pullen																		
Guard - 6-1 * 185 * Maywood, Ill. (Proviso East)																		
YEAR	GP	MIN	AVG	FG-A	PCT	3PT-A	PCT	FTA	PCT	REB	AVG	PF-FG	A	TO	BLK	ST	PTS	AVG
2007-08	33-14	771	23.4	108-269	401	40-132	303	63-92	685	45	1.4	56.1	106	69	1	40	319	9.7
2008-09	34-34	1027	30.2	153-403	380	75-224	333	91-125	728	91	2.7	74.0	109	98	2	64	477	13.9
2009-10	37-37	1168	31.6	201-480	419	110-278	396	203-247	822	96	2.6	89.1	125	93	2	57	715	19.3
2010-11	31-31	1012	32.6	191-448	426	74-194	381	170-220	773	90	2.9	55.0	115	95	4	49	626	20.2
Totals	135-116	3978	29.5	653-1600	408	299-828	361	527-684	770	322	2.4	274.2	455	355	9	210	2132	15.8

Manley Ray																			
Forward - 6-5 * 225 * Portland, Ore. (Marymount)																			
YEAR	GP	MIN	AVG	FG-A	PCT	3PT-A	PCT	FTA	PCT	REB	AVG	PF-FG	A	TO	BLK	ST	PTS	AVG	
1979-80	27-9	56-152	368	14-24	583	98	3.6	84.3	25	126	4.7

Curtis Redding																			
Forward - 6-5 * 200 * Brooklyn, N.Y. (Canarsie)																			
YEAR	GP	MIN	AVG	FG-A	PCT	3PT-A	PCT	FTA	PCT	REB	AVG	PF-FG	A	TO	BLK	ST	PTS	AVG	
1976-77	31-27	196-461	424	124-149	832	212	6.8	74.1	51	516	16.6
1977-78	28-28	202-437	462	110-143	769	202	7.2	82.1	62	514	18.4
Totals	59-55	398-898	443	234-292	801	414	7.0	156.2	113	1030	17.5

Randy Reed																			
Forward - 6-7 * 215 * St. Louis, Mo. (Vashon/Forrest Park)																			
YEAR	GP	MIN	AVG	FG-A	PCT	3PT-A	PCT	FTA	PCT	REB	AVG	PF-FG	A	TO	BLK	ST	PTS	AVG	
1980-81	33-27	154-273	564	92-141	652	155	4.7	72.1	22	400	12.

Bob Rousey

Guard * 5-11 * 145 * Anderson, Ind. (High)																		
YEAR	GP	MIN	AVG	FG-A	PCT	3PT-A	PCT	FTA	PCT	REB	AVG	PF-FO	A	TO	BLK	ST	PTS	AVG
1950-51	29	—	—	79-180	.439	—	—	32-54	.593	—	—	—	—	—	—	—	190	6.6
1951-52	22	—	—	61-191	.319	—	—	48-74	.649	—	—	—	—	—	—	—	170	7.7
1952-53	20	—	—	74-227	.325	—	—	67-87	.770	—	—	—	—	—	—	—	215	10.8
Totals	71	—	—	214-598	.358	—	—	147-215	.684	—	—	—	—	—	—	—	574	8.1

Jerry Roy

Forward * 6-3 * 220 * Wichita, Kan. (Kapaun)																		
YEAR	GP	MIN	AVG	FG-A	PCT	3PT-A	PCT	FTA	PCT	REB	AVG	PF-FO	A	TO	BLK	ST	PTS	AVG
1960-61	17-0	—	—	8-37	.216	—	—	5-12	.417	12	0.7	21-0	—	—	—	—	21	1.2

Nick Russell

Guard * 6-4 * 200 * Duncanville, Texas (Grace Preparatory Academy)																		
YEAR	GP	MIN	AVG	FG-A	PCT	3PT-A	PCT	FTA	PCT	REB	AVG	PF-FO	A	TO	BLK	ST	PTS	AVG
2009-10	21-0	143	6.8	10-35	.286	4-19	.211	7-9	.778	21	1.0	14-0	7	12	1	3	31	1.5
2010-11	25-14	305	12.2	33-89	.371	13-43	.302	27-32	.844	47	1.9	43-1	29	30	4	9	106	4.2
Totals	46-14	448	9.7	43-124	.347	17-62	.274	34-41	.829	68	1.5	57-1	36	42	5	12	137	3.0

Mawdo Sallah

Forward * 6-9 * 235 * Latri Kunda, Gambia (Fishburne Military Academy/Mount St. Mary's)																		
YEAR	GP	MIN	AVG	FG-A	PCT	3PT-A	PCT	FTA	PCT	REB	AVG	PF-FO	A	TO	BLK	ST	PTS	AVG
2017-18	21-0	161	7.7	15-28	.536	0-0	.000	7-14	.500	40	1.9	26-0	4	9	7	2	37	1.8

Eric Salter

Forward * 6-7 * 215 * Xenia, Ohio (High)																		
YEAR	GP	MIN	AVG	FG-A	PCT	3PT-A	PCT	FTA	PCT	REB	AVG	PF-FO	A	TO	BLK	ST	PTS	AVG
1979-80	11-0	—	—	5-14	.357	—	—	4-7	.571	11	1.0	4-0	2	—	—	—	14	1.3
1980-81	6-0	—	—	0-5	.000	—	—	0-0	.000	8	1.3	1-0	1	—	—	—	0	0.0
Totals	17-0	—	—	5-19	.263	—	—	4-7	.571	19	1.1	5-0	3	—	—	—	14	0.8

Patrick Sams

Guard * 6-3 * 190 * Bartow, Fla. (High)																		
YEAR	GP	MIN	AVG	FG-A	PCT	3PT-A	PCT	FTA	PCT	REB	AVG	PF-FO	A	TO	BLK	ST	PTS	AVG
1989-90	18-0	113	6.3	12-37	.324	2-6	.333	13-21	.619	13	0.7	20-0	5	7	0	6	39	2.2
1990-91	21-0	150	7.1	24-56	.429	2-10	.200	5-11	.455	24	1.1	17-0	14	11	1	7	55	2.6
Totals	39-0	263	6.7	36-93	.387	4-16	.250	18-32	.562	37	0.9	37-0	19	18	1	13	94	2.4

Jamar Samuels

Forward * 6-7 * 215 * Washington, D.C. (The Patterson [N.C.] School)																		
YEAR	GP	MIN	AVG	FG-A	PCT	3PT-A	PCT	FTA	PCT	REB	AVG	PF-FO	A	TO	BLK	ST	PTS	AVG
2008-09	34-2	698	20.5	92-179	.514	1-7	.143	97-171	.567	161	4.7	94-3	37	38	32	26	282	8.3
2009-10	36-1	834	23.2	131-243	.539	19-51	.373	116-206	.563	178	4.9	113-3	43	63	24	32	397	11.0
2010-11	33-21	808	24.5	95-230	.413	9-39	.231	81-124	.653	178	5.4	111-4	48	52	15	23	280	8.5
2011-12	30-29	796	26.5	93-208	.447	18-55	.327	96-140	.686	199	6.6	96-4	41	53	22	28	300	10.0
Totals	133-53	3136	23.6	411-860	.478	47-152	.309	390-641	.608	716	5.4	414-14	169	206	93	109	1259	9.5

Dan Sarver

Guard * 5-11 * 180 * Kirkwood, Mo. (High/Missouri)																		
YEAR	GP	MIN	AVG	FG-A	PCT	3PT-A	PCT	FTA	PCT	REB	AVG	PF-FO	A	TO	BLK	ST	PTS	AVG
1962-63	10-0	—	—	6-21	.286	—	—	7-9	.778	8	0.8	0-0	—	—	—	—	19	1.9

Todd Schmidt

Guard * 6-0 * 175 * Norfolk, Neb. (High)																		
YEAR	GP	MIN	AVG	FG-A	PCT	3PT-A	PCT	FTA	PCT	REB	AVG	PF-FO	A	TO	BLK	ST	PTS	AVG
1993-94	12-0	26	2.2	1-4	.250	0-1	.000	3-5	.600	2	0.2	9-0	5	1	0	0	5	0.4

Fritz Schneider

Guard/Forward * 6-3 * Crystal Lake, Ill. (High)																		
YEAR	GP	MIN	AVG	FG-A	PCT	3PT-A	PCT	FTA	PCT	REB	AVG	PF-FO	A	TO	BLK	ST	PTS	AVG
1954-55	21	—	—	38-108	.352	—	—	37-57	.649	—	—	—	—	—	—	—	113	5.4
1955-56	25	—	—	85-218	.390	—	—	74-91	.813	141	5.6	—	—	—	—	—	244	9.8
Totals	46	—	—	123-326	.377	—	—	111-148	.750	141	—	—	—	—	—	—	357	7.8

Mason Schoen

Guard * 6-2 * 185 * Overland Park, Kan. (Blue Valley Northwest)																		
YEAR	GP	MIN	AVG	FG-A	PCT	3PT-A	PCT	FTA	PCT	REB	AVG	PF-FO	A	TO	BLK	ST	PTS	AVG
2014-15	10-0	9	0.9	0-2	.000	0-2	.000	0-0	.000	2	0.2	0-0	0	0	0	0	0	0.0
2015-16	10-0	11	1.1	0-4	.000	0-2	.000	1-2	.500	1	0.1	0-0	1	0	0	0	1	0.1
2016-17	13-0	22	1.7	3-6	.500	3-5	.600	0-3	.000	1	0.1	3-0	2	1	0	0	9	0.7
2017-18	13-0	20	1.5	0-4	.000	0-2	.000	0-0	.000	0	0.0	0-0	1	0	0	0	0	0.0
Totals	46-0	62	1.3	3-16	.188	3-11	.273	1-5	.200	4	0.1	3-0	4	2	0	0	10	0.2

Ryan Schultz

Forward * 6-5 * 200 * Wichita, Kan. (Maize/Hutchinson CC)																		
YEAR	GP	MIN	AVG	FG-A	PCT	3PT-A	PCT	FTA	PCT	REB	AVG	PF-FO	A	TO	BLK	ST	PTS	AVG
2012-13	13-0	25	1.9	2-9	.222	0-3	.000	0-0	.000	4	0.3	3-0	2	1	0	1	4	0.3
2013-14	15-0	36	2.4	3-14	.214	2-11	.182	5-8	.625	7	0.5	7-0	3	5	0	4	13	0.9
Totals	28-0	61	2.2	5-23	.217	2-14	.143	5-8	.625	11	0.4	10-0	5	6	0	5	17	0.6

Dan Schuyler

Guard * 6-2 * 180 * Anderson, Ind. (High)																		
YEAR	GP	MIN	AVG	FG-A	PCT	3PT-A	PCT	FTA	PCT	REB	AVG	PF-FO	A	TO	BLK	ST	PTS	AVG
1950-51	23	—	—	9-33	.273	—	—	3-10	.300	—	—	—	—	—	—	—	21	0.9
1951-52	14	—	—	4-16	.250	—	—	3-3	1.000	—	—	—	—	—	—	—	11	0.8
1953-54	2	—	—	0-5	.000	—	—	1-2	.500	—	—	—	—	—	—	—	1	0.5
Totals	39	—	—	13-54	.241	—	—	7-15	.467	—	—	—	—	—	—	—	33	0.8

Brady Scott

Guard * 6-1 * 175 * Beloit, Kan. (High)																		
YEAR	GP	MIN	AVG	FG-A	PCT	3PT-A	PCT	FTA	PCT	REB	AVG	PF-FO	A	TO	BLK	ST	PTS	AVG
1994-95	4-0	7	1.8	0-0	.000	0-0	.000	0-0	.000	4	1.0	0-0	0	1	0	0	0	0.0

Lee Scott

Guard * 6-2 * 174 * St. Louis, Mo. (Mercy)																		
YEAR	GP	MIN	AVG	FG-A	PCT	3PT-A	PCT	FTA	PCT	REB	AVG	PF-FO	A	TO	BLK	ST	PTS	AVG
1983-84	1-0	8	8.0	0-2	.000	—	—	0-0	.000	2	2.0	1-0	0	1	0	2	0	0.0

Will Scott

Guard * 6-2 * 165 * Kansas City, Mo. (Southeast/State Fair CC)																		
YEAR	GP	MIN	AVG	FG-A	PCT	3PT-A	PCT	FTA	PCT	REB	AVG	PF-FO	A	TO	BLK	ST	PTS	AVG
1986-87	31-25	84	27.2	147-297	.495	72-136	.529	66-80	.825	92	3.0	82-1	41	50	3	25	432	13.9
1987-88	34-34	936	27.5	147-287	.512	70-141	.496	50-60	.833	89	2.6	11-4	30	3	38	44	12.2	12.2
Totals	65-59	1780	27.4	294-584	.503	142-277	.513	116-140	.829	181	2.8	137-3	77	97	6	63	846	13.0

Earl Seyfert

Forward * 6-7 * 215 * Humboldt, Kan. (High)																		
YEAR	GP	MIN	AVG	FG-A	PCT	3PT-A	PCT	FTA	PCT	REB	AVG	PF-FO	A	TO	BLK	ST	PTS	AVG
1965-66	23-13	—	—	90-173	.520	—	—	22-46	.478	117	5.1	66	—	—	—	—	202	8.8
1966-67	24-22	—	—	140-305	.459	—	—	50-73	.685	197	8.2	40	—	—	—	—	330	13.8
1967-68	28-27	—	—	129-300	.430	—	—	77-99	.778	213	7.6	90	—	—	—	—	335	11.9
Totals	75-62	—	—	359-778	.461	—	—	149-218	.683	527	7.0	196	—	—	—	—	867	11.6

Marlon Shadd

Guard * 6-3 * 175 * West Palm Beach, Fla. (Palm Beach Lakes)																		
YEAR	GP	MIN	AVG	FG-A	PCT	3PT-A	PCT	FTA	PCT	REB	AVG	PF-FO	A	TO	BLK	ST	PTS	AVG
1990-91	17-0	100	5.9	13-32	.406	2-4	.500	5-7	.714	15	0.9	6-0	9	8	0	11	33	1.9

Nigel Shadd

Forward * 6-9 * 245 * Mesa, Ariz. (Tri-City Christian Academy)																		
YEAR	GP	MIN	AVG	FG-A	PCT	3PT-A	PCT	FTA	PCT	REB	AVG	PF-FO	A	TO	BLK	ST	PTS	AVG
2017-18	8-0	50	6.3	3-8	.375	0-0	.000	3-4	.750	16	2.0	7-0	0	3	0	0	9	1.1
2018-19	15-0	18	1.4	1-3	.333	0-0	.000	0-2	.000	1	0.1	1-0	1	0	0	0	2	0.2
2019-20	3-0	7	2.3	0-2	.000	0-0	.000	0-0	.000	0	0.0	0-0	0	0	0	0	0	0.0
Totals	24-0	75	3.1	4-13	.307	0-0	.000	3-7	.429	29	1.2	8-0	1	3	0	0	11	0.5

Howie Shannon

Guard * 6-1 * 170 * Munday, Texas (High/North Texas)																		
YEAR	GP	MIN	AVG	FG-A	PCT	3PT-A	PCT	FTA	PCT	REB	AVG	PF-FO	A	TO	BLK	ST	PTS	AVG
1947-48	28	—	—	109	—	—	—	58-66	.879	—	—	54	—	—	—	—	276	9.9

George Shupe

Forward/Guard * 6-4 * 190 * Honolulu, Hawaii (Manhattan)																		
YEAR	GP	MIN	AVG	FG-A	PCT	3PT-A	PCT	FTA	PCT	REB	AVG	PF-FO	A	TO	BLK	ST	PTS	AVG
1966-67	7-0	—	—	4-18	.222	—	—											

Henry Specht															Guard * 6-1 * 175 * Piqua, Kan. (Iola)																								
YEAR	GP	MIN	AVG	FG-A	PCT	3PT-A	PCT	FT-A	PCT	REB	AVG	PF-FO	A	TO	BLK	ST	PTS	AVG	YEAR	GP	MIN	AVG	FG-A	PCT	3PT-A	PCT	FT-A	PCT	REB	AVG	PF-FO	A	TO	BLK	ST	PTS	AVG		
1948-49	5	---	---	0-0	0.00	---	---	2-4	500	---	---	---	---	---	---	---	---	2.4	0.4	2000-01	29-24	781	26.9	53-170	312	11-51	216	33-54	.611	106	3.7	78-6	69	73	7	51	150	5.2	
1949-50	8	---	---	1-2	500	---	---	2-4	500	---	---	---	---	---	---	---	---	4.0	0.5	Totals	13	---	---	1-2	500	---	---	4-8	500	---	---	3-0	---	---	---	---	6	0.5	
Will Spradling															Guard * 6-2 * 180 * Overland Park, Kan. (Shawnee Mission South)																								
YEAR	GP	MIN	AVG	FG-A	PCT	3PT-A	PCT	FT-A	PCT	REB	AVG	PF-FO	A	TO	BLK	ST	PTS	AVG	YEAR	GP	MIN	AVG	FG-A	PCT	3PT-A	PCT	FT-A	PCT	REB	AVG	PF-FO	A	TO	BLK	ST	PTS	AVG		
2010-11	34-6	745	21.9	62-156	397	40-108	370	52-63	825	56	1.6	66-1	63	40	1	28	216	6.4	2013-14	33-33	1029	31.2	93-257	362	47-142	331	73-89	820	70	2.1	88-3	91	54	6	26	306	9.3		
2011-12	33-33	1029	31.2	93-257	362	47-142	331	73-89	820	70	2.1	88-3	91	54	6	26	306	9.3	2012-13	34-33	993	27.4	77-195	395	46-128	359	51-59	864	87	2.6	69-0	82	34	4	29	251	7.4		
2012-13	34-33	993	27.4	77-195	395	46-128	359	51-59	864	87	2.6	69-0	82	34	4	29	251	7.4	2013-14	33-33	991	30.0	77-202	381	49-146	336	51-70	729	100	3.0	96-3	95	34	1	45	254	7.7		
Totals	134-105	3698	27.6	309-810	381	182-524	347	227-281	808	313	2.3	319-7	331	162	12	128	1027	7.7	Totals	65-20	---	---	74-205	361	---	---	48-66	727	69	1.1	70-0	---	---	---	---	---	196	3.0	
Janerio Spurlock															Forward * 6-6 * 215 * Cincinnati, Ohio (Aiken/Chipola JC)																								
YEAR	GP	MIN	AVG	FG-A	PCT	3PT-A	PCT	FT-A	PCT	REB	AVG	PF-FO	A	TO	BLK	ST	PTS	AVG	YEAR	GP	MIN	AVG	FG-A	PCT	3PT-A	PCT	FT-A	PCT	REB	AVG	PF-FO	A	TO	BLK	ST	PTS	AVG		
2007-02	7-3	134	19.1	15-41	366	8-23	348	8-15	533	28	4.0	7-0	7	9	2	3	46	6.6	2002-03	10-0	73	7.3	9-25	360	6-18	333	6-8	750	7	0.7	3-0	3	4	2	2	30	3.0		
2002-03	10-0	73	7.3	9-25	360	6-18	333	6-8	750	7	0.7	3-0	3	4	2	2	30	3.0	Totals	17-3	207	12.2	24-66	364	14-41	342	14-23	699	35	2.1	10-0	13	4	5	76	4.5			
Totals	17-3	207	12.2	24-66	364	14-41	342	14-23	699	35	2.1	10-0	13	4	5	76	4.5	Todd Stanfield																					
YEAR	GP	MIN	AVG	FG-A	PCT	3PT-A	PCT	FT-A	PCT	REB	AVG	PF-FO	A	TO	BLK	ST	PTS	AVG	YEAR	GP	MIN	AVG	FG-A	PCT	3PT-A	PCT	FT-A	PCT	REB	AVG	PF-FO	A	TO	BLK	ST	PTS	AVG		
1987-88	10-0	41	4.1	1-7	143	0-0	0.00	2-3	667	3	0.3	4-0	2	4	0	0	4	0.4	1988-89	14-0	58	4.1	2-4	500	0-0	0.00	7-10	700	5	0.4	2-0	6	6	0	6	11	0.8		
1988-89	14-0	58	4.1	2-4	500	0-0	0.00	7-10	700	5	0.4	2-0	6	6	0	6	11	0.8	Totals	24-0	99	4.1	3-11	273	0-0	0.00	9-13	692	8	0.3	6-0	8	10	0	6	15	0.6		
Totals	24-0	99	4.1	3-11	273	0-0	0.00	9-13	692	8	0.3	6-0	8	10	0	6	15	0.6	Gene Stauffer																				
YEAR	GP	MIN	AVG	FG-A	PCT	3PT-A	PCT	FT-A	PCT	REB	AVG	PF-FO	A	TO	BLK	ST	PTS	AVG	YEAR	GP	MIN	AVG	FG-A	PCT	3PT-A	PCT	FT-A	PCT	REB	AVG	PF-FO	A	TO	BLK	ST	PTS	AVG		
1951-52	15	---	---	11-39	282	---	---	5-7	714	---	---	---	---	---	---	---	27	1.8	1952-53	21	---	---	78-197	395	---	---	55-76	724	---	---	---	---	---	---	---	211	10.5		
1952-53	21	---	---	78-197	395	---	---	55-76	724	---	---	---	---	---	---	---	---	211	10.5	1953-54	21	---	---	87-247	352	---	---	81-120	675	---	---	---	---	---	---	---	255	12.1	
1953-54	21	---	---	87-247	352	---	---	81-120	675	---	---	---	---	---	---	---	---	255	12.1	Totals	57	---	---	176-483	364	---	---	141-203	695	---	---	---	---	---	---	---	493	8.6	
Totals	57	---	---	176-483	364	---	---	141-203	695	---	---	---	---	---	---	---	---	493	8.6	Clent Stewart																			
YEAR	GP	MIN	AVG	FG-A	PCT	3PT-A	PCT	FT-A	PCT	REB	AVG	PF-FO	A	TO	BLK	ST	PTS	AVG	YEAR	GP	MIN	AVG	FG-A	PCT	3PT-A	PCT	FT-A	PCT	REB	AVG	PF-FO	A	TO	BLK	ST	PTS	AVG		
2004-05	29-29	922	31.8	46-140	329	23-72	319	29-48	604	63	2.2	51-1	116	70	2	16	144	5.0	2005-06	27-20	610	22.6	41-95	432	18-37	486	24-39	615	57	2.1	44-0	85	57	2	16	124	4.6		
2005-06	27-20	610	22.6	41-95	432	18-37	486	24-39	615	57	2.1	44-0	85	57	2	16	124	4.6	2006-07	35-24	889	25.4	77-196	399	39-107	363	33-49	673	79	2.3	54-0	100	73	0	20	226	6.5		
2006-07	35-24	889	25.4	77-196	399	39-107	363	33-49	673	79	2.3	54-0	100	73	0	20	226	6.5	2007-08	30-22	874	29.1	65-192	339	31-100	310	41-57	719	91	3.0	52-1	94	68	7	29	202	6.7		
2007-08	30-22	874	29.1	65-192	339	31-100	310	41-57	719	91	3.0	52-1	94	68	7	29	202	6.7	Totals	121-95	3295	27.2	229-623	368	111-316	351	127-193	658	290	2.4	201-2	395	268	7	81	696	5.8		
Totals	121-95	3295	27.2	229-623	368	111-316	351	127-193	658	290	2.4	201-2	395	268	7	81	696	5.8	Levi Stockard III																				
YEAR	GP	MIN	AVG	FG-A	PCT	3PT-A	PCT	FT-A	PCT	REB	AVG	PF-FO	A	TO	BLK	ST	PTS	AVG	YEAR	GP	MIN	AVG	FG-A	PCT	3PT-A	PCT	FT-A	PCT	REB	AVG	PF-FO	A	TO	BLK	ST	PTS	AVG		
2017-18	36-0	311	8.6	26-50	520	0-0	0.00	14-22	636	60	1.7	70-2	4	17	2	5	66	1.8	2018-19	32-0	250	7.8	25-45	556	0-0	0.00	7-17	412	48	1.5	39-0	4	18	3	6	57	1.8		
2018-19	32-0	250	7.8	25-45	556	0-0	0.00	7-17	412	48	1.5	39-0	4	18	3	6	57	1.8	2019-20	32-3	523	16.3	47-94	510	0-0	0.00	24-35	686	83	2.6	73-0	10	38	7	20	118	3.7		
2019-20	32-3	523	16.3	47-94	510	0-0	0.00	24-35	686	83	2.6	73-0	10	38	7	20	118	3.7	Totals	100-3	1084	10.8	98-189	509	0-0	0.00	45-74	608	191	1.9	182-2	18	73	12	31	241	2.4		
Totals	100-3	1084	10.8	98-189	509	0-0	0.00	45-74	608	191	1.9	182-2	18	73	12	31	241	2.4	Kamau Stokes																				
YEAR	GP	MIN	AVG	FG-A	PCT	3PT-A	PCT	FT-A	PCT	REB	AVG	PF-FO	A	TO	BLK	ST	PTS	AVG	YEAR	GP	MIN	AVG	FG-A	PCT	3PT-A	PCT	FT-A	PCT	REB	AVG	PF-FO	A	TO	BLK	ST	PTS	AVG		
2015-16	21-20	564	26.9	62-170	365	35-103	340	39-54	722	58	2.8	49-0	57	44	0	20	198	9.4	2016-17	35-35	1165	33.3	120-337	356	64-176	364	107-140	764	90	2.6	77-2	145	100	0	38	411	11.7		
2016-17	35-35	1165	33.3	120-337	356	64-176	364	107-140	764	90	2.6	77-2	145	100	0	38	411	11.7	2017-18	30-20	809	27.0	85-231	368	41-130	315	59-77	766	76	2.5	39-0	103	56	1	35	270	9.0		
2017-18	30-20	809	27.0	85-231	368	41-130	315	59-77	766	76	2.5	39-0	103	56	1	35	270	9.0	2018-19	33-32	1065	32.3	118-311	379	67-186	360	60-81	741	94	2.8	56-0	110	58	5	42	363	11.0		
2018-19	33-32	1065	32.3	118-311	379	67-186	360	60-81	741	94	2.8	56-0	110	58	5	42	363	11.0	Totals	119-107	3603	30.3	385-1049	367	207-595	348	265-352	753	318	2.7	221-2	415	258	6	135	1262	10.4		
Totals	119-107	3603	30.3	385-1049	367	207-595	348	265-352	753	318	2.7	221-2	415	258	6	135	1262	10.4	Dick Stone																				
YEAR	GP	MIN	AVG	FG-A	PCT	3PT-A	PCT	FT-A	PCT	REB	AVG	PF-FO	A	TO	BLK	ST	PTS	AVG	YEAR	GP	MIN	AVG	FG-A	PCT	3PT-A	PCT	FT-A	PCT	REB	AVG	PF-FO	A	TO	BLK	ST	PTS	AVG		
1953-54	21	---	---	51-131	390	---	---	18-25	720	---	---	---	---	---	---	---	120	5.7	1954-55	21	---	---	85-204	416	---	---	31-36	861	---	---	---	---	---	---	---	---	201	9.6	
1954-55	21	---	---	85-204	416	---	---	31-36	861	---	---	---	---	---	---	---	---	201	9.6	1955-56	25	---	---	79-225	351	---	---	43-54	796	108	4.3	---	---	---	---	---	---	201	8.0
1955-56	25	---	---	79-225	351	---	---	43-54	796	108	4.3	---	---	---	---	---	---	201	8.0	Totals	67	---	---	215-560	384	---	---	92-115	800	108	---	---	---	---	---	---	---	522	7.8
Totals	67	---	---	215-560	384	---	---	92-115	800	108	---	---	---	---	---	---	---	522	7.8	Jack Stone																			
YEAR	GP	MIN	AVG	FG-A	PCT	3PT-A	PCT	FT-A	PCT	REB	AVG	PF-FO	A	TO	BLK	ST	PTS	AVG	YEAR	GP	MIN	AVG	FG-A	PCT	3PT-A	PCT	FT-A	PCT	REB	AVG	PF-FO	A	TO	BLK	ST	PTS	AVG		

Ben Warta																		
Guard • 6-3 • 190 • Chapman, Kan. (High)																		
YEAR	GP-GS	MIN	AVG	FG-A	PCT	3PT-A	PCT	FT-A	PCT	REB	AVG	PF-FO	A	TO	BLK	ST	PTS	AVG
1993-94	8-0	13	1.6	3-10	30.0	2-6	33.3	0-0	0.0	2	0.3	0-0	1	0	0	1	8	1.0
Lafayette Watkins																		
Forward • 6-6 • 190 • Chicago, Ill. (Julian Percy)																		
YEAR	GP-GS	MIN	AVG	FG-A	PCT	3PT-A	PCT	FT-A	PCT	REB	AVG	PF-FO	A	TO	BLK	ST	PTS	AVG
1981-82	25-0	---	---	41-97	42.3	---	---	16-28	57.1	51	2.0	48-1	25	---	---	---	88	3.9
1982-83	23-9	---	---	43-103	41.8	---	---	19-33	57.6	65	2.8	41-0	29	6	5	8	105	4.6
1983-84	27-11	46.8	17.3	49-110	44.6	---	---	44-61	72.1	87	3.2	41-0	26	29	11	142	5.3	
Totals	75-20	46.8	---	133-310	42.9	---	---	79-122	64.8	203	2.7	130-1	80	55	11	19	345	4.6
Eric Watson																		
Guard • 6-2 • 180 • Brooklyn, Ill. (Lovejoy/Allen County CC)																		
YEAR	GP-GS	MIN	AVG	FG-A	PCT	3PT-A	PCT	FT-A	PCT	REB	AVG	PF-FO	A	TO	BLK	ST	PTS	AVG
1983-84	24-17	603	25.1	61-134	45.5	---	---	20-37	54.1	58	2.4	46-1	56	41	8	26	142	5.9
1984-85	20-12	43.6	21.8	44-95	46.3	---	---	26-39	66.7	46	2.3	28-0	56	41	5	23	114	5.7
Totals	44-29	1,039	23.6	105-229	45.9	---	---	46-76	60.5	104	2.4	74-1	112	82	13	49	256	5.8
James Watson																		
Forward • 6-8 • 230 • Atoka, Okla. (Stringtown/Washington State/Cowley CC)																		
YEAR	GP-GS	MIN	AVG	FG-A	PCT	3PT-A	PCT	FT-A	PCT	REB	AVG	PF-FO	A	TO	BLK	ST	PTS	AVG
2011-12	1-0	3	3.0	0-2	0.00	0-0	0.00	0-0	0.00	0	0.0	0-0	0	0	0	0	0	0.0
David Weatherby																		
Forward • Neodesha, Kan. (High)																		
YEAR	GP	MIN	AVG	FG-A	PCT	3PT-A	PCT	FT-A	PCT	REB	AVG	PF-FO	A	TO	BLK	ST	PTS	AVG
1946-47	23	---	---	41----	---	---	---	40-65	61.5	---	---	45----	---	---	---	---	122	5.3
1947-48	21	---	---	10----	---	---	---	14-18	77.8	---	---	17----	---	---	---	---	34	1.6
Totals	44	---	---	51----	---	---	---	54-83	65.1	---	---	62----	---	---	---	---	156	3.6
Jeff Webb																		
Guard • 6-4 • 170 • West Allis, Wis. (High)																		
YEAR	GP-GS	MIN	AVG	FG-A	PCT	3PT-A	PCT	FT-A	PCT	REB	AVG	PF-FO	A	TO	BLK	ST	PTS	AVG
1967-68	22-9	---	---	37-108	34.3	---	---	32-51	62.8	62	2.8	28----	---	---	---	---	106	4.8
1968-69	23-17	---	---	73-168	43.5	---	---	34-46	73.7	31	3.1	34----	---	---	---	---	180	7.8
1969-70	28-25	---	---	128-287	44.6	---	---	55-69	79.7	116	4.1	55-0	---	---	---	---	311	11.1
Totals	73-51	---	---	238-563	42.3	---	---	121-166	72.9	250	3.4	117----	---	---	---	---	597	8.2
Larry Weigel																		
Guard/Forward • 6-3 • 195 • Hays, Kan. (St. Joseph's Military Academy)																		
YEAR	GP-GS	MIN	AVG	FG-A	PCT	3PT-A	PCT	FT-A	PCT	REB	AVG	PF-FO	A	TO	BLK	ST	PTS	AVG
1964-65	25-4	---	---	38-107	35.5	---	---	32-47	68.1	53	2.3	30----	---	---	---	---	108	4.7
1965-66	24-14	---	---	66-166	39.8	---	---	50-66	75.8	83	3.3	56----	---	---	---	---	182	7.3
1966-67	23-8	---	---	51-114	44.7	---	---	32-46	69.6	48	2.1	34----	---	---	---	---	134	6.0
Totals	70-26	---	---	155-387	40.1	---	---	114-159	71.7	184	2.6	120----	---	---	---	---	424	6.1
Nick Weigel																		
Guard • 6-0 • 175 • Manhattan, Kan. (High)																		
YEAR	GP-GS	MIN	AVG	FG-A	PCT	3PT-A	PCT	FT-A	PCT	REB	AVG	PF-FO	A	TO	BLK	ST	PTS	AVG
1988-89	3-0	5	1.7	1-2	50.0	0-0	0.00	1-2	50.0	0	0.0	0-0	1	1	0	1	0	0.0
1989-90	7-0	13	1.9	3-4	75.0	1-1	1.000	1-1	1.000	0	0.4	0-0	2	2	0	0	7	1.0
Totals	10-0	18	2.0	4-6	66.7	1-1	1.000	1-3	33.3	3	0.3	0-0	3	3	0	1	7	0.8
Justin Werner																		
Guard • 6-3 • 190 • Topeka, Kan. (Washburn Rural)																		
YEAR	GP-GS	MIN	AVG	FG-A	PCT	3PT-A	PCT	FT-A	PCT	REB	AVG	PF-FO	A	TO	BLK	ST	PTS	AVG
2008-09	16-0	86	5.4	5-25	20.0	4-21	19.0	3-6	50.0	8	0.5	7-0	6	4	1	3	17	1.1
Lindbergh White																		
Guard • 6-0 • 180 • Omaha, Neb. (Central)																		
YEAR	GP-GS	MIN	AVG	FG-A	PCT	3PT-A	PCT	FT-A	PCT	REB	AVG	PF-FO	A	TO	BLK	ST	PTS	AVG
1970-71	22-6	---	---	38-114	33.3	---	---	27-46	58.7	54	2.5	40-0	---	---	---	---	103	4.7
1971-72	13-0	---	---	5-19	26.3	---	---	1-2	50.0	5	0.3	4-0	---	---	---	---	11	0.8
1972-73	1-0	---	---	0-2	0.00	---	---	0-0	0.00	0	0.0	0-0	---	---	---	---	0	0.0
Totals	36-6	---	---	43-133	32.3	---	---	28-48	58.3	59	1.6	44-0	---	---	---	---	114	3.2
Alex Williams																		
Center/Forward • 6-8 • 215 • St. Louis, Mo. (O'Fallon Tech)																		
YEAR	GP-GS	MIN	AVG	FG-A	PCT	3PT-A	PCT	FT-A	PCT	REB	AVG	PF-FO	A	TO	BLK	ST	PTS	AVG
1983-84	28-7	395	14.1	45-71	63.4	---	---	35-57	61.4	65	2.3	54-11	35	14	4	125	4.5	
1984-85	22-4	255	11.6	32-61	52.5	---	---	24-41	58.5	46	2.1	38-1	13	27	11	5	88	4.0
Totals	50-11	650	13.0	77-132	58.3	---	---	59-98	60.2	111	2.2	92-2	24	62	25	9	213	4.3
Chuck Williams																		
Guard • 6-3 • 180 • Columbus, Ohio (East)																		
YEAR	GP-GS	MIN	AVG	FG-A	PCT	3PT-A	PCT	FT-A	PCT	REB	AVG	PF-FO	A	TO	BLK	ST	PTS	AVG
1972-73	1-0	---	---	0-1	0.00	---	---	0-0	0.00	0	0.0	0-0	---	---	---	---	0	0.0
1973-74	26-1	---	---	61-153	39.9	---	---	17-21	81.0	42	1.6	30-0	---	---	---	---	139	5.3
1974-75	29-29	---	---	290-594	48.8	---	---	60-73	82.2	111	3.8	65-0	---	---	---	---	640	22.1
1975-76	28-28	---	---	270-572	47.2	---	---	45-61	73.8	71	2.5	52-1	---	---	---	---	585	20.9
Totals	84-58	---	---	621-1320	47.0	---	---	122-155	78.7	224	2.7	147-1	---	---	---	---	1364	16.2
Gary Williams																		
Forward • 6-8 • 195 • Peoria, Ill. (Richwoods Community)																		
YEAR	GP-GS	MIN	AVG	FG-A	PCT	3PT-A	PCT	FT-A	PCT	REB	AVG	PF-FO	A	TO	BLK	ST	PTS	AVG
1963-64	22-0	---	---	35-82	42.7	---	---	16-47	34.0	82	3.7	34----	---	---	---	---	86	3.9
1964-65	12-11	---	---	44-98	44.9	---	---	20-52	38.5	88	7.3	29----	---	---	---	---	108	9.0
Totals	34-11	---	---	79-180	43.9	---	---	36-99	36.4	170	5.0	63----	---	---	---	---	194	5.7
Gene Williams																		
Forward • 6-7 • 225 • San Francisco, Calif. (San Francisco City CC)																		
YEAR	GP-GS	MIN	AVG	FG-A	PCT	3PT-A	PCT	FT-A	PCT	REB	AVG	PF-FO	A	TO	BLK	ST	PTS	AVG
1967-68	28-22	---	---	87-179	48.6	---	---	43-77	55.8	283	10.1	84----	---	---	---	---	217	7.7
1968-69	26-24	---	---	120-230	52.2	---	---	88-126	69.8	298	11.4	85----	---	---	---	---	328	12.6
Totals	54-46	---	---	207-409	50.6	---	---	131-203	64.5	581	10.8	169----	---	---	---	---	545	10.1
Johnnie Williams																		
Center • 6-9 • 240 • Chicago, Ill. (Carver/Cloud County CC)																		
YEAR	GP-GS	MIN	AVG	FG-A	PCT	3PT-A	PCT	FT-A	PCT	REB	AVG	PF-FO	A	TO	BLK	ST	PTS	AVG
1995-96	18-0	112	6.2	11-28	39.3	0-0	0.00	9-26	34.6	24	1.3	18-0	1	18	3	2	31	1.7
Justin Williams																		
Forward • 6-10 • 245 • Hamburg, Ark. (Marshall (Wis.)/Kankakee (Ill.) CC)																		
YEAR	GP-GS	MIN	AVG	FG-A	PCT	3PT-A	PCT	FT-A	PCT	REB	AVG	PF-FO	A	TO	BLK	ST	PTS	AVG
2003-04	27-4	388	14.4	36-76	47.4	0-0	0.00	35-58	60.3	87	3.2	64-1	8	26	7	1	107	4.0
2004-05	29-5	494	17.0	52-118	44.1	0-0	0.00	17-35	48.6	112	3.9	63-0	21	25	5	121	4.2	
Totals	56-9	882	15.8	88-194	45.4	0-0	0.00	52-93	55.9	199	3.6	127-1	29	51	12	6	228	4.1
Kenny Williams																		
Guard • 6-3 • 200 • Chicago, Ill. (St. Joseph's)																		
YEAR	GP-GS	MIN	AVG	FG-A	PCT	3PT-A	PCT	FT-A	PCT	REB	AVG	PF-FO	A	TO	BLK	ST	PTS	AVG
1981-82	15-0	---	---	7-21	33.3	---	---	7-12	58.3	6	0.4	8-0	7	---	---	---	21	1.4
1982-83	12-1	---	---	3-14	21.4	---	---	1-3	33.3	5	0.4	5-0	6	8	1	2	7	0.6
Totals	27-1	---	---	10-35	28.6	---	---	8-15	53.3	11	0.4	13-0	13	8	1	2	28	1.0
Larry Williams																		
Forward • 6-9 • 215 • Hobbs, N.M. (High)																		
YEAR	GP-GS	MIN	AVG	FG-A	PCT	3PT-A	PCT	FT-A	PCT	REB	AVG	PF-FO	A	TO	BLK	ST	PTS	AVG
1971-72	27-27	---	---	64-164	39.0	---	---	26-45	57.8	91	3.3	35-1	---	---	---	---	154	5.7
1972-73	25-22	---	---	92-241	40.3	---	---	40-50	80.0									

Wildcat Nickname

Through its first 19 seasons, K-State had used "Aggies" as its nickname. But prior to the 1915 football season, coach **John "Chief" Bender** gave his squad the nickname "Wildcats." The moniker lasted the one season Bender coached at K-State. Under coach **Z.G. Clevenger** in 1917, the school team became known as the "Farmers." In 1920 new coach, **Charles Bachman**, took over the program, renaming the team "Wildcats." This time, the nickname stuck.

Willie Wildcat


Willie, a student bedecked in a oversized Wildcat head, is Kansas State's No. 1 fan. Willie Wildcats are selected yearly by a panel appointed by the cheer coach. The mascot is a central part of athletic contests, but also attends functions around the state as an ambassador. Traditionally, the identity of the student is kept secret.

K-State Colors

The school color Royal Purple was adopted in the fall of 1896 by a committee of "**Miss Minnie L. Copeland, Jr.** and **Miss Winnifred Houghton** and **Miss Ina E. Holyrod**, of the senior class, and perhaps one or more others." Although K-State's only official color is purple, white has been used as a complimentary color for many years. Silver and black are also common second and third colors. Former basketball coach **Bob Huggins** introduced a black uniform in 2006 and it continues to be used by both basketball teams, along with volleyball and baseball. The basketball team also utilized a silver uniform. Former basketball coach **Lowell "Cotton" Fitzsimmons** incorporated gold during his two-year stint (1968-70), but gold or yellow has not been used since that time.

Lavender Two-Tone Uniform

Head coach **Jack Hartman** returned from a recruiting trip in Illinois and called **Jim Knight** of Knight's Sporting Goods in Salina, Kansas to meet with him on a new jersey idea. The two had been friends for years and Knight's Sporting Goods had been the primary vendor for all K-State products. Hartman had seen a lavender jersey and wanted to see if Knight could find a manufacturer. After some research, Knight and his son, **Chris**, found a company (Sand Knit) in Berlin, Wisconsin that said they could create the unique look. Hartman and Knight flew to the company's headquarters in Berlin and approved the new color scheme. Knight measured all the players and sent the order in for the two-tone purple uniforms. This was a new concept in uniforms to utilize the two shades of the same base color. One of the assistant coaches got pulled into the process and he told Knight, "I think Jack (Hartman) has lost his mind!" Even at the first fitting for the uniforms, famed big man **Ed Nealy** remarked "We are going to get called names that you have NEVER heard before!" The nation got to see the unique uniform first hand when *Sports Illustrated* used the picture of **Rolando Blackman** draining the jumper to upset Oregon State in the NCAA Tournament in Los Angeles in 1981.



Powercat Logo

One of the most recognizable athletic logos in the nation is the Powercat. The logo was introduced by legendary football coach **Bill Snyder** shortly after his arrival in Manhattan in 1989 as the attitude of the entire athletics department and university was changing. K-State art professor **Tom Bookwalter**, in cooperation with Snyder, created the powerful logo that is a prominent feature on the football helmet, clothing, flags, bottled water, vanity plates for cars and just about anywhere in Manhattan.



Slogans

Several chants and slogans are used in association with the team. "Purple Pride" and "Eat 'Em Up, Eat 'Em Up K-S-U" and "Every Man A Wildcat" or "EMAW" are just a few. The term "Every Man A Wildcat" was popular in the '50s, '60s and early '70s, specifically with men's basketball, and once adorned the front of the Ahearn Field House press box. It has since been adopted by a number of sports. Kansas State, itself, is referred to in many different shortened versions. The most popular is "K-State", which is used by alums, friends and journalists from coast to coast.

Songs

The Alma Mater was selected as a result of a 1903 campus contest. **H.W. Jones** ('88) was responsible for K-State's prized result. Jones' original work was four stanzas including the chorus. His version has been slightly altered over the years to include just two stanzas and the changing of the words from Kansas State Agricultural College to Kansas State University.

alma mater

"I know a spot that I love full well,
'Tis not in forest nor yet in dell,
ever it holds me with magic spell,
I think of thee Alma Mater.
"KSU, we'll carry the banner high,
KSU long, long may thy colors fly.
Loyal to thee thy children shall swell the cry.
"Hail, Hail, Hail Alma Mater."

wildcat victory

"Fight you K-State Wildcats. For Alma Mater fight-fight-fight.
"Glory into combat for the purple and white. Faithful to our colors,
we shall ever be, fighting ever fighting for a Wildcat Victory!"



wabash cannonball

With a history like no other, the Wabash Cannonball may be known as a second fight song to the K-State contingent. Composed in 1933 as a folk ballad saluting the nation's rail-riding hobos, Wabash Cannonball was first performed for an athletic event at K-State on December 19, 1968. Wabash was the only selection in the band's repertoire that evening for a home basketball game at Ahearn Fieldhouse. Just three nights prior, arsonists had set fire to Nichols Hall, at the time the home of the Music Department, destroying all of the department's assets, including sheet music. The band director at the time, **Phil Hewitt**, just happened to have taken one copy of the Wabash home from the library that night to work on the arrangement; thus making it the only selection to survive the fire. Since then the Wabash Cannonball has come to represent the survival of the underdog in the hearts and minds of all true K-State fans, and has earned a secure place in the university's history. It was the judged the No. 1 football pregame tradition in the Big 12 in 2016 by *ESPN.com*.

"Voice of the Wildcats"

To go along with the outstanding basketball tradition at K-State is a long line of memorable "Voices of the Wildcats." Wildcat fans around the region have enjoyed broadcasts by Hall-of-Famers **Bob Hilgendorf**, **Dev Nelson**, **Gary Bender**, **Fred White**, **Steve Physioc**, **Ron Paradis**, **Mitch Holthus**, **Greg Sharpe** and currently in his 21st season, **Wyatt Thompson**.



A pioneer in broadcasting in Kansas, **Bob Hilgendorf** was the Wildcats' play-by-play announcer for both football and basketball for seven years (1947-54). In 1951, he organized the K-State Sports Network, one of the country's first college-operated sports networks. He also broadcasted seven Final Fours.

Dev Nelson was the K-State Sports Information Director from 1966-72 and handled the Wildcats' play-by-play duties for football and basketball as "Voice of the Wildcats" for 25 years (1954-79). He earned Kansas Sportscaster of the Year honors five times and appeared on that award's final ballot of three for 18 consecutive years. In addition to his work on the Wildcat Network, he also was the first man on the Big Eight TV Network and originated the state high school basketball tournament all-site coverage. His first K-State athletics broadcast was a 65-51 win over Kansas in 1951 at Ahearn Field House on the 550-station Liberty Network. The Press Level of the West Stadium Center is named in honor of the 1949 K-State graduate.

Gary Bender worked for WIBW calling the action at Wildcat games sandwiched between Dev Nelson and Fred White during the 1966 and 1967 seasons. He went on to work for many years at CBS Sports, ABC Sports, ESPN, TNT and Fox Sports, including calling the 1981 NBA Finals and 1982 and 1983 NCAA Championship games. He officially retired on April 13, 2011 from Fox Sports Arizona after 18 years as the television play-by-play voice of the Phoenix Suns. Bender was inducted into the Kansas Sports Hall of Fame in 2008.

Fred White called the action for football and basketball games from 1967-79 for WIBW. He was the radio voice of the Kansas City Royals for 25 years. The award-winning announcer was heard year-round after working college basketball and football games for CBS Sports, NBC Sports, ABC Sports, TBS, Raycom, Jefferson Pilot, Creative Sports and ESPN. White, who earned numerous Kansas Sportscaster of the year awards, retired as the Royals' Director of Broadcast Services in 2008. He passed away on May 15, 2013 of complications from melanoma.

Steve Physioc served as "Voice of the Wildcats" from 1979-83. After leaving WIBW in 1983, he has served as play-by-play announcer for the Cincinnati Reds and Bengals (1983-87), San Francisco Giants (1987-88), San Diego Padres (1989-90), Golden State Warriors (1989-91), Vancouver Grizzlies (1995-96), Los Angeles Angels of Anaheim (1996-2009) before handling television play-by-play duties for the Kansas City Royals (2013-21) until his retirement. Physioc was a member of the ESPN staff from 1988-95 where he announced Major League Baseball, college basketball and baseball as well as Big Ten football before joining FOX Sports Net and KCAL in Los Angeles. A 1977 graduate of K-State, he also broadcasted college basketball games on FOX Sports and Big Ten Network.

Ron Paradis was a three-year letterman at K-State from 1964-66 before embarking on a broadcasting career. During his tenure at WIBW-TV, Paradis served as "Voice of the Wildcats" in 1984.

Mitch Holthus was "Voice of the Wildcats" from 1984-96 while earning Kansas Sportscaster of the Year honors in 1987, 1989, 1991, 1992, 1993 and 1994 by the National Association of Sportswriters and Sportscasters. He is the youngest broadcaster to receive every major sports casting award in the state of Kansas, winning the Kansas Broadcasters Association best play-by-play sports cast nine times. The 1996 winner of the Hod Humiston Award of Excellence in Kansas Sports casting and the 2007 winner of the John Sanders Spirit of the Valley by the Missouri Valley Conference, he was inducted in the K-State Athletics Hall of Fame in January 2016. He is in his 30th season as play-by-play analyst for the 2020 and 2022 Super Bowl champion Kansas City Chiefs. He also broadcasted Missouri Valley Conference games on ESPN and FOX Sports.

Greg Sharpe was K-State's man behind the mike from 1997 to 2001 and moved into the play-by-play role after serving as the Wildcats' color analyst from 1989 to 1996. Sharpe, who called the 2001 NCAA Tournament for the Westwood One radio network, was named the Kansas Sportscaster of the Year in 1997. He is currently in his 16th year as the play-by-play voice of the Nebraska Cornhuskers.



K-State's basketball tradition was born in **Nichols Gymnasium** located now on the grounds of Nichols Hall on the university campus. The gym achieved its fame, however, more for spawning the movement to build Ahearn Field House and for an arsonist's fire which gutted the structure on Dec. 13, 1968.

Nichols was named after **Ernest Nichols**, the university's fifth president from 1899-1909. Work on the facility began in February 1910, and was completed in June of that same year at a cost of \$84,190 (the money was appropriated from state funds).



The Wildcats defeated Bethany in the opener by a 40-20 count, then lost to Missouri, 58-55, in the final game on March 3, 1950.

Over the years, Kansas State won 227 games in the building (with a .627 winning percentage), including four seasons - 1916-17 (10-0); 1918-19 (10-0), 1919-20 (10-2) and 1947-48 (10-1) - of 10 victories. The last four teams compiled an impressive 36-5 (.878) record at Nichols Gym, including a 10-1 mark in 1947-48.

Fans at Nichols Gym saw some of the early milestones of the Kansas State program, including its first three All-Americans **F. I. Reynolds** (1917), **Frank Groves** (1937) and **Rick Harman** (1950) as well as early head coaches **Mike Ahearn**, **Zora G. Cleverger** (who would later be inducted into the College Football Hall of Fame) and **Jack Gardner** (who later would be inducted into the Naismith Basketball Hall of Fame).

The school's first two conference championship teams - the Missouri Valley Conference champions in 1917 (15-2) and 1919 (17-2) - both called Nichols Gym home with each of the squads going 10-0 in the building. The school's first Final Four team - 1947-48 - also competed in the arena and posted a 10-1 mark, while its last team won the Big Seven Conference crown in 1949-50.

The seating capacity of Nichols was just 2,800 and by the time it closed, the crowds were easily overflowing. The student body was divided into two groups, and the groups alternated in attendance at every other game. People actually sat on the rafters and practice goals to see the games. That overcrowding problem eventually led to the construction of Ahearn Field House.

Prior to the advent of Nichols Gymnasium, Kansas State basketball was played in several locales. Among the homecourts were Commercial Hall, the K-State YMCA at 1100 Fremont in Manhattan and various other buildings around the town, including a closed-down skating rink.

The first game ever played on campus, a bout between the student team and the faculty, was staged in the Ag Barn at the north end of campus in January 1906. Twenty-five spectators attended, and the goals were provided by the blacksmith shop.

Year-by-Year Record

All-Time Record: 227-135 (.627)

Season	W-L	Pct.
1910-11	4-1	.800
1911-12	7-3	.700
1912-13	8-2	.800
1913-14	7-3	.700
1914-15	4-9	.308
1915-16	9-3	.750
1916-17	10-0	1.000
1917-18	7-4	.636
1918-19	10-0	1.000
1919-20	10-2	.833
1920-21	8-1	.889
1921-22	2-7	.222
1922-23	0-8	.000
1923-24	5-3	.625
1924-25	4-5	.444
1925-26	5-1	.833
1926-27	5-2	.714
1927-28	4-5	.444
1928-29	4-3	.571
1929-30	3-4	.429
1930-31	3-4	.429
1931-32	5-2	.714
1932-33	7-2	.778
1933-34	3-6	.333
1934-35	4-5	.444
1935-36	3-3	.500
1936-37	4-3	.571
1937-38	7-3	.700
1938-39	5-6	.455
1939-40	4-3	.571
1940-41	5-3	.625
1941-42	6-3	.667
1942-43	6-6	.500
1943-44	4-7	.364
1944-45	6-4	.600
1945-46	3-5	.375
1946-47	9-2	.818
1947-48	10-1	.909
1948-49	8-1	.889
1949-50	9-1	.900
Overall	227-135	.627



MIKE AHEARN FIELD HOUSE

Ahearn Field House meant different things to different people. To K-Staters, it meant great atmosphere, roaring crowds and Wildcat victories. To opponents, it meant intimidation, deafening noise and likely defeat.

Then legendary Indiana head coach **Bob Knight** paid the facility one of its biggest compliments by saluting the fans. The Hoosier mentor said, "This has to be the greatest basketball crowd in America."

Over four and half million fans witnessed Ahearn's long and fruitful tenure and saw the Wildcats amass an incredible record of 378-86 (.815) in 38 seasons. Included in those totals are six undefeated seasons - 1951-52 (11-0); 1958-59 (11-0); 1961-62 (10-0); 1969-70 (11-0); 1972-73 (12-0); 1974-75 (12-0) - and an arena-best 16 wins in 1981-82 under head coach **Jack Hartman**.



K-State averaged almost 10,000 fans for its 464 games in Ahearn Field House and drew an arena record 12,166 fans during the 1968-69 season. In fact, the Wildcats drew 11,000 or more fans 16 times in the history of Ahearn Field House, including nine straight seasons from 1961-62 to 1969-70. The 378 wins are also the second-most at a home venue.

Ahearn's beginning officially started April 16, 1940, with a student rally although athletic director **Mike Ahearn** had mentioned the need for a new gymnasium several years earlier. The rally took place a full 10 years before the first game was played at the new field house. The student rally kicked off an extended period of student demonstrations, petitions and pleading with state legislators for a new athletics facility which would be home to numerous events. However, at the heart of the matter, was basketball seating, or the lack of it.

As head coach **Jack Gardner's** Wildcat teams began to take off, so did the demand for tickets in the 2,800-seat Nichols Gymnasium, which had been home to the team for 30 years. The college's enrollment alone was almost twice the seating capacity of Nichols. Students began their field house campaign, which soon grew to be a statewide effort, with the slogan "Let's have a Crackerjack Field House instead of a Crackerbox Coliseum."

After countless petitions and rallies, the students took things a step further in January 1941. With over 100 legislators attending the K-State/Kansas basketball game as guests of the university, a body fell from the rafters of Nichols where many of the students were forced to sit. Although the body was made of straw and covered with ketchup, the point was well taken.

"The way those students sat up on those rafters, it's really a wonder that somebody wasn't injured or killed," said **Dev Nelson**, the "Voice of the Wildcats" from 1954-79. "When the dummy fell from the rafters, it startled a lot of people."

In time, the long endeavors of the K-State students and supporters paid off with a new \$2 million facility, which was the fifth largest in the country at its construction and the largest in the state of Kansas with a seating capacity of 13,000.

The structure opened on Dec. 9, 1950, when K-State defeated Utah State, 66-56 before a sellout crowd. Later that same season, on Jan. 31, 1951, an Ahearn Field House record crowd of 14,028 crammed in to see the Wildcats crush No.4 Long Island, 85-65.

The last game in the building took place on March 5, 1988, when K-State defeated Missouri, 92-82, in front of 11,850. The last official capacity for the facility was 11,220 (over the years, seating was reduced due to fire codes).

Today, Ahearn Field House is one of America's showplace indoor facilities, serving as the home venue for K-State's acclaimed men's and women's indoor track and field teams and the women's volleyball squad, which has advanced to the NCAA Tournament 16 times in the past 20 seasons. Ahearn has served as host for the NCAA Tournament five times (1996, 2001, 2002, 2003 and 2007). The volleyball team has ranked among the top 25 programs in the nation for home attendance for eight consecutive seasons, placing 18th with more than 2,000 fans per contest in 2015.

Year-by-Year Record

All-Time Record: 378-86 (.815)

Season	Gms	W-L	Total Attendance/Avg.
1950-51	13	12-1	148,647/11,434
1951-52	11	11-0	127,541/11,595
1952-53	10	9-1	117,198/11,720
1953-54	9	5-4	89,823/9,980
1954-55	10	6-4	92,684/9,268
1955-56	10	8-2	89,562/8,956
1956-57	11	10-1	96,305/8,755
1957-58	9	8-1	100,458/10,045
1958-59	11	11-0	118,442/10,767
1959-60	11	9-2	111,119/9,259
1960-61	12	11-1	116,586/10,599
1961-62	10	10-0	112,750/11,209
1962-63	11	8-3	124,750/11,341
1963-64	11	9-2	122,622/11,147
1964-65	11	7-4	124,792/11,345
1965-66	11	7-4	127,736/11,612
1966-67	12	8-4	127,945/11,631
1967-68	10	9-1	129,962/11,815
1968-69	11	9-2	133,831/12,166
1969-70	11	11-0	129,688/11,790
1970-71	13	8-5	130,652/10,888
1971-72	10	9-1	126,663/11,515
1972-73	12	12-0	134,170/11,181
1973-74	12	10-2	142,193/10,937
1974-75	12	12-0	125,837/10,486
1975-76	13	11-2	137,020/10,540
1976-77	13	12-1	143,416/11,032
1977-78	13	11-2	143,715/11,055
1978-79	14	10-4	133,130/10,240
1979-80	16	13-3	172,860/10,804
1980-81	17	15-2	167,560/9,856
1981-82	18	16-2	194,970/10,832
1982-83	15	9-6	151,210/10,081
1983-84	15	12-3	121,420/8,094
1984-85	16	11-5	116,793/7,300
1985-86	14	9-5	108,390/7,742
1986-87	13	10-3	118,936/9,149
1987-88	13	10-3	140,270/10,790
Overall	464	378-86 (.815)	

Nearly 5 million (4,851,636) watched games at legendary Ahearn Field House, an average of 10,411 over nearly 500 games from 1950-88.

4

Final Fours

The Wildcats advanced to Final Four in 1948, 1951, 1958, 1964 and NCAA Championship game in 1951.

21

Conference Titles

K-State's 21 conference titles have come in 4 leagues, including the 2013 and 2019 Big 12 Championships.

32

NCAA Tournaments

The 32 bids are the 22nd-most by a Division I program, which includes 10 in the last 16 seasons.

43

All-Americans

25 Wildcats have earned All-America status, ranging from **F.I. Reynolds** in 1917 to **Markquis Nowell** in 2023.

51

NBA Draft Picks

K-State is one of 19 schools to have produced more than one No. 1 NBA Draft pick.

1721


Victories

The Wildcats' 1,721 wins rank 42nd among Division I schools and includes a .585 winning percentage.



K-STATE BASKETBALL // 121 SEASONS AND COUNTING

Championship TRADITION



EMAW