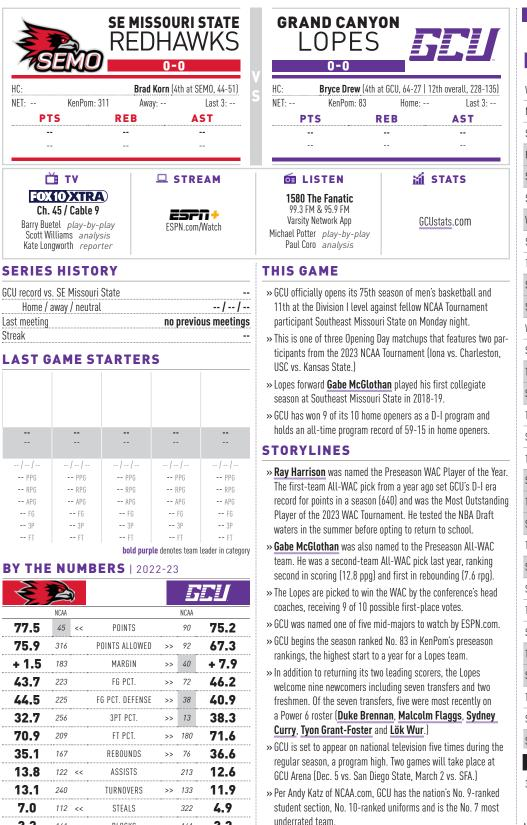
GAME 1 Monday, Nov. 6 at 7 p.m. GCU Arena Phoenix. Ariz.



BLOCKS josh.hauser@gcu.edu COMMUNICATIONS Josh Hauser GCULopes.com/MBBMedia Jerob Moon jerob.moon2@gcu.edu

3.2

>> 161

	2023-24 SCHEDULE	
0-0	0-0 0-0 0-0	0-0
W-L	WAC H A	N
Wed 11/1	Embry-Riddle (Ariz.)	W 104-46
Mon 11/6	Southeast Missouri State	7 p.m.
Sun 11/12	Northern Arizona AZT	3:30 p.m.
Fri 11/17	vs San Francisco 🛛 AZT 💽 🛤 🕬 🕬	7 p.m.
Sun 11/19	vs DePaul/South Carolina AZT 🖸 🛤 🕬 🕬	2:30 / 5 p.m.
Sat 11/25	North Dakota State	6 p.m.
Wed 11/29	AT UT Rio Grande Valley*	5:30 p.m. MST
Sat 12/2	UT Arlington*	6 p.m.
Tue 12/5	- San Diego State 🛛 📼 🖤	7 p.m.
Sat 12/9	👔 👬 AT Liberty 🛛 WAC/CUSA	12 р.m. мsт
Sat 12/16	vs Portland COLANGELO	7:30 p.m.
Wed 12/20	Sam Houston WAC/CUSA	6 p.m.
Sat 12/30	Louisiana Tech	6 p.m.
Thu 1/4	AT Southern Utah*	6:30 p.m.
Sat 1/6	LTT AT Utah Tech*	7 p.m.
Thu 1/11	Abilene Christian*	7 p.m.
Sat 1/13	Tarleton State*	6 p.m.
Thu 1/18	Utah Valley*	7 p.m.
Sat 1/20	AT Seattle U*	8 p.m. MST
Thu 1/25	AT Stephen F. Austin*	5:30 p.m. MST
Sat 1/27	AT UT Arlington*	1 p.m. MST
Thu 2/1	Seattle U*	7 p.m.
Sat 2/3	AT Utah Valley*	2 p.m.
Sat 2/10	Southern Utah*	6 p.m.
Thu 2/15	Utah Tech*	7 p.m.
Sat 2/17	CBU California Baptist*	6 p.m.
Thu 2/22	AT Tarleton State*	6 p.m. MST
Sat 2/24	AT Abilene Christian*	2 p.m. MST
Thu 2/19	UT Rio Grande Valley*	7 p.m.
Sat 3/2	Stephen F. Austin*	8 p.m.
Sat 3/9	CBU AT California Baptist*	6 p.m. MST
W	AC TOURNAMENT (ORLEANS ARENA, LAS VE	GAS)
3/13-16	TBD	TBA

AZT = Arizona Tip-Off (11/12 at GCU, 11/17 & 11/19 at Desert Diamond Arena, Glendale) COLANGELO = Jerry Colangelo Classic (Footprint Center, Phoenix) WAC/CUSA = WAC / Conference USA Scheduling Initiative

* denotes WAC game

161 <<

3.2

» GCU will play its toughest schedule yet when measured by last

year's NET rankings of this year's opponents.







NUMERICAL ROSTER

#	NAME	POS	HT	₩Т	YR	HOMETOWN	HIGH SCHOOL / PREP SCHOOL	PREVIOUS COLLEGE(S)	PRONOUNCIATION
0	<u>Ray Harrison</u>	G	6-4	195	Jr.	Greenville, S.C.	Legacy Early College	Presbyterian ('20-22)	
1	Derrick Michael Xzavierro	F	6-10	235	R-Fr.	Jakarta, Indonesia	NBA Global Academy		ex-ZAH-vee-air-oh
2	Sydney Curry	F	6-8	270	Sr.	Fort Wayne, Ind.	Northrop / John A. Logan	John A. Logan ('19-21) / 'Louisville ('21-23)	
5	<u>Lök Wur</u>	F	6-9	210	Sr.	North Omaha, Neb.	Papillion La Vista South	Oregon ('20-23)	LUKE WAR
6	<u>Malcolm Flaggs</u>	G	6-6	200	R-Fr.	Chandler, Ariz.	Hillcrest Prep	Arizona State ('22-23)	
7	Tyon Grant-Foster	G	6-7	210	Sr.	Kansas City, Kan.	Schlagle	Indian Hills (†18-20) / Kansas (†20-21) / DePaul (†21-22)	
8	<u>Collin Moore</u>	G	6-4	205	Jr.	North Little Rock, Ark.	Sunrise Christian Academy	Georgia State ('21-23)	
10	Jovan Blacksher Jr.	G	5-11	165	Sr.	Oakland, Calif.	Shadow Mountain HS		
11	<u>Caleb Shaw</u>	G	6-5	205	So.	Phoenix, Ariz.	Valley Christian HS	Northern Colorado ('22-23)	
13	Marquese Josephs	G	6-1	195	Fr.	Toronto, Canada	Dream City Christian School		
21	<u>Noah Amenhauser</u>	С	7-0	250	Fr.	Goodyear, Ariz.	Estrella Foothills HS		AY-min-how-zer
22	Josh Baker	G	6-4	185	Sr.	Phoenix, Ariz.	McClintock HS	Hutchinson ('19-21) / UNLV ('21-22)	
24	<u>Duke Brennan</u>	F	6-10	250	So.	Gilbert, Ariz.	Hillcrest Prep	Arizona State ('22-23)	
30	Gabe McGlothan	F	6-7	235	R-Sr.	Gilbert, Ariz.	Basha HS	Southeast Missouri State (†18-19)	mi-GLAWTH-inn
33	<u>Isaiah Shaw</u>	G	6-8	205	R-Fr.	Rome, Italy	Davidson Academy		

COACHING STAFF

Head coach	Bryce Drew / Valparaiso (1998) / 4th season
Assistant coach	Jamall Walker / Illinois (1999) / 4th season
Assistant coach	Ed Schilling / Miami (Ohio) (1988) / 4th season
Assistant coach	Casey Shaw / Toledo (1998) 4th season
Assistant coach	Marc Rodgers / Central Washington (2018) / 1st season
Assistant coach	Jake Lindsey Baylor (2018) 2nd season

SUPPORT STAFF

Chief of staff	Peyton Prudhomme / Texas Wesleyan / 4th season
Graduate assistant	Trey Miles / Grand Canyon / 1st season
Strength & conditioning coach	Jordan Jackson / CSU Northridge 4th season
Athletic trainer	Chris Elliott / Trevecca Nazarene / 2nd season

PHOTO ROSTER





RAY **HARRISON**

G • 6-4 • 195 • Jr. Greenville, S.C.



DERRICK MICHAEL XZAVIERRO

> F • 6-10 • 235 • R-Fr. Jakarta, Indonesia



sydney **Curry**

F • 6-8 • 270 • Sr. Fort Wayne, Ind.



lök **WUR**

F • 6-9 • 210 • Sr. North Omaha, Neb.



MALCOLM

G • 6-6 • 200 • R-Fr. Tuba City, Ariz.



TYON **GRANT-FOSTER**

> G • 6-7 • 210 • Sr. Kansas City, Kan.



collin **MOORE**

G • 6-4 • 205 • Jr. North Little Rock, Ark.



JOVAN **BLACKSHER JR.**

> G • 5-11 • 165 • Sr. Oakland, Calif.



CALEB **SHAW**

G • 6-5 • 205 • So. Phoenix, Ariz.



MARQUESE **JOSEPHS**

G • 6-1 • 190 • Fr. Toronto, Ontario, Canada



NOAH **AMENHAUSER**

> C • 7-0 • 250 • Fr. Goodyear, Ariz.



BAKER G • 6-4 • 185 • Sr.

Phoenix, Ariz.

Assistant coach

4th season



DUKE **BRENNAN**

F • 6-10 • 250 • So. Chandler, Ariz.



GABE MCGLOTHAN

F • 6-7 • 235 • R-Sr. Gilbert, Ariz.

Assistant coach

1st season



ISAIAH **SHAW**

G • 6-8 • 205 • R-Fr. Rome, Italy



Head coach 4th season



Assistant coach

4th season

Assistant coach

4th season



Assistant coach

2nd season



TWO GAMES AGO





[QUOTED]

HEAD COACH BRYCE DREW

"We do have length and so, when guys can get their hands on balls, it allows us to get in transition. We do have some speed that can get up and down the court and finish at the rim. That was really prevalent for us during that stretch when we were able to build the lead. But it's got to be a constant. It needs to be part of how we are, our DNA."

"We have a lot of really talented scorers out there. Sometimes, they are taking a back seat or making the extra pass for someone else to get that shot up. We talked early on that chemistry was going to be a huge thing. Right now, they're doing really well."

GRADUATE GUARD TYON GRANT-FOSTER

"I'm really just grateful to be out here and to play again. When we were standing in the tunnel, I said, 'When you look at it (the GCU Arena crowd), it looks like (Kansas') Allen Fieldhouse looks.' It's crazy. It gives you the same vibe. It makes you want to come out here and really put a show on for the fans."

NC	aa,					Embry	/-Ri	l Bask ddle 1/01/23 2023-2	(AZ) GCU) at Aren	Gra a, Ph	and (yon				Offici	als: Tommy	G	ame Du Attend	ne: 7:00 PM ration: 1:54 ance: 7,093 e, Matt Ditty
Embr	y-Riddle (AZ) - 4	16	Re	cord: 0-	0																	
				FG	3P	FT	Re	boun	nds	Fo	uls					Blo	cks		Sho	otina	By Pe	riod
NO.	Name		Min	M-A	M-A	M-A	OR	DR	тот	PF	FD	TP	AS	то	ST	BS	BA	+/-	1 st FG9		5-27	18.5%
10	Jake Klingler		21:56	2-9	1-7	3-3	0	1	1	2	3	8	2	1	0	0	2	-21	3PT		1-7	14.3%
12	Dennis Poma	79001/	26:45	3-9	0-0	0-0	2	4	6	2	2	6	0	4	0	0	1	-46	FT9		8-9	88.9%
14	Conner Ivv	24104	25:19	2-9	1-3	0-0	1	3	4	3	1	5	0	1	1	0	2	-42	2 nd FG		10-40	
	Demari Hacke		15:40	0-3	0-0	0-0	1	2	3	3	1	0	0	4	1	0	2	-12				25.0%
24			21:02	4-9	1-2	4-4	0	2	0	3	2	13	0	4		2	2	-12	3PT		4-14	28.6%
	Christmas To	giai Jr.					· ·	-			-				1				FT9		3-5	60%
2	David Teibo		17:18	0-1	0-0	0-0	0	1	1	2	1	0	1	0	1	0	1	-33	GM FG		15-67	22.4%
4	Zack Moritz		25:40	0-10	0-1	3-4	3	2	5	3	6	3	4	5	1	0	1	-39	3PT		5-21	23.8%
3	Brett Bush		16:55	1-5	1-2	0-0	0	1	1	1	0	3	0	0	0	0	1	-16	FT9	61	11-14	78.6%
	Toby Schons		13:07	1-6	1-4	0-0	1	0	1	3	0	3	0	1	0	0	2	-20	De	ad Ba	II Rebo	unds: 1, 0
20	Gabe Estebar	ies	06:29	1-4	0-2	0-1	1	0	1	0	1	2	0	0	0	0	0	-10				
35	Dallan Lilly		07:10	1-2	0-0	0-0	0	1	1	2	0	2	0	1	0	0	0	-5				
21	John Marshall		02:39	0-0	0-0	1-2	0	1	1	0	1	1	0	0	0	0	0	-6				
Tear	n						6	5	11			0		2								
Tota	le			15-67	5-21	11-14	15	21	36	25	18	46	7	22	5	2	13	-58				
				10 07	0 21		10	2.1	00	20	10	10						ONE				
													Ie	cnn	Ical	Foui	SIIN	UNE				
Grand	i Canyon - 104		Re	cord: 0-															-			
				FG	3P	FT	Re	boun	ıds	Fo	JIS	тр	AS	то	ST	Blo	cks	+/-	Sho	oting	By Pe	riod
NO.	Name		Min	M-A	M-A	M-A	OR	DR 1	гот	PF	FD		~5		51	BS	BA	T /-	1 st FG	6 2	21-35	60.0%
24	Duke Brennar	ı F	16:20	4-7	0-0	1-1	4	5	9	2	2	9	0	1	0	3	0	22	3PT	%	4-11	36.4%
30	Gabe McGloti	nan F	17:46	4-5	1-1	0-0	4	1	5	2	1	9	1	1	2	0	0	29	FT9	6	5-8	62.5%
0	Ray Harrison	G	16:25	4-10	1-4	0-0	0	2	2	0	1	9	4	0	2	0	1	27	2 nd FG	6 1	8-31	58.1%
7	Tyon Grant-Fe	oster G	19:34	8-12	3-6	4-6	0	2	2	0	4	23	3	0	1	0	0	39	3PT		4-11	36.4%
8	Collin Moore	G	18:52	3-6	0-2	3-3	0	1	1	2	4	9	6	3	3	1	0	26	FT9		13-23	56.5%
2	Sydney Curry	-	15:00	2-4	0-0	1-2	2	6	8	4	1	5	3	1	1	1	0	27	GM EG		39-66	59.1%
5	Lok Wur		18:10	2-4	0-2	1-1	0	1	1	0	1	5	1	2	2	1	0	30	3PT		8-22	36.4%
	Isaiah Shaw		18:40	4-5	2-3	2-2	0	1	1	4	2	12	0	0	0	2	0	34	5PT FT9		0-22 18-31	58.1%
11	Caleb Shaw		16:12	4-5	0-1	2-6	0	6	6	1	3	10	3	1	0	1	0	21				
1	Derrick Micha	-I V	11:30	1-1	0-0	2-0	0	7	7	3	2	4	0	2	1	3	0	9	De	ad Ba	Il Rebo	unds: 6, 0
																	0					
6	Malcolm Flag		11:17	1-4	1-3	0-0	0	1	1	0	1	3	0	1	0	0		12				
12	Marquese Jos		10:07	1-2	0-0	1-2	0	0	0	0	1	3	0	0	0	0	1	7				
21	Noah Amenha	user	10:07	1-1	0-0	1-4	2	4	6	0	2	3	0	1	0	1	0	7				
Tear	n						1	2	3			0		1								
Tota	ls			39-66	8-22	18-31	13	39	52	18	25	104	21	14	12	13	2	58				
										Т	ohr	nical	Foul	e.C.	rant	East	or 1 ^S	to.44				
										10	CIII	lical	Foui	5. GI	ant	rusi	eri	2.44				
		ERU	GCI	J	Point	s from		ERU	JGC	211												
Bigg	est lead	4 (1 st 17:00) 5	58 (2 nd)	(80:0		overs	_	8	3		Pe	riod										
	Scoring Run	1		/	-			-					1st	t 21	nd	TO	Г					
		(/	20(2 nd 1	6:22)	Paint			18		i0	L F	BU	19		27	46						
	I Changes	1				nd Cha				В	_				.,							
	es Tied	2			Fast	Breaks		2	3	6	0	CU	51		53	104						
Time	with Lead	03:24	33:1	5	Benc	h		14	4	5	10		51	-	20	104						
		00.24	00.1	~	Joene			1.14	1 4	5				1								

NOTABLES





SUMMED UP

WAC placing
Current streak
Longest win streak
Longest losing streak
Last 5
Last 10
In weekend games (Fri/Sat/Sun)
In weekday games (Mon-Thu)

QUICK FACTS

ATHLETIC COMMUNICATIONS

\square	Primary contact Email	Josh Hauser josh.hauserldgcu.edu
29		Joshinduschuged.edu

	Se En
mel	En
1	

econdary contact	Jerob Moon
	jerob.moon2ldgcu.edu

UNIVERSITY INFORMATION

School	Grand Canyon University
Location	Phoenix, Ariz.
Founded	1949
Enrollment	25,800
President	Brian Mueller
VP of Athletics	Jamie Boggs
Affiliation	NCAA Division I
Nickname	Lopes
Mascot	Thunder
Colors	Purple, Black & White
Conference	Western Athletic Conference (WAC)
Athletics website	www.GCULopes.com

PROGRAM HISTORY

First year	1949-50
All-Time record	1,264-784 (.617)
Division I	200-116 (.635)
WAC	98-52 (.653)
Regular-season conference titles (D-I)	1 (2021)
Tournament conference titles (D-I)	2 (2021, 2023)
National championships (NAIA)	3

SCOUTING THE REDHAWKS

2023-24 NO	TES
Record	0-0 (0-0)
Home	0_0
Away	0-0
Neutral	0-0
NET / KenPom	/ #311
2022-23 NO	TES
Record	19-17 (10-8
Regular-season conference placing	t-3rd of 10
	A Tournament (First Round)
NET / KenPom	#243 / #257
SCHOOL NO	
Location	Cape Girardeau, Mo.
Conference	Ohio Valley Conference
Enrollment	9,686
COACH NO	TES
Head coach	
Season	4th at SEMO
Record at school	44-51 (.836)
l'aroor rocord	same

AT-A-GLANCE

»SEMO made its way to the NCAA Tournament by winning the Ohio Valley Conference Tournament as the No. 5 seed.

- »The Redhawks had to win four games in four days, defeating No. 8 Lindenwood, No. 4 Tennessee State, No. 1 Morehead State and No. 2 Tennessee Tech.
- »As a No. 16 seed in the South region, SEMO lost to Texas A&M-Corpus Christi in the First Four. It was the program's first NCAA Tournament appearance since 2000.
- »The Lopes are the sixth WAC team SEMO faces it its program history. SEMO is 7-5 all-time against WAC schools with games played vs. UT Rio Grande Valley (3-1), Abilene Christian (2-2), UT Arlington (1-0), Southern Utah (1-1) and California Baptist (0-1).
- »It is the longest trip the Redhawks make for a seasonopener since they began the 2014-15 campaign at Loyola Marymount in Los Angeles, California.
- »Forward Josh Earley and guards Rob Martin, Braxton Stacker and TJ Biel will make their first career starts at Southeast Missouri Monday.

LAST TIME OUT

- »Aquan Smart scored 16 points, grabbed six rebounds and had six assists to lead Southeast Missouri to a 76-61 exhibition win over Henderson State in exhibition action on Oct. 23.
- »Smart scored 10 of his points in the first half and did not miss a free throw going 8-of-8 at the charity stripe.
- »SEMO trailed, 22-16, with 10:53 remaining in the first half when it used an 11-0 run to take a five-point advantage.

SERIES HISTORY



STREAK	Н	A	N
4ATCHUP	FIR	5Т МАТС	HUP
-			

MEASURED

»Longest GCU streak	
»Largest GCU win	
»Largest SEMO win	
»Bryce Drew vs. SEMO	
»Brad Korn vs. GCU	
»Bryce Drew vs. Brad Korn	

LAST TIME THEY MET

»no previous meetings

LAST 5 MEETINGS



GCU put together an unbelievable run in Las Vegas to take home the WAC Tournament crown for the second time in three seasons. The Lopes won four games in five days in conference tournament play, knocking off the No. 4, No. 1 and No. 3 seeds in the process, to become the lowest-seeded team (No. 5) to win the WAC Tournament since 2001.

G

CI

"IT'S A GOD STORY. WE'VE HAD SO MUCH ADVERSITY THIS YEAR. WE HAVE BATTLED A LOT. GUYS HAVE BEEN FAITHFUL. GUYS HAVE BEEN RESILIENT. GUYS HAVE WORKED HARD. WE HAD MEETINGS. WE HAD HEART-TO-HEARTS. THE CHARACTER NEVER DROPPED IN THESE GUYS." [BRYCE DREV

GCU

TALKING ABOUT REALLY TRYING TO DIG DEEP TO GET THIS ONE, I'M JUST PROUD OF THIS WHOLE TEAM. WE FOUGHT LIKE CRAZY. TO STAND AT THE TOP OF THE TOURNAMENT AND GO DANCE AGAIN MEANS A LOT." [GABE MCGLOTHAN]



ITC QUALIFIER



» LOPES GET RAVE PRESEASON REVIEWS

Under fourth-year head coach Bryce Drew, GCU is receiving rave preseason reviews ahead of the 2023-24 campaign. The Lopes are racking up a number of preseason favorite labels from various publications and sources.



NOTES

WAC PRESEASON COACHES POLL

Rank		School	Points
1	<u>GCU</u>	Grand Canyon (9)	99
2	-9 <u>8</u> -	Stephen F. Austin (2)	87
3	S T	Seattle U	86
4	1	Utah Valley	61
5	4	Abilene Christian	60
6	З.	Tarleton State	49
7	CBU	California Baptist	47
8	$\langle \mathfrak{O} \rangle$	UT Arlington	43
t-9		Southern Utah	26
	÷	UT Rio Grande Valley	26
11	ш	Utah Tech	21

GCU was also the WAC's preseason pick of ESPN.com, Blue Ribbon Yearbook, Lindy's College Basketball. The Almanac. BartTorvick.com and KenPom.com.

» LOPES ON CONDENSED PRESEASON TEAM

The WAC consolidated its preseason voting for the year, limiting voting to one five-man preseason team picked only by the league's head coaches. Despite the limited opportunity for preseason selections, the Lopes had two of the five individuals represented. A Lopes player was named WAC Preseason



»

Player of the Year for the second consecutive season with **Ray** Harrison following Jovan Blacksher Jr.'s act from a year ago.

Ray Harrison - WAC Preseason Player of the Year, Preseason All-WAC team

Harrison, last season's WAC Tournament Most Outstanding Player, made a case to be last season's WAC Player of the Year when he averaged career highs for points (17.8 per game) and assists (3.6 per game). That included a WAC Tournament title run in which the Greenville, South Carolina, native shot 52% from the field and averaged 20.0 points, 5.5 rebounds and 5.3 rebounds over four wins.

Gabe McGlothan - Preseason All-WAC team

McGlothan joined Harrison on the coaches' five-member Preseason All-WAC Team. The Chandler Basha High School graduate averaged career highs for points (12.8 per game) and rebounds (7.6 per game) on last season's NCAA tournament qualifier.

» PRESEASON PLAYER OF YEAR HISTORY

Ray Harrison became GCU's fifth selection in the last eight years for WAC Preseason Player of the Year honors.



"Ray had a great conference season all the way through," GCU fourth-year head coach Bryce Drew said. "They both improved this summer, so we expect them to take another step up in their games."

GCU'S WAC PRESEASON PLAYERS OF THE YEAR

Year	Player	Result
2023-24	Ray Harrison	??
2022-23	Jovan Blacksher Jr.	Averaged 10.7 ppg in injury-shortened season (12 g)
2018-19	Alessandro Lever	13th in the WAC for scoring at 12.5 ppg
2017-18	Josh Braun	All-WAC second teamer, 11.4 ppg
2016-17	Josh Braun	All-WAC first teamer, led WAC in 3-pointers, 17.5 ppg

» STARTING SPOT IN KENPOM

Grand Canyon's place on the starting blocks of the preseason KenPom.com ranking is as good as it has ever been, checking in at No. 83 in the national ranking system. It's the second straight year that the Lopes have earned a starting spot in the top 100.

GCU has outperformed its preseason KenPom.com ranking in 8 of its 10 Division I seasons.

GCU PRESEASON I	KENPOM VS.	FINAL KENPOM
-----------------	------------	--------------

Season	Record	Preseason	Final	+/-
2023-24	?	83	?	?
2022-23	24-12	96	108	-12
2021-22	23-8	149	93	+56
2020-21	17-7	165	103	+62
2019-20	13-17	131	265	-134
2018-19	20-14	155	111	+44
2017-18	22-12	141	121	+20
2016-17	22-9	185	152	+33
2015-16	22-7	238	130	+108
2014-15	17-15	269	263	+6
2013-14	15-15	294	241	+53

» SCHEDULE KEEPS TOUGHENING

Grand Canyon yet again will play its most challenging schedule, based on last year's NET rankings of this year's opponents.

The increased average strength of GCU's 2023-24 schedule comes from a variety of sources:

- » increasing collective strength of the WAC.
- » zero games against non-Division I opponents.
- zero games against any school in the bottom 100 of the NET rankings. »
 - WAC/CUSA scheduling initiative which brings games against NET Nos. 46 and 69.

NET RANKING BY OPPONENT

	School	2022-23 NET	Date(s)
- 1 2-	San Diego State	15	Dec. 5
F	Liberty	46	Dec. 9
60	Utah Valley	58	Jan. 18, Feb. 3
S _H	Sam Houston	69	Dec. 20
ø	Southern Utah	113	Jan. 4, Feb. 10
1	San Francisco	114	Nov. 17
Sk.	Stephen F. Austin	136	Jan. 25, March 2
8	Seattle U	142	Jan. 20, Feb. 1
<u>.</u>	DePaul OR South Carolina	155 OR 235	Nov. 19
ШТ	Utah Tech	158	Jan. 6, Feb. 15
- T	Louisiana Tech	161	Dec. 30
ст.	Tarleton State	165	Jan. 13, Feb. 22
ľ	Portland	168	Dec. 16
CBU	California Baptist	171	Feb. 17, March 9
4	Abilene Christian	204	Jan. 11, Feb. 24
NDSUD.	North Dakota State	217	Nov. 25
NAU	Northern Arizona	230	Nov. 12
	Southeast Missouri	243	Nov. 6
A)	UT Arlington	249	Dec. 2, Jan. 27
÷	UTRGV	259	Nov. 29, Feb. 29

AVERAGE PREVIOUS-YEAR NET OF SCHEDULE (DREW ERA)

Year	Avg. PrevYear NET
2023-24	165
2022-23	184
2021-22	227
2020-21	211



X

X

» CHAMPIONS OF THE WAC

The Bryce Drew era has been marked with championship successes. Between the regularseason championships and tournament championships, the Lopes have won three of the possible six WAC titles up for grabs since Drew's arrival in Phoenix prior to the 2020-21 season.

NOTES

The Lopes are a part of an elite class of 21 programs to have won at least half of the possible conference championships in the past three seasons.

3+ CONF. CHAMPIONSHIPS IN LAST 3 YRS. (REG. SEASON + TOURN.)

🥝 Alabama 🛛 💰 Kansas 🔂 🔂 San Diego State	
🕂 Arizona 🛛 🖓 Liberty 🚺 Texas A&M-Corpus Chr	sti
C Colgate 🛛 📥 Loyola Chicago 🛛 🕸 Texas Southern	
🎨 Gonzaga 🛛 📣 Montana State 🖬 📶 Toledo	
丘 🖌 Grand Canyon 🛛 🔊 Norfolk State 🛛 🕋 UC Santa Barbara	
🙀 Houston 🛛 🔐 Oral Roberts 🛛 🧏 Vermont	
🐺 Iona 🛛 🕐 Princeton 🛛 🗭 Winthrop	

» WAC RISING

The WAC has seen a huge leap in conference strength between the 2020-21 season and 2022-23 season. In 2022-23, the WAC finished No. 11 out of 32 conference in the KenPom rankings.

BIGGEST CONFERENCE IMPROVEMENT (FROM 2020-21 TO 2022-23)

			KenPom.com Rankings			
Rank		Conference	'20-21	'21-22	'22-23	Improvement
1	WAG	Western Athletic	23	15	11	+12
2	ASUN	Atlantic Sun	26	21	18	+8
3	see	Metro Atlantic	27	16	23	+4

The WAC was one of only four conferences to have four schools win 24+ games in 2022-23.

CONFERENCES WITH FOUR 24+ GAME WINNERS			
Conference Schools			
ACC	Miami, Duke, Virginia, Pitt		
Big East	UConn, Marquette, Xavier, Creighton		
SEC	Alabama, Missouri, Tennessee, Texas A&M		
WAC	Grand Canyon, Utah Valley, Sam Houston, Southern Utah		

» THE GRAND CANYON STATE

Grand Canyon's 2023-24 roster has a decidely Arizona theme. Six Lopes list Arizona cities as their hometown and three more played high school or prep basketball in the state.

This year's roster features the most in-state talent in GCU's D-I era.

LOPES HAILING FROM ARIZONA

Player	Hometown	High School	
#6 Malcolm Flaggs	Tuba City, Ariz.	Hillcrest Prep	
#11 Caleb Shaw	Phoenix, Ariz.	Valley Christian HS	
#21 Noah Amenhauser	Goodyear, Ariz.	Estrella Foothills HS	
#22 Josh Baker	Phoenix, Ariz.	McClintock HS	
#24 Duke Brennan	Chandler, Ariz.	Hillcrest Prep	
#30 Gabe McGlothan	Gilbert, Ariz.	Basha HS	

+ MORE LOPES PREPPING IN ARIZONA

Player	Hometown	High School
#10 Jovan Blacksher Jr.	Oakland, Calif.	Shadow Mountain HS
#12 Marquese Josephs	Toronto, Canada	Dream City Christian School
#33 Isaiah Shaw	Rome, Italy	PHH Prep



OFFICIAL	Х	INSTAGRAM
Men's Basketball	ſdGCU_MBB	ldgcu_mbb
GCU Athletics	ldGCU_Lopes	ldgcu_lopes

GCU COVERAGE

Paul Coro	Lopes Insider	dpaulcoro
Barry Buetel	TV play-by-play	@Barry_Buetel
Scott Williams	TV analyst	ldscottwill42
Kate Longworth	TV reporter	ldKateLongworth
Michael Potter	Radio play-by-play	ſdmichaelbpotter
Richard Obert	Arizona Republic beat writer	ldazc_obert

GCU STAFF

Bryce Drew	Head coach	dBryceDrewCoach
Jamall Walker	Assistant coach	Gjamallwalker
Ed Schilling	Assistant coach	CoachSchilling
Marc Rodgers	Assistant coach	ldCoachRodg1
Peyton Prudhomme	Chief of staff	ପcoach_prudhomme

THE TEAM	Х	INSTAGRAM
Ray Harrison	(dbigtimeray()	Gbigtimeray
D. Xzavierro	@DerrickmichaelX	@derrickmichael_
Sydney Curry	@Bigticket_sc	ldbig_ticketsc
Lök Wur	llwur5_	Calwur.4
Malcolm Flaggs	@Malcolm_Flaggs	ldmeloxv
Tyon Grant-Foster	ldTy_Youngbull	ldtyongrantfoster
Collin Moore	ldwaheed5_	ldwaheed5_
Jovan Blacksher Jr.	ldytnunahead	@nuna_head
Caleb Shaw	ldcalebshaw301	ldcalebshaw30
Marquese Josephs	@MarqueseJosephs	Gmarquesejosephs
Noah Amenhauser	(dNoahAmenhauser	ldnoah_amenhauser
Josh Baker	ldbakeshooow22	@bakershow.22
Duke Brennan	@Dukebrennan86	lddukebrennan86
Gabe McGlothan	ldGabeMcGlothan5	ldgabemcglothan
Isaiah Shaw	ldisaiah_shaw08	ldisaiah.shaw08



» NEW NUMBERS!

New in 2023-24... the NCAA expanded its rules to allow more flexibility in jersey numbers. Previously, only the digits 0 through 5 could be used, limiting selections to 0, 1, 2, 3, 4, 5; 10, 11, 12, 13, 14, 15; etc.

This restriction was lifted effective this season,

meaning players can now choose from the full gamut of two-digit numbers.

Three Lopes jumped on the new trend immediately, and they will be the first three to wear their respective numbers in GCU's history.

FI AGGS

NEW JERSEY NUMBER OPTIONS USED

No.	Player
6	Malcolm Flaggs
7	Tyon Grant-Foster
8	Collin Moore

» NEW LOGO!

 $\operatorname{\mathsf{GCU}}\nolimits$ launched a campus-wide rebrand of its logo system that took effect in June.

The new "Speed GCU" logo was unveiled last February at a Lopes basketball game and an entire logo system was built out and refined for a June 30 launch. The logo system was developed with an aim to give the university a modern and cohesive brand that is unique to GCU.

GRAND CAN

NOTES

GRANT-FOSTER

MOORE

GCU's "Running Lope" logo — unveiled nearly a decade ago in lockstep

with the university's transition to Division I athletics - continues to be a foundational element of GCU's brand.

The Running Lope now has a cohesive GCU logo with familiar speed lines and agile movement that matches the university's innovative, modern and fast-moving identity.

A custom "Thunder" font was also developed that ties the brand together with "Lopes" and "Grand Canyon" wordmarks, which will start appearing in branded items such as GCU's athletic uniforms.

The "Arched GCU" logo that was unveiled prior to the 2015-16 academic year will be retired, serving the university well through many firsts, including D-I NCAA tournament debuts by most GCU athletic programs.

» FREQUENTING NATIONAL TV

After playing in five nationally televised games a year ago (including the WAC Tournament Championship and the NCAA Tournament game), that number increases in 2023-24 with a program-record five nationally televised games already released for the regular season alone. Additional national television appearances could be added with more postseason success.



GCU ON NATIONAL TELEVISION

Date	Opponent	Location	Network
Nov. 17	San Francisco	Desert Diamond Arena	CBS Sports Network
Nov. 19	DePaul or South Carolina	Desert Diamond Arena	CBS Sports Network
Dec. 5	San Diego State	GCU Arena	ESPNU
Dec. 9	Liberty	Lynchburg, Va.	ESPNU
March 2	Stephen F. Austin	GCU Arena	ESPNU

» COACHING STAFF ROLES EXPAND

In another tweak to NCAA rules entering the 2023-24 academic year, the NCAA allowed the number of on-court coaches to increase from four to six.

Previously, staffs were capped at having one head coach and three assistant coaches do handson, on-court duties. Now, that is increased to one head coach and five assistant coaches.

The Lopes made some staff title changes to take advantage of the new rules. Jake Lindsey and Marc Rodgers are elevated to assistant coaching roles and will join fourth-year Lopes assistant coaches Jamall Walker, Ed Schilling and Casey Shaw.

LOPES STAFF MOVES

Staff Member	Previous Title	New Title
Jake Lindsey	Director of Player Personnel	Assistant Coach
Marc Rodgers	n/a	Assistant Coach
Peyton Prudhomme	Director of Basketball Operations	Chief of Staff

» SEEING DOUBLE

After **Caleb Shaw** announced his transfer from Northern Colorado, he was reunited on the Lopes' roster with his older brother **Isaiah Shaw**.



For only the second time in GCU's D-I era and the first time since 2018-19, the Lopes will have a brother duo playing on their roster.

In a fun note, due to back-to-back redshirt seasons for Isaiah while a member of the Lopes program, younger brother Caleb is listed as a sophomore while older brother Isaiah is a redshirt freshman. Additionally, their father Casey Shaw is a Lopes' assistant coach and uncle Bryce Drew is the Lopes' head coach.

BROTHER DUOS

Season	Older Brother	Younger Brother
2023-24	Isaiah Shaw	Caleb Shaw
2018-19	Michael Finke	Tim Finke
2017-18	(Assistant coach) T.J. Benson	Casey Benson

» TRANSFER PALOOZA

While the Lopes have to fill the shoes of a number of contributors to their 2023 WAC Tournament Championship run, they have a number of high-profile transfers to turn to this season.

TRANSFERS THIS OFFSEASON

Player	School(s)	Class
Sydney Curry	Louisville	Sr.
Lök Wur	Oregon	Sr.
Malcolm Flaggs	Arizona State	R-Fr.
Tyon Grant-Foster	DePaul	Gr.
Collin Moore	Georgia State	Jr.
Caleb Shaw	Northern Colorado	So.
Duke Brennan	Arizona State	So.

In addition to the new crop of transfers, the Lopes are still heavily relying upon transfers of the past including Preseason All-WAC selections Ray Harrison and Gabe McGlothan.]

The seven transfers in one offseason matches the program's high, last set prior to the 2013-14 season when GCU opened D-I play with seven new transfers.





» McGLOTHAN IN THE RECORD BOOKS

In his fifth season with the program and fourth playing, **Gabe McGlothan** is climbing GCU's Division I and all-time record books in key metrics.

His redshirt junior campaign in 2022-23 was his best yet, earning second-team All-WAC honors and helping lead GCU to the 2023 WAC Tournament Title with an all-tournament team performance.



NOTES

GCU CAREER POINTS (D-I ERA)

Rank	Player	Year(s)	Games	Points
1	Josh Braun	2014-18	122	1,714
2	Alessandro Lever	2017-21	122	1,629
3	DeWayne Russell	2014-17	85	1,249
4	Jovan Blacksher Jr.	2019-pres.	97	1,229
5	Oscar Frayer	2016-21	121	970
6	Carlos Johnson	2018-20	64	949
7	Gabe McGlothan	2020-pres.	91	894
8	Keonta Vernon	2015-18	99	838

GCU REBOUNDS (D-I ERA)

Rank	Player	Year(s)	Games	Rebounds
1	Keonta Vernon	2015-18	99	631
2	Gabe McGlothan	2020-pres.	91	607
3	Alessandro Lever	2017-21	122	603
4	Josh Braun	2014-18	122	565
5	Oscar Frayer	2016-21	121	515

» HARRISON PACKING PUNCH

Ray Harrison is made the most of his debut season for the Lopes in 2022-23 after transferring from Presbyterian. The guard set GCU's D-I record for points in a season with 640.



Harrison is the WAC's Preseason Player of the Year after leading the conference in scoring during WAC play last year. He was also the WAC Tournament's Most Outstanding Player and a first-team All-WAC selection.

In just one season of work in 2022-23, Harrison already ranks No. 11 on GCU's D-I career scoring leaderboard.

POINTS IN A D-I SEASON

Rank	Player	Year	Games	Points
1	Ray Harrison	2022-23	36	640
2	DeWayne Russell	2016-17	28	593
3	Josh Braun	2015-16	34	562
4	Killian Larson	2013-14	30	516
5	Jerome Garrison	2013-14	30	495

» BLACKSHER BUSTING RECORDS

Senior guard **Jovan Blacksher Jr**. has already made his mark on the program and continued his rise in 2021-22 with a first-team All-WAC selection. He was tabbed the WAC's Preseason Player of the Year entering 2022-23 before his year was cut short due to a knee injury.



Blacksher has piled up the honors in his Lopes career: 2020 WAC Freshman of the Year, 2021 WAC Tournament MVP, 2022 First Team-All-WAC, and the 2022 WAC Preseason Player of the Year.

He's also climbing GCU's Division I and all-time record books in key metrics.

GCU 1,000-POINT CLUB (D-I ERA)

Player	Year(s)	Games	Points
Josh Braun	2014-18	122	1,714
Alessandro Lever	2017-21	122	1,629
DeWayne Russell	2014-17	85	1,249
Jovan Blacksher Jr.	2019-pres	97	1,229

GCU ALL-TIME CAREER SCORING

Rank	Player	Year(s)	Games	Points
1	Bayard Forrest	1972-76	122	2,195
2	Josh Braun	2014-18	122	1,714
3	Alessandro Lever	2017-21	122	1,629
4	Duane Gagnon	1965-69	96	1,490
5	Jim Irvine	1970-74	115	1,420
6	Doug Baker	1955-59	86	1,373
7	Chad Briscoe	1991-93	58	1,313
8	Kenny Archbold	1994-97	86	1,279
9	Jerome Garrison	2011-15	119	1,265
10	DeWayne Russell	2014-17	85	1,249
11	Ben Lindsey	1959-62	65	1,235
12	Jovan Blacksher Jr.	2019-pres	97	1,229
13	T.C. Dean	1956-59	64	1,210
14	Kevin Warren	1984-86	56	1,118
15	Melvin Rising	1952-56	88	1,117

GCU ALL-TIME ASSISTS

Rank	Player	Year(s)	Games	Assists
1	Craig Johnson	1987-89	72	455
2	DeWayne Russell	2014-18	85	423
3	Bayard Forrest	1972-76	122	421
4	Jovan Blacksher Jr.	2019-pres	97	393
5	Ryan Nelson	2004-06	52	387

GCU ALL-TIME CAREER STEALS

Rank	Player	Year(s)	Games	Steals
1	Jim Irvine	1970-74	115	210
2	Kenny Archvold	1994-97	86	198
3	David Everett	1971-76	107	192
4	Rodney Johns	1986-88	71	161
5	Jovan Blacksher Jr.	2019-pres	97	157
6	Chad Briscoe	1991-93	58	155
7	Ben Lindsey	1959-62	65	154
8	Touré Knighton	1997-01	102	152
9	Nate Stokes	1976-78	61	143
10	Rod Monteverde	1984-86	60	141



THE GCU STORY

88

 <u>, i</u>	7	4	7	The small school started in Prescott,

200

711

GRAND CANYON WINS FIRST NAIA TITLE Led by future Phoenix Suns player Bayard Forrest, the school won its first NAIA national championship.

> **GRAND CANYON WINS SECOND NAIA TITLE** The Lopes went 30-3, as alumnus Ben Lindsey led the program to its second national championship in four years.

GCU TRANSITIONS TO NCAA DIVISION II The Lopes spent 22 seasons as an NCAA Division II school and makes six NCAA

SCHOOL FINANCIAL MODEL CHANGES

In an effort to revitalize the unviersity and stabilize it for long-term success, GCU

BEST DIVISION II ATHLETICS PROGRAM Grand Canvon claimed the Division II Learfield Director's Cup in back-to-back years,

given to the highest-performing athletics program across all sports.

tournament appearances.

converted to a for-profit model.

GRAND CANYON COLLEGE ESTABLISHED

Ariz., before moving to Phoenix a few years later.

GRAND CANYON WINS THIRD NAIA TITLE Phoenix Suns legend and future head coach Paul Westphal led the Lopes to their third

ever national championship.

SCHOOL NEARLY SHUTTERS Facing financial issues, Grand Canyon nearly closes its doors at Christmas break.

CURRENT LEADERSHIP BROUGHT IN Current GCU president Brian Mueller was hired and ushered in the current transformation of the school.

GCU ACCEPTS WAC, D1 INVITATION Grand Canyon accepts an invitation to join the Western Athletic Conference and begins

the four-year transition process on July 1, 2013.

GCU BECOMES POSTSEASON ELIGIBLE

Grand Canyon's four-year transition process is completed and the Lopes are eligible for postseason competition in 2017-18 school year.

ADVANCES TO FIRST MARCH MADNESS Grand Canyon wins both the WAC regular season title as well as the WAC Tournament.





STARTING LINEUPS





GCU became the lowest-seeded WAC tourney champ since 2001

10

Number of games played in Phoenix metro before calendar turns to 2024

640

Harrison's point total last season, GCU's D-I program record

STARTING LINEUPS

Date	Opponent	1	2	3	4	5
	BINATIONS	-			0	combinations used

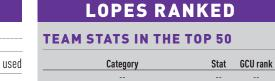
Rank Combination Times used GCU record - - - - -

STARTING STREAKS & TOTALS

#	Player	Streak	2023-24	Career	GCU career	WAC play
0	Ray Harrison	87		87	35	18
1	Derrick Michael Xzavierro					
2	Sydney Curry			37		
5	Lok Wür	3		3		
6	Malcolm Flaggs					
7	Tyon Grant-Foster	1		1		
8	Collin Moore	2		13		
10	Jovan Blacksher Jr.	97		97	97	49
11	Caleb Shaw			1		
13	Marquese Josephs					
21	Noah Amenhauser					
22	Josh Baker			28	16	7
24	Duke Brennan			1		
30	Gabe McGlothan	66		77	66	35
33	Isaiah Shaw					

5

Last used



PLAYER STATS IN THE TOP 100

Category	Player	Stat	Rank

QUICKEST / SLOWEST

Points	GCU quickest to	Opponent slowest to
First		
10		
20		
30		
40		
50		
60		
70		
80		
90		
100		
110		
		•••••••••••••••••••••••••••••••••••••••







NET now

NONCON TRACKER

Opponent	Date/Result	Record	NET
Southeast Missouri State	Nov. 6	0-0	
Northern Arizona	Nov. 12	0-0	
San Francisco	Nov. 17	0-0	
DePaul/South Carolina	Nov. 19	0-0	
North Dakota State	Nov. 25	0-0	•••••••••••••••••••••••••••••••••••••••
San Diego State	Dec. 5	0-0	••••••
Liberty	Dec. 9	0-0	
Portland	Dec. 16	0-0	
Sam Houston	Dec. 20	0-0	
Louisiana Tech	Dec. 30	0-0	

QUOTED

"The Lopes look dangerous. New roles must be filled after the loss of players who helped them rank in the top-40 nationally in field-goal percentage defense (.409) and 13th in 3-point shooting (.383). After a productive preseason trip to the Bahamas, all signs point to another NCAA Tournament appearance for GCU."

- Joshua Parrott, Blue Ribbon Yearbook

"Grand Canyon, which returns Rayshon Harrison (17.8 PPG), is the team to beat in the WAC."

- Myron Medcalf, ESPN

"Five mid-majors worthy of your close attention in 2023-24. For a second consecutive season, the Lopes will be powered by Rayshon Harrison and Gabe McGlothan. Harrison averaged 18 points and specialized at getting to the free throw line after transferring in last season from Presbyterian. McGlothan converts 2s at a high rate because fully 72% of his attempts inside the arc come at the rim."

- John Gasaway, ESPN

NET TRACKER

Date	NET
Dec. 4	
Dec. 11	
Dec. 18	
Dec. 25	
Jan. 1	
Jan. 8	•
Jan. 15	
Jan. 22	•
Jan. 29	
Feb. 5	
Feb. 12	
Feb. 19	
Feb. 26	
March 4	
March 11	

NOTE IT: GCU's final 2022-23 NET was 106.

AP TOP 25

	Released Oct. 16, 2023
Rank	Team
1	Kansas (46)
2	Duke (11)
3	Purdue (3)
4	Michigan State (1)
5	Marquette
6	Connecticut (2)
7	Houston
8	Creighton
9	Tennessee
10	Florida Atlantic
11	Gonzaga
12	Arizona
13	Miami (FL)
14	Arkansas
15	Texas A&M
16	Kentucky
17	San Diego State
18	Texas
19	North Carolina
20	Baylor
21	USC
22	Villanova
23	Saint Mary's
24	Alabama
25	Illinois

OTHERS RECEIVING VOTES: Wisconsin 53, Colorado 49, UCLA 47, St. John's 47, Maryland 34, Virginia 27, Auburn 27, TCU 24, Mississippi St. 20, Kansas St. 13, Xavier 8, Memphis 7, Missouri 6, Boise St. 4, Indiana 3, Florida 2, Coll of Charleston 2, New Mexico 1, Drake 1.

MID-MAJOR TOP 25

OPPONENTS IN TOP 150

Previously played

NET then

	Released Nov. 2, 2023
Rank	Team
1	Gonzaga (21)
2	Saint Mary's (10)
3	Northern Iowa
4	Akron
5	Drake
6	Liberty
7	UNC Wilmington
8	Grand Canyon
9	Yale
10	South Dakota State
11	Furman
12	Kent State
13	UC Santa Barbara
14	Bradley
15	Loyola Marymount
16	Charleston
17	UNC Asheville
18	San Francisco
19	Appalachian State
20	Eastern Kentucky
21	Ohio
22	Wright State
23	Colgate
24	Toledo
25	UNC Greensboro

OTHERS RECEIVING VOTES: Weber State 131, Milwaukee 96, **Stephen F. Austin 95**, Drexel 94, Vermont 92, James Madison 82, Southern Miss 77, Hofstra 76, Long Beach State 73, Middle Tennessee 70, Santa Clara 70, Princeton 66, UC Irvine 60, Louisiana 55, Indiana State 54, Iona 49, Northern Kentucky 47, Morehead State 41, Rider 29, Youngstown State 26, FDU 25, Oral Roberts 25, **Louisiana Tech 22, Sam Houston 22**, Norfolk State 16, Sacred Heart 16, Montana State 15, **Utah Valley 15**, Howard 11, Stetson 11, Kennesaw State 10, Belmont 9, Cleveland State 8, UMASS-Lowell 7, Texas Southern 4, McNeese State 3, Murray State 2, Queens 2, Brown 1, Hawaii 1, Samford 1.







						ONTH				
Month	Record	PPG	Opp. PPG	Margin	FG%	Opp. FG%	3P%	Opp. 3P%	RPG	APG
November	-									
December										
January										
February										
March										

SPECIALTY STATS

		PA	INT	OFF TU	RNOVER	2ND C	HANCE	FAST I	BREAK	BE	NCH
Date	Opponent	GCU	Opp.	GCU	Opp.	GCU	Opp.	GCU	Opp.	GCU	Opp.
When 6	GCU leads category	0.	-0	0	-0	0	-0	0.	-0	0	-0

RECORD BY GAME TIME

Time	When GCU leads	When opponent leads	When tied
10:00, 1st half			
Halftime			
10:00			
5:00			
2:00			
1:00			

HALF SPLITS

GCU	Most points	Fewest points
1st Half		
2nd Half		
Overtime		

	OPPONENTS	Most points	Fewest points
	1st Half		
-	2nd Half		
	Overtime		
			-

HALFTIME MARGIN

Biggest lead	
Biggest deficit	

OPENING TIP

Result	Record
GCU controls	
Opponent controls	

FIRST OFF BENCH

Player	Times

DOUBLE-DOUBLES

Player	S/C	Date/opp.	Stat line





AROUND THE WAC

WAC	PLAYERS	5 OF THE WEEK
	PLAYER	FRESHMAN
Nov. 13		
Nov. 20		
Nov. 27		
Dec. 4		
Dec. 11		
Dec. 18		
Dec. 26		
Jan. 2		
Jan. 8		
Jan. 15		
Jan. 22		
Jan. 29		
Feb. 5		
Feb. 12		
Feb. 19		
Feb. 26		
March 4		
March 1	1	

PRESEASON ALL-WAC

All-WAC Team

Ray Harrison (POY)	G	Grand Canyon
Gabe McGlothan	F	Grand Canyon
Cameron Tyson	G	Seattle U
Sadaidriene Hall	F	Stephen F. Austir
Drake Allen	G	Utah Valley
		-

PAST CHAMPIONS

Year	Regular Season	Tournament
2022-23	Utah Valley	GCU
2021-22	NMSU, SFA, Seattle U	New Mexico State
2020-21	GCU, Utah Valley	GCU
2019-20	New Mexico State	none (COVID-19)
2018-19	New Mexico State	New Mexico State
2017-18	New Mexico State	New Mexico State
2016-17	CSU Bakersfield	*New Mexico State
2015-16	New Mexico State	*CSU Bakersfield
2014-15	New Mexico State	*New Mexico State
2013-14	Utah Valley	*New Mexico State

* GCU not eligible for tournament participation

CONFERENCE

t-

......



					0 V E F	RALL	CONFE	RENCE				
		SCHOOL	WAC PTS	NET	W-L	PCT	W-L	PCT	H	Α	N	STRK
-1	ACU	Abilene Christian	0.000		0-0	.000	0-0	.000	0-0	0-0	0-0	
	CBU	California Baptist	0.000		0-0	.000	0-0	.000	0-0	0-0	0-0	
	<u>GCU</u>	Grand Canyon	0.000		0-0	.000	0-0	.000	0-0	0-0	0-0	
	S	Seattle U	0.000		0-0	.000	0-0	.000	0-0	0-0	0-0	
	æ	Southern Utah	0.000		0-0	.000	0-0	.000	0-0	0-0	0-0	
	\$17.	Stephen F. Austin	0.000		0-0	.000	0-0	.000	0-0	0-0	0-0	
	1	Tarleton	0.000		0-0	.000	0-0	.000	0-0	0-0	0-0	
	Ð	Utah Tech	0.000		0-0	.000	0-0	.000	0-0	0-0	0-0	
	\$	Utah Valley	0.000		0-0	.000	0-0	.000	0-0	0-0	0-0	
	-	UTRGV	0.000		0-0	.000	0-0	.000	0-0	0-0	0-0	
	A	UT Arlington	0.000		0-0	.000	0-0	.000	0-0	0-0	0-0	

CONFERENCE LEADERBOARDS (2022-23) INDIVIDUAL STATS

REBOUNDING

8.

ASSISTS

1. Bandaogo, Aziz - UVU

2. Wilson, Shemar - UTA

3 McGlothan Gabe - GCU

6. Butler, Harrison - SUU

Fausett, Maizen - SUU

7. Hall, Sadaidriene - SFA

9. Goodrick, Hunter - CBU

10. Williams, Daylen - UTRGV

1. Armstrong, Taran - CBU

2. Woodbury, Trey - UVU

3. Pinson, Xavier - NMSU

4. Cajuste, AJ - SFA

5. Grant, Qua - SHSU

9. Allen, Drake - SUU

10. Johnston, Will - UTRGV

6. Gibson, Kyron - UTA

8. Daniels, Damien - ACU

7. Washington, Deshawndre - NMSU 24

4. Christensen, Tanner - UTTECH

5. Washington, Deshawndre - NMSU 24

							ND	
SCO	RING		G	FG	3PT	FT	PTS	AVG
1.	Johnson, Justin - UTRGV		31	207	30	186	630	20.32
2.	Tyson, Cameron - SU		30	177	97	108	559	18.63
3.	Harrison, Ray - GCU		36	206	50	178	640	17.78
4.	Jones, Tevian - SUU		36	193	85	168	639	17.75
5.	Gooden, Cameron - UTTECH		28	154	55	112	475	16.96
6.	Johnston, Will - UTRGV		31	134	74	108	450	14.52
7.	Grant, Qua - SHSU		34	176	55	75	482	14.18
8.	Harmon, Justin - UVU		37	192	36	97	517	13.97
9.	Woodbury, Trey - UVU		37	188	67	67	510	13.78
10.	Darthard, Le'Tre - UVU		37	152	69	136	509	13.76
FIEL	D GOAL PERCENTAGE	G	F	GM	F	GA	F	G%
1.	Hall, Sadaidriene - SFA	30		165		278	3	.594
2.	Gooden, Cameron - UTTECH	28		154		320)	.481
3.	Woodbury, Trey - UVU	37		188		415	5	.453
4.	Harmon, Justin - UVU	37		100		40		.453
4.	riamon, justin - 0v0	3/		192		424	ŧ	.453
	Harrison, Ray - GCU	37 36		206		424		
5.							5	.453 .442 .441
5.	Harrison, Ray - GCU	36		206		466	5	.442
5. 6.	Harrison, Ray - GCU Johnson, Justin - UTRGV	36 31		206		469	5 9 3	.442
5. 6. 7. 8.	Harrison, Ray - GCU Johnson, Justin - UTRGV Grant, Qua - SHSU	36 31 34		206 207 176		469 469 408	5 9 3 L	.442 .441 .431

SCO	RING OFFENSE			G	W-L	PTS	AVG		SCO	RING DEFENSE
1.	Southern Utah			37	24-13	3064	82.81		1.	Sam Houston
2.	UTRGV			32	15-17	2518	78.69		2.	California Ba
3.	Utah Valley			37	28-9	2863	77.38		3.	Grand Canyo
4.	SFA			32	19-13	2427	75.84		4.	Tarleton St.
5.	Utah Tech			33	14-19	2495	75.61		5.	UT Arlington
6.	Grand Canyon			36	24-12	2706	75.17		6.	Utah Valley
7.	Abilene Christian			30	13-17	2249	74.97		7.	Seattle U
8.	New Mexico St.			24	9-15	1769	73.71		8.	SFA
9.	Sam Houston			34	26-8	2454	72.18		9.	Abilene Chris
10.	Seattle U			32	20-12	2303	71.97		10.	New Mexico S
10.										
	Tarleton St.			34	17-17	2446	71.94		11.	Utah Tech
11.		G	DF.				-	FGA		
11. TEA	M SUMMARIES	G 30	PF- 2249-	PA	AVG SCOR	E MARGIN	I FG	-FGA	FG	% 3P-3PA
11. TEA Ab	M SUMMARIES ilene Christian	30	2249-	PA 2133	AVG SCOR 75.0-71.	E MARGIN 1 +3.87	FG 812-	1800	FG' .45	% 3P-3PA 51 211-613
11. TEA Abi Cal	M SUMMARIES ilene Christian lifornia Baptist	30 33	2249- 2291-	PA 2133 2156	AVG SCOR 75.0-71. 69.4-65.	E MARGIN 1 +3.87 3 +4.09	F 812- 811-	1800 1898	FG .45 .42	% 3P-3PA 51 211-613 27 276-837
11. TEA Abi Cal Gra	M SUMMARIES ilene Christian lifornia Baptist and Canyon	30 33 36	2249- 2291- 2706-	PA 2133 2156 2421	AVG SCOR 75.0-71. 69.4-65. 75.2-67.	E MARGIN 1 +3.87 3 +4.09 3 +7.92	F0 812- 811- 933-	1800 1898 2018	FG .45 .42 .46	3P-3PA 1 211-613 27 276-837 32 323-843
11. TEA Abi Cal Gra	M SUMMARIES ilene Christian lifornia Baptist and Canyon w Mexico St.	30 33 36 24	2249- 2291- 2706- 1769-	PA 2133 2156 2421 1720	AVG SCOR 75.0-71. 69.4-65. 75.2-67. 73.7-71.	E MARGIN 1 +3.87 3 +4.09 3 +7.92 7 +2.04	812- 811- 933- 631-	1800 1898 2018 1426	FG .45 .42 .46 .46	3P-3PA 1 211-613 27 276-837 2 323-843 42 181-534
11. Abi Cal Gra Ne SF/	M SUMMARIES ilene Christian lifornia Baptist and Canyon w Mexico St. A	30 33 36 24 32	2249- 2291- 2706- 1769- 2427-	PA 2133 2156 2421 1720 2238	AVG SCOR 75.0-71. 69.4-65. 75.2-67. 73.7-71. 75.8-69.	E MARGIN 1 +3.87 3 +4.09 3 +7.92 7 +2.04 9 +5.91	 FG 812- 811- 933- 631- 867- 	1800 1898 2018 1426 1834	FG .45 .42 .46 .44 .44	3P-3PA 211-613 27 276-837 2323-843 2181-534 23203-532
11. TEA Abi Cal Gra SF/ Sai	M SUMMARIES ilene Christian lifornia Baptist and Canyon w Mexico St. A m Houston	30 33 36 24	2249- 2291- 2706- 1769-	PA 2133 2156 2421 1720 2238 2015	AVG SCOR 75.0-71. 69.4-65. 75.2-67. 73.7-71. 75.8-69. 72.2-59.	E MARGIN 1 +3.87 3 +4.09 3 +7.92 7 +2.04 9 +5.91 3 +12.9	 FG 812- 811- 933- 631- 867- 867- 894- 	1800 1898 2018 1426 1834 1961	FG .45 .42 .46 .44 .47 .45	3P-3PA 1 211-613 2 276-837 2 323-843 42 181-534 73 203-532 56 277-731
11. TEA Ab Cal Gra Ne SF/ Sai Sea	M SUMMARIES ilene Christian lifornia Baptist and Canyon w Mexico St. A	30 33 36 24 32 34	2249- 2291- 2706- 1769- 2427- 2454- 2303-	PA 2133 2156 2421 1720 2238 2015 2209	AVG SCOR 75.0-71. 69.4-65. 75.2-67. 73.7-71. 75.8-69. 72.2-59.	E MARGIN 1 +3.87 3 +4.09 3 +7.92 7 +2.04 9 +5.91 3 +12.92 0 +2.94	FC 812- 811- 933- 631- 867- 1 894- 786-	1800 1898 2018 1426 1834	FG .45 .42 .46 .44 .44	3P-3PA 1 211-613 2 276-837 3 232-843 42 181-534 43 203-532 66 277-731 92 275-870
11. TEA Abi Cal Gra SF/ Sai Sai Sai Sai	M SUMMARIES ilene Christian lifornia Baptist and Canyon w Mexico St. A m Houston attle U	30 33 36 24 32 34 32	2249- 2291- 2706- 1769- 2427- 2454- 2303- 3064-	PA 2133 2156 2421 1720 2238 2015 2209	AVG SCOR 75.0-71. 69.4-65. 75.2-67. 73.7-71. 75.8-69. 72.2-59. 72.0-69. 82.8-74.	E MARGIN 1 +3.87 3 +4.09 3 +7.92 7 +2.04 9 +5.91 3 +12.9 0 +2.94 7 +8.11	812- 811- 933- 631- 867- 1 894- 786- 1064	1800 1898 2018 1426 1834 1961 1953	FG' .45 .42 .46 .44 .47 .45 .40	3P-3PA 1 211-613 27 276-837 2323-843 22 181-534 3203-532 26 277-731 22 275-870 55 313-887
11. TEA Abi Cal Gra Ne SF/ Sai Sai Sai Sai Sai Tai	M SUMMARIES ilene Christian lifornia Baptist and Canyon w Mexico St. A m Houston attle U uthern Utah	30 33 24 32 34 32 37	2249- 2291- 2706- 1769- 2427- 2454- 2303- 3064- 2446-	PA 2133 2156 2421 1720 2238 2015 2209 2764 2308	AVG SCOR 75.0-71. 69.4-65. 75.2-67. 73.7-71. 75.8-69. 72.2-59. 72.0-69. 82.8-74.	E MARGIN 1 +3.87 3 +4.09 3 +7.92 7 +2.04 9 +5.91 3 +12.93 0 +2.94 7 +8.11 9 +4.06	 FG 812- 811- 933- 631- 867- 1894- 786- 1064 847- 	1800 1898 2018 1426 1834 1961 1953 4-2286	FG ¹ .42 .42 .46 .44 .47 .45 .40 .46	3P-3PA 1 211-613 27 276-837 32 323-843 12 181-534 3 203-532 66 277-731 122 275-870 153 313-887 163 163-477

M STATS

2015 2156	AVG 59.26
2156	
	65.33
2421	67.25
2308	67.88
2190	68.44
2538	68.59
2209	69.03
2238	69.94
2133	71.10
1720	71.67
2420	73.33
FT% RFR F	REBA MARGIN
	1008 -1.20
.664 1227 1	1118 +3.30
.716 1317 1	1211 +2.94
.681 852 8	806 +1.92
.716 1102 1	1067 +1.09
.677 1250 1	1040 +6.18
.718 1186 1	1125 +1.91
	1292 +3.65
.725 1427 1	
	1132 -1.62
	2190 2538 2209 233 1720 2420 700 2420 7120 2420 710 710 710 711 712 716 710 711 711 711 711 711 711 7110 7110





G DEF OFF

37 103 280

36

32

30

37

32

32

G

33

37

24

32

34

31

30

37

31

24 87 101 188

86 188

63 160

25 141

69 134

88 161

62 147

54 148

ASSISTS

164

174

108

139

138

120

92

111

136

112

37 29 223 252

TOT

274 7 61

223 6.97

166 6 92

203 6.77

249 6.73

209

202 6.31

AVG

AVG

7.83

6.81

6.53

4.97

4.70

4.50

4.34

4.06

3.87

3.83

3.70

3.68

3.61

383 10.35



BRYCE DREW 4TH SEASON AT GCU

Year	School	Record	Postseason
2011-12	Valparaiso	22-12	NIT (1st Rd.)
2012-13	Valparaiso	26-8	NCAA (2nd Rd.)
2013-14	Valparaiso	18-16	CIT (1st Rd.)
2014-15	Valparaiso	28-6	NCAA (2nd Rd.)
2015-16	Valparaiso	30-7	NIT (Runner-up)
5 years		124-49 (.717)	
2016-17	Vanderbilt	19-16	NCAA (1st Rd.)
2017-18	Vanderbilt	12-20	
<u>2018-19</u>	Vanderbilt	9-23	
3 years		40-59 (.404)	
2020-21	Grand Canyon	17-7	NCAA (1st Rd.)
2021-22	Grand Canyon	23-8	
2022-23	Grand Canyon	24-12	NCAA (1st Rd.)
2023-24	Grand Canyon	0-0	
4th year		64-27 (.703)	
12th sea	son	228-135 (.628)	

COACHING STAFF



Bryce Drew is in his fourth season as Grand Canyon's men's basketball head coach in 2023-24 after being named the 14th head coach in program history prior to the 2020-21 campaign.

Drew has taken all three programs he's been the head coach of to the NCAA Tournament, including two visits with his Lopes teams in three seasons leading the program.

Drew wasted no time getting acclimated to GCU, leading the Lopes to their first appearance in the D-I NCAA tournament in his inaugural season. GCU won its first WAC regular-season title and its first WAC tournament title, advancing to March Madness for a date with No. 2 seeded lowa. The Lopes went 17-7 overall and 9-3 in conference play amid a season plaqued by the coronavirus pandemic. In a span of 12 months, Drew recruited new players (including WAC Newcomer of the Year Asbjørn Midtgaard), established a new culture and program identity and won a pair of WAC titles, all while facing various levels of practice restrictions and testing requirements due to COVID-19. On the regular season's final day, GCU defeated Utah Valley to win its first regular-season title and claim the top seed in the conference's tournament, GCU had a dominant run in the 2021 WAC tournament, defeating Seattle U and New Mexico State by a combined 52 points.

The Lopes were dancing again two years later. As the conference's No. 5 seed in the 2023 WAC Tournament. GCU made a tear through the bracket by winning four games in four days to return to March Madness. After tight wins over UT Arlington, Seattle U and Sam Houston, the Lopes defeated Southern Utah by 18 in the championship game to become the conference's lowestseeded team to win the tournament since 2001. As a No. 14 seed. GCU was paired up against Gonzaga in Denver. The Lopes held leads as large as seven points and continued to lead under the two minute mark of the first half but fell by 12 to the Bulldogs.

GCU's best season in the NET rankings came in Drew's second season and, quizzically, his only year not to reach the NCAA Tournament. Drew and his staff were charged with replacing GCU's two leading scorers heading into 2022-23. Behind the development of Jovan Blacksher Jr. and the addition of Holland Woods II, the Lopes posted a 92 NET with a 23-8 mark. GCU's best win by metrics in its D-I program history came on Dec. 18 in the Colangelo Classic as GCU topped previously undefeated San Francisco.

Prior to GCU. Drew has had successful head coaching stops at his alma mater, Valparaiso, and at Vanderbilt, where he qualified for his third NCAA tournament visit as a head coach in 2017. Drew came to GCU with a career coaching record of 164-108 (.603), including a program-record season of 30 wins in his final year at Valparaiso.

Drew averaged 25 wins per season at Valparaiso and won the Horizon League regular-season championship four times during his five-year tenure. He led the Crusaders to their first NCAA tournament berth in nine years.

Drew moved to Vanderbilt to take on the SEC challenge in 2016 and coached his first Commodores team to five wins against top-25 teams and an NCAA Tournament berth. He came to the Phoenix area to land his first Vanderbilt recruit. Saben Lee, who starred in the 2019-20 season with 18.6 points and 4.2 assists per game.

In 2017, Drew assembled the greatest recruiting class in Vanderbilt history when he signed two five-star prospects. One of those players, Darius Garland, played only five games that season but was still drafted fifth overall by the Cleveland Cavaliers in the 2019 NBA Draft.

In 2019-20. Drew worked as an ESPN studio and game analyst, visited college and pro coaches and spent time with his wife, Tara, and son, Bryson.

Drew played six NBA seasons after being drafted 16th overall by the Houston Rockets in 1998, where he started 41 games in 2000-01. In 1999, the NBA awarded him with the Henry P. Iba Citizen Athlete Award for sportsmanship.

The 6-foot-3 point guard, who also played for the Chicago Bulls and New Orleans Hornets, was known for his perimeter shot (37% 3-point shooting) but he is most famous for "The Shot" he made in the 1998 NCAA tournament to lead the No. 13 seeded Valparaiso Crusaders over No. 4 seeded Ole Miss.

Drew comes from a basketball family and played for his dad Homer at Valparaiso. His brother Scott began his coaching career at Valparaiso in 2002 and has since turned the Baylor basketball program around with a 379-222 record in 18 seasons and a 2021 national championship. Drew's sister Dana was a Mid-American Conference Player of the Year at Toledo.

Drew and his wife, Tara, have one child: Bryson.

MILESTONE VICTORIES OVERALL CAREER

1	11/11/11 at Georgia Southern	W 90-81
	11/10/13vs. North Park	
100	11/24/15at Oregon State	W 63-57
150	1/20/18vs. LSU	W 77-71
200	2/23/22at Chicago State	W 85-64
GCU CAR	EER	
1	11/25/20vs. Grambling State	W 69-53
50	12/29/22vs. California Baptist	W 73-59
OTHER N	IOTABLES	
1st home win	11/14/11vs. Holy Cross (Ind.)	W 88-38
1st road win	11/11/11at Georgia Southern	W 90-81
1st posteason wir	n 3/15/16vs. Texas Southern	W 84-73
1st Horizon Leagu	e win 12/3/11at Butler	W 77-71

..... 12/29/16....at LSU....



JAMALL WALKER

- Assistant coach, 4th season
- » 18th season as D-I assistant coach.
- » Spent eight seasons at Illinois under coaches John
- Groce and Brad Underwood and serving as interim during transition.
- » Played four seasons at Saint Louis (1995-99).



ASSISTANT COACHES



helping lead the Cowboys to an NCAA Tournament

at-large bid and a 25-9 season in 2021-22.

ED SCHILLING Assistant coach. 4th season

- » 20th season as D-I coach.
- » Prior to GCU, was an assistant at Indiana (2017-19) and UCLA (2013-17).
- » Was Wright State's head coach for six years.
- » Spent one year as New Jersey Nets assistant.



JAKE LINDSEY

Assistant coach, 2nd season

» Second year on GCU staff, first as assistant coach.

1st SEC win..

- » Joined the program after working in the scouting
- department for the Utah Jazz for three seasons. » Played at Baylor from 2015-19 under Scott Drew,
- making three NCAA Tournament trips.

CASEY SHAW Assistant coach, 4th season

1st WAC win...... 1/8/20 at Tarleton

» Spent three seasons alongside Drew at Vanderbilt (2016-19)

W 96-89

... W 75-72

» Second-round selection in 1998 NBA Draft by Philadelphia, spending time with the organization before 13-year overseas career.





TOP FIVE CROWDS

7,521	Jan. 11, 2018	New Mexico State
7,502	Feb. 25, 2017	Kansas City
7,499	Jan. 15, 2022	Tarleton (ESPNU)
7,498	Nov. 8, 2019	Illinois
7,497	Mar. 2, 2019	CSU Bakersfield





Grand Canyon University Arena is Phoenix's premier midsized indoor venue and serves as the primary home of Lopes men's and women's basketball and men's and women's volleyball teams as well as a wide assortment of university-sponsored and outside events.

GCU ARENA & THE HAVOCS

The arena has provided the Lopes a definitive home-court advantage since opening its doors before the 2011-12 basketball season. With a seating capacity of 7,000 and a prime location on campus, the venue is regularly packed to the rafters with students and fans, providing an electric atmosphere ripe for success. Since its opening, the men's basketball team has been dominant in the arena, posting an overall record of 158-40 (.798), including six seasons of at least 15 wins.

GCU Arena hit new levels in 2018-19. With an average crowd of

7,170 fans, GCU Arena was the fullest venue in college basketball with a percent capacity of 102.42%.

Home attendance has tripled since the arrival of the arena, with a per-game average of over 7,100 fans coming through the doors in 2018-19. While crowds of over 7,000 used to represent milestones, it has become a common occurrence at GCU Arena. All but two nonconference games were filled above the arena's 7,000-seat capacity in the 2018-19 season.

The facility originally broke ground in the summer of 2010 and was completed before the start of the following basketball season. It is owned and operated by the university.



The Havocs are some of the most dedicated and rowdy fans in all of collegiate sports. Often 3,500 students strong, they turn GCU athletic venues into some of the rowdiest environments in all of college sports.

Known for their constant energy, support and pride, the Havocs support and encourage GCU athletic teams, promote school spirit and build Lope pride.

Tabbed as the "Biggest Party in College Basketball," the Havocs bring the noise and excitement every game with different cheers and chants to give every team a competitive advantage when playing at home. In 2018, GCU Arena was ranked 22nd in the country for best college basketball atmospheres, and was quoted as "easily one of the rowdiest fan bases in the entire country.".



The Havocs mission is is to be the most spirited, energetic and disruptive student section in the country. Havocs strive to create the most unique game day experience in college basketball and a sense of camaraderie for all students.

The Havocs cheer at more than just home events, sending droves of students to rival New Mexico State and to the WAC Tournament in Las Vegas. The support has garnered national attention over the past five years including being featured on ESPN's Scott Van Pelt's SportsCenter show.



WHAT THEY'RE SAYING

"In college basketball, in my 40-plus years, this was the toughest crowd I've ever faced. Awesome ... you've got something special here. Really special."

- Rick Pitino, Hall of Fame coach

"GCU created college basketball's rowdiest secret with stunning quickness ... home to possibly the best student section in college basketball. Duke has the Cameron Crazies. Kansas has the Phog. GCU has the Havocs."

- Andrew Joseph, USA Today

"This is not a college basketball game. It's a Miami nightclub in the desert."

- Myron Medcalf, ESPN.com

"The Havocs are the biggest party in college basketball." - SB Nation







» A FAMILY COACHING TRADITION

Basketball is ingrained in the family tree of Bryce Drew. Between Bryce, his brother, Scott, and their father, Homer, the trio is a part of the second-winningest family coaching tree in college basketball history.

ALL-TIME NCAA VICTORIES BY FAMILY

Rank	Family	Wins
1	lba	1,632
2	Drew	1,308
3	Sutton	1,173
4	Bartow	1.023
5	Knight	982
6	Meyer	950
7	Thompson	942
8	Pitino	905
9	Bennett	900
10	Van Brea Kolff	674

Homer was a head coach for 34 seasons including 22 at Valparaiso. He won 640 games and is a member of the College Basketball Hall of Fame.

Scott was an assistant under Homer at Valpo before taking the reins at Baylor in 2003. He is one of the top-20 longest tenured head coaches in D-I men's basketball, leading the Bears to the 2021 National Championship in what some characterized as one of the greatest rebuilds in sports history. Scott has 440 wins.

Bryce played under both Homer (head coach) and Scott (assistant coach) at Valpo before taking over the program in 2011 and accumulating 124 wins in five seasons. Add 40 more at Vanderbilt plus his time at GCU and Bryce has 228 as a head coach.

FATHER/SON D-I COACHES

Current Coach	School	Father	Current Coach	School	Father
Brian Barone	SIU Edwardsville	Tony	Kevin Kruger	UNLV	Lon
Tony Bennett	Virginia	Dick	Dan Monson	Long Beach State	Don
Jeff Capel III	Pitt	Jeff II	Eric Musselman	Arkansas	Bill
Kermit Davis Jr.	Ole Miss	Kermit	Ryan Odom	Utah State	Dave
Bryce Drew	Grand Canyon	Homer	Richard Pitino	New Mexico	Rick
Scott Drew	Baylor	Homer	Will Ryan	Green Bay	Bo
Baker Dunleavy	Quinnipiac	Mike	G.G. Smith	High Point	Tubby
Brian Dutcher	San Diego State	Jim	Kevin Willard	Seton Hall	Ralph



» NBA EXPERIENCE

Drew played six NBA seasons after being drafted 16th overall by the Houston Rockets in 1998, where he started 41 games in 2000-01. In 1999, the NBA awarded him with the Henry P. Iba Citizen Athlete Award for sportsmanship.

The 6-foot-3 point guard, who also played for the Chicago Bulls and New Orleans Hornets, was known for his perimeter shot (37% 3-point shooting).

He is one of 23 active Division I head coaches to play in the NBA.

D-I COACHES WITH NBA EXPERIENCE

Coach	School	Coach	School
Steve Alford	Nevada	Bobby Hurley	Arizona State
Speedy Claxton	Hofstra	Mark Madsen	Utah Valley
Hubert Davis	North Carolina	Aaron McKie	Temple
Johnny Dawkins	Central Florida	Kenny Payne	Louisville
Juan Dixon	Coppin State	Lorenzo Romar	Pepperdine
Bryce Drew	Grand Canyon	Jerry Stackhouse	Vanderbilt
Kim English	George Mason	Rod Strickland	Long Island
Patrick Ewing	Georgetown	Reggie Theus	Bethune-Cookman
Penny Hardaway	Memphis	Darrell Walker	Little Rock
Steven Henson	UTSA	Mo Williams	Jackson State
Fred Hoiberg	Nebraska	Mike Woodson	Indiana
Juwan Howard	Michigan		



» POWER 5 PEDIGREE

Not only did GCU hire Bryce Drew who came with his own Power 5 experience, Drew in turn assembled an assistant coaching staff that all come with Power 5 experience. In fact, all three assistant's most recent college jobs were at the P5 level.



ASSISTANT COACH POWER 5 RESUMES

Coach	Power 5 Stops
Jamall Walker	Illinois (2012-20)
Ed Schilling	UCLA (2013-17), Indiana (2017-19)
Casey Shaw	Vanderbilt (2016-19)



RECORD WHEN

GAME TYPE	2023-24	UNDER DREW	D1 ERA
Home		00.0	129-38
Road		16-11	49-57
Neutral site		9-7	22-18
Overtime games		2-0	
AT THE HALF	2023-24	UNDER DREW	D1 ERA
Looding		49-8	161-31
Trailing		12-17	32-80
Tied		4-2	10-5
WHEN SCORING	2023-24	UNDER DREW	D1 ERA
Less than 60 points		4-8	6-36
60-69 points		10-11	35-43
70-79 points		19-7	70-28
8N-89 noints		21-0	62-7
9N_99 noints		6-0	21-0
100+ points		4-0	
SCORING MARGIN	2023-24	UNDER DREW	D1 ERA
1-5 points		18-14	52-45
6-9 points		7-2	28-18
10-15 points		16-6	51-27
16+ points		25-3	70-20
REBOUNDING	2023-24	UNDER DREW	D1 ERA
Less than 20 rebounds		0-1	2-3
20-24 rebounds		0-0	2-13
25-29 rebounds		4-3	19-25
30-34 rebounds		13-5	48-32
35-39 rebounds		17-9	56-27
40-49 rebounds		23-3	60-10
50+ rehounds		9-2	15-2
SHOOTING PERCENTAGE	2023-24	UNDER DREW	D1 ERA
GCU shoots better than opponent		56-7	165-23
0011		6-19	32-88
Same shooting percentage		Π_N	1-0
GCU shoots 50%+		28-1	73-8
GCU shoots 45-49.9%		21-4	60-16
GCU shoots 40-44.9%		11-8	47-37
GCU shoots under 40%		4-14	20-55
TURNOVERS	2023-24	UNDER DREW	D1 ERA
GCU has fewer than opponent		24-5	105-34
0011 k		28-13	71-62
Same number of turnovers		8-7	19-18
FOULS	2023-24	UNDER DREW	D1 ERA
GCU has fewer than opponent		37-6	140-38
GCU has more than opponent		25-18	46-67
Same number of fouls		2-2	15-10
MISCELLANEOUS	2023-24	UNDER DREW	D1 ERA
Record coming off a win		45-20	129-69
Pocord coming off a loss		17-7	68-40

GCU HIGHS	
Points	
Field goals made	
Field goal attempts	
Field goal percentage	
3-pointers made	
3-pointers attempted	
Free throws made	
Free throws attempted	
Free throw percentage	
Rebounds	
Assists	
Steals	
Blocked shots	

Turnovers	
Fouls	
GCU LOWS	
Points	
Field goals made	
Field goal attempts	
Field goal percentage	
3-pointers made	
3-pointers attempted	
Free throws made	
Free throws attempted	
Free throw percentage	
Rebounds	
Assists	
Steals	
Blocked shots	
Turnovers	
Fouls	
Fouls OPPONENT HIGHS	
OPPONENT HIGHS Points	
OPPONENT HIGHS Points Field goals made	
OPPONENT HIGHS Points Field goals made Field goal attempts	
OPPONENT HIGHS Points Field goals made Field goal attempts Field goal percentage	
OPPONENT HIGHS Points Field goals made Field goal attempts Field goal percentage 3-pointers made	
OPPONENT HIGHS Points Field goals made Field goal attempts Field goal percentage 3-pointers made 3-pointers attempted	
OPPONENT HIGHS Points Field goals made Field goal attempts Field goal percentage 3-pointers made 3-pointers attempted Free throws made	
OPPONENT HIGHS Points Field goals made Field goal attempts Field goal percentage 3-pointers made 3-pointers attempted	
OPPONENT HIGHS Points Field goals made Field goal attempts Field goal percentage 3-pointers made 3-pointers attempted Free throws made Free throws attempted Free throws attempted Free throw percentage	
OPPONENT HIGHS Points Field goals made Field goal attempts Field goal percentage 3-pointers made 3-pointers attempted Free throws made Free throws attempted Free throws attempted Free throw percentage	
OPPONENT HIGHS Points Field goals made Field goal attempts Field goal percentage 3-pointers made 3-pointers attempted Free throws made Free throws attempted Free throw percentage Rebounds Accients	
OPPONENT HIGHS Points Field goals made Field goal attempts Field goal percentage 3-pointers made 3-pointers attempted Free throws made Free throws attempted Free throw percentage Rebounds Assists	
OPPONENT HIGHS Points Field goals made Field goal attempts Field goal attempts Field goal percentage 3-pointers made 3-pointers attempted Free throws made Free throws attempted Free throw percentage Rebounds Assists Steals Pluced obstre	
OPPONENT HIGHS Points Field goals made Field goal attempts Field goal percentage 3-pointers made 3-pointers attempted Free throws made Free throws attempted Free throw percentage Rebounds Assists Steals Blocked shots	
OPPONENT HIGHS Points Field goals made Field goal attempts Field goal attempts Field goal percentage 3-pointers made 3-pointers attempted Free throws attempted Free throws attempted Free throw percentage Rebounds Assists Steals Blocked shots Turnovers	
OPPONENT HIGHS Points Field goals made Field goal attempts Field goal attempts Field goal percentage 3-pointers made 3-pointers attempted Free throws made Free throws attempted Free throw percentage Rebounds Assists Steals Blocked shots Turnovers Fouls	
OPPONENT HIGHS Points Field goals made Field goal attempts Field goal attempts Field goal percentage 3-pointers made 3-pointers attempted Free throws attempted Free throws attempted Free throw percentage Rebounds Assists Steals Blocked shots Turnovers	
OPPONENT HIGHS Points Field goals made Field goal attempts Field goal attempts Field goal percentage 3-pointers made 3-pointers attempted Free throws made Free throws attempted Free throw percentage Rebounds Assists Steals Blocked shots Turnovers Fouls OPPONENT LOWS Points	
OPPONENT HIGHS Points Field goals made Field goal attempts Field goal attempts Field goal percentage 3-pointers made 3-pointers attempted Free throws made Free throws attempted Free throw percentage Rebounds Assists Steals Blocked shots Turnovers Fouls OPPONENT LOWS Points Lidd ende made	
OPPONENT HIGHS Points Field goals made Field goal attempts Field goal attempts Field goal percentage 3-pointers made 3-pointers attempted Free throws made Free throws attempted Free throw percentage Rebounds Assists Steals Blocked shots Turnovers Fouls OPPONENT LOWS Points Field goals made	
OPPONENT HIGHS Points Field goals made Field goal attempts Field goal attempts Field goal percentage 3-pointers made 3-pointers attempted Free throws made Free throws attempted Free throw percentage Rebounds Assists Steals Blocked shots Turnovers Fouls OPPONENT LOWS Points Field goals made Field goal stempts	
OPPONENT HIGHS Points Field goals made Field goal attempts Field goal attempts Field goal attempted 3-pointers made 3-pointers attempted Free throws made Free throws attempted Free throw percentage Rebounds Assists Steals Blocked shots Turnovers Fouls OPPONENT LOWS Points Field goals made Field goal attempts Field goal attempts Field goal attempts Field goal percentage	
OPPONENT HIGHS Points Field goals made Field goal attempts Field goal percentage 3-pointers made 3-pointers attempted Free throws made Free throws attempted Free throw percentage Rebounds Assists Steals Blocked shots Turnovers Fouls OPPONENT LOWS Points Field goals made Field goal stempts Field goal stempts Field goal stempts Field goal stempts Field goal percentage 3-pointers made	
OPPONENT HIGHS Points Field goals made Field goal attempts Field goal attempts Field goal attempted 3-pointers made 3-pointers attempted Free throws made Free throws attempted Free throw percentage Rebounds Assists Steals Blocked shots Turnovers Fouls OPPONENT LOWS Points Field goals made Field goal attempts Field goal stempts Field goal stempts Field goal percentage 3-pointers made 3-pointers made 3-pointers made	
OPPONENT HIGHS Points Field goals made Field goal attempts Field goal attempts Field goal attempted 3-pointers made 3-pointers attempted Free throws made Free throws attempted Free throw percentage Rebounds Assists Steals Blocked shots Turnovers Fouls OPPONENT LOWS Points Field goal smade Field goal attempts Field goal percentage 3-pointers made 3-pointers made	
OPPONENT HIGHS Points Field goals made Field goal attempts Field goal attempts Field goal attempted 3-pointers made 3-pointers attempted Free throws made Free throws attempted Free throw percentage Rebounds Assists Steals Blocked shots Turnovers Fouls OPPONENT LOWS Points Field goal stempts Field goal attempts Field goal attempted Free throws made Free throws attempted	
OPPONENT HIGHS Points Field goals made Field goal attempts Field goal attempts Field goal attempted 3-pointers made 3-pointers attempted Free throws made Free throw percentage Rebounds Assists Steals Blocked shots Turnovers Fouls OPPONENT LOWS Points Field goals made Field goals made Field goals made Sield goals made Field goal attempts Field goals made Field goal stempted Field goals made Field goal stempted Field goals made F	
OPPONENT HIGHS Points Field goals made Field goal attempts Field goal attempts Field goal attempted 3-pointers made 3-pointers attempted Free throws made Free throw percentage Rebounds Assists Steals Blocked shots Turnovers Fouls OPPONENT LOWS Points Field goals made Field goals made Field goals made Sield goals made Field goal attempts Field goals made Field goal stempted Field goals made Field goal stempted Field goals made F	
OPPONENT HIGHS Points Field goals made Field goal attempts Field goal attempts Field goal percentage 3-pointers attempted Free throws attempted Free throw percentage Rebounds Steals Blocked shots Turnovers Fouls OPPONENT LOWS Points Field goal attempts Field goal attempted Free throws made Free throws made Free throws the field Free throws made Free throws made Free throws made Rebounds	
OPPONENT HIGHS Points Field goals made Field goal attempts Field goal attempts Field goal percentage 3-pointers attempted Free throws made Free throws attempted Field goal percentage Rebounds Steals Blocked shots Turnovers Fouls OPPONENT LOWS Points Field goal made Field goal smade Field goal s	
OPPONENT HIGHS Points Field goals made Field goal attempts Field goal attempts Field goal percentage 3-pointers attempted Free throws made Free throws attempted Field goal percentage Rebounds Steals Blocked shots Turnovers Fouls OPPONENT LOWS Points Field goal made Field goal smade Field goal s	
OPPONENT HIGHS Points Field goals made Field goal attempts Field goal attempts Field goal percentage 3-pointers attempted Free throws made Free throws attempted Field goal percentage Rebounds Steals Blocked shots Turnovers Fouls OPPONENT LOWS Points Field goal made Field goal smade Field goal s	

SUPERLATIVES

Fouls



TEAM

Scored 90+ points	vs. Park (111), 2/21/23	Won game decided by one point	vs. San Francisco (W 49-48), 12/18/21
Scored 90+ points (WAC)	vs. Abilene Christian (94), 2/17/23	Lost game decided by one point	vs. UTRGV (L 77-76), 2/15/23
Scored 100+ points	vs. Park (111), 2/21/23	Two consecutive games decided by one point	Never happened
Scored 100+ points (WAC)	at California Baptist (103), 2/8/20	Two consecutive games decided by five points or less	
Scored 110+ points	vs. Park (111), 2/21/23	Three consecutive games decided by five points or le	
Scored 110+ points (WAC)	Never happened	Came back from 15-point deficit	vs. Montana State (19), 11/7/22
		Came back from 18-point deficit	vs. Montana State (19), 11/7/22
Scored less than 50 points	vs. Wichita State (43), 11/21/22	Came back from 20-point deficit	vs. CSU Bakersfield (20), 2/8/14
Scored less than 50 points (WAC)	at Stephen F. Austin (46), 1/20/22		
		Pulled down 45 rebounds	vs. Park (59), 2/21/23
Allowed 90+ points	at Utah Valley (92), 2/22/20	Pulled down 50 rebounds	vs. Park (59), 2/21/23
Allowed 90+ points (WAC)	at Utah Valley (92), 2/22/20	Pulled down 55 rebounds	vs. Park (59), 2/21/23
Allowed 100+ points	vs. Nebraska-Omaha (108), 12/13/15		
Allowed 100+ points (WAC)	Never happened	Back-to-back 50 rebound games vs. Missis	sippi Valley St. & at Ariz. St., 12/4-9/2021
Allowed less than 45 points	vs. Park (38), 2/21/23	Out-rebounded opponent by 15+	vs. Park (+27), 2/21/23
Allowed less than 45 points (WAC)	vs. Sam Houston (41), 2/26/22	Out-rebounded opponent by 20+	vs. Park (+27), 2/21/23
		Out-rebounded opponent by 25+	vs. Park (+27), 2/21/23
Shot 60% from the field	vs. Abilene Christian (66.7%), 2/17/23		V3. Fulk (*27), 2721720
Shot 65% from the field	vs. Abilene Christian (66.7%), 2/17/23	Won an overtime game	at Sam Houston (OT), 1/5/23
Shot 70% from the field	vs. Bethesda (70.0%), 1/15/21	Lost an overtime game	at Seattle U (OT), 3/9/19
Shot less than 30% from the field	vs. Wichita State (27.1%), 11/21/22	Won an overtime game (WAC)	at Sam Houston (OT), 1/5/23
		Lost an overtime game (WAC)	at Seattle U (OT), 3/9/19
Allowed 60% shooting	at Tarleton (61.5%), 1/28/23	Played two overtimes	at Boise State (20T), 12/13/17
Allowed 65% shooting	Never happened	Played consecutive overtime games	
Allowed 30% or less shooting	vs. Park (22.7%), 2/21/23		Never happened
		Committed 20. turnovoro	at Sam Houston (25), 1/5/23
Allowed 25% or less shooting	vs. Park (22.7%), 2/21/23	Committed 20+ turnovers	
		Committed less than 10 turnovers	vs. Sam Houston (9), 3/10/23
Shot 90%+ from FT line (min. 10 FTA)	at Wyoming (94.1%, 16-17), 12/3/22	Committed less than 8 turnovers	at Southern Utah (7), 3/1/23
Shot 100% from FT line (min. 10 FTA)	vs. Northern Arizona (100%, 11-11), 3/28/15	Committed less than 5 turnovers	vs. Montana State (4), 11/19/19
Shot below 50% from FT line (min. 10 FTA)	at Utah Tech (45.0%, 9-20), 3/3/23		
			Seattle U (WAC Tourn.) (55 in 2nd), 3/9/23
Attempted 40 free throws	vs. Nebraska-Omaha (40), 12/13/15	Scored 50+ in a half vs. S	Seattle U (WAC Tourn.) (55 in 2nd), 3/9/23
Attempted five or less free throws	vs. Utah Valley (3), 3/5/21		
Made 30 free throws	vs. Nebraska-Omaha (31), 12/13/15		
Made 10 3-pointers	vs. Southern Utah (WAC Tourn.) (13), 3/11/23		
Made 12 3-pointers	vs. Southern Utah (WAC Tourn.) (13), 3/11/23		
Made 15 3-pointers	vs. Sam Houston (WAC Tourn.) (16), 3/10/23		
Made 16 3-pointers	vs. Sam Houston (WAC Tourn.) (16), 3/10/23		
Made 17 3-pointers	vs. Park (21), 2/21/23		
Scored 90+ in consecutive games	vs. Abilene Christian / Park, 2/17-21/23		
Scored 90+ in three consecutive games	at Chicago St., vs CBU, vs ENMU 2/16-27/19		
Scored 100+ in consecutive games	Never happened		
Won game by 30 points or more	vs. Park (73), 2/21/23		
Won game by 35 points or more	vs. Park (73), 2/21/23		
Won game by 40 points or more	vs. Park (73), 2/21/23 vs. Park (73), 2/21/23		
Won game by 45 points or more	vs. Park (73), 2/21/23 vs. Park (73), 2/21/23		
Won game by 50 points or more	vs. Park (73), 2/21/23 vs. Park (73), 2/21/23		
	v3. Turk (70), 2/21/20		
Lost game by 30 points or more	vs. New Mexico State (WAC Final) (32), 3/16/19		
Lost game by 40 points or more	at Louisville (48), 12/5/15		



INDIVIDUAL

IN ANY GAME	IN A CONFERENCE GAME
Scored 25 Points Ray Harrison, 31, 3/11/23, vs. Southern Utah (WAC Tourn.)	Scored 25 Points Ray Harrison, 25, 3/3/23, at Utah Tech
Scored 30 Points Ray Harrison, 31, 3/11/23, vs. Southern Utah (WAC Tourn.)	Scored 30 Points Ray Harrison, 38, 1/18/23, vs. Utah Tech
Scored 35 Points Gabe McGlothan, 35, 3/9/23, vs. Seattle U (WAC Tourn.)	Scored 35 Points Ray Harrison, 38, 1/18/23, vs. Utah Tech
Scored 40 Points DeWayne Russell, 42, 12/3/16, vs. Louisville	Scored 40 Points never happened
Scored 20 points in a half Ray Harrison, 20, 3/11/23, vs. Southern Utah (WAC Tourn.)	Scored 20 points in a half Michael Finke, 24, 2nd, 3/2/19 vs. CSU Bakersfield
Scored 25 points in a half Michael Finke, 27, 2nd, 2/27/19 vs. Eastern New Mexico	Scored 25 points in a half never happened
Two players had 20 points Harrison (31) & McGlothan (21), 3/11/23 vs. Southern Utah	Two players had 20 points Harrison (27), McMillian (21), McGlothan (20), 2/17/23 vs. ACU
Two players had 25 pointsM. Finke (38) and Johnson (25), 2/27/19, vs. Eastern N.M.	Two players had 25 pointsGarrison (31) and Larson (27), 2/27/14, vs. Kansas City
Three players had 20 points Harrison (27), McMillian (21), McGlothan (20), 2/17/23 vs. ACU	Three players had 20 pointsHarrison (27), McMillian (21), McGlothan (20), 2/17/23 vs. ACU
Scored 20 points in two straight games Ray Harrison (3), 3/1/23 - 3/7/23	Scored 20 points in two straight games Ray Harrison (2), 3/1/23 - pres.
Scored 20 points in three straight games Ray Harrison (3), 3/1/23 - 3/7/23	Scored 20 points in three straight games Carlos Johnson (3), 1/19/19 - 2/2/19
Scored 20 points in four straight games Alessandro Lever (4), 1/18/18 - 1/27/18	Scored 20 points in four straight games never happened
Scored 20 points in five straight games never happened	Scored 20 points in five straight games never happened
Scored 30 points in two straight games Carlos Johnson (2), 3/13/19 - 3/14/19	Scored 30 points in two straight games never happened
Double figures in 10 straight games Ray Harrison (21), 11/26/22 - 2/17/23	Double figures in 10 straight games Ray Harrison (14), 12/29/22 - 2/17/23
Double figures in 15 straight gamesRay Harrison (21), 11/26/22 - 2/17/23	Double figures in 15 straight gamesCarlos Johnson (18), 2/16/19 - 2/27/20
Double figures in 20 straight games Ray Harrison (21), 11/26/22 - 2/17/23	Double figures in 20 straight games never happened
Double figures in 30 straight gamesDeWayne Russell (33), 3/1/16 - 3/4/17	
Five players scored in double figures vs. Park (5), 2/21/23	Five players scored in double figures vs. Utah Valley (5), 1/21/23
Six players scored in double figures vs. Benedictine Mesa (6), 11/26/22	Six players scored in double figures never happened
Four players scored 15 or more points at California Baptist (4), 2/8/20	Four players scored 15 or more points at California Baptist (4), 2/8/20
Double-double Gabe McGlothan (35p/10r), 3/9/23, vs. Seattle U (WAC Tourn.)	Double-double Gabe McGlothan (12p/10r), 2/24/23, vs. Seattle U
Double-double (points / assists) Casey Benson, 1/23/18, 12p/10a, vs. William Jessup	Double-double (points / assists) DeWayne Russell, 1/7/17, 21p/11a, vs. Utah Valley
Double-double in two straight games Gabe McGlothan (2), 12/17/22-12/20/22 Duble-double in two straight games Asking Midbased (F), 1/02/02, 20/02/02	Double-double in two straight games Gabe McGlothan (2), 2/26/22-3/3/22 Double-double in two straight games A bins Midtaced (2), 1/21/21, 2/27/21
Double-double in three straight gamesAsbjørn Midtgaard (5), 1/31/21-2/27/21Double-double in four straight gamesAsbjørn Midtgaard (5), 1/31/21-2/27/21	Double-double in three straight games Asbjørn Midtgaard (5), 1/31/21-2/27/21
	Double-double in four straight gamesAsbjørn Midtgaard (5), 1/31/21-2/27/21Two players with double-doubleMidtgaard (14/11) & Lever (19/10), 2/20/21, vs. CBU
Two players with double-doubleMidtgaard (14/11) & Lever (19/10), 2/20/21, vs. CBUTriple-doublenever happened	Triple-double never happened
Triple-double never happened	
20 points, 10 rebounds Gabe McGlothan (35p/10r), 3/9/23, vs. Seattle U (WAC Tourn.)	20 points, 10 rebounds Gabe McGlothan (27p/11r), 2/15/23, vs. UTRGV
30 points, 10 rebounds Gabe McGlothan (35p/10r), 3/9/23, vs. Seattle U (WAC Tourn.)	30 points, 10 rebounds Alessando Lever, 2/20/18, 30p/10r, vs. Seattle U
20 points, 10 assists DeWayne Russell, 21p/11a, 1/7/17 vs. Utah Valley	20 points, 10 assists DeWayne Russell, 21p/11a, 1/7/17 vs. Utah Valley
Made 10 FG in a game Ray Harrison (10), 3/11/23 vs. Southern Utah (WAC Tourn.)	Made 10 FG in a game Ray Harrison (10), 3/1/23 at Southern Utah
Made 12 FG in a game Gabe McGlothan (13), 3/9/23 vs. Seattle U (WAC Tourn.)	Made 12 FG in a game Gabe McGlothan (12), 2/15/23 vs. UTRGV
Made 15 FG in a game Michael Finke (16) 2/14/19, at Kansas City	Made 15 FG in a game Michael Finke (16) 2/14/19, at Kansas City
Attempted 15 FG in a game Ray Harrison (18), 3/11/23 vs. Southern Utah (WAC Tourn.)	Attempted 15 FG in a game Ray Harrison (17), 3/3/23 at Utah Tech
Attempted 17 FG in a game Ray Harrison (18), 3/11/23 vs. Southern Utah (WAC Tourn.)	Attempted 17 FG in a game Ray Harrison (17), 3/3/23 at Utah Tech
Attempted 20 FG in a game Gabe McGlothan (20), 3/9/23 vs. Seattle U (WAC Tourn.)	Attempted 20 FG in a gameRay Harrison (20), 2/11/23, at Seattle U
Made five 3-pointers in a game Harrison & Baumann (5), 3/11/23, vs. Seattle U (WAC Tourn.)	Made five 3-pointers in a game Chance McMillian (6), 2/4/23, vs. Stephen F. Austin
Made six 3-pointers in a game Kobe Knox (6), 3/10/23, vs. Seattle U (WAC Tourn.)	Made six 3-pointers in a game Chance McMillian (6), 2/4/23, vs. Stephen F. Austin
Made seven 3-pointers in a game Ray Harrison (7), 1/18/23, vs. Utah Tech	Made seven 3-pointers in a game Ray Harrison (7), 1/18/23, vs. Utah Tech
Made eight 3-pointers in a game Josh Braun (9), 2/23/17, vs. Chicago State	Made eight 3-pointers in a game Josh Braun (9), 2/23/17, vs. Chicago State
Made nine 3-pointers in a game Josh Braun (9), 2/23/17, vs. Chicago State	Made nine 3-pointers in a game Josh Braun (9), 2/23/17, vs. Chicago State
Attempted 10 3-pointers in a game Walter Ellis (12), 2/21/23 vs. Park	Attempted 10 3-pointers in a game Holland Woods II (10), 2/4/21, vs. Seattle U
Attempted 12 3-pointers in a gameWalter Ellis (12), 2/21/23 vs. Park	Attempted 12 3-pointers in a game Josh Braun (19), 2/23/17, vs. Chicago State







		IDUAL	
	N ANY GAME		NFERENCE GAME
Made a 3-pointer in 10 straight game		Made a 3-pointer in 10 straight games	Jovan Blacksher Jr. (10), 2/19/21 – 1/22/2
Made a 3-pointer in 15 straight game		Made a 3-pointer in 15 straight games	Josh Braun (22), 2/27/16 – 1/20/18
Made a 3-pointer in 20 straight game		Made a 3-pointer in 20 straight games	Josh Braun (22), 2/27/16 – 1/20/18
Made 10 free throws	Ray Harrison (10), 3/7/23, vs. UT Arlington	Made 10 free throws	Ray Harrison (10), 2/17/23, vs. Abilene Christiai
Made 15 free throws	Josh Braun (17), 1/16/16 vs. Utah Valley	Made 15 free throws	Josh Braun (17), 1/16/16 vs. Utah Valle
Made 16 free throws	Josh Braun (17), 1/16/16 vs. Utah Valley	Made 16 free throws	Josh Braun (17), 1/16/16 vs. Utah Valle
Made 17 free throws	Josh Braun (17), 1/16/16 vs. Utah Valley	Made 17 free throws	Josh Braun (17), 1/16/16 vs. Utah Valle
	Lever (17), 3/8/18, vs UMKC (WAC Quarter) Attempted 18	Attempted 15 free throws	Alessandro Lever (15), 2/22/18, vs. Seattle
free throws	Josh Braun (19), 1/16/16 vs. Utah Valley	Attempted 18 free throws	Josh Braun (19), 1/16/16 vs. Utah Valle
Attempted 19 free throws	Josh Braun (19), 1/16/16 vs. Utah Valley	Attempted 19 free throws	Josh Braun (19), 1/16/16 vs. Utah Valle
Attempted 20 free throws	Jerome Garrison (20), 1/23/14 vs. Idaho	Attempted 20 free throws	Jerome Garrison (20), 1/23/14 vs. Idah
12 rebounds Yvan	Ouedraogo (13), 3/11/23 vs. Southern Utah (WAC Tourn.)	12 rebounds	Gabe McGlothan (12), 2/4/23 vs. Stephen F. Austi
	Ouedraogo (13), 3/11/23 vs. Southern Utah (WAC Tourn.)	13 rebounds	Gabe McGlothan (12), 2/4/20 vs. Stephen 1: Austri Gabe McGlothan (13), 1/5/23 at Sam Housto
14 rebounds	Gabe McGlothan (18), 11/22/22 vs. Northern Iowa	14 rebounds	Asbjørn Midtgaard (16), 2/27/21 at Seattle L
15 rebounds	Gabe McGlothan (18), 11/22/22 vs. Northern Iowa	15 rebounds	Asbjørn Midtgaard (16), 2/27/21 at Seattle I Asbjørn Midtgaard (16), 2/27/21 at Seattle I
16 rebounds	Gabe McGlothan (18), 11/22/22 vs. Northern Iowa	16 rebounds	Asbjørn Midtgaard (16), 2/27/21 at Seattle l
20 rebounds	Killian Larson (20), 2/22/14 at Idaho	20 rebounds	Killian Larson (20), 2/22/14 at Idah
40 J J J J J J J			
10 rebounds in a half	Yvan Ouedraogo (11, 2nd), 12/18/21 vs. San Francisco	10 rebounds in a half	Trey Drechsel (10, 1st), 1/5/19, vs Seattle I
11 rebounds in a half	Yvan Ouedraogo (11, 2nd), 12/18/21 vs. San Francisco	11 rebounds in a half	Killian Larson (12, 2nd), 1/30/14, vs Chicago State
	sbjørn Midtgaard (12, 2nd), 11/25/20 vs. Grambling State	12 rebounds in a half	Killian Larson (12, 2nd), 1/30/14 , vs Chicago State
13 rebounds in a half	never happened	13 rebounds in a half	never happened
10+ rebounds in two straight games	Gabe McGlothan (4), 12/17/22 – 1/5/23	10+ rebounds in two straight games	Gabe McGlothan (3), 12/29/22 – 1/5/23
10+ rebounds in three straight games		10+ rebounds in three straight games	Asbjørn Midtgaard (5), 1/30/21 – 2/27/21
10+ rebounds in four straight games	Gabe McGlothan (4), 12/17/22 – 1/5/23	10+ rebounds in four straight games	Asbjørn Midtgaard (5), 1/30/21 – 2/27/21
Two players had 10 rebounds	Midtgaard (11) & Lever (10), 2/19/21 vs. CBU	Two players had 10 rebounds	Midtgaard (11) & Lever (10), 2/19/21 vs. CBL
Three players had 10 rebounds	never happened	Three players had 10 rebounds	never happened
	Ray Harrison (8), 3/11/23 vs. Southern Utah (WAC Tourn.)	6 assists	Ray Harrison (7), 3/3/23, at Utah Tech
7 assists	Ray Harrison (8), 3/11/23 vs. Southern Utah (WAC Tourn.)	7 assists	Ray Harrison (7), 3/3/23, at Utah Tech
8 assists	Ray Harrison (8), 3/11/23 vs. Southern Utah (WAC Tourn.)	8 assists	Jovan Blacksher Jr. (9), 3/5/21 vs. Utah Valley
9 assists	Jovan Blacksher Jr. (9), 3/5/21 vs. Utah Valley	9 assists	Jovan Blacksher Jr. (9), 3/5/21 vs. Utah Valle
10 assists	Jovan Blacksher Jr. (10), 11/19/19, vs. Montana State	10 assists	DeWayne Russell (11), 1/7/17, vs. Utah Valle
11 assists	DeWayne Russell (11), 1/7/17, vs. Utah Valley	11 assists	DeWayne Russell (11), 1/7/17, vs. Utah Valle
12 assists	DeWayne Russell (12), 12/13/15 vs. Nebraska-Omaha	12 assists	never happener
7+ assists in two straight games	Jovan Blacksher Jr. (2), 2/27/21 – 3/5/21	7+ assists in two straight games	Jovan Blacksher Jr. (2), 2/27/21 – 3/5/21
Two players with 5+ assists	Harrison (8) & McMillian (6), 3/11/23, vs. Southern Utah (WAC Tourn).	Two players with 5+ assists	Woods II & Blacksher Jr. (5), 3/5/22 vs. Dixie State
4 blocks	Isaiah Carr (4), 2/21/23 vs. Park	4 blocks	Kobe Knox (5), 2/15/23 vs. UTRG\
5 blocks	Kobe Knox (5), 2/15/23 vs. UTRGV	5 blocks	Kobe Knox (5), 2/15/23 vs. UTRG
6 blocks	never happened	6 blocks	never happened
5 steals	Jovan Blacksher Jr. (7), 11/18/22 vs. Grambling State	4 steals	Jovan Blacksher Jr. (4), 1/29/22 at New Mexico Stat
6 steals	Jovan Blacksher Jr. (7), 11/18/22 vs. Grambling State	5 steals	Gerard Martin (5), 2/2/109 at CSU Bakersfield
7 steals	Jovan Blacksher Jr. (7), 11/18/22 vs. Grambling State	6 steals	never happened
Played every minute	Alessandro Lever (40), 2/20/20 at Seattle U	Played every minute	Alessandro Lever (40), 2/20/20 at Seattle L
Fouled out	Walter Ellis, 2/17/23, vs. Abilene Christian	Fouled out	Walter Ellis, 2/17/23, vs. Abilene Christian
The algorithm food and			

GCULOPES.COM

Two players fouled out

Three players fouled out



Two players fouled out

Three players fouled out

Ray Harrison & Gabe McGlothan, 1/21/23, vs. Utah Valley

McGlothan, Ellis, McMillian, Zdor, 1/29/22, at NM State



Ray Harrison & Gabe McGlothan, 1/21/23, vs. Utah Valley

McGlothan, Ellis, McMillian, Zdor, 1/29/22, at NM State



Scored at least... (game)

81	82	83	84	85	86	87	88	89	90	91	92	93	94	95	96	97	98	99	100
3/11/23	3/11/23	3/11/23	3/11/23	2/21/23	2/21/23	2/21/23	2/21/23	2/21/23	2/21/23	2/21/23	2/21/23	2/21/23	2/21/23	2/21/23	2/21/23	2/21/23	2/21/23	2/21/23	2/21/23
vs. SUU	vs. SUU	vs. SUU	vs. SUU	vs. PARK															
84	84	84	84	111	111	111	111	111	111	111	111	111	111	111	111	111	111	111	111
101	102	103	104	105	106	107	108	109	110	111	112	113	114	115	116	117	118	119	120
2/21/23	2/21/23	2/21/23	2/21/23	2/21/23	2/21/23	2/21/23	2/21/23	2/21/23	2/21/23	2/21/23	1/15/21	1/15/21	1/15/21	1/15/21	1/15/21	1/15/21	1/15/21	1/15/21	1/15/21
vs. PARK	vs. PARK	vs. PARK	vs. PARK	vs. PARK	vs. PARK	vs. PARK	vs. PARK	vs. PARK	vs. PARK	vs. PARK	vs. BETH								
111	111	111	111	111	111	111	111	111	111	111	121	121	121	121	121	121	121	121	121
Scored a	Scored at least (first half)																		
45	46	47	48	49	50	51	52	53	54	55	56	57	58	59	60	61	62	63	64
2/21/23	2/21/23	2/21/23	2/21/23	2/21/23	2/21/23	2/21/23	2/21/23	2/21/23	2/21/23	2/21/23	2/21/23	2/21/23	2/21/23	2/21/23	2/21/23	2/21/23	2/21/23	1/15/21	1/15/21
vs. PARK	vs. PARK	vs. PARK	vs. PARK	vs. PARK	vs. PARK	vs. PARK	vs. PARK	vs. PARK	vs. PARK	vs. PARK	vs. PARK	vs. PARK	vs. PARK	vs. PARK	vs. PARK	vs. PARK	vs. PARK	vs. BETH	vs. BETH
62	62	62	62	62	62	62	62	62	62	62	62	62	62	62	62	62	62	67	67
Scored at least (second half)																			
45	46	47	48	49	50	51	52	53	54	55	56	57	58	59	60	61	62	63	64
3/9/23	3/9/23	3/9/23	3/9/23	3/9/23	3/9/23	3/9/23	3/9/23	3/9/23	3/9/23	3/9/23	11/26/22	11/9/22	11/9/22						
vs. SEA	vs. SEA	vs. SEA	vs. SEA	vs. SEA	vs. SEA	vs. SEA	vs. SEA	vs. SEA	vs. SEA	vs. SEA	vs. BEN	vs. SDCC	vs. SDCC						
55	55	55	55	55	55	55	55	55	55	55	56	58	58						

Lowest scoring opponent first halves (D-I era)

1	14	Home	*Coppin State	Nov. 25, 2016	29-14
2	15	Home	*Grambling State	Nov. 18, 2022	42-15
3	16	Home	*Mississippi Valley State	Dec. 4, 2021	38-16
t-4	17	Home	*Florida A&M	Nov. 10, 2017	35-17
	17	Home	*Arkansas-Pine Bluff	Dec. 22, 2016	42-17
t-6	18	Home	*Grambling State	Nov. 9, 2021	40-18
	18	Home	Bethesda	Jan. 16, 2021	44-18
	18	Home	*Chicago State	Feb. 15, 2020	34-18
	18	Home	*Montana State	Nov. 17, 2014	28-18
t-10	19	Home	*California Baptist	Feb. 5, 2022	28-19
	19	Neutral	*San Francisco	Dec. 18, 2021	22-19
	19	Home	*Mississippi Vallev State	Dec. 18, 2017	33-19

Lowest scoring opponent second halves (D-I era)

1	15	Home	Park (Ariz.)	Feb. 21, 2023	62-23
t-2	18	Home	*UT Arlington	Jan. 12, 2023	52-18
	18	Home	*Montana State	Nov. 7, 2022	41-18
	18	Home	Western New Mexico	Nov. 16, 2013	54-18
t-5	19	Home	*Sam Houston	Feb. 26, 2022	32-19
	19	Away	*Tarleton	Jan. 9, 2021	30-19
	19	Home	*Mississippi Valley State	Dec. 18, 2017	38-19
	19	Away	*UT Rio Grande Valley	Feb. 6, 2016	64-58

Lowest scoring opponent games (D-I era)

1	37	Home	*Coppin State	Nov. 25, 2016	70-37
t-2	38	Home	Park (Ariz.)	Feb. 21, 2023	111-38
	38	Home	*Mississippi Valley State	Dec. 18, 2017	71-38
t-4	41	Home	Western New Mexico	Nov. 16, 2013	91-41
	41	Home	*Sam Houston	Feb. 26, 2022	67-41
6	44	Home	*Mississippi Valley State	Dec. 4, 2021	91-44
t-7	45	Home	*Montana State	Nov. 17, 2014	61-45
	45	Away	*San Diego State	Dec. 18, 2015	52-45
t-9	46	Home	*Alcorn State	Nov. 19, 2015	79-46
	46	Home	*Chicago State	Jan. 17, 2019	80-46
	46	Away	*Dixie State	Jan. 23, 2021	81-46

Biggest halftime leads (D-I era)

1	39	Home	Park (Ariz.)	Feb. 21, 2023	62-23
2	30	Home	Benedictine Mesa	Nov. 26, 2022	54-24
3	28	Home	Bethesda	Jan. 31, 2017	51-23
t-4	27	Home	*Grambling State	Nov. 18, 2022	42-15
	27	Home	Bethesda	Jan. 15, 2021	67-40
6	26	Home	Bethesda	Jan. 16, 2021	44-18
7	25	Home	*Arkansas-Pine Bluff	Dec. 22, 2016	42-17

* asterisks denote D-I opponents

Highest scoring GCU first halves (D-I era)

1	67	Home	Bethesda	Jan. 15, 2021	67-40
t-2	62	Home	Park (Ariz.)	Feb. 21, 2023	62-23
t-3	54	Home	Benedictine Mesa	Nov. 26, 2022	54-24
	54	Home	Benedictine Mesa	Feb. 9, 2016	54-42
t-5	51	Home	Benedictine Mesa	Nov. 28, 2020	51-34
	51	Away	*Chicago State	Feb. 16, 2019	51-23
	51	Home	Bethesda	Jan. 31, 2017	51-23
t-8	50	Home	*Abilene Christian	Jan. 13, 2022	50-37
	50	Away	*California Baptist	Feb. 8, 2020	50-39
	50	Home	*Incarnate Word	Dec. 17, 2014	50-39

Highest scoring GCU second halves (D-I era)

1	58	Home	San Diego Christian	Nov. 9, 2022	58-29
2	56	Home	Benedictine Mesa	Nov. 26, 2022	56-29
3	55	Neutral	*Seattle U	March 9, 2023	55-43
t-4	54	Home	Bethesda	Jan. 16, 2021	54-29
	54	Home	Bethesda	Jan. 15, 2021	54-22
	54	Neutral	*Morgan State	Dec. 27, 2017	54-41
	54	Home	*Texas-Pan American	Jan. 2, 2014	54-49
	54	Home	Vanguard	Dec. 3, 2013	54-35
	54	Home	Western New Mexico	Nov. 16, 2013	54-18

Highest scoring GCU games (D-I era)

myne	31 30011	ny oco yanie	5 (D-1 Cla)		
1	121	Home	Bethesda	Jan. 15, 2021	121-62
2	111	Home	Park (Ariz.)	Feb. 21, 2023	111-38
3	110	Home	Benedictine Mesa	Nov. 26, 2022	110-53
4	104	Home	*Omaha	Dec. 13, 2015	104-108
5	103	Away	*California Baptist	Feb. 8, 2020	103-98
6	101	Home	San Diego Christian	Nov. 9, 2022	101-50
7	100	Neutral	*Morgan State	Dec. 27, 2017	100-74
8	99	Home	*Utah Valley	Jan. 16, 2016	99-88
9	98	Home	Bethesda	Jan. 16, 2021	98-47
t-10	96	Home	*Arkansas State	Nov. 16, 2018	96-72
	96	Home	William Jessup	Jan. 23, 2018	96-80

Biggest winning margins (D-I era)

5.990		ing margino i	(B i olu)		
1	73	Home	Park (Ariz.)	Feb. 21,2023	111-38
2	59	Home	Bethesda	Jan. 15, 2021	121-62
3	57	Home	Benedictine Mesa	Nov. 26, 2022	110-53
t-4	51	Home	San Diego Christian	Nov. 9, 2022	101-50
	51	Home	Bethesda	Jan. 16, 2021	98-47
5	50	Home	Western New Mexico	Nov. 16, 2013	91-41
6	47	Home	*Mississippi Valley State	Dec. 4, 2021	91-44
7	42	Home	*Delaware State	Nov. 10, 2018	89-47
8	40	Home	*Arkansas-Pine Bluff	Dec. 22, 2016	89-49
9	39	Home	*Mississippi Valley State	Dec. 1, 2020	88-49
t-10	35	Home	Life Pacific	Nov. 24, 2021	82-47
	35	Away	*Dixie State	Jan. 23, 2021	81-46





Slowest opponent first scores (D-I era)

1	11:58	Home	*Mississippi Valley State	Nov. 23, 2015	W 94-60
2	13:14	Home	*Kansas City	Jan. 19, 2019	W 78-50
3	13:19	Away	*Chicago State	Feb. 16, 2019	W 90-59
4	13:36	Home	Bethesda	Jan. 31, 2017	W 95-66
5	14:06	Home	*Alcorn State	Nov. 29, 2022	W 80-72
6	14:31	Neutral	*Nevada	Dec. 9, 2018	L 74-66
7	14:34	Away	*Utah Valley	Jan. 15, 2015	W 83-74
8	14:36	Away	*Utah Valley	Jan. 27, 2018	L 68-56
9	14:52	Home	*Grambling State	Nov. 18, 2022	W 81-48
10	15:20	Neutral	*New Mexico State	March 16, 2019	L 89-57





Game Records					_ Score by Periods						
Record	Overall	Home	Away	Neutral	Team	1st	2nd	ОТ	тот		
ALL GAMES	24-12	14-4	5-5	5-3		-		30	2706		
CONFERENCE	10-7	6-3	4-4	0-0	Grand Canyon	1245	1431				
NON-CONFERENCE	14-5	8-1	1-1	5-3	Opponents	1143	1262	16	2421		

Теа	m Box Score																					
No	Player				Tota	I	3-Poir	nt	F-Thre	ow		Reb	ounds									
NO.	Player	GP-GS	MIN	AVG	FG-FGA	FG%	3FG-3FGA	3FG%	FT-FTA	FT%	OFF	DEF	тот	AVG	PF	DQ	Α	то	BLK	STL	PTS	AVG
0	HARRISON, Ray	36-36	1153:38	32.0	206-466	.442	50-152	.329	178-234	.761	23	120	143	4.0	74	2	128	86	7	24	640	17.8
30	MCGLOTHAN, Gabe	36-36	1035:34	28.8	169-324	.522	37-107	.346	85-119	.714	86	188	274	7.6	93	1	31	61	22	21	460	12.8
2	MCMILLIAN, Chance	36-24	1044:47	29.0	147-303	.485	60-135	.444	38-54	.704	22	91	113	3.1	81	3	78	60	5	26	392	10.9
10	BLACKSHER JR., Jovan	12-12	331:23	27.6	46-118	.390	10-41	.244	26-32	.813	4	24	28	2.3	22	1	29	18	3	18	128	10.7
20	BAUMANN, Noah	36-3	773:01	21.5	83-194	.428	61-145	.421	45-54	.833	19	105	124	3.4	54	0	25	24	6	12	272	7.6
22	BAKER, Josh	31-16	654:14	21.1	61-159	.384	34-95	.358	24-34	.706	6	68	74	2.4	56	0	70	48	8	20	180	5.8
3	KNOX, Kobe	34-16	531:17	15.6	63-125	.504	25-61	.410	28-43	.651	21	36	57	1.7	59	1	40	27	24	17	179	5.3
24	OUEDRAOGO, Yvan	28-27	679:43	24.3	52-107	.486	0-0	.000	37-75	.493	59	105	164	5.9	74	0	10	28	19	17	141	5.0
55	ELLIS, Walter	33-1	493:21	15.0	51-102	.500	37-81	.457	26-29	.897	7	69	76	2.3	55	2	23	16	1	12	165	5.0
33	SHAW, Isaiah	7-0	64:31	9.2	11-25	.440	7-13	.538	2-3	.667	6	5	11	1.6	4	0	4	3	0	2	31	4.4
13	IGIEHON, Aidan	32-3	318:49	10.0	30-66	.455	0-3	.000	22-34	.647	36	68	104	3.3	45	2	7	23	12	4	82	2.6
21	LANDERS, Logan	14-0	95:03	6.8	12-22	.545	2-10	.200	2-3	.667	7	12	19	1.4	14	0	6	5	0	1	28	2.0
23	CARR, Isaiah	9-6	74:40	8.3	2-7	.286	0-0	.000	4-8	.500	5	11	16	1.8	17	0	1	3	8	3	8	0.9
Теа	im										63	51	114					28				
Tot	al	36	7250		933-2018	.462	323-843	.383	517-722	.716	364	953	1317	36.6	648	12	452	430	115	177	2706	75.2
Op	ponents	36	7250		863-2112	.409	220-694	.317	475-676	.703	395	816	1211	33.6	642	23	374	387	96	201	2421	67.3

Team Statistics

	GCU	OPF
Scoring	2706	2421
Points per game	75.2	67.3
Scoring margin	+7.9	-
Field goals-att	933-2018	863-2112
Field goal pct	.462	.409
3 point fg-att	323-843	220-694
3-point FG pct	.383	.317
3-pt FG made per game	9.0	6.1
Free throws-att	517-722	475-676
Free throw pct	.716	.703
F-Throws made per game	14.4	13.2
Rebounds	1317	1211
Rebounds per game	36.6	33.6
Rebounding margin	+2.9	-
Assists	452	374
Assists per game	12.6	10.4
Turnovers	430	387
Turnovers per game	11.9	10.8
Turnover margin	-1.2	-
Assist/turnover ratio	1.1	1.0
Steals	177	201
Steals per game	4.9	5.6
Blocks	115	96
Blocks per game	3.2	2.7
Winning streak	0	-
Home win streak	0	-
Attendance	118159	27934
Home games-Avg/Game	18-6564	10-2793
Neutral site-Avg/Game	-	8-1424

Team Results Date Opponent Score Att. 11/07/2022 Montana St. W 60-54 7171 San Diego Christian 11/09/2022 W 101-50 6891 46-59 11/12/2022 5705 at Nevada 1 11/18/2022 W 81-48 7166 Grambling 11/21/2022 vs Wichita St. 43-55 425 L 11/22/2022 vs UNI W 69-67 201 110-53 11/26/2022 **Benedictine Mesa** W 6873 W 80-72 11/29/2022 Alcorn 6713 12/03/2022 at Wyoming W 66-58 4472 LMU (CA) 65-69 7011 12/07/2022 L 12/10/2022 vs North Texas 58-60 4781 L 12/17/2022 Pepperdine Wot 83-73 7072 12/20/2022 Idaho St. W 68-66 6804 W 73-59 7316 12/29/2022 California Baptist 72-68 777 01/05/2023 at Sam Houston Wot 01/07/2023 at SFA L 68-73 3286 01/12/2023 UT Arlington W 80-48 6982 01/14/2023 at California Baptist L 74-79 5050 W 6041 01/18/2023 Utah Tech 89-85 01/21/2023 Utah Valley L 74-76 7007 01/26/2023 at Abilene Christian W 75-73 1889 62-81 01/28/2023 at Tarleton St. L 2155 SFA W 86-83 7095 02/04/2023 W 78-67 7076 02/08/2023 New Mexico St. 02/11/2023 at Seattle U L 58-63 999 02/15/2023 UTRGV L 76-77 6039 W 7438 02/17/2023 Abilene Christian 94-84 W 111-38 50 02/21/2023 Park (AZ) 02/24/2023 Seattle U L 54-65 7414 W 83-78 1460 03/01/2023 at Southern Utah W 71-61 2141 03/03/2023 at Utah Tech vs UT Arlington W 82-77 03/07/2023 785 03/09/2023 vs Seattle U W 84-79 1760 W 78-75 03/10/2023 vs Sam Houston 0 03/11/2023 vs Southern Utah W 84-66 3437 03/17/2023 vs Gonzaga 70-82 0 L



D RAY HARRISON


GUARD • JUNIOR • 6-4 • 195 GREENVILLE, S.C. LEGACY EARLY COLLEGE PRESBYTERIAN COLLEGE ('20-22)

CURRENT STATS

0.0 PPG	0.0 RPG	0.0 Apg	0.0 FG%	0.0 FT%	0.0 3P%
TRAC 10+ points 10+ rebou	5)	Sea	son]	Career 75 2
5+ assists Double-do Led team i	ubles		()]]	18 2 54
	EER	HIG REBS		SISTS	3-PT M
38	3	13		8	7
vs. Utah Jan. 18,		vs. Charlesto Feb. 22, 20		uthern Utah h 11, 2022	vs. Utah Tech Nov. 26, 2021
FT 1:	M 3	steal	S BL	оскз 2	MINUTES
vs. Charle: Feb. 22,		at GardWe Jan. 12, 20	22 at US	nes, last: C Upstate 16, 2022	at UNC Asheville Feb. 26, 2022
	1st	Half		2nd Half	
POINT		, vs. Gramb v. 18, 2022	ling State	19 , (3x) l Jan. 18, 20	
REB.		(3x) last vs. . 16, 2022	USC Ups.	7 , vs. Cha Feb. 22, 20	rleston So. 121

PURPLE

shading denotes a career high set this season





NOTES

THIS SEASON

» **PRESEASON RECOGNITION:** Named the WAC Preseason Player of the Year by the conference's head coaches. Joins the likes of Jovan Blacksher Jr., Alessandro Lever and Josh Braun as GCU's selections for the award.

OTHER NOTES

- » WAC TOURNEY: Recorded 80 points, 21 rebounds and 23 assists in GCU's tournament run, the first D-I player to post 80/20/20 in a conference tournament since Kemba Walker in 2011. Harrison was named Most Outstanding Player.
- » 381: Matched GCU's No. 2 single-game scoring mark in its D-I era with 38-point outburst vs. Utah Tech on Jan. 18, 2023.
- > 1K: Surpassed the 1,000-point mark for his career on Dec. 7, 2022, vs. Loyola Marymount.
- » SINGLE-SEASON BEST: Holds GCU's D-I single-season scoring record with 640 points, besting DeWayne Russell's 593 from the 2015-16 season. Harrison broke the mark in a 31-point outburst in the WAC Tournament Championship game.
- » AWARDS BEFORE GCU: Won 2021 Big South Freshman of the Year and was named to two All-Big South second teams.

6 9 9 9 9 9 9 9 9 9 9 9				GAME	LOG								
				SHOOTING		R	EBOL	INDIN	IG				
Opponent	Date	GS Min	FG	3PT	FT	0	D	T	A	PF	A	TO BLK STL PTS AV	G

CA	RE	ER	S 1	ΓΑΤ	'S

(SHADING	DENOTES	PREVIOUS	SCHOOLS)
----------	---------	----------	----------

Year	GP	GS	MIN	MPG	FG	FGA	PCT	3PM	3PA	3PCT	FT	FTA	PCT	OFF	DEF	TOT	AVG	PF	AST	APG	TO	BLK	STL	PTS	PPG
2020-21 (Fr.)	20	20	693	34.7	116	297	39.1	41	117	35.0	72	90	80.0	28	84	112	5.6	36	50	2.5	53	7	28	345	17.3
2021-22 (Fr.)	32	32	1134	35.4	181	496	36.5	53	218	24.3	131	154	85.1	26	99	125	3.9	55	96	3.0	75	6	35	546	17.1
2022-23 (So.)	36	36	1156	32.1	206	466	44.2	50	152	32.9	178	234	76.1	23	120	143	4.0	74	128	3.6	86	7	24	640	17.8
2023-24 (Jr.)	0	0	0	0.0	0	0	0.0	0	0	0.0	0	0	0.0	0	0	0	0.0	0	0	0.0	0	0	0	0	0.0
Total	88	88	2983	33.9	503	1259	40.0	144	487	29.6	381	478	79.7	77	303	380	4.3	165	274	3.1	214	20	87	1531	17.4

GCULOPES.COM



#LOPESUP







FORWARD • RS-FRESHMAN • 6-10 • 235 JAKARTA, INDONESIA NBA GLOBAL ACADEMY

CU			-
		- 1	b 1
		<u> </u>	<u> </u>

		1 21	AIS			
0.0	0.0	0.0	0.0	0.0	0.0	
PPG	RPG	APG	FG%	FT%	3P%	
TRAC			Seas	son	Career	
10+ point	S		0		0	
10+ rebou	ınds		0		0	
5+ assists	S		0		0	
Double-do	oubles		0		0	
Led team	in points		0		0	
CAR	EER	HIG	HS			
POIN	NTS	REBS	S ASS	SISTS	3-PT M	
	-					

FT M	STEALS	BLOCKS	MINUTES
 	1st Half	2nd Half	
POINTS			
REB.			

PURPLE

shading denotes a career high set this season

SEASO	N HIGHS		
POINTS	REBS	ASSISTS	3-PT M
FT M	STEALS	BLOCKS	MINUTES

NOTES

THIS SEASON

» **RETURN FROM MEDICAL ISSUE:** Was already planning to redshirt 2022-23 season, but also experienced serious medical issue when he had a collapsed lung, leading to a seven-week, two-surgery hospital ordeal that stumped doctors and led to 40 pounds of weight loss.

OTHER NOTES

- » NATION'S FIRST: With GCU signing, becomes Indonesia's first Division I basketball scholarship player. "I'm thankful because everyone supports me to be here. I just want to prove that I worked to get here. I want to be a good player. I want to grow up here. It's amazing to be the first one. I hope I will be motivating for more young boys come to be a D-I player."
- » NBA GLOBAL ACADEMY: Made the move to Australia and the Centre of Excellence at the Australian Institute of Sport where he was immersed in year-round development designed for the top international prospects. More than 70 players have earned Division I basketball scholarships after being at the NBA Academy, where players are trained by former professional and college coaches.
- » INTERNATIONAL STAR: Has appeared on Indonesian television due to height and basketball skill. Has over 135,000 followers on Instagram (@derrickmichael_).

				GAME	LOG							j
				SHOOTING		RI	EBOU	INDIN	IG			
<u>Opponent</u>	Date	GS Min	FG	3PT	FT	0	D	T	A	PF	A	TO BLK STL PTS AVO

CAREER STAT	-
VANEEN JIAI	

Year	GP	GS	MIN	MPG	FG	FGA	PCT	3PM	3PA	3PCT	FT	FTA	PCT	OFF	DEF	TOT	AVG	PF	AST	APG	TO	BLK	STL	PTS	PPG
2023-24 (Fr.)	0	0	0	0.0	0	0	0.0	0	0	0.0	0	0	0.0	0	0	0	0.0	0	0	0.0	0	0	0	0	0.0
Total	0	0	0	0.0	0	0	0.0	0	0	0.0	0	0	0.0	0	0	0	0.0	0	0	0.0	0	0	0	0	0.0



FORWARD • SENIOR • 6-8 • 270 FORT WAYNE, IND. NORTHROP HS JOHN A. LOGAN COLLEGE / LOUISVILLE

CURRENT STATS

CURR		151	AIS	15									
0.0	0.0	0.0	0.0	0.0	0.0								
PPG I	RPG	APG	FG%	FT%	3P%								
TRACK 10+ points 10+ rebounds 5+ assists Double-doub Led team in p	s les		Sea (((((()]]	Career 13 5 0 4 7								
POINT		REBS		SISTS	3-PT M								
28		19		3									
at Wake Fore Feb. 26, 202		vs. Florida A Dec. 17, 20	22 vs.	nes, last: Virginia h 5, 2022									
FT M		STEAL	S BL	OCKS	MINUTES								
6		1		2	35								
vs. Virginia March 5, 20	1 22	11 times, la at Virgini March 4, 20	a vs. Flo	nes, last: prida A&M 17, 2022	at Clemson Jan. 11, 2023								
	1st	Half		2nd Half									
POINTS		, vs. Wake 26, 2022	Forest	17 , vs. Vir March 5, 20									
REB.		vs. Florida A . 17, 2022	\&M	11 , vs. Flo Dec. 17, 202									
PURP	LE	sh	ading denotes	a career high s	set this season								

SEASO	N HIGHS		
POINTS	REBS	ASSISTS	3-PT M
	CTEAL C	DI OCIVO	
FT M	STEALS	BLOCKS	MINUTES

PLAYER BIOS

NOTES

THIS SEASON

- » AT GCU: Transfers to Lopes program for final collegiate season.
- » LOPES CONNECTION: Mentored since fifth grade by fellow Fort Wayne native Vernard Hollins, a former pro basketball player who starred for Lopes assistant coach Ed Schilling's team when Schilling was the Wright State head coach.

OTHER NOTES

- » AT LOUISVILLE: Appeared in 60 games with 37 starts, tallying 355 points in two seasons with the Cardinals.
- » **BEST STRETCH:** Went on a late-season tear as a junior in 2021-22, averaging 17.6 points and 9.0 rebounds in his last five games while shooting 64.4% from the field. The stretch also included back-to-back double-doubles twice in his last four games, including 18 points and 11 rebounds at Virginia Tech and 24 points, a career-high 14 rebounds and three assists against Virginia on March 5.
- » JUCO STAR: Named the 2020-21 Great Rivers Athletic Conference Player of the Year as a sophomore at the Cartersville, Illinois, school.

				GAME	LOG							
Opponent	Date	GS Min	FG	SHOOTING 3Pt	FT	 	NDIN T	-	PF	A	TO BLK STL PT	S AVG

:	CAREE	R	S 1	ΓΑΤ	S													(SH/	ADIN	IG DE	NOT	es p	R E V	IOUS	SCHO)OLS)
	Year	GP	GS	MIN	MPG	FG	FGA	PCT	3PM	3PA	3PCT	FT	FTA	PCT	OFF	DEF	TOT	AVG	PF	AST	APG	TO	BLK	STL	PTS	PPG
	2021-22 (So.)	28	12	383	13.7	88	131	67.2	0	0	0.0	22	45	48.9	45	79	124	4.4	58	19	0.7	31	4	3	198	7.1
	2022-23 (Jr.)	32	25	560	17.5	64	120	53.3	0	0	0.0	29	55	52.7	47	90	137	4.3	69	11	0.3	37	8	8	157	4.9
	2023-24 (Sr.)	0	0	0	0.0	0	0	0.0	0	0	0.0	O	0	0.0	0	0	0	0.0	O	0	0.0	O	0	0	0	0.0
	Total	60	37	943	15.7	152	251	60.6	0	0	0.0	51	100	51.0	92	169	261	4.4	127	30	0.5	68	12	11	355	5.9







FORWARD • SENIOR • 6-9 • 210 NORTH OMAHA, NEB. PAPILLION LA VISTA SOUTH HS OREGON

CURRENT STATS

0.0	0.0	0.0	0.0	0.0	0.0
PPG	RPG	APG	FG%	FT%	3P%
FRAC 0+ points		i	Sea (Career O
0+ rebou			(0
i+ assists)ouble-do .ed team i	ubles) ((0 0 0
CAR	EER	HIG	HS		
P01N 9	ITS	REBS	S ASS	5ISTS 1	3-PT M 1
vs. Port Dec. 17,		vs. Utah Va Dec. 20, 20	122 vs. V	nes, last: Visconsin n 21, 2023	13 times, last: vs. Wisconsin March 21, 2023
FT	М	STEAL	.S BL	OCKS	MINUTES
- 4		1		2	24
2 times, at Califo Jan. 18,	ornia	4 times, la vs. UC Irvi March 15, 2	ne vs	nes, last: 5. Utah 28, 2023	vs. Portland Dec. 17, 2022
	1st	Half		2nd Half	
POINT		vs. Portland . 17, 2022		8 , vs. Vill Nov. 27, 2	
REB.		/s. Utah Val . 20, 2022	ley	5 , (2x), la Dec. 20, 2	st: Utah Valley 022
PUR	PLE	st	ading denotes	a career high	n set this season

SEASO	N HIGHS		
POINTS	REBS	ASSISTS	3-PT M
FT M	STEALS	BLOCKS	MINUTES

PLAYER BIOS

NOTES

THIS SEASON

» MOVE TO GCU: Transfers after spending four seasons with Ducks program.

OTHER NOTES

- » AS A DUCK: Wur redshirted his first season at Oregon and played sparingly the next two years but became a rotation regular who started the Ducks' postseason games last season. When the Ducks went 2-1 in the 2023 NIT, Wur started each game, averaging 21.3 minutes, 5.7 points and 3.0 rebounds with 43% shooting.
- » MOVING STATESIDE: His mother moved to Omaha, Neb., from South Sudan one year before he was born.
- » A GRAD: Graduated from Oregon in June 2023 with a degree in Political Science and International Studies.
- » LATE START: Did not play on his first basketball team until seventh grade before rising to become a D-I prospect.

					GAMEL	OG										
Opponent	Date	GS	Min	FG	SHOOTING 3Pt	FT	 	NDIN T	-	PF	A	TO	BLK	STL	PTS	AVG

CAREER STATS

(SHADING DENOTES PREVIOUS SCHOOLS)

Year	GP	GS	MIN	MPG	FG	FGA	PCT	3PM	3PA	3PCT	FT	FTA	PCT	OFF	DEF	TOT	AVG	PF	AST	APG	TO	BLK	STL	PTS	PPG
2020-21 (Fr.)	11	0	61	5.5	6	13	46.2	2	6	33.3	3	4	75.0	5	7	12	1.1	9	1	0.1	6	3	0	17	1.5
2021-22 (So.)	12	0	51	4.3	3	11	27.3	2	7	28.6	3	4	75.0	0	8	8	0.7	3	2	0.2	1	3	1	11	0.9
2022-23 (Jr.)	28	3	301	10.8	22	59	37.3	9	30	30.0	19	26	73.1	21	41	62	2.2	27	7	0.3	10	9	3	72	2.6
2023-24 (Sr.)	0	0	0	0.0	0	0	0.0	0	0	0.0	0	0	0.0	0	0	0	0.0	0	0	0.0	0	0	0	0	0.0
Total	51	3	413	8.1	31	83	37.3	13	43	30.2	25	34	73.5	26	56	82	1.6	39	10	0.2	17	15	4	100	2.0





<u>GRAND CANYON</u> **BASKETBALL**



GUARD • RS-FRESHMAN • 6-6 • 200 TUBA CITY, ARIZ. HILLCREST PREP ARIZONA STATE

CUR	REN	T ST	ATS		
0.0	0.0	0.0	0.0	0.0	0.0
PPG	RPG	APG	FG%	FT%	3P%
	KING	i	Sea	son	Career
10+ point 10+ rebou			U		U 0
5+ assist			U N		U
Double-de			0		0
Led team			0		0
CAR	REER	HIG	HS		
POIN	NTS	REBS	S ASS	SISTS	3-PT M
	-				
FT	М	STEAL	S BLO	DCKS	MINUTES
	-				
	1st	Half		2nd Half	

PURPLE	sildulliy	denotes a	Lditti	niyn sei	0115	3E920

SEASU	N HIGHS		
POINTS	REBS	ASSISTS	3-PT M
FT M	STEALS	BLOCKS	MINUTES

	CARE	ER	S	TAT	S																					
	Year	GP	GS	MIN	MPG	FG	FGA	PCT	3PM	3PA	3PCT	FT	FTA	PCT	OFF	DEF	TOT	AVG	PF	AST	APG	TO	BLK	STL	PTS	PPG
ć	2023-24 (Sr.)	0	0	0	0.0	0	0	0.0	0	0	0.0	0	0	0.0	0	0	0	0.0	0	0	0.0	0	0	0	0	0.0
	Tetal	0	0		0.0	6	0	0.0	6	0	0.0	0	0	0.0	6			0.0	•	0	0.0	0	0	~	0	0.0

NOTES

THIS SEASON

PLAYER BIOS

» CROSSTOWN MOVE: Transfers to GCU for second collegiate season after redshirting with Arizona State program in 2022-23.

OTHER NOTES

- » CONNECTION WITH BRENNAN: Flaggs was born in Tuba City, Arizona, where his father, Earl, was a high school coach before the family moved to Chandler. Brennan and Flaggs formed a brother-like relationship as high school teammates and with Flaggs' father training them. Both were on Arizona State roster in 2022-23 season and transferred to GCU together.
- » BLOODLINES: Flaggs was born on the Navajo reservation (the largest federally recognized tribe in the United States) before the family moved to Chandler when he was 2 years old. Makes frequent visits to reservation to visit family. His tattoos are a nod to his heritage, telling TheSunDevils.com, "I wear an arm sleeve on my left arm and make a purpose to leave out the four symbols. The four symbols mean strength, courage, prosperity, and change. Those four things mean a lot to me."

				GAME	LOG									
6 9 9 9 9				SHOOTING		RE	BOU	NDI	IG					
Opponent	Date	GS Mir	FG FG	3PT	FT	0	D	T	Α	PF	A	TO BLK STL	PTS	AVG

POINTS REB.







GUARD • SENIOR • 6-7 • 210 KANSAS CITY, KAN. SCHLAGLE HS INDIAN HILLS CC / KANSAS / DePAUL

CURRENT STATS

0.0	0.0	0.0	0.0	0.0	0.0
PPG	RPG	APG	FG%	FT%	3P%
TRAC	KING	;	Sea	son	D-I Career
10+ point	S			0	1
10+ rebou	ınds			0	0
5+ assist				0	0
Double-d				0	0
Led team	in points			0	0
CAR	REER	HIG	HS		
POIN	NTS	REBS	S AS	SISTS	3-PT M
1	3	8		1	1
vs. On Dec. 11		vs. North Dako Dec. 5, 20	20 vs. Co	nes, last: oppin State 10, 2021	4 times, last: vs. Coppin State Nov. 10, 2021
FT	М	STEAL	S BL	OCKS	MINUTES
3	3	2		2	22
2 times vs. 1 Jan. 28	CU	5 times, la vs. Coppin S Nov. 10, 20	itate vs	nes, last: Omaha 11, 2020	vs. North Dakota St. Dec. 5, 2020
	1st	Half		2nd Half	
POIN	ΓS				
REB.					

 PURPLE
 shading denotes a career high set this season

 SEASON HIGHS

POINTS	REBS	ASSISTS	3-PT M
FT M	STEALS	BLOCKS	MINUTES

NOTES

THIS SEASON

» IN THE DRESS REHEARSAL: Don't tell Tyon it was just an exhibition. In his first (unofficial) game in a Lopes uniform, Grant-Foster led GCU with 23 points on 8-for-12 shooting with three 3-pointers.

OTHER NOTES

- » RETURN: Limited to one college basketball game in the past two years, a graduate transfer who has not played since starting in the DePaul season opener on Nov. 16, 2021. Was hospitalized at halftime of that 2021 opener and he has been sidelined since then with a medical issue that was cleared by doctors in March 2023.
- » AS A JAYHAWK: Played his sophomore season for Kansas and appeared in 22 games. Scored a season-high 13 points against Omaha on Dec. 11, 2020. Recorded seven points and two rebounds against USC in the NCAA Tournament.
- » FAMILY CONNECTION: Cousin, Ish Wainwright, is a former Phoenix Suns and current Portland Trail Blazers power forward who played for GCU head coach Bryce Drew's brother, Scott, at Baylor. Wainwright was a frequent attendee of GCU games during his time with the Suns.

				GAME	LOG							
	. .			SHOOTING								
Opponent	Date	GS Min	FG	3PT	FI	0	D	A	PF	Α	TO BLK STL PI	S AVG

CA	RE	ER	ST	ATS

(SHADING DENOTES PREVIOU	IS SCHOOLS
--------------------------	------------

Year	GP	GS	MIN	MPG	FG	FGA	PCT	3PM	3PA	3PCT	FT	FTA	PCT	OFF	DEF	TOT	AVG	PF	AST	APG	TO	BLK	STL	PTS	PPG
2020-21 (So.)	22	0	179	8.1	27	69	39.1	3	23	13.0	11	21	52.4	14	34	48	2.2	19	4	0.2	15	8	7	68	3.1
2021-22 (Jr.)	1	1	15	15.0	3	6	50.0	1	2	50.0	2	2	100.0	1	2	3	3.0	2	1	1.0	1	1	0	9	9.0
2023-24 (Sr.)	0	0	0	0.0	0	0	0.0	0	0	0.0	0	0	0.0	0	0	0	0.0	0	0	0.0	O	0	0	0	0.0
Total	23	1	194	8.4	30	75	40.0	4	25	16.0	13	23	56.5	15	36	51	2.2	21	5	0.2	16	9	7	77	3.3



GUARD • JUNIOR • 6-4 • 205 NORTH LITTLE ROCK, ARK.

SUNRISE CHRISTIAN ACADEMY **GEORGIA STATE**

CURPENT STATS

CUKK	ER	1 21	AI	3			
0.0 0	0.0	0.0	0	.0	0.0		0.0
PPG R	PG	APG	F(G%	FT%		3P%
TRACK	N G			Seas	son	Ca	areer
10+ points				0			15
10+ rebounds				0			1
5+ assists				0			1
Double-doubl				0			0
Led team in p	oints			U			6
CARE	ER	HIG	HS				
POINTS	5	REBS	5	ASS	SISTS	3	B-PT M
28		11		ļ	5		4
vs. Marshall Feb. 11, 2023		s. Georgia Sol Feb. 2, 202	uthern 23	vs. Carv Dec.	ver College 18, 2020		oastal Carolina eb. 16, 2023
FT M		STEAL	S	BLC	OCKS	М	INUTES
11		5			3		39
vs. Texas Stat Feb. 28, 2023		vs. Marsha Feb. 11, 20			lachian St. 22, 2023		vs. Marshall eb. 11, 2023
	1st	Half			2nd Half		
POINTS							
REB.							

PURPLE	shading denotes a career high set this season
SEASON	HIGHS

PUINIS	REBS	ASSISIS	3-PIM
FT M	STEALS	BLOCKS	MINUTES

NOTES

THIS SEASON

» CROSS-COUNTRY MOVE: Makes a similar East Coast-to-desert transition as Ray Harrison did last offseason, moving from Georgia State, where he averaged 14.2 ppg last year.

OTHER NOTES

- » INJURY RETURN: Made a big impact for Panthers after missing the first 18 games of 2022-23 with thumb injury. Returned on Jan. 19, 2023, vs. Old Dominion. Led the team with 14.2 points per game and 28 steals in 13 games. Scored in double figures in 10 of his 18 games, including the final six contests, when he averaged 18.7 points on 51.4% shooting.
- » TOURNEY EXPERIENCE: Helped lead Georgia State to an 18-11 mark in 2021-22, a 2022 Sun Belt Tournament Championship and an NCAA tournament appearance.

					GAME	LOG										
Opponent	Date	GS	Min	FG	SHOOTING 3Pt	FT	 	NDIN T	-	PF	A	TO	BLK	STL	PTS	AVG

CAREER STATS

(SHADING DENOTES PREVIOUS SCHOOLS) РСТ ЗРМ ЗРА ЗРСТ FT FTA PCT OFF DEF TOT AVG PF AST APG TO BLK STL PTS PPG GP GS MIN MPG FG FGA Year 82 22 72.7 47 2.4 1.1 16 8 22 89 4.5 2020-21 (Fr.) 20 2 305 15.3 32 39.0 9 42 21.4 16 9 38 26 21 2021-22 (So.) 19 0 8.2 32 34.4 15 33.3 7 10 70.0 12 15 27 1.4 13 9 0.5 11 4 8 34 1.8 155 11 5 2022-23 (Jr.) 59 123 48.0 20 46 67 9 47 4.3 39 13 1.0 31 10 28 14.2 13 11 396 30.5 56 35.7 68.7 56 184 0 0 0.0 2023-24 (Sr.) ۵ 0.0 Λ Λ 0 0 Λ 0 0.0 Λ 0 0.0 Λ Λ ۵ 0 0 Λ 0 Λ Λ 0 ۵ 0.0 16.5 102 237 69 99 69.7 30 100 130 78 43 Total 52 13 856 43.0 34 113 30.1 2.5 0.8 58 22 58 307 5.9












GUARD • SENIOR • 5-11 • 165 OAKLAND, CALIF. SHADOW MOUNTAIN HS

CURRENT STATS

0.0 PPG	0.0 RPG	0.0 Apg	0.0 FG%	0.0 FT%	0.0 3P%			
TRAC 10+ points)	Sea		68			
10+ rebour 5+ assists Double-do	ubles		0		3 40 2			
	EER	HIG			26			
POIN	5	REBS	1	SISTS	3-PT M 5			
vs. Seatt Feb. 3, 2		vs. Kansas (Feb. 13, 20)		19, 2019	vs. Chicago St. Dec. 30, 2021			
FT I	M	STEAL		DCKS 2	MINUTES			
3 times, vs. Cal Ba Feb. 5, 2	aptist	vs. Grambli Nov. 18, 20		N. lowa 22, 2022	vs. Kansas City Feb. 13, 2020			
	1st	Half		2nd Half				
POINT	5	, vs. New M rch 13, 2021	exico St.	. 17 , vs. Seattle U Feb. 3, 2022				
REB.		(2x) last: vs. . 1, 2020	Miss Val	1iss Val 6 , (2x) last: vs. Ill. Nov. 25, 2019				

PURPLE

shading denotes a career high set this season



NOTES

THIS SEASON

- » RETURN FOR 5TH: Set for fifth season with Lopes. Will begin season unavailable while working to return from last year's injury. OTHER NOTES
- » INJURY: Sustained a season-ending knee injury at Sam Houston on Jan. 5.
- » **PRESEASON MVP:** Named the 2022 WAC Preseason Player of the Year by the conference's coaches and media. Blacksher joined a line of GCU players to earn the accolade that includes Josh Braun (2016-17) and Alessandro Lever (2018-19).
- » **ALL-WAC:** Followed up his 2020-21 campaign (second teamer) with an All-WAC First-Team pick in 2021-22. Blacksher led GCU and ranked seventh in the WAC in scoring at 15.8 points per game. Also ranked fourth in the conference in assists per game (4.0) and seventh in steals per game (1.7).
- » 1K: Became the fourth member of GCU's 1,000-point club in the program's Division I era on Feb. 16, 2022, needing less than three seasons to join DeWayne Russell, Joshua Braun and Alessandro Lever. Was GCU's 26th player to accomplish the feat all-time. Is now 15th among GCU's career scoring leaderboards and fourth at the D-I level.

GAME LOG

CA	D	C C	D	C 1		ТС
LA	K	66	Π.	3	A	13

Year	GP	GS	MIN	MPG	FG	FGA	PCT	ЗРМ	3PA	3PCT	FT	FTA	PCT	OFF	DEF	TOT	AVG	PF	AST	APG	TO	BLK	STL	PTS	PPG
2019-20 (Fr.)	30	30	1,038	34.6	112	266	42.1	23	86	26.7	75	100	75.0	18	146	164	5.5	68	109	3.6	62	1	48	322	10.7
2020-21 (So.)	24	24	774	32.3	106	256	41.4	31	96	32.3	46	57	80.7	14	74	88	3.7	46	130	5.4	54	2	38	289	12.0
2021-22 (So.)	31	31	1028	33.2	178	428	41.6	61	155	39.4	73	99	73.7	11	77	88	2.8	62	124	4.0	61	2	53	490	15.8
2022-23 (Jr.)	12	12	331	27.6	46	118	39.0	10	41	24.4	26	32	81.3	4	24	28	2.3	22	29	2.4	18	3	18	128	10.7
2023-24 (Sr.)	0	0	0	0.0	0	0	0.0	0	0	0.0	0	0	0.0	0	0	0	0.0	0	0	0.0	0	0	0	0	0.0
Total	97	97	3171	32.7	442	1068	41.4	125	378	33.1	220	288	76.4	47	321	368	3.8	198	392	4.0	195	8	157	1229	12.7

GCULOPES.COM



#LOPESUP





11 CALEB SHAW

GUARD • SOPHOMORE • 6-5 • 205 PHOENIX, ARIZ. VALLEY CHRISTIAN HS NORTHERN COLORADO

CURRENT STATS

			AIS		
0.0	0.0	0.0	0.0	0.0	0.0
PPG	RPG	APG	FG%	FT%	3P%
T R A C 10+ point	S	G	Sea:)	Career 4
10+ rebou 5+ assist			0]	0
Double-do Led team	oubles	\$)]	0
		RHIG	HS		
P011	NTS 9	REBS	S ASS	SISTS 2	3-PT M
vs. Jackso Nov. 26		vs. Tex. A&M Con Nov. 11, 20	22 at We	nes, last: v: ber State 29, 2022	s. Tex. A&M Commerce Nov. 11, 2022
FT	М	STEAL	S BLO	OCKS	MINUTES
7	/	1		1	26
vs. N. Dak Nov. 25		9 times, la at E. Washin Feb.18, 20	gton vs. Mor	nes, last: Intana State 5, 2023	2 times, last: at New Mexico Nov. 27, 2022
	1s	t Half		2nd Half	
POIN	ΓS				
REB.					

PURPLE	shading	i denotes a career higi	h set this season
SEASON	HIGHS	;	
DOINTC			

REBS	ASSISIS	3-PIM
STEALS	BLOCKS	MINUTES
	STEALS	STEALS BLOCKS

PLAYER BIOS

NOTES

THIS SEASON

» FAMILY: Transfers to GCU where he will join fellow Lope Isaiah Shaw (brother), assistant coach Casey Shaw (father) and head coach Bryce Drew (uncle). Teams up with Isaiah for GCU's second brother duo of the D-I era (Tim and Michael Finke in 2018-19).

OTHER NOTES

- » TRUE FRESHMAN CONTRIBUTOR: Began college career at Northern Colorado in 2022-23. Played in all 32 games as a true freshman, averaging 17.1 minutes to rank fifth on the team behind two graduate students and two seniors. His 166 points on the season were the most by a Bears freshman since Big Sky Freshman of the Year Bodie Hume scored 347 in 2018-19.
- » COLLEGE READY: Growing up with a D-I basketball assistant for a father and D-I player for an older brother, proved ready for D-I basketball almost immediately. Scored in double figures in half of his first eight career games, including an 18-point outburst in his second collegiate game against Texas A&M-Commerce on Nov. 11. He shot 5-of-6 from 3-point range and pulled in a season-high seven rebounds.
- » OLDER OR YOUNGER?: Although being born 1 year, 5 months and 2 days later than Isaiah, younger brother Caleb is a sophomore and older brother Isaiah is a redshirt freshman. Isaiah redshirted his first two seasons with the Lopes (one standard and one medical.)

				GAME	LOG							
				SHOOTING		RE	EBOU	NDIN	IG			
Opponent	Date	GS Min	FG	3PT	FT	0	D	T	Α	PF	A	TO BLK STL PTS AVG

CAREE	R	S 1	ΓΑΤ	S													(SH <i>A</i>	DIN	IG DE	NOT	es p	R E V	IOUS	SCHO) O L S)
Year	GP	GS	MIN	MPG	FG	FGA	PCT	3PM	3PA	3PCT	FT	FTA	PCT	OFF	DEF	TOT	AVG	PF	AST	APG	TO	BLK	STL	PTS	PPG
2022-23 (Fr.)	32	1	551	17.2	57	152	37.5	21	78	26.9	31	51	60.8	17	56	73	2.3	47	18	0.6	34	3	9	166	5.2
2023-24 (So.)	0	0	0	0.0	0	0	0.0	0	0	0.0	0	0	0.0	0	0	0	0.0	0	0	0.0	0	0	0	0	0.0
Total	32	1	551	17.2	57	152	37.5	21	78	26.9	31	51	60.8	17	56	73	2.3	47	18	0.6	34	3	9	166	5.2





GUARD • FRESHMAN • 6-1 • 195 TORONTO, CANADA DREAM CITY CHRISTIAN SCHOOL

CUR	REN	T ST	ATS		
0.0	0.0	0.0	0.0	0.0	0.0
PPG	RPG	APG	FG%	FT%	3P%
TRAC	KING		Sea	son	Career
10+ points	S		0		0
10+ rebou			(0
5+ assists			[0
Double-do			[]		U 0
Led team			U		U
CAR	EER	HIG	HS		
POIN	ITS	REBS	S ASS	SISTS	3-PT M
	-				
FT	М	STEAL	S BLO	DCKS	MINUTES
	-				
	1st	Half		2nd Half	
POINT	S				
REB.					

PURPLE	shading denotes a career high set this season

SEASO	N HIGHS		
POINTS	REBS	ASSISTS	3-PT M
FT M	STEALS	BLOCKS	MINUTES

Year	GP	GS	MIN	MPG	FG	FGA	PCT	3PM	3PA	3PCT	FT	FTA	PCT	OFF	DEF	TOT	AVG	PF	AST	APG	TO	BLK	STL	PTS	PPG
2023-24 (Fr.)	0	0	0	0.0	0	0	0.0	0	0	0.0	0	0	0.0	0	0	0	0.0	0	0	0.0	0	0	0	0	0.0
Total	0	0	0	0.0	0	0	0.0	0	0	0.0	0	0	0.0	0	0	0	0.0	0	0	0.0	0	0	0	0	0.0

NOTES

THIS SEASON

» YEAR 1: Set for first collegiate season.

PLAYER BIOS

OTHER NOTES

- » CANADA -> USA: Moved from the Toronto area to Phoenix before his high school junior year in pursuit of a dream to play college basketball and be his hoop family's first university student. Attended seven GCU basketball games while in Phoenix.
- » DREAM OF GCU: Long dreamed of playing basketball for GCU and finally got offer from head coach Bryce Drew in the Summer of 2023. "When I visited last year with my parents, I said, 'This is where I need to be,' All I was waiting for was an offer."

				GAME	LOG										
				SHOOTING		RE	BOU	NDIN	IG						
Opponent	Date	GS Min	FG	3PT	FT	0	D	Т	Α	PF	A	TO BLK	STL	PTS	AVG







CENTER • FRESHMAN • 7-0 • 250 GOODYEAR, ARIZ. ESTRELLA FOOTHILLS HS

CURRENT STATS	CU	RR	ENT	STATS	5
---------------	----	----	-----	-------	---

CUR	REN	T ST	ATS		
0.0	0.0	0.0	0.0	0.0	0.0
PPG	RPG	APG	FG%	FT%	3P%
T R A C <u>10+ point</u> 10+ rebou	S		Sea C	son	Career 0
5+ assists Double-do	S) 		0
Led team			(0
CAR	EER	HIG	HS		
POIN	NTS	REBS	S ASS	SISTS	3-PT M
	-		•		
FT	М	STEAL	S BLO	DCKS	MINUTES
	-				
	1st	Half		2nd Half	
POINT	ГS				
REB.					

PURPLE	shading denotes a career high set this season

SEASU			
POINTS	REBS	ASSISTS	3-PT M
FT M	STEALS	BLOCKS	MINUTES



THIS SEASON

» YEAR 1: Set for first collegiate season.

OTHER NOTES

- » RETURN FROM INJURY: Cleared to return to basketball this summer after successful recovery from high school injury.
- » MULTI-SPORT: Also competed in swimming and volleyball. High school coach: "There is no doubt that swim and volleyball have made him a better basketball player. Along with the competitive aspect of swim, he will come into our practices in great shape."
- » GCU ROOTS: Mom, Heather (nee Guiney), played basketball at GCU from 1994 to 2000.
- » CHRISTIAN STUDIES: Majoring in Christian Studies: "The dream is for basketball to work out overseas or the NBA. But if it doesn't work out, I want to be a high school pastor. So having those Monday chapels with the arena filled and to have that love and connection with Christ, you don't have that on any other campus. It is a big reason why I decided to come there."

				GAME	LOG						
Opponent	Date	GS Min	FG	SHOOTING 3Pt	FT	 EBOL D	INDIN T	PF	A	TO BLK STL PTS A	VG

CAREER STATS

Year	GP	GS	MIN	MPG	FG	FGA	PCT	3PM	3PA	3PCT	FT	FTA	PCT	OFF	DEF	TOT	AVG	PF	AST	APG	TO	BLK	STL	PTS	PPG
2023-24 (Fr.)	0	0	0	0.0	0	0	0.0	0	0	0.0	0	0	0.0	0	0	0	0.0	0	0	0.0	0	0	0	0	0.0
Total	0	0	0	0.0	0	0	0.0	0	0	0.0	0	0	0.0	0	0	0	0.0	0	0	0.0	0	0	0	0	0.0



GUARD • SENIOR • 6-4 • 185 PHOENIX, ARIZ. McCLINTOCK HS HUTCHINSON CC ('19-21), UNLV ('21-22)

CURRENT STATS

0.0	0.0	0.0	0.0	0.0	0.0							
PPG	RPG	APG	FG%	FT%	3P%							
TRAC	KING		Sea	son	Career							
10+ point	S		0		8							
10+ rebou	unds		0		0							
5+ assist	S		0		2							
Double-d	oubles		0		0							
Led team	in points		0		0							
CAR	REER	HIG	HS									
POI	NTS	REBS	S ASS	SISTS	3-PT M							
1	4	7		6	4							
vs. Utal Jan. 18		vs. Pepperd Dec. 17, 20	122 vs. P	es, last: ark (AZ) 21, 2023	vs. Utah Tech Jan. 18, 2023							
FT	М	STEAL	S BLO	DCKS I	MINUTES							
6		4		2	34							
3 times at Wyc Dec. 3,	iming	2 times, la vs. Park (A Feb. 21, 20	AZ) Dec.	f. Baptist 29, 2022	vs. Utah Tech Jan. 18, 2023							
	1st	Half		2nd Half								
POIN	TS											
REB.												
••••••												

 PURPLE
 shading denotes a career high set this season

 SEASON HIGHS

PLAYER BIOS

NOTES

THIS SEASON

» SENIOR SEASON: Working to return from shoulder surgery.

OTHER NOTES

- » RETURNED HOME: After two years at Hutchinson CC in Kansas and one year at UNLV in 2021-22, returned to Phoenix. "It's overwhelming. I knew I had a lot of love in this city, but seeing it and actually feeling it is different. Playing in my hometown means everything. I honestly didn't know how big it was going to be for me when I was making the decision, but now I'm feeling the love. I'm learning how many people I represent, my family, myself, everybody in my neighborhood and community. It's big and I'm loving it."
- » IN VEGAS: Appeared in 25 games and started 12 of them in his lone season with the Runnin' Rebels. Was tied for fifth in the nation in free throw percentage (93.5%) among individuals with at least 30 attempts.
- » BLOODLINES: Older brother, Jordan, played basketball professionally in China and Mexico.

				GAME	LOG										
8 8 8 8				SHOOTING		REB	OUNDI	NG							
Opponent	Date	GS Min	FG	3PT	FT	0	DT	Α	PF	A	TO	BLKS	TL P	TS	AVG

CAREE	: K	5	ΙΑΙ	5													(SH <i>I</i>	ADIN	IG DE		ES P	REV	IOUS	SCHU	JOLSJ
Year	GP	GS	MIN	MPG	FG	FGA	PCT	3PM	3PA	3PCT	FT	FTA	PCT	OFF	DEF	TOT	AVG	PF	AST	APG	TO	BLK	STL	PTS	PPG
2021-22 (So.)	25	12	416	16.6	27	75	36.0	14	53	26.4	29	31	93.5	8	21	29	1.2	26	34	1.4	15	2	8	97	3.9
2022-23 (Jr.)	31	16	655	21.1	61	159	38.4	34	95	35.8	24	34	70.6	6	68	74	2.4	56	70	2.3	48	8	20	180	5.8
2023-24 (Sr.)	0	0	0	0.0	0	0	0.0	0	0	0.0	0	0	0.0	0	0	0	0.0	0	0	0.0	O	0	0	0	0.0
Total	56	28	1071	19.1	88	234	37.6	48	148	32.4	53	65	81.5	14	89	103	1.8	82	104	1.9	63	10	28	277	4.9







24 DUKE BRENNAN

FORWARD • SOPHOMORE • 6-10 • 250 CHANDLER, ARIZ. HILLCREST PREP ARIZONA STATE

CURRENT STATS

0.0	0.0	0.0	0.0	0.0	0.0					
PPG	RPG	APG	FG%	FT%	3P%					
TRAC 10+ point		i	Sea: 0		Career 1					
<u>10+ rebou</u>			0		0					
5+ assists Double-do			ן ו		U N					
Led team			0		1					
CAR	EER	HIG	HS							
POIN	NTS	REBS	S ASS	SISTS	3-PT M					
1	2	7		1						
at San Fr Dec. 21		at Cal Feb. 11, 20	23 vs.	es, last: Arizona 10, 2023						
FT	М	STEAL	S BLO	DCKS	MINUTES					
6		1		3	27					
at San Fr Dec. 21		7 times, la at San Franc Dec. 21, 20	isco Jan.	gon State 14, 2023	at Cal Feb. 11, 2023					
	1st	Half		2nd Half						
POINT	٢S									
REB.										

PURPLE	shading	denotes a career hig	h set this season
SEASO	N HIGHS)	
POINTS	REBS	ASSISTS	3-PT M
FT M	STEALS	BLOCKS	MINUTES

GCULOPES.COM	

PLAYER BIOS



NOTES

THIS SEASON

» CROSSTOWN MOVE: Transfers to GCU for second collegiate season.

OTHER NOTES

- » FRESHMAN RECORD HOLDER: Was one of four Sun Devils to appear in all 36 of the team's games. Set the program's all-time record for most games played by a freshman.
- » FLAGGS CONNECTION: Best friends with Lopes teammate Malcolm Flaggs and both transferred from Arizona State. Formed a "brother-like relationship" as high school teammates and with Flaggs' father training them.
- **ATHLETIC FAMILY:** Father, Bill, played college football at Cal State Fullerton from 1986 to 1989. Sister, Breann, played golf at Utah Valley in 2019-20. Has a long list of accomplished athletes in his extended family including: cousin, Brent, played football at UCLA and is the head football coach at San Jose State; second cousin, Colt, was a Heisman finalist as Hawaii's quarterback who had stints in the NFL; grandfather, Bill, played football at Santa Clara; other cousins have played basketball at Kansas (Dillon Wilhite), football at Arizona (Brad Brennan) and volleyball at USC and Georgetown (Brennan and Peyton Wilhite).

				GAME	LOG							
				SHOOTING			BOUI		-			
Opponent	Date	GS Min	FG	3PT	FT	0	D	T	Α	PF	A	TO BLK STL PTS AVG

CAREE	ER	S	ΤΑΤ	'S													(SH/	ADIN	IG DE	ENOT	es p	REV	IOUS	SCHO	DOLS)
Year	GP	GS	MIN	MPG	FG	FGA	PCT	3PM	3PA	3PCT	FT	FTA	PCT	OFF	DEF	TOT	AVG	PF	AST	APG	TO	BLK	STL	PTS	PPG
2022-23 (Fr.)	35	1	301	8.6	23	46	50.0	0	0	0.0	29	46	63.0	41	38	79	2.3	58	5	0.1	13	17	7	75	2.1
2023-24 (So.)	0	0	0	0.0	0	0	0.0	0	0	0.0	0	0	0.0	0	0	0	0.0	0	0	0.0	O	0	0	0	0.0
Total	35	1	301	8.6	23	46	50.0	0	0	0.0	29	46	63.0	41	38	79	2.3	58	5	0.1	13	17	7	75	2.1

< 38 >



30 GABE MCGLOTHAN

FORWARD • RS-SENIOR • 6-7 • 235 GILBERT, ARIZ. BASHA HS

SOUTHEAST MISSOURI STATE ('18-19)

CURRENT STATS

TRACKING 10+ points 10+ rebounds 5+ assists Double-doubles Led team in points CAREER HIGH POINTS REBS 35 VS. Seattle U March 9, 2023 FT M STEALS 12 VS. Pepperdine Dec. 17, 2022 Ist Half POINTS 18, vs. UTRGV Feb. 15, 2023	Season Career 0 47 0 22 0 0 0 1/
POINTS REBS 35 Vs. Seattle U March 9, 2023 FT M FT M STEALS 12 Vs. Pepperdine Dec. 17, 2022 Ist Half POINTS 18, vs. UTRGV	0 16 0 10
35 18 vs. Seattle U March 9, 2023 vs. Northern lov Nov. 22, 2022 FT M STEALS 12 3 vs. Pepperdine Dec. 17, 2022 3 times, last: vs. Loyola Maryme Dec. 7, 2022 1st Half POINTS 18, vs. UTRGV	HS
vs. Seattle U March 9, 2023 vs. Northern Ion Nov. 22, 2022 FT M STEALS 12 3 vs. Pepperdine Dec. 17, 2022 1st Half POINTS 18 , vs. UTRGV	ASSISTS 3-PT M
12 3 vs. Pepperdine Dec. 17, 2022 3 times, last: vs. Loyola Marymo Dec. 7, 2022 1st Half POINTS 18, vs. UTRGV	
Dec. 17, 2022 vs. Loyola Marymo Dec. 7, 2022 1st Half POINTS 18 , vs. UTRGV	S BLOCKS MINUTES
POINTS 18, vs. UTRGV	nount Dec. 4, 2018 Jan. 24, 2019
	2nd Half
	21 , at UT Martin Feb. 14, 2019
REB. 9 , (2x) last vs. N Nov. 22, 2022	N. Iowa 9 , (4x) last vs. N. Iowa Nov. 22, 2022
PURPLE shad	ading denotes a career high set this season

SEASO	N HIGHS		
POINTS	REBS	ASSISTS	3-PT M
FT M	STEALS	BLOCKS	MINUTES



NOTES

THIS SEASON

- » PRESEASON HONORS: One of five individuals selected to the 2023 Preseason All-WAC team.
- » REBOUND COUNTDOWN: Needs 25 rebounds to become GCU's leading rebounder at the D-I level (Keonta Vernon, 631).
- » 1,000-POINT COUNTDOWN: While he's already eclipsed 1,000 points for his college career, he's also staring down the 1,000-point marker in his Lopes career alone. McGlothan needs 106 points to become the 27th member of GCU's 1,000-point club.

OTHER NOTES

- » TOURNEY RUN: Helped lead GCU to WAC Tournament quarterfinal win over Seattle U with a career-high of 35 points on March 9. Landed on the All-Tournament team.
- » ALL-WAC: After being named to the Preseason All-WAC second team, lived up to the hype with a second-team selection in 2022-23.
- » STARTER: Earned first GCU start in second game of 2021-22 season and has started every game since.
- » GCU CONNECTION: Brother, Aidan, played soccer at GCU from 2014-17.

				GAME	LOG									
				SHOOTING		RE	EBOU	NDIN	IG					
Opponent	Date	GS Min	FG	3PT	FT	0	D	T	Α	PF	A	TO BLK S	TL PTS	AVG

*****							*******												• • • • • •						******
CAREE	AREER STATS															(SHADING DENOTES PREVIOUS SCHOOLS)									
Year	GP	GS	MIN	MPG	FG	FGA	PCT	3PM	3PA	3PCT	FT	FTA	PCT	OFF	DEF	TOT	AVG	PF	AST	APG	TO	BLK	STL	PTS	PPG
2018-19 (Fr.)	31	11	670	21.6	93	204	45.6	21	60	35.0	26	43	60.5	58	134	192	6.2	98	29	0.9	41	20	20	233	7.5
2020-21 (So.)	24	0	404	16.8	57	98	58.2	5	15	33.3	28	42	66.7	44	84	128	5.3	60	14	0.6	24	6	7	147	6.1
2021-22 (So.)	31	30	815	26.3	97	222	43.7	36	110	32.7	57	78	73.1	54	151	205	6.6	86	23	0.7	46	12	20	287	9.3
2022-23 (Jr.)	36	36	1039	28.9	169	324	52.2	37	107	34.6	85	119	71.4	86	188	274	7.6	93	31	0.9	61	22	21	460	12.8
2023-24 (Sr.)	0	0	0	0.0	0	0	0.0	0	0	0.0	0	0	0.0	0	0	0	0.0	0	0	0.0	0	0	0	0	0.0
Total	122	77	2928	24.0	416	848	49.1	99	292	33.9	196	282	69.5	242	557	799	6.5	337	97	0.8	172	60	68	1127	9.2

GCULOPES.COM



#LOPESUP





33 ISAIAH *SHAW*

GUARD • RS-FRESHMAN • 6-8 • 205 ROME, ITALY DAVIDSON ACADEMY PHH PREP

CURRENT STATS

CUR	KEN	1 21	AIS								
0.0	0.0	0.0	0.0	0.0	0.0						
PPG	RPG	APG	FG%	FT%	3P%						
TRAC 10+ points 10+ rebou 5+ assists Double-do	s nds		Sea ((((]	Career 1 0 0						
Led team i	in points		()	0						
CAR	EER	HIG	HS								
POIN	ITS	REBS	S ASS	SISTS	3-PT M						
1′	1	6		2	2						
vs. Benec Nov. 26,		vs. Benedic Nov. 26, 20	22 vs. Be	nes, last: enedictine 26, 2022	vs. SD Christian Nov. 9, 2022						
FT	М	STEAL	S BL	OCKS	MINUTES						
2		1			23						
vs. Benec Nov. 26,		2 times, la vs. Benedic Nov. 26, 20	tine		vs. Benedictine Nov. 26, 2022						
	1st	Half		2nd Half							
POINT	s			11 , vs. Ber Nov. 26, 202							
REB.		vs. Benedic . 26, 2022	tine	e 4 , vs. Benedictine Nov. 26, 2022							
PUR	PLE	st	ading denotes	a career high s	et this season						

SEASON HIGHS

JEAJUI			
POINTS	REBS	ASSISTS	3-PT M
FT M	STEALS	BLOCKS	MINUTES

NOTES

THIS SEASON

» INJURY RETURN: Cleared to return to floor after missing time for knee injury sustained in a practice leading up to Dec. 17's game against Pepperdine last season.

OTHER NOTES

- » PHOENIX BALL: Moved to Phoenix in 2020 after father, Casey, accepted coaching position at GCU. Spent year refining game at PHH Prep.
- » **BLOODLINES:** Father, Casey, played at Toledo, was a pick of the Philadelphia 76ers in the 1998 NBA Draft, had a lengthy international pro career and is currently an assistant coach on the Lopes staff. Uncle, Bryce, is GCU's head coach. Mother, Dana, was a standout basketball player at Toledo.
- » FAMILY: Joined by younger brother, Caleb, a Northern Colorado transfer. Teams up with Caleb for GCU's second brother duo of the D-I era (Tim and Michael Finke in 2018-19).
- » OLDER OR YOUNGER?: Although being born 1 year, 5 months and 2 days earlier than Caleb, younger brother Caleb is a sophomore and older brother Isaiah is a redshirt freshman. Isaiah redshirted his first two seasons with the Lopes (one standard and one medical.)

6 6 7 8 8 8 8 8 8				GAME	LOG							
				SHOOTING		RE	EBOU	NDIN	IG			
Opponent	Date	GS Min	FG	3PT	FT	0	D	T	Α	PF	A	TO BLK STL PTS AVG

CAREER STATS

Year		GP	GS	MIN	MPG	FG	FGA	PCT	3PM	3PA	3PCT	FT	FTA	PCT	OFF	DEF	TOT	AVG	PF	AST	APG	TO	BLK	STL	PTS	PPG
2022-23 (H	Fr.)	7	0	65	9.3	11	25	44.0	7	13	53.8	2	3	66.7	6	5	11	1.6	4	4	0.6	3	0	2	31	4.4
2023-24 (H	Fr.)	0	0	0	0.0	0	0	0.0	0	0	0.0	0	0	0.0	0	0	0	0.0	0	0	0.0	0	0	0	0	0.0
Total		7	0	65	9.3	11	25	44.0	7	13	53.8	2	3	66.7	6	5	11	1.6	4	4	0.6	3	0	2	31	4.4

ATTRIBUTE	s		CE/		N / C	CARE	ED C	TAT	2		CAREER HIGHS	QUICK NOTES
RAY											PTS 38 1/18/23 vs. Utah Tech	» PRESEASON P.O.Y.: WAC Preseason Player of the Year (GCU's fifth).
	ISON		GP	GS	PPG	RPG	APG	FG%	3P%	FT%	REB 13 2/22/21 vs. Charleston Southern	» '23 WAC TOURNEY: Recorded 80 points, 21 rebounds and 23 assists to win
PRESEASON G • Jr. • 6-	-4 • 195	This Year	0	0	0.0	0.0	0.0	0.0	0.0	0.0	AST 8 3/11/23 vs. Southern Utah	Most Outstanding Player in GCU's championship run.
POR Greenville, S Presbyteria		Career	88	88	17.4	4.3	3.1	40.0	29.6	79.7	STL 4 1/12/22 at Gardner-Webb MIN 50 2/26/22 at UNC Asheville	 » FIRST TEAMER: Led WAC in scoring for conference games at 21.1 points. » NBA DRAFT: Tested draft waters in Summer 2023 before opting to return.
	MICHAEL		GP	GS	PPG	RPG	APG	FG%	3P%	FT%	PTS REB	» INDONESIA: Indonesia's first Division I basketball scholarship player.
F • Fr. • 6-		This Year	0	0	0.0	0.0	0.0	0.0	0.0	0.0	AST	» NBA GLOBAL ACADEMY: Made move to Australia where he was in year-round development program for top international prospects.
Jakarta, Ind		Career	0	0	0.0	0.0	0.0	0.0	0.0	0.0	STL MIN	» NATIONAL TEAM: Played for Indonesian National Team from 2019-22.
SYDNEY											PTS 28 2/26/22 at Wake Forest	
			GP	GS	PPG	RPG	APG	FG%	3P%	FT%	REB 19 12/17/22 vs. Florida A&M	» LOPES CONNECTION: Mentored since fifth grade by Vernard Hollins, a former pro who starred for GCU assistant Ed Schilling at Wright State.
F • Sr. • 6-	-8 • 270	This Year	0	0	0.0	0.0	0.0	0.0	0.0	0.0	AST 3 (3x), last: 3/5/22 vs. Virginia	» LOUISVILLE CAREER: Appeared in 60 games with 37 starts, tallying 355
2 Fort Wayne, Louisville	e, Ind.	Career (4-yr)	60	37	5.9	4.4	0.5	60.6	0.0	51.0	STL 1 (11x), tast: 3/4/23 at Virginia MIN 35 1/11/23 at Clemson	points in two seasons with the Cardinals.
LÖK			GP	GS	PPG	RPG	APG	FG%	3P%	FT%	PTS 9 12/17/22 vs. Portland	» AS A DUCK: Became a rotation regular in 2022-23, starting the Ducks' three
WUR	0 010	This Year	0	03	0.0	0.0	0.0	0.0	0.0	0.0	REB 8 12/20/22 vs. Utah Valley AST 1 (10x), last: 3/21/23 vs. Wisconsin	NIT games and averaging 21.3 minutes, 5.7 points and 3.0 rebounds. GRAD: Majored in Political Science and International Studies at Oregon.
F • Sr. • 6- North Omah		Career	51	3	2.0	1.6	0.0	37.3	30.2	73.5	STL 1 (4x), last: 3/15/23 vs. UC Irvine	» SKAD: Majored in Political Science and international Studies at Oregon. » LATE START: Did not play on his first basketball team until seventh grade
5 Oregon			51	U	2.0	1.0	0.2	07.0	00.2	, 0.0	MIN 24 12/17/22 vs. Portland	before rising to become a D-I prospect.
MALCOL FLAGG			GP	GS	PPG	RPG	APG	FG%	3P%	FT%	PTS REB	» BRENNAN CONNECTION: Formed brother-like relationship with fellow Lope Duke Brennan as high school teammates with Flaggs' father training them.
G • R-Fr. •		This Year	0	0	0.0	0.0	0.0	0.0	0.0	0.0	AST	Both were at ASU in 2022-23 and transferred together to GCU.
Tuba City, A Arizona Stat	Ariz.	Career	0	0	0.0	0.0	0.0	0.0	0.0	0.0	STL MIN	» BLOODLINES: Born on Navajo reservation before family moved to Chandler at Age 2. Makes frequent visits to reservation to visit family.
TYON	116										PTS 13 12/11/20 vs. Omaha	Age 2. Makes frequent visits to reservation to visit family. » DRESS REHEARSAL: Led Lopes scorers with 23 points on 8-for-12 shooting
GRANT-I	FOSTER		GP	GS	PPG	RPG	APG	FG%	3P%		REB 8 12/5/20 vs. North Dakota State	in Lopes' exhibition on Nov. 1.
G • Sr. • 6-	-7 • 210	This Year	0	0	0.0	0.0	0.0	0.0	0.0	0.0	AST 1 (5x), last: 11/10/21 vs. Coppin State	» RETURN: Limited to one college basketball game in the past two years after being benefitelized at helfting of 2021 appear with DeDaul
7 Kansas City DePaul	y, Kan.	Career (4-yr)	23	1	3.3	2.2	0.2	40.0	16.0	56.5	STL 2 (5x), last: 11/10/21 vs. Coppin State MIN 22 12/5/20 vs. North Dakota State	being hospitalized at halftime of 2021 season opener with DePaul. FAMILY: Cousin is Ish Wainwright, currently with the Portland Trail Blazers.
			62		ppe	DDC	400	EC0/	200/	ET0/	PTS 28 2/11/23 vs. Marshall	» CROSS-COUNTRY MOVE: Makes a similar East Coast-to-desert move as Ray
MOOR	E	This Vere	GP	GS	PPG	RPG	APG	FG%	3P%		REB 11 2/2/23 vs. Georgia Southern	Harrison successfully did last season, transferring from Georgia State.
G • Jr. • 6- North Little	-4 • 205 Rock Ark	This Year	0	12	0.0	0.0	0.0	0.0	0.0	0.0	AST 5 12/18/20 vs. Carver College STL 5 2/11/23 vs. Marshall	» INJURY RETURN: Made a big impact after missing first 18 games of 2022-23. Returned on Jan. 19, 2023, and led team with 14.2 points per game.
8 Georgia Sta		Career	52	13	5.9	2.5	0.8	43.0	30.1	69.7	MIN 39 2/11/23 vs. Marshall	TOURNEY EXPERIENCE: Made NCAA tourney with Georgia State in 2022.
JOVAN			GP	GS	PPG	RPG	APG	FG%	3P%	FT%	PTS 26 2/3/22 vs. Seattle U	» RETURN FOR 5TH: Back for fifth season, looking to return from knee injury
		This Year	0	0	0.0	0.0	0.0	0.0	0.0	0.0	REB 12 2/13/20 vs. Kansas City AST 10 11/19/19 vs. Montana State	that has sidelined him since Jan. 5, 2023, at Sam Houston. PRESEASON MVP: While Harrison holds the accolade this year, Blacksher
G • Sr. • 5- Oakland, Ca	alif.	Career	97	97	12.7	3.8	4.0	41.4	33.1	76.4	STL 7 11/18/22 vs. Grambling	was the WAC's Preseason Player of the Year prior to last season.
10 Shadow Mo	ountain HS					0.0	4.0		50.1	. 0.4	MIN 41 2/13/20 vs. Kansas City	» 1K: Is the fourth member of GCU's D-I 1,000-point club.
			GP	GS	PPG	RPG	APG	FG%	3P%	FT%	PTS 19 11/26/22 vs. Jacksonville State REB 7 11/11/22 vs. Texas A&M-Commerce	» FAMILY: Transfers to GCU where he will join Isaiah (brother), assistant coach Casey (father) and head coach Bryce Drew (uncle).
SHAW 6 • So. • 6		This Year	0	0	0.0	0.0	0.0	0.0	0.0	0.0	AST 2 (4x), last: 12/29/22 at Weber State	» FRESHMAN CONTRIBUTOR: Played in all 32 games for Northern Colorado as
Phoenix, Ari	riz.	Career	32	1	5.2	2.3	0.6	37.5	26.9	60.8	STL 1 (9x), last: 2/18/23 at Eastern Wash. MIN 26 (2x), last: 11/27/22 at New Mexico	true freshman in 2022-23. Averaged 17.1 minutes. » OLDER OR YOUNGER: Despite being listed as soph., is younger than Isaiah.
MARQUI											MIN Z6 [Zx], tast: 11/2//22 at New Mexico PTS	
JOSEP			GP	GS	PPG	RPG	APG	FG%	3P%		REB	» CANADA -> USA: Moved from Toronto area to Phoenix before junior year of high school in pursuit of dream of playing college basketball.
G • Fr. • 6- Toronto, Car	-1 • 195	This Year	0	0	0.0	0.0	0.0	0.0	0.0	0.0	AST STL	» DREAM OF GCU: Long dreamed of playing basketball at GCU and got offer
12 Dream City	Christian	Career	0	0	0.0	0.0	0.0	0.0	0.0	0.0	MIN	from Coach Drew in Summer of 2023.
NOAH AMENH	IVIICED		GP	GS	PPG	RPG	APG	FG%	3P%	FT%	PTS REB	» RETURN: Cleared to return to basketball this summer after successful
C • Fr. • 7-	-0 • 250	This Year	O	0	0.0	0.0	0.0	0.0	0.0	0.0	AST	recovery from high school injury. MULTI-SPORT: Also competed in swimming and volleyball.
21 Goodyear, A Estrella Foo	Ariz.	Career	0	0	0.0	0.0	0.0	0.0	0.0	0.0	STL MIN	» GCU ROOTS: Mom, Heather (nee Guiney), played basketball at GCU ('94-00).
JOSH			62		DDC	DDC	400	EC0/	200/	ET0/	PTS 14 1/18/23 vs. Utah Tech	» SENIOR SEASON: Seeking return from summer surgery.
BAKER		This Year	GP		PPG	RPG	APG	FG%		FT%	REB 7 12/17/22 vs. Pepperdine AST 6 (2x) lost 2/21/22 vs. Pepperdine	» RETURNED HOME: After two years at Hutchinson CC in Kansas and one year
G • Sr. • 6- Phoenix, Ari		This Year	0 56	0 28	0.0	0.0	0.0	0.0 37.6	0.0 32.4	0.0 81.5	AST 6 (2x), last: 2/21/23 vs. Park (Ariz.) STL 4 (2x), last: 2/21/23 vs. Park (Ariz.)	at UNLV, returned to Phoenix and played 31 games for Lopes in 2022-23. BLOODLINES: Older brother, Jordan, played basketball professionally in China
22 UNLV		Career	00	٢Q	4.9	1.8	1.9	J/.0	JZ.4	01.0	MIN 34 1/18/23 vs. Utah Tech	and Mexico.
			GP	GS	PPG	RPG	APG	FG%	3P%	FT%	PTS 12 12/21/22 at San Francisco REB 7 2/11/23 at Cal	» FRESHMAN RECORD HOLDER: One of four ASU players to appear in all 36 games. Set program's all-time record for most games played by a freshman.
BRENN F • So. • 6		This Year	0	0	0.0	0.0	0.0	0.0	0.0	0.0	AST 1 (5x), last: 3/10/23 vs. Arizona	 » ATHLETIC FAMILY: Father, Bill, played college football at Cal State Fullerton.
Chandler, A 24	Ariz.	Career	35	1	2.1	2.3	0.1	50.0	0.0	63.0	STL 1 (7x), last: 12/21/22 at San Francisco MIN 27 2/11/23 at Cal	Long list of family ties in athletics including San Jose State head football coach Brent Brennan and former Heisman finalist Colt Brennan.
GABE	110										MIN 27 2/11/23 at Cat PTS 35 3/9/23 vs. Seattle U	
)THAN		GP	GS	PPG	RPG	APG	FG%	3P%		REB 18 11/22/22 vs. Northern Iowa	» PRESEASON HONORS: One of five honorees on Preseason All-WAC team. » REBOUND COUNTDOWN: Needs 25 rebounds to set GCU D-I career record.
PRESEASON F • R-Sr. •	• 6-7 • 235	This Year	0	0	0.0	0.0	0.0	0.0	0.0	0.0	AST 3 (7x), last: 12/10/22 vs. North Texas STL 3 (3x), last: 12/7/22 vs. LMU	» REDUND COUNTDOWN: Weeks 25 rebounds to set GCO D-1 career record. » 1,000-POINT COUNTDOWN: While already over 1,000 points for his career,
ALL-WAC Gilbert, Ariz		Career	122	77	9.2	6.5	0.8	49.1	33.9	69.5	STL STL <td>needs 106 points to join GCU's 1,000-point club.</td>	needs 106 points to join GCU's 1,000-point club.
ISAIAH			GP	GS	PPG	RPG	APG	FG%	3P%	FT%	PTS 11 11/26/22 vs. Benedictine	» RETURN: Cleared to return after missing time with knee injury in 2022-23.
SHAW		This Year	0	03	0.0	0.0	0.0	0.0	0.0	0.0	REB 6 11/26/22 vs. Benedictine AST 2 (2x) last: 11/26/22 vs. Benedictine	» BLOODLINES: Father, Casey, is a Lopes assistant coach and played in NBA and overseas. Younger brother, Caleb, joined the Lopes this offseason. Uncle,
G • R-Fr. • Rome, Italy		Career	7		4.4	1.6	0.6	44.0	53.8	66.7	STL 1 (2x) last: 11/26/22 vs. Benedictine	Bryce, is GCU's head coach. Mother, Dana, was a basketball standout at
33 PHH Prep				Ŭ			0.0		2010	50.1	MIN 23 11/26/22 vs. Benedictine	Toledo.
											sound a sheathan dae sheathan ann a bhab an 1976 bh	

REDSHIRTS:

purple shading denotes career high was achieved or matched this season