AGENCY FOR INTERNATIONAL DEVELOPMEN WASHINGTON, D. C. 1983 BIBLIOGRAPHIC INPUT SHEET	Batch 78 ARDA
A. PRIMARY	AF00-1410-0000
A. SECONDARY	
Plant production-Leguminous 9	ains and vegetables-Beans
RUBTITLE	
	Lituring Los Banos 1977:
.Mungbean Sym., 1st, Univ.or the P	1111ppines, Los Balos, 1977
DATE 5. NUMBER OF PAGE	S . ARC NUMBER
2540. 259	ARC
E ORGANIZATION NAME AND ADDRESS	
	A. PRIMARY Food production and nutrition B. SECONDARY Dlant production-Leguminous gr NUBVITLE Mungbean Sym., 1st, Univ. of the Pl es_Dept. of Agr.

(Jointly sponsored by Univ.of the Philippines at Los Banos, SEARCA, Asia Found., PCARR, AVRDC and Dept.of Agr., Philippines)

9. ABSTRACT

The mungbean was selected for intensive research by the Asian Vegetable Research and Development Center because it is an excellent source of high quality protein and could contribute substantially to closing the protein gap. Use of the mungbean as a simple, nutritious, low cost, protein and calorie source for children has long been recognized in the Philippines and development of outstanding varieties has been achieved. This document contains the fifty-four papers presented at the First International Mungbean Symposium where participants from sixteen countries gathered to exchange and expand current information about the mungbean. The utilization and economics of mungbean production focused on constraints limiting the use of mungbean as a major protein source in Asian diets. Papers on Management, protection, and varietal improvement explore ways to expand production of this important pulse. Problems requiring more study are pests and disease, poor plant architecture, irregular response to environment, and the numerous harvests required by pod-shattering and indeterminate growth habit. Low farm yield resulting from unimproved management practices results in low income to the farmer in spite of a relatively high unit price.

10, CONTROL NUMBER	82			1. PRICE OF DOCUMENT
12. DESCRIPTORS	an a			13. PROJECT NUMBER
Beans Breeding		Mungbeans? Plant protection		14. CONTRACT NUMBER AID/ta-G-1260 GTS
Economic factors Meetings		Research		15. TYPE OF DOCUMENT
AID 590-1 (4-74)			- M	

## PN-AAF-282

AID/ta-G-1260GTS AVRDC

# The 1st International Mungbean Symposium

## Foreword

and the second second

This publication contains papers presented at the First International Symposium on Mungbean. Held between August 16-19, 1977 at the University of the Philippines, Los Baños (UPLB), the project was jointly sponsored by the University, the Southeast Asian Regional Center for Graduate Study and Research in Agriculture (SEARCA), the Department of Agriculture of the Philippines, the Asia Foundation, the Philippine Council for Agriculture and Resources Research (PCARR), and the Asian Vegetable Research and Development Center (AVRDC).

More than 135 participants and observers from 16 countries and 45 research, educational, government, and private organizations gathered to exchange and expand current information about the mungbean. Mungbean production in various countries was assessed through country reports. The utilization and economics of mungbean production focused on constraints limiting the use of mungbean as a major protein source in Asian diets. Papers on management, protection, and varietal improvement sought ways to expand production of this improtant pulse.

The following notes apply to the papers published herein. All references to mungbean are to *vigna radiata* (L) Wilczek. The metric system is used throughout the Proceedings and all currency is in US\$ based on local currency equivalents. A Single asterisk (\*) means significant at the 5% level; a double asterisk (\*\*) means significant at the 1% level. Color photographs of the various mungbean diseases and insect pests is on page **157**.

The editor and staff wish to thank the many people who assisted in the preparation of the Proceedings. As it should, the Symposium brought enthusiastic participation from workers and researchers alike. Special appreciation goes to all the helpers and assistants from the sponsoring agencies.

3

Introduction

## Introduction

4

The mungbean is an excellent source of high quality protein in Asian diets. As pointed out by Dr. J. D. Drilon, Director of SEARCA in his opening remarks at this Symposium, with at least 500 million people in the world undernourished, this crop could contribute substantially to closing the "protein gap". The crop was selected by AVRDC for intensive research for this reason. It was also chosen for examination and reporting in an international meeting because substantial progress has been made by the many national and international program scientists engaged in improving the mungbean.

The University of the Philippines at Los Baños was an especially appropriate location for the meeting because of the university's large group of scholars and teachers devoted to agriculture and rural development and particularly because of the outstanding results in mungbean breeding and improvement work going forward in its College of Agriculture. Chancellor Abelardo G. Samonte pointed out in welcoming us to his campus, that the association of the many national and regional institutions at UPLB is producing a synergistic impact of the many disciplines directed toward the improvement of food crops and nutrition and training of manpower for scientific agriculture.

Another of the co-sponsors, the Philippine Council for Agriculture and Resources Research, represented by Director-General Dr. J. C. Madamba pointed out that PCARR has emphasized legume protein production for the Philippines via their pivotal role in organizing and funding the national research program. One of the important results anticipated by the sponsors of the symposium is the formation of an international network of mungbean research and extension workers, who will extend this emphasis to other nations.

The welcome to the participants from Agricultural Secretary Arturo R. Tanco Jr., delivered by Assistant Secretary Jose P. Leviste Jr., emphasized the national commitment to improvement of agriculture, food production, nutrition and health.

Use of the mungbean as a simple, nutritious, low cost, protein and calorie source for children has long been recognized in the Philippines and development of outstanding varieties has been achieved.

Many problems 'remain; however, pests and disease, poor plant architecture, irregular response to environment, and the numerous harvests required by pod-shattering and indeterminate growth habit are recognized as limitations. Low farm yield resulting from unimproved management practices results in low income to the farmer in spite of a relatively high unit price. This symposium owes much to the generosity of donors who supported the travel of Asian scientists to the meeting. Foremost among these is the Asia Foundation, who funded travel for scientists from nine countries. The Rockefeller Foundation, the United States Agency for International Development, the Tropical Agriculture Research Center of Japan, and the Ford Foundation also contributed to international travel. PCARR and the BPI supported the travel and expenses for Philippines scientists.

Our great thanks also go to Dr. Hyo Guen Park, AVRDC mungbean breeder, who corresponded at length with scientists around the world to organize the papers and the scientific subject matter for the symposium. The excellent staff help from SEARCA and the UPLB made local arrangements an efficient and attractive feature of the meeting. Special credit for this work goes to Drs. A.O. Gagin and R. Barba of SEARCA; Drs. I.C. Cagampang and F.C. Quebral of UPLB; and H.A. Custodio, F.B. Ballon, Ms. R. Tejam, and Dr. A. Palo of the Department of Agriculture. Our gratitude also extends to Robert L. Cowell, AVRDC's editorial associate who edited the manuscript to its present concise and attractive form by working with many scientists even before their papers were presented.

> J.C. Moomaw Director

# Production

### MUNGBEAN RESEARCH AND PRODUCTION IN SRI LANKA

N. Vignarajah --- 9

#### MUNGBEAN PRODUCTION IN THAILAND

Arwooth Nalampang --- 12

#### MUNGBEAN IN WEST MALAYSIA

Abu Kassim b. Abu Bakar, Abdul Rahman b. Haron, and Zainol b. Abd. Aziz --- 15

#### MUNGBEAN IN NEPAL

M.P. Bharati --- 18

### MUNGBEAN CULTIVATION IN BANGLADESH

MD. Ashraful Islam --- 21

## YIELD POTENTIAL OF Vigna radiata AND Vigna mungo IN SUMMER RAINFALL CROPPING AREAS OF AUSTRALIA

R.J. Lawn --- 24

7

#### PRODUCTION POTENTIALS OF MUNGBEAN AND GAPS LIMITING ITS PRODUCTIVITY IN INDIA

Second and B.S. Yadav --- 28 add. notized covered Intertaction Covered Singh and B.S. Yadav --- 28

# Production

ANRAL THE ST DEST OF ST DEST OF SEC.

Markatsah (K.K.Shibi at Kangala)
 Markatsah (K.K.Shibi at Kangala)

and a star of the star star with a star of the star of

ALLANDER VIA STATEMENT TATEMENT.

AS --- Real A.

R

ATOMIC STATES OF A MARKING TO SCALTFRING TO A TERMS - ATOMICAL STATES AND A STATES

N. VIGNARAJAH is Leader, Grain Legumes Improvement Program, Agricultural Research Station, Maha Illuppallama, Sri Lanka

## Munabean Research and Production in Sri Lanka

N. Vignarajah

#### IMPORTANCE AND UTILIZATION

Mungbean is popularly known as green gram in Sri Lanka. It is one of the 6 major grain legumes cultivated in the country; the others being cowpea, black gram, soybean, groundnut, and pigeon pea. Of these, green gram was the most popular food in our diet until recently. However, it is now second to cowpea for which there are fewer production constraints.

Grain legumes are the major source of protein in Sri Lanka. Green gram, used either in the split form or to make curry spiced with chilis, is consumed with rice. Boiled, it is the eaten with grated coconut for breakfast. And it is also used in making a variety of sweetmeats. In all these preparations, green gram is preferred to cowpea since it cooks easily and the people are used to it. However, the current cost of green gram is about twice that of cowpea.

Grain legumes were freely imported prior to 1970. Since 1970, foreign exchange difficu ties and increasing world market price progressively reduced the import of grain legumes until now they have been discontinued altogether. This has given a boost to the local cultivation of green gram and other grain legumes. Consequently, production and research efforts have been intensified.

#### ECOLOGY

The total land area of Sri Lanka is 6.6 million ha. Divided into 3 agroclimatic zones namely, dry, intermediate, and wet - the dry zone comprises 4.7 million ha. Approximately rend treation and rough group reference and and recorded and the set we because and the half this area is available for agriculture. Fight Webes

The bi-modal rainfall pattern experienced in the dry zone creates 2 well-defined rainy seasons, the Maha and the Yala. The Maha, from mid-October to late January, is the major cultivation season. The Yala is the minor cultivation season and occurs from late March or early April to late May. early Aprilito late May. (13)

The wet, and some parts of the intermediate, zones are more suitable for the cultivation of plantation (perennial) crops and rice. The soil, climate, and other environmental charac-teristics of the dry zone (and some parts of the intermediate zone) make it both physically possible and economicaly feasible to grow a wide range of annual crops. Green gram is one of the major crops grown in the dry zone.

In summary, green gram is grown: -

- 1. as a <u>Maha</u> rainfed crop in the highlands; 2. as a <u>Yala</u> rainfed crop;

- 3. under Tift irrigation; and
- 4. In paddy fields during both seasons by using irrigation tanks when water is insufficient to grow rice.



#### DISEASES

The Mungbean Yellow Mosaic Virus BMYMV) and the Tobacco Ring Spot Virus (TRSV) are diseases that drastically reduce green gram yields. No sources of resistance have been identified in either virus disease. The plant pathologists suspect that the local strain of MYMV is different from that in India. Cercospora leaf spot Cercorspora canescens) and powdery mildew (Erysiphe polygoni) occur to a lesser extent.

TRSV is seed-borne. There is no passage for the virus in black gram seed. A large number of interspecific crosses between green and black gram have been completed and selections are being made in segregating populations. Segregating populations of such interspecific crosses have also been obtained from AVRDC. Besides having resistance to TRSV, features such as resistance to moisture stress, shattering, and a wide range of pests (storage pests particularly) make it an ideal parent. However, we have not been able to bring about crosses with black gram as the female parent. This implies that if resistance to seed passage for TRSV is governed by extra curomosomal factors, this feature cannot be recovered and extra from these crosses.

The population of white fly (Bemisia tabaci), which is the vector transmitting MYMV, peaks during the cooler months (Dec-Feb). A minor peak occurs in May-June. TRSV also seems to occur from December-February.

CONTRACT OF A SUMPLY OF A SUMPLY OF A

#### INSECT PESTS

The insect pests of economic importance are the beanfly (Melanagromysa phaseoli) and the pod borer (Maruoa testulalis). The beanfly has only one peak, May-July; the pod borer has 2 peaks, December-February, and a minor peak in June. The bug complex, among which the Pentotomid bugs (Nesara sp.) and the Coreid bugs (Riptortis sp.) are the main pests, is likely to develop as a group of major pests. The Bruchids (Callosobrochus sp.), for example, cause enormous damage to stored green gram. The bug complex has only one peak, February-March.

CROP IMPROVEMENT

The leading varieties that have emerged from our crop improvement programs are MI 4, a variety bred locally, and Type 51, an introduction from India.

Our breeding objectives are formulated in consultation with extension and production perent plantstypes and maturity groups to suit Sriege and Objectives 2-5 will not apply to the relatively sonnel. The objectives include selecting differ-Lanka's broad ecological niches. A relatively

indeterminate plant type is considered appropriate for cultivation under Maha rainfed conditions where the levels of management will be low. In this case, the farmer will not risk investing in pest control (including disease and weed control) since he will be dependent on rainfall which might fail.

Other important objectives a are:

- Theresistance to MYMV and TRSV. (We are intensively pursuing this objective through interspecific hybridization with black gram);
- insensitivity to photoperiodism;
- 3. better plant architecture (moderate height obtained by a reduction in internode length without a reduction in node number, reduced leaf size and angle to allow greater light infiltration, and a rigid stem);
- 4. location of pods to present maximum exposure over leaf canopy;
- 5. determinate growth habit with synchronous flowering and maturity combined with nonshattering to reduce the number of harvests:
- 6. optimum response to moisture and fertilizers;
- 7. active nodulation under a wide range of edaphic conditions;
- 8. large glossy green seeds; and

9. acceptable cooking quality and palatability.

12 30 T - T.1+

Weal opt 726

PRODUCTION Satura Segur

1.8%

Cowpea, black gram, and soybean are grain as legume crops that compete with green gram ... Production for 1974-1976 is given in Table 1. There have been no increases in area and production for either soybean or green gram. Soybean was unpopular among farmers due to its limited demand. Now, however, demand for soybean has increased and production is expected to expand considerably. Additional factors affecting competition are: (1) soybean, cowpea, and black gram are less affected by virus diseases, and (2) soybean and black gram can be stored without damage from pests. However, black gram, the least affected by pests, is in inited demand: which because of

hannand the st indeterminate types we are seeking.

	Gre	en gram	Co	wpea	Soyt	pean them to up	Black-	gram
Year	area <sup>b</sup> sown	total harvest	area <sup>b</sup> sown	total harvest	area <sup>b</sup> sown	total harvest	sown	harvest
		mt		mt		mt		mt
1974	10.69	5266	2.99	2138	1.58	1235	1.42	581
0000 1975	9.27	5321	8.75	6783	1.50	1403	2.03	931
1976 🤐	······································	4540	19.24	10746	0.89	839	5.10	2216

Table 1. Production of green gram and competitive grain legumes in Sri Lanka, 1977.<sup>a</sup>

<sup>a</sup>Compiled by S. Williams, INTSOY Economist, from reports received from the Ministry of Agriculture, Sri Lanka. <sup>b</sup>1000 ha.

#### CONCLUSION

Intensified research and production efforts on green gram are of recent origin. Formerly, the most popular grain legume in Sri Lanka, it has been relegated to a secondary position because pests, particularly virus diseases, are serious constraints to production. If these constraints are overcome, green grain is likely to regain its position. Research efforts are being strengthened to overcome these constraints.



ARWOOTH NALAMPANG is Agronomist in the Oil Crops Project, Department of Agriculture, Bangkok, Thailand

## Mungbean Production in Thailand

Arwooth Nalampang

Mungbean has a long production and utilization history in Thailand. It is believed to be one of the crops cultivated since the beginning of civilization. Old literature on ceremonies often make mention of the beans. Furthermore, they are frequently found as one of the ingredients in a number of local food preparations still in use.

In the past, mungbeans were grown in small plots throughout Thailand for local consumption. Any surplus supplies were sold to neighbors. Large scale production was not practiced due to the limited market demand. But, this situation has changed in recent years as mungbeans became an important export commodity. Both area and production increased substantially as the farmers discovered that they could add to their income by growing mungbean. Some production statistics are given in Table 1.

Table 1 shows that area, production, and farm price increased considerably from 1962 to 1975. In 1976, the price jumped abruptly from US\$0.19-US\$0.35/kg due to strong demand in foreign markets. If this price persists, there will undoubtedly be a large future expansion in both area and production.

Table 2 illustrates the export condition of mungbeans. Japan is the leading importer while the Western countries and the Middle East are beginning to import Thai mungbeans in significant quantities. However, the bulk of Thai mungbean exports end up in nearby Asian countries.

For many years mungbeans were treated as a minor crop, and only planted when land and time were available. The best land was devoted to other major crops such as rice, corn, and cassava. Furthermore, only minimum inputs and management practices were provided which resulted in relatively low yields ranging from 600-1,000 kg/ha. In recent years, yields of 2 mt/ha have been reported from several farms using proper cultural and pest management practices.

PLANTING TIMES

As a short season crop, mungbeans can be grown throughout the year but as generally practiced, 3 crop seasons are normal. The early season crop starts in April or May as the first monsoon rains fall. Mungbeans are planted both in upland and lowland paddy fields and harvest is completed before the arrival of the heavy rains. A second planting season is practiced near the end of the rainy season, (Sept - Oct), but only in the upland regions, especially the corn belt of the Central Plain. The land is prepared immediately after corn harvesting and mungbean seeds are broadcast. The crop is usually harvested only a few times, thus the late maturing pods are lost to rats and other pests. About two-thirds of the production comes from this planting. The third cultivation method is practiced in the paddy fields after the rice is harvested and is primarily confined to the lower Central Plain where planting starts in January or February. The residual moisture in the lowland paddy fields is sufficient to produce yields of 600-800 kg/ha. Planting times in the North and Upper Central Plain regions are delayed until March or April in order to avoid low temperatures that frequently occur in January and February. In this case, some supplemental irrigation is necessary to establish the crop before the early monsoon rains arrive.

#### VARIETIES

Research on mungbean varietal improvement is of recent origin. The old local varieties are mostly of "Indian types" and possess such undesirable characters as uneven flowering and pod setting, and shatter easily. If maximum yields are to be obtained, several pickings are necessary and involve considerable labor and time. The identification of several newly introduced varieties show promise from the standpoint of uniform pod setting and maturity. One of these, M-7 A, a "Philippine type," has been released and named Uthong 1. In addition to high yield, large seed size, and shiny seed coat, this new variety re-quires only 1-2 pickings. It is rapidly gaining in popularity among both farmers and consumers. A mungbean hybridization program is also in progress in the Department of Agriculture. Close cooperation with AVRDC and UPLB have been established in order to exchange materials and information.

#### CROP MANAGEMENT

Weeds are one of the main factors responsible for low yields. Research work has shown that yields can be doubled if the crop is kept free of weeds for 30 days after seedling emergence. Unfortunately, most farmers employ the broadcasting method which makes hand-weeding impossible and also results in variable stands which encourage weed growth. At present, chemical weed control is considered impractical from both an economic and a practical standpoint.

#### PESTS

Because of hot and humid conditions, diseases are common especially during the rainy season. Cercospora leaf spot (Cercospora canescens) appears

to be the most serious problem. A breeding program for resistance has been initiated. Root and collar rots are also important in the poorly drained soils, whi: mungbean mottle virus and powdery mildew are often noticed but do not cause damage.

Beanflies (Mclanagromyza phaseoli) are widespread but vary in severity of infestation. In some areas, all the seedlings are destroyed. Systemic insecticides such as Dimethoate spray are recommended immediately after seedling emergence for effective control. Screening for resistance to this insect does not appear promising at this time. In addition, the grain borer causes serious problems to the stored grain. Large quantities of mungbeans are rejected and destroyed annually by importing countries due to residual insecticides applied during storage and transportation.

#### OTHER ASPECTS

Fertilizers and inoculum are seldom used by farmers. Root nodulation is not a problem since *Rhizobium* occur naturally in the soils and are sufficient. Fertilizer residues from previous crops also benefit the mungbean plants to some extent. Rotation with other major crops has been practiced for a long time. A seed multiplication program has been established by the Department of Agricultural Extension in cooperation with the Market Organization for Agriculturists and the Department of Agriculture. The objective is to supply farmers with an ample quantity of high quality improved varieties.

#### BLACK GRAM

A close relative of mungbean, black gram (Vigna mungo) is also grown in Thailand but to a lesser extent. This crop has not been popular due to its inferior palatability. Farmers generally sow black gram at the end of the rainy season (Oct-Nov), for use as a cattle feed and to improve soil fertility. Only a small quantity of seeds are saved for planting because it has not been considered of much economic importance.

However, in recent years, Japan has placed a strong demand on black gram for her bean sprout industries. This pressure has resulted in the rapid expansion of area and production. We estimate that about 100,000 ha are presently devoted to black gram. Table 3 shows that a large part of black gram exports go to Japan. Although total production is far less than for mungbeans, the market price in 1976 was such that growers will be encouraged to increase production.

Year	Area planted	Yteld	Production	Value.	Local farm price
1	1000 ha	-kg/ha-	1000 mt	-US\$1000-	US ¢/kg
1962	49.6	1,081.3	53.7	-	-
1967	132.8	925.0	122.6	16.12	13.2
1972	205.4	931.3	191.1	24.56	12.8
1973	233.1	825.0	191.7	25.69	13.4
1974	206.9	906.3	187.9	33.26	17.7
1975	163.5	737.5	120.6	22.55	18.7
1976	222.8	562.5	124.8	43.93	35.2

Table 1. Mungbean production in Thailand; Bangkok, 1976.

Table 2. Thai mungbean exports to major markets.

	J	apan	A11 -	Asian	Euro		Tota	
Year	(mt)	(US\$)	(mt)	(US\$)	(mt)	(US <b>\$</b> )	(mt)	(US <b>\$</b> )
<u> </u>	****				- 1000 -			
1972	1.18	234.8	33.51	5,729.3	2.51	560.7	36.62	6,290.0
1973	1.81	375.5	51.36	8,611.3	4.54	1,068.5	55.90	9,679.8
1974	1.25	346.8	43.79	10,425.7	3.88	1,187.2	47.67	11,613.9
1975	1.09	365.5	37.16	9,983.6	1.531	582.0	38.69	10,565.5
1976	13.20	7,397.5	45.24	20,305.5	4.58	2,262.2	49.82	22,567.7

able 3. Black gram export statistics, Thailand.

in the second	Total	exports	To Jap	an	Price/t	
Year	amount	valueb	amount	value"		
Teatoria, 194		N 2 N 12	mt	• ••• • • • •	US\$	
1972		7.64	30,242	4.83	159.67	
	36,238	8.23	25,069	6.64	227.10	
		9.32	25,796	7.41	250.88	
		11.36		9.16	278.71	
1976	30,642	10104 14304 50 21.26 9 PAR	29,110	20.50	693.86	
an a	and region magintuments	Angene was strength	المراجع المحافظ المواجع		· · · · ·	<u></u>

<sup>2</sup> million US\$.

ABU KASSIM B. ABU BAKAR, ABDUL RAHMAN B. HARON, and ZAINOL B. ABD. AZIZ are Research Officers in the Grain Legumes Unit, Field Crops Research Branch, MARDI, Serdang, Selangor, Malaysia

## Mungbean in West Malaysia

Abu Kassim b. Abu Bakar Abdul Rahman b. Haron and Zainol b. Abd. Aziz

#### INTRODUCTION

West Malaysia stretches between latitudes  $1^{\circ}N$  and  $7^{\circ}N$ . The climate is equatorial, charac terised by humidity above 60%, abundant rainfall (2000-3000 mm/yr), temperatures ranging between 22° and 31°C throughout the year, and daylength of about 12 hours.

Mungbean was experimentally introduced into the country around 1917 (3). Since then it has been neglected and there is limited knowledge of the crop. Studies on mungbean's potential were only revived a few years ago.

Production is negligible. Only about 70 ha were planted to the crop in 1973 and the mean yield was 450 kg/ha (4). Although difficult to estimate domestic demand or consumption of the pulse, it is available nearly everywhere in both urban and rural markets. Therefore, it probably forms a sizeable proportion of the imported pulses (excluding soybean and peanut), which amounted to about US\$5.6 million for 1976 (6). Mainly consumed as vegetable sprouts, bean curds, and in boiled forms, it is also utilized in various festive recipes.

#### AGRONOMY

Most of the research undertaken has been evaluation of varietal and line performance. Sources of these materials are mainly from Taiwan and the Philippines. From recently imported germplasm of some 30 varieties and lines, 10 were selected for yield evaluations. The most promising appear to be E.G. Glabrous No. 3 and CES 55, achieving about 3 t/ha each (1).

The mungbean crop is raised under rain fed conditions and the rainfall patterns normally a allow 2 crops each year in most parts of the peninsula. Soils range from sandy loam to clay loam and pH is around 5.0. Land preparation generally consists of one ploughing and 2 rotovations. In newly cropped areas or where soil pH is below 5.0, one t/ha of lime is incorporated just before the final rotovation.

Fertilizers are applied along the rows during planting at the rate of 34 kg N, 56 kg P<sub>2</sub>Os, and 56 kg K<sub>2</sub>O/ha. Recent trials involving combinations of N. levels of 0, 40, and 80 kg/ha with 40 or 80 kg/ha of P<sub>2</sub>O<sub>5</sub> and 30 or 60 kg/ha of K<sub>2</sub>O seem to indicate that treatments with 80 kg/ha P<sub>2</sub>O<sub>5</sub>, 60 kg/ha K<sub>2</sub>O, and 40 kg/ha N gave maximum yields. No *Rhizobium* inoculation has been attempted but some nodulation occurs.

The plant spacings currently adopted are combinations of 50 or 75 cm by 5 or 10 cm. Weed

infestions are generally controlled by pre-emergent treatment with alachlor and 1-2 rounds of manual weeding before the crop commences flowering. The ripe pods are picked in 3-5 rounds and the maximum experimental yield recorded is 3.9 t/ha (Table 1).

#### PESTS AND DISEASES

Ooi (8) noted 6 important insect pests of the mungbean: Melanagromyza phaseoli Coq., Prodenia litura F., Lamprosema diemenalis Guen., Apogonia spp., Pagria sp., and Riptortus linearis F. Those considered of minor importance were Aserica sp., Elimaea sp., Homoeocerus serrifer Westw., Coptosoma sp. and Bothrogonia ferruginea F. In the same study a Plutarchia sp. was found to parasitise the beanfly while Lamprosema diemenalis was parasitised by an Apanteles sp.

In experimental plantings of the crop at Serdang MARDI station, Selangor, beanfly and pod-borer were among the most constant serious problems. Very little research on their control has been conducted. Current control of the beanfly involves treating seeds with endrin before planting and spraying seedlings with dimethoate early in the unifoliate stage. Ibrahim (5) reported that dimethoate was the most effective of 5 insecticides (malathion, heptachlor, alicarb, carbofuran, and diemthoate) tested against the beanfly. Applications of carbaryl beginning at the first signs of damage is the general practice for control of pod-borers.

One severe incidence of defoliation caused by caterpillars (Anticarsia irrorata F.) was observed in early 1976 at Serdang MARDI station (2). In a planting this year, heavy foliage damage of seedlings by the beetle, Pagria sp. was seen. Minor insect damage is caused by leafmining caterpillars (Acrocercops spp.) and certain hairy caterpillars.

Johnson (7) recorded Cercospora leaf spot and leaf rot due to Corticium solani (Prill. & Delacr.) Bourd. & Galz. Severe Corticium (=Rhisoctonia) leaf blight has been observed in plots of the crop at Serdang MARDI station (1,2). Little research has been undertaken. However, applications of benomyl beginning at first appearance of symptoms are generally made to reduce spread. Occasionally, scattered occurrences of stem rot incited by Pythium sp. and leaf rot caused by Sclerotium rolfsii Sacc. were also found.

In 1975, a yellow mottling disease presumably caused by a virus was seen in variety M 350 at Serdang MARDI station. In a study of its host range by sap inoculation to legumes (*Cassia occidentalis* L., peanut, soybean, cowpea, and mungbean M 350), and non-legumes (*Gomphrena Globosa* L., *Nicotiana glutinosa* L., and *Ocimum* 

undefier at

Table 1.	Summary of yield data, yield components, and other traits of 8 mungbean varieties MARDI Serdang Station, Selangor, 1975.	al	
----------	---	----	--

Varietal name	Yield	100 seed wt	Days to harvesting	Plant height
	-t/ha- ´	g		- cm -
E.G. Glabrous No. 3	3.98	9.33	82	50
w _ 101	3.29	8.11	80	34
CES 55	3.02	9.27	82	58
CES 28	2.91	8.7	82	65
CES 87	2.68	9.23	82	57
Siwlik		6.22	90	73
CES		9.48	82	66
Day Mo Long Khanh	1.78	7.85	82	62
(1500 - 100 - 100 (1500 - 100 - 100 (1500 - 100 - 100 - 100 (1500 - 100 - 100 - 100)		0.73	gan fala ng Napata (1916) Napatang Palatan	8. (internet)
CV (%)	24.00	6.00	$T_{1}^{(1)}(x_{1}) = t_{1}^{(1)}(x_{1}) = t_{1}^{$	both be to 10 10 miles

basilicum L.), no reaction was observed except on M 35G, which reproduced the symptoms observed in the field. A sample of about 150 seeds from the infected plants were tested for seed transmission of the virus but no positive evidence was obtained (2). There has been no further recurrence of the disease since then.

Other pest damages include rodents and birds.

#### CONCLUSION

Mungbean does not receive emphasis equal to peanut or soybean in Malaysian research. Currently, MARDI, RRIM (Rubber Research Institute of Malaysia), and the Department of Agriculture are among the main organizations involved with the crop. Outcome of the limited research undertaken so far suggests a potential worth exploiting. Farmers are showing an interest in incorporating mungbean into their cropping systems or patterns. Therefore, an intensive and accelerated research to support this move is evidently needed.

#### **REFERENCES CITED**

 Annual Report. Field Crops Research Branch, MARDI, Serdang, Selangor, Malaysia, 1975.

- 2. Annual Report. Field Crops Research Branch, MARDI, Serdang, Selangor, Malaysia, 1976.
- 3. Burkill, I. H. A dictionary of the economic products of the Malay Peninsula. Vol. II. Ministry of Agriculture and Cooperatives, Kuala Lumpur, Malaysia, 1966.
- Cunard, A. C. Grain legumes in Malaysia. The First ASEAN Workshop on Grain Legumes. Bogor, Indonesia. January 15-20, 1974.
- Ibrahim, A. G. B. Increased production of leguminous crops through control of beanfly. Conference on Food and Agriculture Malaysia 2000, University Pertanian Malaysia, Serdang. July 25-29, 1977.
- Import and Export Trade in Food and Agricultural Products. Economics and Statistics Section, Ministry of Agriculture. Kuala Lumpur, 1976.
- Johnson, A. A supplement to a host list of plant diseases in Malaya. C.M.I. Mycol. Papers No. 77, 1970.
- Ooi, A.C.P. Some insect pests of green gram, *Phaseolus aureus*. Malaysian Agr. J. 49(1973)2:131-142.



M. P. BHARATI is Agronomist in the Agronomy Division. Khumaltar. Kathmandu, Nepal

## Mungbean in Nepal

M.P. Bharati

#### BACKGROUND OF NEPAL

The area of Nepal is approximately 141,000  $\text{km}^2$  with a cultivated area of approximately 2.4 million ha.

There are 4 physiographic regions which extend roughly in parallel bands along the northwest to southeast axis of the country. These are: (1) Tarai along the southern border, (2) Inner Tarai to the north, (3) the Hills ranging in elevation from 750 to roughly 4000 m, and (4) the Himalayas to the far north, above 4000 m.

Annual rainfall ranges between 2,000 mm in the east to less than 1,000 mm in the west with 85% falling during the monsoon period from June-November. Temperature ranges from the subtropical heat of the Tarai (up to 46°C in June) to the extreme cold of the Himalayas.

#### GRAIN LEGUMES

The area under grain legumes is estimated to be 70,000 ha with an average production of 500 kg/ha. Commonly grown grain legumes include chick pea (*Cicer aurietinum*), lentil (*Lens esculenta*) pigeon pea (*Cajanu cajan*), and chickling veteh (*Lathyrus sativus*) in Tarai and Inner Tarai; soybean (*Glycine max*), black gram (*Phaseolus mungo*), cowpea (*Vigna sinensis* and *V. catjang*), horse gram (*Dolichos biflous*), and several species of beans are grown in the Hills.

The importance of grain legumes mainly lies in their relationship to cropping systems as a mixed crop, an intercrop, or a catch crop with rice, maize, and wheat. Some of these crops occupy the waste portion of cultivated land like paddy bunds (soybean in the Hills and pigeon peas in Tarai). Furthermore, the high protein content of grain legumes and their inclusion in nearly every meal has contributed to meeting the protein requirements of an average Nepalese.

The exact area under mungbean production is not available; however, it is a relatively new crop and covers the least area compared with other grain legumes. Prior to 1970, mungbean was little grown in Tarai and Inner Tarai but it is becoming popular now as a catch crop during spring following the wheat harvest and before transplanting paddy rice in summer. The estimated production is 500 kg/ha. The price for mungbean is approximately 200% higher than for cereal grains, thus providing extra income to farmers when grown as a catch crop. Mungbean is mainly

consumed as a thick soup (dal) like other grain legumes, and as bread made from either its flour alone or mixed with wheat flour. This bread is of two types: one like pancake (bara), another like crisp bread (papad).

#### VARIETAL IMPROVEMENT

The National Pulse Improvement Program was started in 1973 to improve grain legumes through research and varietal improvement. Indigeneous strains were collected and exotic strains were introduced from various sources. Cooperation with various regional and national research organizations in India, and with international organizations, such as AVRDC in Taiwan and ICRISAT in India, were established. Preliminary study on adaptation of mungbean strains revealed better adaptation in Tarai and Midhill. However, the adaptation was limited to areas under 2000 m, suspected to be due to lower temperatures at higher elevations. Varietal testings were conducted at several locations. The yields of strains included in testing are presented in Table 1. Pusa Baishakhi, an early maturing strain (70-80 days) developed by the Indian Agriculture Research Institute, yielded consistently highest for the 3 years. It was

Table 1. Yield for local and exotic strains of mungbean averaged across locations for 3 years; Nepal.

Strain	1974	1975	1976
• 1		- kg/ha	
Pusa Baishak	h <b>i</b> 627	1041	912
Туре 1	575	550	800
Type 44	452	605	508
Go 65 <sup>a</sup>	462	780	405
Go 091 <sup>a</sup>	257	885	398
Go 222 <sup>a</sup>	127		341
Go 334 <sup>a</sup>			462
Go 111		빛 것 - 강가로 지원은 특	284
M 317			638
M 475		• • •	595

recommended for general cultivation in Central Tarai in 1975. Popularity of this strain among farmers is increasing as reflected by increasing demand for the seed. However, Pusa Baishakhi was found to be susceptible to Cercospora leaf spot.

Nepal has been receiving International Mungbean Nursery (IMN) sets since 1974-75. However, the Fourth and Fifth IMN sets were received late and were consequently planted late. Heavy monsoonal rain damaged nurseries and data couldn't be completely collected or properly evaluated. However, the general observations of the entries, especially with respect to disease reaction and uniformity in maturity, indicated the superiority of entries M 317, M 333, M 374, and M 374. The sixth IMN set has been planted and we hope for an encouraging result.

#### CULTURAL PRACTICES IMPROVEMENT

The main cropping system consists of rice or maize in summer and wheat or barley in winter, depending upon physiographic region. Rice is common in Tarai and the lowland areas of Midhills (elevations ranging from 600-2100 m), and maize is common in the upland areas of Midhills and Inner Tarai. In Tarai and Inner Tarai, the fields remain uncultivated for 90-100 days following wheat or barley harvest in February-March and before transplanting paddy rice in June-July. In the Hills, maize is commonly intercropped with soybean, fingermillet, and heans.

It was realized that mungbean's potential lies in culturing it as a catch crop and/or intercrop, and that time of planting is a critical factor in this goal. In a preliminary study on planting dates, researchers found that the spring-planted mungbean yielded higher than the summerplanted crop. In a further study on the date of planting, with Pusa Baishakhi at Parwanipur representing Tarai and Khumaltar representing the Hills, the best dates of planting were found to be the fourth week of March and the first week of April for Parwanipur and Khumaltar, respectively. Yields at those dates were 1433 and 850 kg/ha. for Parwanipur and Khumaltar, respectively. Yield losses for later dates were associated with waterlogging, and higher incidence of diseases and insects. Furthermore, the harvesting and postharvesting operations were easier in the spring season crop. Farmers have adopted this technology and now mungbeans are planted in March in Tarai as a catch crop.

In a study on intercropping soybean, finger-millet, and mungbean with maize, it was found that mungbeans, intercropped with maize and then followed by relay cropping with fingermillet, gave the highest gross monetary return compared Local strains; the rest are exotic strains. With other intercropping combinations. The yield

of mungbean alone was as high as 1160 kg/ha. This high yield, combined with its higher price, was a factor contributing to the monetary return. This result was highly encouraging as an extra crop of mungbean with the benefit of an extra income could be enjoyed by the farmers. Other studies on intercropping mungbean with crops like sugarcane are under way now.

#### ECOLOGICAL CONSTRAINTS

Nepal's geographical position and mountainous terrain combine to produce climates ranging from hot in the lowlands to cold in the highlands. The adaptation of available strains is limited to the lowlands and the midhills. Another ecological limitation includes low moisture levels in the soil for early planting and excess moisture for late planting. Future research activities will be directed to screening strains for wider adaptation and relatively more drought tolerance.

#### **GENETIC CONSTRAINTS**

Available mungbean strains were found to be susceptible to *Cercospora* leaf spot and virus (unidentified) diseases in varying degrees. Although some of the strains have revealed more uniformity in maturity, most high yielding strains need 3-4 pickings. In general, these two genetically limiting factors account for yield losses of up to 30%. Identifying strains with more resistance to diseases and uniform maturity will

#### be another research aspect.


#### AGRONOMIC CONSTRAINTS

Research on the following aspects will permit an important increase in mungbean yield:

- a) proper time of planting relative to specific strains and different agroclimatic regions;
- b) planting methods for both mono- and mixed cultures;
- c) fertilizer use;
- compatible symbiosis of mungbean and *Rhizobium* strains;
- e) population density; and,
- f) weed control.

#### SEED PRODUCTION AND DISTRIBUTION

Popularity among farmers has led to increasing demand for mungbean seeds. There is no seed growing company in Nepal. The limited land on government farms is used for producing the seed of major crops. Production of foundation seed on government farms and certified seed on a contract basis on farmers' fields could be a feasible way to overcome this constraint.



MD. ASHRAFUL ISLAM is the Principal Scientific Officer in the Regional Agricultural Research Station, Inshurdi, Pabna, Bangladesh

## Mungbean Cultivation in Bangladesh

MD. Ashraful Islam

21

#### INTRODUCTION

Bangladesh is situated between  $20.50^{\circ}$  and  $26.50^{\circ}$ N latitude, and  $88.50^{\circ}$  and  $92.50^{\circ}$ E longitude with an area of about 142.800 km<sup>2</sup> in the tropical monsoon region. Except for the Chittagong hill tracts and the Sylhet district, the land is a level plain less than 61 m above sea level. Its annual rainfall varies from 1700-2000 mm. Temperature during summer and winter ranges between  $21^{\circ}-32^{\circ}$ C and  $10^{\circ}-21^{\circ}$ C respectively. The climatic conditions of the country are favorable for growing rice, jute, pulses, oilseeds, sugarcane, fruit, vegetables, tobacco, and wheat on the plain, and tea in the hills.

Among the crops grown extensively in Bangladesh, rice occupies the largest area and highest production, jute is second, and pulses are third. Table 1 shows production data for the various pulses grown in the country.

During the year 1974-75, the total area under pulse cultivation was 309,804 ha and only 13,229 ha were under mungbean. The percentage distribution is shown in Table 2.

Mungbean is regarded as a quality pulse in Bangladesh for its excellent protein, high digestibility, and freedom from the flatulent effects associated with other pulses. It is generally used as dahl or soup, and often fed to babies and convalescents. However, since mungbean is susceptible to water-logging and competes with other major food and cash crops, its cultivation is limited.

#### ADAPTATION

Cultivated both in summer (Apr-Jun) and late autumn (Sept-Nov), mungbean is best adapted to a warm climate. The crop is grown with limited rainfall by utilizing residual moisture from the soil. When grown in the rainy season, the vegetative growth tends to be excessive, the plants are affected by rainstorms or heavy wind, there is less formation of the pods, and use seeds in the pod may germinate or mold.

Mungbeans are generally cultivated on red loams, light red alluvial clays, and other soils, but it is best suited to alluvial soil in Bangladesh.

#### CULTIVATION

The field is prepared by ploughing followed by laddering. Nothing more than a rough offen

		and the second	
Pulses	Area	Production	Yield
<u></u>	ha	mt	kg/ha
Grass pea	97,224	57,501	780
Lentil	67,898	48,031	717
Chick pea	63,330	45,781	753
Black gram	51.670	41,261	809
Pea	20,157	14,631	730
Mungbean	15,204	10,081	667
Pigeon pea	3,074	2,281	752
Cowpea	1,907	1,451	772

Table 1. Area and production for different pulses: 5 yr average; Bangladesh, 1970-1975.

4 - 5

Pulses		Total production
<u></u>		%
Grass pea	26.1	26.9
Lentil	19.9	18.5
Chick pea	19.2	19.5
Black gram	15.0	15.7
Pea	6.3	6.2
Mungbean	5.5	4.9
Pigeon pea	0.9	0.9
Cowpeant	0.6	0:6
Others	6.5	6.8

is attempted. In some areas, cultivators sow mungbean on the mud after the recession of flood water, or without tillage on moist rice land a few days before the rice is harvested. Seeds are broadcast at the rate 15 kg/ha. In about a week or 12 days the plants are up and the braids are well seen. No intercultural operations are done in Bangladesh. In 70-80 days the pods are dry and the crop is ready to harvest. The plants are harvested by cutting the stem at ground level. Taken to the threshing floor and piled for a week, they are then threshed by beating with a stick or trampling under the feet of bullocks. The residue is preserved as fodder inside a straw stack.

#### FERTILIZATION

Mungbean does not generally need nitrogenous fertilizers. Their nitrogen needs are met by the fixation of atmospheric nitrogen in the plant root nodules. In areas where mungbean has been cultivated for a long time, nitrogen-fixing bacteria may be available in the soil. But in new areas, the seeds should be inoculated before planting with a suitable *Rhizobium* culture. In Bangladesh, no mungbean seeds are inoculated with any type of *Rhizobium*. And, generally, no NPK fertilizers are applied by the farmers. However, researchers have observed that the application of 40-50 kg/ha of P<sub>2</sub>O<sub>5</sub>, and 25-30 kg/ha of K<sub>2</sub>O produces a higher yield. The fertilizers are spread before broadcasting and incorporated by ploughing.

#### DISEASES

The major diseases of mungbean are

Table 2. Percentage distribution of land and production for different pulses; 5 yr average; Bangladesh, 1968-1973.

Cercospora leaf spot (Cercospora canescens and Cercospora cruenta, Sacc.), powdery mildew (Erysiphe polygoni), and root rot fungi (Fusarium solani). To control diseases, spraying is recommended 2-3 times with Dithane M-45 (5 lbs/ha), or with copper oxychloride (7-9 lbs/ha) at 15 days interval.

#### **INSECT PESTS**

Mungbean is attacked by a number of insects. Beanflies (Melanagromyza Sp.) kill the young seedlings and damage the mature plants; leaf caterpillar larvae (Anthena servula, Brury) feed on leaves; pod borers severely damage mungbean pods; and aphids (Aphis madicagenis) suck sap from leaves. The most serious pest, the weevil (Callosbruchas chinensis), is principally a storage pest.

Insects are generally controlled by spraying locally available insecticides such as Diazinon (50 E.C.), Heptachlor (14.7% E.C.), and Lebaycid (50 E.C.). Storage pests are controlled by dusting the seeds with a disinfectant like 10% Sevin or Malathion. Sunning is also done to prevent storage pests.

#### PRESENT STATUS OF MUNGBEAN RESEARCH

The Bangladesh Agricultural Research Institute has started research to improve mungbean production. Twenty-seven mungbean germplasms have been collected from indigenous and exotic sources. Selection is made on the basis of different yield contributing characters, insect and disease resistance, indeterminent flowering habit, and nonshattering of pods. To increase per hectare production, immediate steps have been taken to conduct trials on agronomical problems with the existing recommended varieties.

#### **RECOMMENDATIONS**

During October 1976, the First National Workshop on Oilseeds and Pulses in Bangladesh recommended the improvement of pulses, including mungbean. They recommended that the Bangladesh Agricultural Research Council (the coordinating body for all agricultural research in Bangladesh) should establish a coordinated research project on pulses, including:

- a survey and collection of available germplasm in Bangladesh;
- the introduction of germplasm of suitable pulses from other Asian countries;
- the development of high yielding, disease and insect resistant, and non-shattering varieties, and testing of the varieties under different agroecological conditions;
- a survey of indigenous cropping and intercropping practices for pulses;
- trials with improved soil and crop management practices, including intercropping, irrigation, and plant protection measures;
- the development of crop rotation using pulses as a short term crop; and,
- a survey of the status of nitrogen-fixing *Rhizobia* under different soil and hydro-logical conditions.



R.J. LAWN is in the Division of Tropical Crops and Pasture, CSIRO, Brisbane, Queensland, Australia

## Yield Potential of *Vigna Radiata* and *Vigna Mungo* in Summer Rainfall Cropping Areas of Australia

R. J. Lawn

#### INTRODUCTION

Green gram mungbeans have been grown commercially in Australia on a very minor scale for several decades. Prior to 1976-77, the total area sown annually was less than 2,000 ha. In that year the area planted to green gram rose to approximately 10,500 ha with a further 1,500 ha being sown to black gram (V. mungo). Most of the commercial production is currently centered on the tableland area west of Brisbane in Queensland, and on the northwest slopes and plains of New South Wales. All of the commercial cultivars available are direct introductions from overseas, and only recently have initiatives been taken to develop locally bred and adapted material.

However, despite the current minor nature of mungbean production in Australia, there is much interest in the potential for both green and black grams as grain legume crops. There is a recognized need both for diversified cropping, and for the inclusion of leguminous crops into the cropping systems where possible.

Currently, the potential of green and black grams for summer rainfall cropping areas is being examined, with emphasis on those areas where summer rainfall is too marginal and/or variable for other grain legumes such as soybeans.

#### YIELD TEST RESULTS

Comparative yield tests involving several sets of green gram and black gram accessions have been carried out over the last two decades at 8 sites ranging over latitudes  $15^{\circ}-29^{\circ}$ S. In the lower latitude regions, the potential exists for irrigated cropping in the dry season. However, in the higher latitude regions, mungbeans are restricted to the summer growing season by low temperatures at other times.

The results of these studies are summarized in Table 1. In general, grain yields were quite variable, depending on prevailing environmental conditions, particularly moisture availability. For example, average seed yield for green gram accessions ranged from approximately 200-800 kg/ha dryland, and 760-1300 kg/ha irrigated. Average yields for black gram accessions ranged from around 400-1500 kg/ha dryland, and 1900-2200 kg/ha irrigated. Within the dryland tests, much of the yield variation was associated directly with differences in rainfall. Thus notwithstanding their reputations as drought tolerant species, both the green and black grams revealed marked response to moisture availability.

2Â<sup>S</sup>

	ralia: www.r Jaseena in c	েও- শ <b>ন্ধ</b> ি শিলে। ভা <u>নি</u> সাং <del>য</del> ়	a alta al angli		, ki	arist in	
Site	Latitude (S)	Year	Irrigation status	<u>V.</u> M <sup>2</sup>	<u>adiata</u> H <sup>p</sup>	<u>V.</u> M	norgo
<u>an na star di</u>					kg	/ĥa	********
Crooble	29 <sup>0</sup> 16'	1961	Dryland	376	670	392	835 <sup>0</sup>
Redland Bay	27 <sup>0</sup> 37'	1972	Irrigated	1305	1759	2202	2633 <sup>d</sup>
.awes	27 <sup>0</sup> 33'	.1961	Dryland	496	1119	730	1401 <sup>e</sup>
anco i	1. U	1973	Irrigated	1108	2262	2113	3171 <sup>f</sup>
		1974	Dryland	682	2564	1496	1961 <sup>g</sup>
		1974	Irrigated	762	1695	2022	2551 <sup>9</sup>
Dalby	27 <sup>0</sup> 11'	1974	Dryland	232	485	465	683 <sup>g</sup>
,~		1974	Dryland	367	716	467	663 <sup>g</sup>
Narayen	25 <sup>0</sup> 04'	1974	Dryland	555	840	715	715 <sup>h</sup>
		1975	Dryland	821	1040	1235	1235 <sup>h</sup>
Rodd's Bay	24 <sup>0</sup> 02'	1961	Dryland	449	920	585	1019 <sup>e</sup>
Clermont	22 <sup>0</sup> 98'	1961	Dryland	565	885	539	765 <sup>0</sup>
Ord River	15 <sup>0</sup> 42'	1975	Irrigated	747	1277	1947	3852 <sup>i</sup>

[ab]e=1. Su	mmary; of y	ield tests for	V. radiata	and V. mung	o accessions at 1	B' locations;	nanth S S
A.	unitas a	AND 100 M 1940 100	- 0 - M&NS	E.			

 $a_{m,-mean}$  yield.  $b_{H}$  - highest accession yield.  $c_{R,J}$ . Williams.  $d_{Hibberd}$ , et al.  $e_{Mungomery}$  et al. J.S. Russell.  $g_{R,J}$ . Lawn.  $b_{D,B}$ . Coates.  $b_{D,F}$ . Beech.

Within tests, the black gram accessions were higher yielding on the average than the green grams (Table 1). Similarly, the highest yielding cultivar in each test was almost invariably a black gram accession. Furthermore, the black grams were more responsive to the more favorable environments (Fig. 1).

#### YIELD COMPONENTS AND YIELD POTENTIAL

In an attempt to analyze the underlying basis for the differential responsiveness of the green and black gram groups to environment, individual plant data were collected for 4 of the tests listed in Table 1. Mean seed yields over all accessions for these 4 environments varied from 360-1455 kg/ha, almost entirely as a direct response to moisture availability. Means for several plant attributes for the green and black gram accessions within each environment are summarized in Table 2. Differences in yield over the 4 environments are related primarily to differences in the number of nodes/plant and the number of pods/node. The number of seeds/pod and individual seed weights within each species group were relatively stable over environments with seed size greater in the black grams and seeds/pod greater in the green grams.

Mean number of nodes/plant and the number of pods/node were higher, and also generally more responsive to environment, for the black grams. This was particularly the case for the number of pods/node.

These differential responses appear to reflect general differences in flowering and podding habit which characterized the green and black gram accessions used in these studies. In general, the green grams were determinate in flowering habit, with racemes and pods clustered around the terminal 4-6 nodes of the stem and

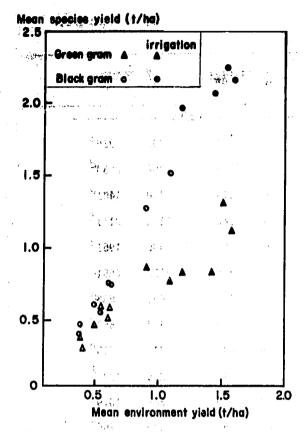


Fig 1. Relationship between mean yield of green and black gram accessions and mean environmental yield; Australia.

(Fig. 2). Vegetative growth of the stem usually ceased shortly after flowering. By contrast, the black grams were somewhat more indeterminate, with racemes dispersed at nodes along the stem and branches. Vegetative growth in the black grams occurred for some time after the start of flowering depending on prevailing environmental conditions.

Thus, in conditions unfavorable for growth (e.g. limited moisture availability), we would expect differences between the green and black grams to be minimal. However, in conditions favorable to growth, the number of nodes producec would be greater in the black grams. Furthermore a higher proportion of these nodes under better environmental conditions may be expected to be fertile, whereas with the green grams, further node production would be likely to result merely in the accumulation of sterile nodes lower on the stem.

The ability of the black grams to respond to favorable environmental conditions by producing more fertile nodes is clearly illustrated by a set of data from a study of the effect of plant population on plant morphology (Table 3). In thi study, population was varied by altering row widt while maintaining within row plant density constant at 20 plants/m. At high plant populations, the number of nodes/plant was rather similar for both green and black grams. However, as plant population was reduced, the number of nodes/ plant for the black grams doubled, whereas that for the green grams increased by only one-half. Furthermore, the number of fertile nodes in the black gram increased almost three-fold as plant population decreased, compared with less than two-fold for the green grams.

Thus 35% of the extra nodes accumulated by the green grams in the lower plant populations were effectively sterile, compared with only 25% for the black grams.

As a consequence, other attributes such as

. 1

-	Environment								
Attribute <sup>a</sup>		3	<u>2</u> . G	В	G	<u>3</u> B	G	<u>4</u> <u>B</u>	
Yfeld (kg/ha)				467	682	1496	762	2022	
Nodes/plant	,12.00 ,	17.80	11.80	13.20	<u>, 22.1</u>	0, 23.20	20.9	90 24.10	
Pods/node	0.55	0.89	0.62	1.13	·	2 1.39	0.7	7 . 1.28	
Seeds/pod	<b>7.40</b>	11- <b>4,-40</b> -5d	,6.30	3.70	5.2	20 4.00	g - 198 <b>6.</b> 3	a dialende 30.di + <b>4.40</b> of midition beset	
<sup>a</sup> Mean over cultivar								<u>्रि</u> स्ट्रिस्ट के	

Table 2. Variation in yield and several plant attributes over 4 environments for 9 green (G) and 11 black gram (B) cultivars; Australia.

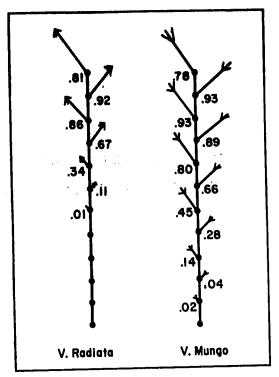


Fig. 2. A comparison of probabilities of fertility for the terminal 12 nodes on the stems of green and black gram. Data for each species are based on a sample of 480 plants (20 plt/plot for 3 replications of 2 cultivars grown in 4 plant populations.

pods/plant, pods/node, and percentage fertile pods increased more markedly with lower populations for the black than for the green grams. However, the number of pods/fertile node was relatively stable over the plant population for both groups. These comparative data seem to suggest 3 30 options for breeding for higher yield in green a gram.

- 1. Selection for indeterminancy along the lines that already exist in black gram. This option introduces the problems attendant upon the indeterminate growth habit (e.g. uneven maturity).
- Selection for enhanced podding at nodes more distant from the terminal node (i.e. higher proportion of fertile nodes on the plant).
- Selection of short season genotypes which accumulate minimum sterile lower nodes, for high population-narrow row culture.

CONCLUSIONS

- Results of yield tests of green and black gram accessions indicated that high yielding accessions of both species are available for a range of latitudes and environments in Australia.
- Both species responded markedly to availability of moisture during growth, despite their reputations as drought tolerant species.
- 3. The black grams were generally higher yielding than the green grams and were more responsive to favorable environments.
- 4. The greater responsiveness of the black grams appeared to be related to their indeterminate growth habit and the tendency to bear pods at a higher proportion of nodes than for the green grams.

t -----lation for anoon

Table 3	Variation in several plant attributes in response to plant population for gr	CCII
lable 5.	tarración in contra (n) autobienes Australia	
	gram (G) and black gram (B) cultivars; Australia.	

Row width (cm)						
G	25 B	G	50 B	G	<u>75</u> B	<u> </u>
9.6	13.1	12.9	22.1	14.6	24.2	14.4 28.4
	6.8	5.4	11.3	6.6	14.4	6.7 18.2
1.0	1.1	1.1	1.1	1.3	1.4	1.3 1.5
2.6	2.1	2.7	2.1	2.8	2.3	21989 2 <b>1.4</b> 692000 1.1.1.1.2.2.2.2.2.2.2.2.2.1.2.2.1.2.2.1.2
37	52	41	51	43	60	46 65
	3.6 1.0 2.6 37	G         B           9.6         13.1           3.6         6.8           1.0         1.1           2.6         2.1	$\begin{array}{c ccccccccccccccccccccccccccccccccccc$	$\begin{array}{c ccccccccccccccccccccccccccccccccccc$	$\begin{array}{c ccccccccccccccccccccccccccccccccccc$	$\begin{array}{c ccccccccccccccccccccccccccccccccccc$

<sup>a</sup>Mean for 2 cultivars.

CHOKHEY SINGH and B.S. YADAV are Project Coordinator, All-India Coordinated Agronomic Research Project, University of Agricultural Sciences, Bangalore, Karnataka, India; and Professor, HAU, Hissar, Haryana, India, respectively

## Production Protential of Mungbean and Gaps Limiting its Productivity India

Chokhey Singh & B.S. Yadav

#### INTRODUCTION

28

Pulses have been the mainstay of Indian agriculture, enabling the land to restore fertility so as to produce reasonable yields of succeeding crops and providing proteinaceous grain and nutritive fodder. With scientific advancements in agriculture, there has been a significant increase in the availability of cereals but also a considerable fall in the availability of pulses.

This dismal situation is due to stagnation in the expansion of pulse cropping areas, and complete absence of breakthroughs in the productivity of all pulses. According to prospective planning, India would need 18.6 and 22 million t of pulses during 1980 and 1990, respectively, against the present production of 13.4 million t from 23.0 million ha. Raising pulse production to this level may seem difficult but it is not impossible.

Mungbean, which ranks third to gram and red gram, is extensively grown on all types of soil and under varying climatic conditions.

Being of short duration and having wide adaptability, mungbean is grown all year round as a pure crop in double and multiple cropping systems, and as an intercrop. Under most adverse arid and semi-arid conditions where other crops almost fail, mungbean can grow successfully. Un-fortunately, its average yield is only 212 kg/ha in *Kharif* (July-Nov.) and 395 kg/ha in *Rabi* (Sept.-Jan.). With the improvement in varieties and production technology, yields of 600-700 and 1200-1500 kg/ha of the pure crop under rainfed and irrigated conditions, respectively, are not uncommon on the research farms. On farmers' fields and as an intercrop, its productive tivity reaches 500-700 kg/ha. Various constraints limiting its production in India are:

- 1. Major growing areas are confined to marginal and sub-marginal lands inherently poor in plant nutrients. Little is grown in better soils amenable for double and multiple cropping.
- 2. Mungbean is mainly grown where moisture is so low that it becomes the primary limiting factor to increased yields.
- 3. Maintenance of plant populations is generally much below optimum. Adequate quantities of good quality seed of the elite varieties is not available.
- 4. There is an absence of varieties with potential for high yield, uniform maturity, and yield stability under varying agro-climatic conditions.

- 5. Little care is taken in protecting the crop from pests; diseases; and weeds. y 16/3102 bre Jors, regarcane, rigeon pea, sales, rerenum
- 6. There is little impact of improved technologyaas a package on large areas: This is the most important factor i initing its production again but this ing the country. And the states and the second second

the way In spite of all these gaps and constraints, mungbean has a bright future in Indian agriculture. Production as a pure crop and as an intercrop is increasing in both irrigated and rainfed areas. Moreover ample evidence exists that mungbean yields in relatively unfavorable areas and climatic conditions can be substantially increased through improved production technology. Further advancement in varietal improvement and production technology is essential to make mung-bean production competitive economically with other crops having higher yields.

#### ••••a VARIETY

Varieties which fit well in the various multiple and intercropping systems and give stabilized high yields are required. A large number of varieties of different durations, growth habits, and high yields have been develop-ed, and cultivators now have a wide choice from which to select varieties according to soil and season. So

5.4.1

However, there is still a great need for varieties with genetic potential for high yield with tolerance to pests, diseases, and environmental stress. Varieties must be bred with uniform maturity; adaptability for wider ranges of soil, climate, and production practices; and stable yields.

#### 306336C SOWING TIME

ATTA ALTO THE

Sowing at the optimum time is an important? factor to obtain high yields. In north India, so sowing summer mungbean on or about April 15th gave the highest yield. Similarly in Kharif and Rabi, late-sown crops generally gave lower yields.

## PLANT POPULATION, PLANTING PATTERN AND SEED

The plant population has a direct effect on yield. Spacing of 30 cm between rows, and 10-15 cm between plants has been found optimum. In summer, row spacing of 20 cm has been found to give the highest grain yield.

To attain this stand, a seed rate of 20-25 kg/ha should be used in varieties having medium size seeds and 25-30 kg/ha in varieties with bold seeds. Cultivators generally use a much lower quantity of seed than optimum, there-

by producing low yields. Maintenance of the optimum plant stand will possibly increase productivity by 30-40% over present levels.

The seed production of elite varieties is generally not available to growers on a large scale. Improvements in seed production are needed immediately to benefit large area production, an essential prerequisite for raising mungbean's overall'production.

## THINNING, INTERCULTURE, AND WEED CONTROL

Thinning of excess seedlings 10-15 days after germination is an essential operation to get the balanced growth and fruiting of individual plants.

Sec. 24

Mungbean in the initial growth stages is vulnerable to weeds. Effective weed control in a the initial stages has been found to increase yields. The effectiveness of herbicides in controlling weeds in mungbean has not been studied extensively; however, studies at Hissar indicate that lasso at 1 kg/ha was comparable to handweeding.

#### FERTILIZER USE

Mungbean producing 1500-1600 kg/ha removes only 98 kg N, 25 kg  $P_2O_5$ , and 85 K<sub>2</sub>O/ha, yet and studies made in recent years invariably show that a supply of nutrients, particularly phosphate and nitrogen in adequate quantities, is essential to high yields. Though mungbean fixes nitrogen through a symbiotic process, applications of 10-30 kg/ha N as a starter dose at planting have been reported to increase its yield. A dose of 30-80 kg/ha P205 have been recommended by various 

The cost-benefit ratio of phosphate has been found favorable at 30-45 kg/ha P20s. Nitrogen at 10, 20, and 30 kg/ha has been found to give response up to 5.4, 4.2 and 3.2 kg of grain/kg N, respectively. The soils being inherently poor, application of nitrogen with phosphate according to soil tests, variety, and production practices is essential to step-up its yield in different situations. Placement of fertilizer a few cm below the seed gives the maximum benefit.

#### RHIZOBIUN INOCULATION

Inoculation with efficient strains of Rhimobium have been reported as an important component in the high production of pulses including mungbean, and efforts have been made to isolate efficient cultures.

Still, the identification and development

of more efficient strains suitable for different soils, and study on their quality control, proper storage, distribution, and suitable technology are essential for increasing yields and maintaining greater economy in nitrogen use.

For the proper functioning of the *Rhizobium* strains in highly alkaline and acid soils, pelleting with CaCo<sub>3</sub>, or CaSO<sub>4</sub> has been studied.

WATER MANAGEMENT : The second state of the Bendham and MARRIES

Mungbean is mostly grown as a rainfed crop under arid, semi-arid, and sub-humid conditions. Due to its extensive deep root system, it is tolerant to drought conditions; however, most varieties respond to suitable water management. In studies made in summer and winter, irrigations at 50% available moisture have been found to increase yield over no irrigation, or over irrigation either in the pre- or post-flowering stages. Efficient water management in relation to critical periods of moisture stress is essential to raise the yield.

Mungbean cannot tolerate water-logging. During periods of heavy rainfall, water-logging becomes quite serious. Therefore, an efficient drainage system is essential to get high yields.

DAMAGE BY INSECTS; PESTS, AND DISEASES and work (insector) is severely damaged by the galarucid beetle and the jassids. Much loss is caused by stem fly and white fly, the latter also acts as the vector of yellow mosaic, a serious virus disease particularly during *Kharif*. Application of systematic insecticides at sowing, and one spray of contact insecticide at 30-40 days have been found to boost yield.

INTERCROPPING AND A DESCRIPTION OF THE MENT OF THE AND A DESCRIPTION

Intercropping mungbean in widely spaced

in march

and initially slow-growing crops like cotton; jute, sugarcane, pigeon pea, maize, sorghum, castor; and sunflower, has been the age-old practice; but the total productivity in the traditional system of intercropping generally was not high. In recent years planting the economically dominant crops in paired row and skiprow patterns, and inserting quick growing crops like mungbean as an intercrop, has opened new vistas in intercropping to increase the total productivity of land in time and space with a higher cost-benefit ratio. By this method of intercropping, 500-700 kg/ha of mungbean can be obtained without adversely affecting the yield of the principal crop.

studies on planting patterns, plant populations, and fertilizer schedules for the principal crops, particularly high yielding varieties, and the mungbean intercrop, are needed for rainfed and irrigated conditions in the different agro-backs climatic regions.

#### MUNGBEAN IN MULTIPLE CROPPING

Development of early varieties suitable for cultivation in summer after the harvest of wheat, potato, sugarcane, barley, gram, and paddy, has been the most significant research achievement. Multicropping mungbean during summer utilizes the fallow land between *Rabi* and *Kharif* crops, provides gainful employment, better utilizes the irrigation water, improves soil fertility, and gives good economic returns. In high intensity cropping systems, input costs for summer mungbean is almost negligible as it utilizes residual nutrients applied to the preceding crops.

All these practices if adopted as a package in all mungbean areas, will raise productivity and make mungbean economically competitive with other: crops. Thus, wit has bright future in Indian, agriculture, both in horizontal and vertical; expansion.

## Discussion

<u>Calkins</u>: Dr. Arwooth, Table 1 in your paper shows a declining yield pattern for 1962-1976. What is the reason for this trend?

Arwooth: The declining trend in yield could be due to a lack of technical knowledge or experience in mungbean production among the farmers who have recently decided to grow mungbean. We should also consider that mungbean is usually intercropped with, for instance, kenaf or cassava.

Tsou: Dr. Arwooth, Table 2 of your paper shows that the Japanese now import from Thailand ten times as much mungbean as compared with 1975. I also note that the price in 1976 has increased from 0.7 to 1.5 times higher than in 1975. Could you cite any reason for this tremedous expansion in price and volume?

Arwooth: The Japanese used to import from Burma, but because of recent political developments there, they now import mungbeans from Thailand.

Ramanujam: Dr. Arwooth, you might consider several new varieties of mungbean which have been developed in India. These are earlier maturing and more uniform in maturity. Some mature in 60-65 days and can be harvested by cutting the crop at the end of this period. Of course, their behavior might vary in different environments but they are worth testing in your program. Sources of field resistance to several diseases limiting mungbean production, such as yellow mosaic, leaf spots (Cercospora and Canthoniones), and powdery mildew, have been identified and used in our breeding programs. Melanogromysa can be controlled by systemic insecticides, such as disulfabon. Weed control using herbicides (Lasso, TOR E25) can be very paying if the chemicals are not washed away by the monsoon rains.

<u>C.Yang</u>: When you say "laddering", do you mean "terracing," Mr. Islam?

Islam: "Laddering is an intercultural operation usually done after ploughing which serves to break the clods and level the land

<u>C.Yang</u>: Concerning the root rot disease mentioned in your paper, did you merely identify the fungus as *Fusarium*, or was the root rot disease experimentally tested?

Islam: It was a Funarium root-infecting pathogen, not a root rot fungus disease.

Hajar: In Bangladesh, are mungbeans normally grown in the highlands?

Islam: Summer (April-June) is the sowing time for mungbean in Bangladesh. Since heavy rain occurs during this period and sometimes causes water-logging, mungbean is sown only in the highlands. Additionally, in late autumn (September-November), standing water is found in low and medium elevations due to heavy rainfall during early autumn. Again, mungbeans are sown in the highlands.

<u>Grewal</u>: Was the low yield in non-irrigated mungbean during different years due to water scarcity, or were diseases and pests responsible to some extent? Can you recall diseases affecting mungbean and blackgram in Australia?

Lawn: The major differences between years within locations were related to moisture availability. Fortunately, at this point there appear to be no serious disease problems of mungbeans in Australia. We do occasionally find attacks of powdery mildew but the disease usually occurs too late in the life of the crop to significantly affect yields. However, there are insect problems, particularly with pod-sucking and pod-boring insects.

<u>Calkins</u>: As a result of your studies, do you recommend blackgram over mungbean for commercial production in Australia? If so, what conditions might make mungbean more competitive?

Lawn: The question as to whether farmers grow blackgram or green gram depends mainly on the availability of markets, and prices. In the marginal rainfall areas where mungbeans are grown in Australia, the yield differential between black and green grams is not large, except in those seasons with better than average rainfall after flowering.

C.Yang: Dr. Kassim, is the Corticum (=Rhimootonia, leaf blight the same leaf blight on mungbean as that caused by Thanatephoru oucumeirs?

Kassim: Yes, I think so.

## **Utilization and Economics** :外面扩展的内容性。 计数据电磁压模 云土 铅铜的

A COLT AND RETURNS STORY

University, Blacksburg, Virginia)

THE IMPORTANCE OF LEGUMES AS A PROTEIN SOURCE IN ASIAN DIETS R.W. Engel --- 35

HOMAND WAREN PROTEZOTIVALE UNPERIORANT LICENT

THE POTENTIAL ROLES OF MUNGBEAN AS A DIET COMPONENT IN ASIA Samson S. Tsou and M.S. Hsu --- 40

MUNGBEAN AND ITS UTILIZATION IN THAILAND

Amara Bhumiratana ---- 46

THE POTENTIALS OF MUNGBEAN AS A PROTEIN SUPPLEMENT FOR CHILD FEEDING

--- 49 Estelita M. Payumo

ECONOMICS OF MUNGBEAN PRODUCTION AND TRADE IN ASIA Peter H. Calkins --- 54

A STUDY OF MUNGBEAN SPROUT PRODUCTION

Doris C.N. Chang --- 64

ISOLATION AND FUNCTIONAL CHARACTERIZATION OF A PROTEIN ISOLATE FROM MUNGBEAN FLOUR ISOLATE FROM MUNGBEAN FLOUR

0.5.6

USAID, Manila, and Professon, Sto-Charlotte W. Coffman and V.V. Garcia --- 69 Cheansury and Aventition, Virginia Palytochnic Institute and State ;

- Continued -

## bas aoitsriliU

# RICE-MUNG CROPPING PATTER

#### PATTERNS IN MANAOAG, PANGASINAN: A COST AND RETURNS STUDY

BTHIC MAIRL.M. Lavapiez, MBH Duran, A JEANicolas, and E.C. Price MLL 1174 22 --- 30003 .M.S

## TRADITIONAL UTILIZATION OF MUNGBEAN STARCH

PROVENENT IN ASIA A DIMENSION OF THE A DIMENSION COMPONENT IN ASIA A DIMENSION OF THE AND A DIMENSION OF THE AND A DIMENSION OF THE ASIA AND A DIMENSION OF THE ADIMENSION OF THE A

THE LAW AN AND THE THE LIKATION IN THALLAND

America Strigmentatarie - --- 25

AR A PRODUCT SUPPLEMENT FOR CHILD PERDING

Estebuta N. Payano --- 49

ECONOMICS OF NENGERAN ERCEPCITOR AND TRADE IN ABIA Foren R. Chelicht --- 54

A STUDY OF MUNCHEAN SPROOT PRODUCTION

Portes C.M. Chang --- 64

WIBTORY A NO MOLTASIRRICARENCIAR OF A PROTEIN IN MOLTAJORI
 R. W. ENGEL is a Nutrition Advisor in USALD, Manila, and Professor, Bio-Chemistry and Nutrition, Virginia Polytechnic Institute and State University, Blacksburg, Virginia, U.S.A.

## The Importance of Legumes as a Protein Source, in Asian Diets

#### INTRODUCTION

The vegetable legumes are concentrated sources of protein and, in human nutrition, assume particular usefulness as fortifiers of cereal grains for the very young. During infancy and early childhood the cereal grains are inadequate in protein to support normal growth and devel opment. For older children and adults, cereal-based diets generally satisfy protein requirements given the usual pattern of eating cereals with varying amounts of animal protein. In populations where low-protein starchy roots provide the major food source, the use of vegetable legumes may become the major dietary protein source.

#### PRODUCTION OF LEGUMES AND AVAILABILITY

Table 1 shows production figures for legumes in Asia (including Mainland China) as com-

Table 2 reveals that there are distinct population preferences for the major legume crop. and also significant differences in availability of legumes for human consumption. Ground nuts, soybeans, and dry beans appear to be universally available but in varying quantities. Usually soybeans grown in Asia are directly consumed by man while in other major production areas; such as the United States and Brazil, soybeans are generally processed into oil and the oil meal is used mainly as animal feed. In Taiwan, because of the popularity of soybeans, the availability of legumes is nearly 75 g/capita per day. The lowest availability level is the Philippines with less than 5 g/capita per day. It is obvious, then, that the opportunity exists for expanding production and increasing the availability of legumes for human nutrition in Asian countries.

NUTRITIONAL QUALITY OF LEGUMES AND POTENTIAL FOR INCREASED USE

Table 3 summarizes the protein value of selected legumes. Most legumes contain 20-25% protein. The soybean is unique with 38% protein. Coconut, a fat rich food, is shown for comparison. It contains only 6.6% protein because of its high oil content. When the oil is removed, the coconut meal residue is equal in protein to the legumes (about 20-22%). PER, BV, and NPU are various methods of expressing the nutritional value of protein in legumes. Whole egg is shown for comparison because it is generally recognized to contain proteins that are a most completely utilized. Generally, the legume proteins are mediocre by themselves as shown by the relatively low values when compared to egg protein.

Table 4 summarizes the essential amino acid content of various legumes. Again whole eg is shown for comparison. Legumes are unique in that they contain lysine in quantities equal that found in the highest quality protein, egg protein. The proteins of cereals are generally low or deficient in lysine. Since Asian diets are predominantly cereal based, the legume proteins and cereal proteins complement one-another. This results in better protein utilization than would be expected from either cereals or legumes alone. It should be noted that mungbeans are unusually rich in lysine. The legumes are much lower in methionine and cystine than egg protein but these amino acids are usually more abundant in cereals, thus again revealing the complementary effect.

an Diets	12 Arodu	ction	Asia as % of world
Banal	world	Asia	production
	1000	)mt	
Dry beans	11,010	3,908	35
Broad beans	5,286	3,510	66
Dry peas	10,731	4,331	40
Chick peas	7,415	6,530	88
Pigeon peas	1,648	1,548	94
Cowpea	1,146	27	2
Soybean	52,712	12,740	24
Ground nut	16,532	8,495	52
			A REAL PROPERTY AND A REAL

Collaborative studies conducted at the Virginia Polytechnic Institute, and the Food and Nutrition Research Institute (FNRI), Philippines, confirmed that a rice/mungbean diet greatly enhanced the protein value of rice alone

Table 1. World production of legumes, 1973. Oun (1). Such a combination is the basis for "nu-tripaks" (nutritious food packets for nutritional rehabilitation in infants and young children), and as a weaning food (2,9). The FNRI has formu-lated a high protein bread (pan de sal) using mungbean and wheat flour (6). An excellent review of the nutritive value of legumes points out the contributions they can make toward improved Philippine dietaries (5). Twelve varieties of beans were evaluated for their nutritive qualities (3).

> Table 5, shows the quantities of various legumes that would have to be consumed daily to satisfy one-sixth of the protein or amino acid requirement.

To achieve this would require a considerable increase from the present consumption level of legumes (about 4.8 g/day) in the Philippines. However, several Asian countries consume 30 g or more per capita per day (Table 2) so there is the potential for considerable improvement in the Philippines. I see several ways to accomplish this not only in the Philippines but in other Asian countries as well; first, extensive promotion of legume-rice porridges as weaning foods; second, blending of bean flours with wheat flour and; third, more extensive development of legumes as extenders of meat dishes, such as pork and beans.

Table 2. Availability of legumes, selected Asian countries, 1973.

Country	Dry B beans b	eans	peas		Pigeon peas	Cow- peas	Soybean	Ground nuts	Others	Total
$= \frac{1}{n^{2k}} + \frac{1}{2} \frac{1}{n^{2k}} + 1$	sudicites (6) - 0) Idin (1161) - 11	त्य अम जन्म २२	0991.2	10.511	1 1 1	g	/capita/da	y		
			3.8	20.4	8.2		7.6	10.6	11.6	50.4
India	8.1							10.6	11.6	29.8
Indonesia	$\alpha_{1x}(\omega) \geq$	(sa )	1.49	1.175	ant Com	af bei di aradi	5.5	10.0	8.9	15.4
1.	E.E.I. (1997) 12-1	1.11	1.12111.000					1 1	26	4.8
Philippine	s 0.6	Qamina A tubien	1011 - 1 1011 - 1	Westernan	12.0 51	1.19.49	19 4 9 67 299	200 1 1 200 1 1	6.6	12.9
Thailand	sna annata	0.9	1.00	9.5 (FT) 14.50 (97)	nigne (* 19 1920-tennist	្រាល ប្រវត្តិដោះ ស្រុះប្រវត្តិដោះ	30 ( <b>1.9</b> ) 91 (131) <b>.</b> 91	3.9 1	11.1	21.4
Sri Lanka	5 (CDY) (24)	11.1.1	5.9	2.9	ation/ors	0.5	1.00166677	1 11/18/1 <b>1.9</b> /1 89	603 <b>11</b> 0/075	74.4
	1000						58.5	0.3	a in a data ta	2
AT LENNA	2010 2010 2010 1010	8 GTT 139	577 C 564	211.42 1.24	the life and the second		1.0	<ul> <li>A state of the state of the state</li> </ul>	HALLING BALLS	and Connor In
VICLIM			11 12 14 15 1	1331.3 2.			Little States		with the design	10 1
1 1 1 1 1 1 1 1 1 1 1 1 1 1 1 1 1 1 1	7.6	(신영전) 2222	TOD COMPANY	e de com	1. A			extreme instants fifth	ATT (1911) 1 6.5	1175-11 13730x 1245-1
Cambodia	1100 <b>7:6</b>	ana na Gra na	iied /	ults in	an and	. nadd	ans-and 3	004 3.9444 manifold 24 hadil0.741 odi .0.751 b 250 ore u	57010 143 580 30 8	ad <b>1195</b> % De

					and the first state and see
e de la res	Protein in dry beans	PER <sup>b</sup>	Digestibility	BV <sup>C</sup>	NPU <sup>d</sup>
	×			- %	sole ic me
Dry beans	22.1	1.48	73	58	<b>38</b> 6/10.09
Dry broad beans	23.4		87	55	<b>48</b>
Dry peas	22.5	1.57	88	64	<b>47</b>
Chick peas	20.1	1.68	86	68	62 <sup>e</sup>
Pigeon peas	20.9		78	57	52
Cowpeas	23.4	1.41	79	57	45
Coconut	6.6	2.14	80	69	55
Soybean	38.0	2.32	91	73	61
Ground nut	25.6	1.65	87	55	43
Mungbean	23.9	2.12	81	70	46 <sup>e</sup>
Whole egg	43.0	3.92	97	94	93

Table 3. Protein value of selected legumes and nuts, 1973.<sup>a</sup>

- car linby

a(7). <sup>b</sup>PER - Protein efficiency ratio. <sup>c</sup>B.V. - Biological value. <sup>d</sup>NPU - Net protein utilization. e(8).

	Isoleu	Leu	Lys	Meth cyst	Pola	Threo	Тгур	Vol.
Dry beans	262 <sup>b</sup>	476	450	119	326	248	63	287
Dry broad bean	250	443	404	96	270	210	54	275
Dry peas	276	425	470	127	287	254	56	294
Chick peas	277	468	428	139	358	235	54	284
Pigeon peas	194	394	481	93	517	182	35	225
Cowpeas	239	440	427	141	323	225	66	283
Coconut	244	419	220	196	283	212	68	339
Soybean	284	486	399	162	309	241	78	300
Ground nut	211	400	221	150	311	163	64	261
Mungbean	223	441	504	77	306	209	50	112 <b>259</b> (1997) 1 1 6 9 2 9 1997
Whole egg		551	436	362	358	320	93	428 da

Table 4. A	mino acid	content o	f legumes	(mg/g	nitrogen)	), 1973.~
------------	-----------	-----------	-----------	-------	-----------	-----------

a(7). <sup>b</sup>Column chromatography method, except trytoplane, which is the microbiological method.

an a	Dry beans	Broad beans	Dry peas	Chick peas	Pigeon peas	Cow- peas	Soy- bean	Mung- bean	Average
Isoleucine	18	18	17	19	26	19	9	19	18
Leucine	16	16	17	17	20	16	8	16	16
Leadine Ba	12	13	11	14	12	12	7	10	11
Methionine cystine	62	73	58	59	85	50	24	89	63 1
Sa Phenylalanine	23	26	25	23	15	22	13	22	21
Se Threonine	14	15	13	16	20	14	7	15	14
Tryptophan	27	30	30	35	51	24	23	31	31
Valine	19	19	18	21	26	18	10	19	19

Table 5. Grams of legumes required daily to supply 1/6 the essential amino acid requirement of an adult male.<sup>4</sup>

<sup>a</sup>Assumptions: That the diet contains adequate total protein from the following sources, 1/6 from legumes, 1/6 from animal sources, 4/6 from other plant sources, and that the biological value is about 70% that of an ideal protein.

PROBLEMS AND PRODUCTION POTENTIAL FOR LEGUMES

There are several problems that must be considered when one examines the nutritional value of food legumes and their impact on programs for improving the nutritional status of vulnerable populations (4). Vegetable legumes very often are produced in competition with cereal grains and their yields, in terms of energy production per hectare, are usually low. Therefore, it is often difficult to convince the producer to increase his production.

Because of low yields, the producer often needs a high price to break even or to earn a profit. This, in turn, increases prices the consumer must pay. In the Philippines, the most popular vegetable legume, mungbean, has in recent years been more costly as a protein source than some animal products such as dried fish or shellfish.

Generally, vegetable legumes have low digestibilities compared to cereal grains or animal protein sources such as meat, egg, or milk.

Most of the legumes have a hard seed coat which means that the time and energy required for cooking is considerably longer than that for cereal grains. This can be partially overcome by pre-soaking in water. However, under tropical temperature conditions, sprouting may begin even with only overnight soaking, as may happen with mungbeans under Philippine conditions. Most vegetable legumes contain anti-enzymes or other mildly or moderately toxic components and, therefore, require varying degrees of heat treatment to destroy or inactivate the harmful agents. The mungbean is somewhat unique in that it appears to be quite low in such toxic components or anti-enzymes.

To insure appropriate attention to quality, legume breeders might consider the following guidelines to overcome the above-mentioned problems:

- increase yield (to be competitive with cereals, without sacrificing protein content);
- increase methionine and cystine content;
- reduce anti-enzymes or toxins;
- 4. raise protein digestibility; and,
- 5. reduce seed hardness or reduce cooking time.

# REFERENCES

1. Bunce, G.E., et al. Evaluation of a cereallegume blend to be used in a nutrition improvement program, Nutrition Report International, 1(1970):325-336.

- 38

- Engel, R.W., Supplementary Calorie and Protein Requirements of Infants, Phil. J. Nut. 27(1974):166-172.
- Gonzales, J.M., et al. Digestibility, Bio-logical Value, and Net Protein Utilization of some Beans. Phil. J. Nut. 25(1972):103-113.
- 4. Improving the nutritive quality of cereal II, Report of the 2nd Workshop on breeding and Fortification, USAID, Wash. D.C., Summary of workshop held at the U. of Colorado Confer-ence Center, Boulder, Sept., 1976.

- Intengan, Carmen L1., Beans as a source of protein. Proceedings of a Seminar on Pro-duction of Protein-rich Foods from Local Sources, Centro Escolar University. Jan. 1969. p 41-56.
- Legaspi, G.R.A., et al. NSDB Technology Journal 1(1976):85-90.
- PAG. Bull. New York: United Nations 3(1973): 7. 14-16.
- 8. Phil. J. Nut. 25(1972):103-113.



S.C.S. TSOU and M.S. HSU are Associate. Chemist and Research Assistant, respectively, AVRDC, Taiwan, R.O.C.

# The Potential Roles of Mungbean as a Diet Component in Asia

Samson C.S. Tsou and M.S. Hsu

FAO reported that the 1975 world production of legumes was 133.4 million mt, including pulses, soybean, and groundnuts (6). Of this, about 0.3 million mt of mungbeans were produced on 1.4 million ha in Southeast Asia (11). Table 1 compares the average yield and total production of mungbean with those of soybean, groundnut, dry peas, and chick peas in selected Asian countries. The calculated average yield of protein nutrition, based on the protein chemical score, is also listed. The amount of mungbean produced in this area is limited, so the yield of protein nutrition is very low. There are 3 possible ways to increase the protein nutrition yield of mungbean: yield improvement, protein content, and protein quality. Yield improvement is the first priority and most important approach; however, this paper deals with the other two possibilities.

MUNGBEAN PROTEIN

In 1974, AVRDC screened 1,658 mungbean lines. The protein content ranged from 19.5-28.5%, which is comparable to the observations of Yohe and Poehlman (14). The genetic variability is not very broad. Experimental results show that environmental conditions significantly affect the mungbean protein content. It seems, therefore, that there is not much potential for improving mungbean protein content through a traditional breeding approach.

Protein quality of most legumes is limited by the sulfur-containing amino acids (methionine and cysteine) and their digestibility. Figure 1 shows that when mungbean protein is supplemented with methionine, the protein efficiency ratio (PER) can be significantly improved. Ninety-one mungbean lines from a crossing block at AVRDC in 1976 were analyzed for their methionine content. The methionine content per unit weight of protein varied from 0.282-0.402% (Fig. 2). Black gram (*Vigna mungo*) has a higher methionine content than that of mungbean. The progeny of AVRDC's interspecific breeding program is between mungbean and black gram.

Mungbean is usually considered easily digestible and free from flatulence-inducing substances (11). The digestibility and biological value of mungbean and soybean fed at a 10% protein level in rat diets are shown in Table 2. There is no significant variation between the two mungbean lines for digestibility, biological value, or net protein utilization. A rapid screening technique on digestibility study needs to be developed in order to study varietal differences. The nature of flatus production is not fully understood although it is a field of concern to many food scientists and nutritionists. Murphy showed that mungbean has a certain effect on gas formation, although among the legumes, it is considered the least flatulent (9).

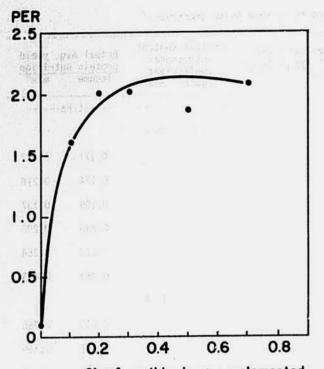
Crop	Selected country	Products	Avg. yield	Average protein content	Chemical (% of egg legume	score <sup>b</sup> protein) mix <sup>c</sup>	Protein o nutriti coeffic legume	ional	Actual Avg protein nut legume	yield rition mix
	<u>z strat</u>	1000T	t/ha			%			t/ha	
Soybean		1" 11 M		38	62	78	23.6	29.6	<u></u>	
	India	120	0.750						0.177	0.222
	Indonesia	560	0.737						0.174	0.218
	Philippines	1	0.464						0.109	0.137
	Sri Lanka	1	1.000						0.236	0.296
	Thai land	140	0.892						r.210	0.264
	Taiwan	61	1.495						0.353	0.443
Groundnut				25.6	69	72	17.7	18.4		
0	Bangladesh	35	1.400						0.248	0.258
	India	6600	0.917						0.162	0.169
	Indonesia	541	1.300						0.230	0.239
	Philippines	22	0.611						0.108	0.112
	Sri Lanka	17	1.867						0.330	0.344
	Thailand	260	2.167						0.384	0.399
	Taiwan	91	1.427						0.253	0.263
Dry peas				22.5	50	76	11.3	17.1		
bij peus	India	550	1.050	an san					0.119	0.180
Chick pea	1000 - 1000 - 1000 - 1000 - 1000 - 1000 - 1000 - 1000 - 1000 - 1000 - 1000 - 1000 - 1000 - 1000 - 1000 - 1000 -			20.1	53	76	10.7	15.3		
chick per	Bangladesh	44	0.730	1 <sup>23</sup> -			an Taiyo		0.078	0.11
	India	1818	0.716						0.077	0.11
	Pakistan	. 1	0.623			A.		1	0.067	0.09
Mungbean	Tuniovun	-	1	23.9	32	72	7.6	17.2	122	
nungbeun	Bangladesh	14	0.80	)	1	J. N.		l.	0.061	0.13
	India	494	0.40	E.			1. 1. 1. 1. 1. 1. 1. 1. 1. 1. 1. 1. 1. 1. 1	1	0.030	0.06
	Indonesia	17	0.60		24.00	G.	The second second		0.046	0.10
	Sri Lanka	6 () (				a a a <sup>1</sup> 14 <del>B</del> 1	1	200 See .	0.046	0.10
	Taiwan	3	0.70		0103-0696				0.053	0.12
	Thailand.	190	0.80		gageraans Igageraans	and wilds		araol tise	0.061	0.13

Table 1. Relative protein production efficiency of legume in some Asian countries.<sup>a</sup>

a(6,2). b(1). Based on a mixture of 75% and 25% protein from rice and legume, respectively.

41

(339



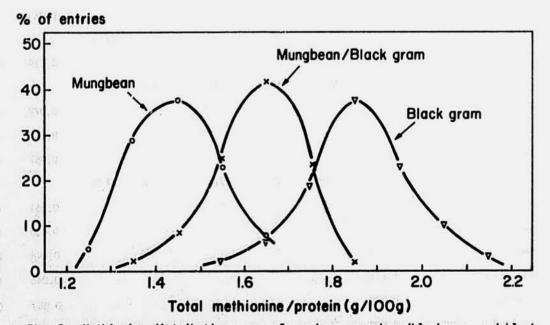
% of methionione supplemented

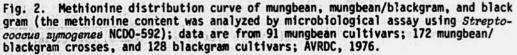
Fig. 1. The effect of methionine supplementation on PER; protein level, 10%; 28 day old Long-Evens strain rats; experimental period, 4 wks; AVRDC.

MUNGBEAN AS A SUPPLEMENTAL PROTEIN SOURCE FOR A RICE DIET

Any agronomic and nutritional improvement in legume foods must take into consideration the nutritional role they play in mixed diets based on cereal grains and starchy foods (5). The chemical scores for a rice-legume mixed diet are given in Table 1. The actual protein nutrition yield of mungbean significantly increases under this condition. A rat feeding experiment showed that the PER of a mixed diet is much higher than that of one using mungbean protein alone (3). The PER of the rice protein is improved from 1.97 to 2.44. Although the calculated chemical score of the mixed mungbean-rice diet is limited by sulfur-containing amino acids, the rat feeding experiment showed that the addition of methionine alone did not improve its PER (Table 3). However, when lysine and methionine were used simultaneously, the PER improved significantly.

These results indicated that mungbean is an excellent supplemental protein source for a rice diet. The protein quality of the present cultivars are probably good enough to serve this purpose. However, when mungbean is not eaten with rice or is eaten with starchy food low in sulfur-containing amino acids (sweet potato, cassava), a more nutritionally balanced mungbean will be needed.





Crop	Variety	Apparent Digestibility	True Digestibility	Biological value	Net protein utilization
	M 0304	71.9 a	81.9 a	80.7	66.1 a
Mungbean	PHLV 18	65.4 a	73.3 a	81.5	59.7 a
	AGS-2	76.5 b	 84.6 a	76.3	64.5 a area
Soybean	Shih-Shih	73.4 ab	81.2 a	84.2	68.4 a
 Casein		91.9 c	99.9 b	91.1	91.0 b
LSD 5%		10.64	12.10	NS	16.02

Table 2. Nutritional quality of some mungbean and soybean cultivars; AVRDC, 1976.<sup>a</sup>

<sup>a</sup>Protein level: 10%; with Long-Evens strain 12 weeks old rats; experimental period: Protein-free diet: 11 days; Test diet: 7 days; Data followed by same number not significantly different.

#### OTHER NUTRIENTS

Protein is not the only nutrient which mungbean can contribute to a rice diet. Table 4 summarizes the nutritive constituents of mungbean and mungbean products. Mungbean sprouts are very popular in Chinese and Japanese cooking. Even in the United States, about 10.2 million kg of mungbean are used annually for sprouting (11). Mungbean sprout become a high quality vegetable not only because their protein content is high but also due to their vitamin C content, attractive appearance, and texture. Genetic variations of the vitamin C contents of bean sprouts can be detected. A range of 9-20 mg/100 g fresh wt of vitamin C was observed in our study.

#### MUNGBEAN AS OFF-SEASON VEGETABLE

Mungbean sprouts add variety to the Chinese vegetable list, and help fill in when other vegetables are off-season. In Taiwan, fewer vegetables are available in the summer monsoon season than during the rest of the year. After a typhoon, the vegetable supply is a serious problem and mungbean sprouts become the most reliable vegetable. The technology for prepar-

Table 3	Protein efficiency ratio o	f mungbean and	rice mixture	supplemented by	amino acius; AVRDC,
Table 5.	1976. <sup>a</sup>				a state to a car

Protein distribution	Amino acid added	Average	wt. gain	PER
%			g	
Mungbean 25 + Rice 75	0.2% Lys		41	1.64
Mungbean 25 + Rice 75	0.05% Met		45	1.83
Mungbean 25 + Rice 75	0.2% Lys + 0.05% Met	1.372	61 (2.2.3	2.36
Mungbean 25 + Rice 75	0.2% Lys + 0.05% Met + 0.05% Thr	5.811	85	2.59
Mungbean 25 + Rice 75	None State State	0.211	44 p.as	1.67
	None		66	
Casein				sonner 1

<sup>a</sup>Protein level: 10%; with Long-Even strain 28 days old rats; experimental period: 4 weeks.

----

Table 4. The nutrition constituents of mungbean and mungbean products.

، مدر تصورتهٔ قرار شانیانه،						area in teas	N-free	anne ar e e i	• • • •	Miner	a]				Vita	nins		
lungbean products	tal.	ture	Pro- tein		Ash.	<sub>g</sub> Fiber	ext.	o Ca	Mg	P	Fe				B1 .		Nia.	an <b>C</b>
		<u>1 F 1.4</u>			g	******				M	g 🐒			I.U.		<b>m</b> g	*	
Tadaqan		<ul> <li>* * # 1 %</li> </ul>	• •										÷		. * *			
Taiwan	5 1 . 5			••		4.2	56.9	86		320	4.9			70	0.52	0.29	3.10	<b>O</b>
Seed, raw	44	11.1	22.9		3.6		84.7	15		30	2.3			0	0.15	0	0.20	0
	- 346		0.2			+		-11			0.5			+	0.08	0.10	0.10	19
Sprouts			1.8	-0.1	0.2	0.8	2.0	11		20								
India	4 F 4	9		• •			÷.	· (* '			,							
11	224	10.4	24.0	1:3	3.5	4.1	56.7	124	171	326	7.3	28	- 843	157	0.47	0.39	2.10	0
Seeds, raw			24.5		3.5	0.8	59.9	75	189	405	8.5	27.2	1150	82	0.72	0.15	2.40	0
Dha1	348	10.1	6214															
<b>Philippines</b>	L R a	e.		:													o 40	10
Seeds, raw	.356 .	<b>6.1</b> .	24.4	1.0	.3.9	4.3	64.6	125		340	5.7	6	1141	130		0.22		10
Seeds.		60.0	11.0		1.6	1.3	27.1			209	2.6			40	0.14	0.06	0.60	2
boiled		•																
USA .																		
	240		24.2	1.3			60.3	118		340	7.7	6.2	1030	81	0.38	0.21	2.60	
Seeds, raw		10.7	3.8				6.6	19		63.0	3 1.3	4.8	223	19	0.13	0.13	0.76	19
Sprouts		88.8					5.2	16.8		48	0.88	4	156	24	0.09	0.10	0.72	6.4
Sprouts boiled	28	91.0	3.2	•0.24					•	•-	•							

a(7,10,8)

.

Ť

ing bean sprouts is relatively simple and appropriate to both rural and urban location. Little space is needed. One producer near Shanhua produces 1 ton of bean sprouts/day in a 7  $\times$  10 m room. During typhoon season he doubles his production. Since mungbean can be easily

a a the second of the second

.

Table 5. Expenditures on mungbean products compared to vegetable and general food expenditure, Taiwan.

9.70 Ioon	et of the	Sol 1558 Mungbean	products	Repair to se	.veg. <i></i> exp.	Food exp.	Mungbean products/	Mungbean products/
'ear	seed p	sprout	noodle	total	.tugt //onp		veg. exp.	food exp.
1.54				NT\$			%	
973	56.4 <sup>24</sup>	105.6	97.2	259.2	4,251.6	33,639.6	6.1	0.77
974-3	74.4	152.4	139.2	.366 <sup>1</sup> .2 <sup>.20.0</sup>	7,962.0	46,215.6	4.6	······································
975	97.2	145.2	184.80	427.2 20.0	8,608.8	50,876.4	5.0	0.84
976 ±	86.4	114.0	151.2	351.6	8,380.8 Math	52,878.0	4.2	0.66
	an an Arthr						5.0	

44

stored, transported, and produced in the urban area, mungbean sprouts are an ideal vegetable under emergency conditions or for those areas where vegetable transportation is a problem.

Nutrition is not the only factor which needs to be considered when we discuss the role of secondary foods. Acceptability and variability of preparation may be even more important when housewives are writing thei purchasing list. For Chinese, bean sprouts and mungbean noodles are the most common forms in which mungbean is prepared. Dry beans are usually prepared as soup or with sugar as a snack or dessert. Sometimes mungbeans are boiled in rice soup during the summer. The products made from mungbean are limited compared with the number made from soybeans. A consumption survey indicated that mung-bean products account for only 0.77% and 5.0% of total food and vegetable expenditures of a Chinese family in Taipei city (Table 5). New products will be needed to promote further mungbean consumption. In this respect, the Institute of Food Research and Product Development of Kasetsart University in Thailand and the National Nutrition Council and Nutrition Center of the Philippines use mungbean as the supplemental protein source in their products for baby foods (4, 13). This type of research will certainly help promote mungbean utilization in Asia, and should be encouraged.

#### REFERENCES CITED

- 1. Amino-acid content of foods and biological data on proteins. Food Policy and Food Science Service, Nutrition Division, FAO, 1970.
- 2. Asian Vegetable Research and Development Center. Progress Report for 1975. Shanhua, Taiwan, Republic of China, 1976. .....
- Progress Report for 1976. Shanhua, Taiwan, Republic of China, 1977.

- 4. Bhumiratana, Amara. Utilization of mungbean other than starch in Proceedings of the First International Symposium on Mungbean Los Baños, Philippines, Aug. 16-19, 1977.
- 5. Bressani, R. Legumes in human diets and how they might be improved. In Nutritional Im-provement of Food Legumes by Breeding. Ed. by Protein Advisory Group of the United Nations, New York, 1972. p 15.
- 6. FAO Production Yearbook. Vol. 29, 1975.
- 7. Food composition table recommended for use in the Philippines. Handbook I. Food and Nutrition Research Center, Manila, Philippines, 1968.
- 8. Gopalan, C., et al. In Nutritive value of Indian foods, National Institute of Nutrition, Indian Council of Medical Research, Hyderabad, India, 1972. p 63.
- 9. Murphy, E.L. The possible elimination of legume flatulence by genetic selection. In Nutritional Improvement of Food Legumes by Breeding. Ed. by Protein Advisory Group of the United Nations, New York, 1972. p 273.
- 10. Nutritional Value of American Foods. Agriculture Handbook No. 456. USDA, 1975.
- 11. Rachie, K. O. and L. M. Roberts. Grain legumes of the lowland tropics. Advances un Agronomy 26(1974):72-77.
- 12. Report on a survey of family income and expenditure Taipei city. Republic of China, 1974-1976. Dept. of Budget, Accounting & Statistics, Taipei City Government, 1976.
- 13. The Philippine Nutrition Program, 1975-1976. A publication of the National Nutrition Council and Nutrition Center of the Philip-pines, Manila, June 1975. Sec. Press
- 3. Asian Vegetable Research and Development Center. 14. Yohe, John M. and J.M. Poehlman. Genetic variability in the mungbean, *Vigna radiata* (L.) Wilczek. Crop Sci. 12(1972):461-464.

AMARA BHUMIRATANA is Director and Professor in the Institute of Food Research and Product Development, Kasetsart University, Bangkok, Thailand

### Mungbean and its Utilization in Thailand

Amara Bhumiratana

#### PRODUCTION OF MUNGBEAN IN THAILAND

## Plant seasons

Generally, mungbeans can be grown in Thailand three times per year: early rainy season, late rainy season, and in the rice field after harvest. Production depends largely on climate. Mungbean can be planted in the early rainy season, usually during May or June. Although production will be delayed because of the extended period of plant growth, the plants will receive plenty of water and the yield will be far better than that of other crops in any other season. One disadvantage in growing mungbeans during this season is that the harvest must take place during the late rainy season. Storing and drying of the mungbean become a problem. Spoilage from micro-organisms or insect infestation reduce quality and, thus, lower the price.

Planting mungbeans in the late rainy season is the most common practice in central Thailand. Although the yield is usually lower than that of the early rainy season, the farmers do not have problems in harvesting and storing the beans. Since harvest for this season will occur around November, the beans will be relatively dry and of good quality - which can be sol at a high price. Furthermore, during this season the farmer can crop mungbean after corn and receive additional income.

Planting mungbean in the rice field after harvest is a practice of farmers in the central and northern part of Thailand where irrigation is good. The farmer will start planting during January or February and harvest the crop before the rainy season starts in April or May.

#### Types or mungoeans

Mungbeans are generally divided into 4 types, based on the appearance of the seeds: dull, shiny, golden, and black. As far as the price of mungbeans is concerned, large beans receive a high price.

#### Growing area of mungbean

Mungbean production and area for 14 years are shown in Table 1. During 1975, mungbeans utilized approximately 163,500 ha of irrigated land. The total production was 120,600 mt or 737 kg/ha. It was estimated that 42,206 mt of beans, or about 35% of 1975 production, was exported, and the remainder was locally consumed. From 1975 and 1976 surveys, it was found

46

Year	Area planted	Average yield	Production	Netexports	Exports as. % of product
	1000 ha	kg/ha		1000 mt	
1962	49.6	1081.3	53.7	21	39
1963	100.8	1150.0	116.0	20	18
1964	101.1	1087.5	110.2	33	301
1965	120.5	1037.5	124.8	44	36
196ú	136.0	968.8	131.8	33	25
1967	132.8	925.0	122.6	23	19
1968	200.0	918.8	184.0	27	15
1969	207.5	818.8	169.8	51	30
1909	238.9	618.8	148.5	48	33
	147.7	950.0	140.0	38	27
1971	205.4	931.3	191.1	40	21
1972		825.0	191.7	59	31
1973	233.1	906.3	187.9	53	28
1974 1975	206.9 163.5	737.5	120.6	42	35

Table 1. Mungbean production in Thailand; Bangkok, 1976.4

<sup>a</sup>Agriculture Statistics of Thailand: 1975-1976. Document No. 54, Division of Agriculture Economics, Secretariat Office. Minister of Agriculture and Cooperative; Bangkok, Thailand, 1976.

that most of the mungbeans are grown in the northern part of Thailand. The central region was the next highest, whereas the southern and northeastern regions contributed very little. Petchaboon province is the largest producer of mungbeans. Sukothai, Nakornswan, and Lopburi also have substantial production. The total mungbean area in these 4 provinces is approximately 66.3% of the total production area for Thailand.

#### Price of mungbeans

The price of mungbeans showed yearly increases of US\$179.20/mt in 1973, US\$254.55/mt in 1974, and US\$291.90/mt in 1975. The increase of mungbean price stimulated more farmers to grow the product; however, the yield of mungbean is still very low.

PREPARATION AND UTILIZATION OF PROTEIN ISOLATES FROM MUNGBEAN

Close to 85% of the mungbeans are consumed

as food in Thailand. The remaining 15%, which is exported, results in a net income of approximately US\$10 million/yr.

. 3155 ort

Beside using mungbean directly for preparation of various types of food products, large amounts are used to obtain substantial quantities of starch and protein. Table 2 represents the quantitative differences of various properties of protein isolates and mungbean flour when whole bean and dehulled bean are used as the starting material.

The protein isolate from mungbean has been used extensively as a protein supplement in many types of food products. The method used for preparation of protein isolate from mungbean is as follows:

- 120 kg of whole mungbean split into halves;
- 2. clean and soak in water at room temperature 8-10 hrs;

47

· · · · ·	rinse well to separate the hulls, remove	who ie, munabe	ans and denui	protein <sup>d</sup> from led mungbeans;
	crusheby using a millior rietz, and dis-			Dehulled
5.	add water and mix well; and,	Properties	mungbean	mungbean
Ġ.	pass the mixture through a Bird centri- fuge to obtain:	Protein isolated from 100 g mungbean		
	a. the water portion containing protein material. Heat this portion at 80°C for 20 min. Adjust pH to 4-5 with	Starch obtained from 100 g mungbean	20.85	13.00
	glacial acetic acid $(1-2 \ \ell)$ . The protein will precipitate and can be collected by filtration. Wash the protein once or twice or rinse away	Protein recovered from 100 g mungbean protein	77.17	51.30
	the remaining acetic acid. b. The second portion contains a residue with high starch content. The starch	Starch recovered from 100 g mungbean starch	45.33	30.22
	can be separated by adding 3 volumes of water. Filter through a cheese cloth, and wash 2-3 times. Water- soluble residue will remain in the filter while the water-soluble starch will be in the filtrate. The starch	The chemical compo from mungbean appears PER values of protein 1.19 and 2.5, respecti	in Table 3. isolate and A	The corrected
	can then be made to precipitate by sedimentation in 1-2 hrs using gravity. The water is then poured out. The process is repeated once or twice to obtain a whitish colored starch. The starch is then dried in a cabinet dryer a 60°C for 5 hrs.	The protein isolat many food products to tein content. Mungbea used in preparation of one of the high proteined ed by the Institute of Development in Thailar	increase the an protein has f "Kaset Prote in-low cost pr f Food Researc	level of pro- also been in," which is oducts produc-

Table 3.	Chemical composition of mungbean protein isolate; Thailand, 1976. <sup>a</sup>

Protein isolate (dehydrated)	Protein isolate (wet)	Starch (dehydrated)	Residue (dehydrated)
Mölsture * Locate toot to a sector 22.97 cost	87.60	7.31	8.39
Protein (N+6.25), % 78.90	8.61	0,67	15.80

۰.

ESTELITA M. PAYUMO is Science Research Associate IV and Chief, Product Development Station, Food Research Division, Food and Nutrition Research Institute, National Science Development Board, Manila, Philippines

# The Potentials of Mungbean as a Protein Supplement for Child Feeding

Estelita M. Payumo

#### INTRODUCTION

There is increasing evidence that severe dietary deprivation early in life limits the physical as well as the mental development of the individual. Nutrition surveys conducted in the Philippines show that, nutritionally, the pre-school child is the most vulnerable group in the population (10). Only 20% of this population group is within the normal weight range and the rest suffer from mild to severe forms of malnutrition, particularly calorie-protein deficiency. Low body weights may be traced to the lack of supplementary foods which should be given in infancy and/or the poor nutritional quality of weaning foods. Other contributory factors are: low economic status, lack of information on the food needs of the growing child, too many family members, and poor hygiene and sanitation. Traditionally, when a mother finds that her supply of breast milk is inadequate to satisfy the baby, the alternative food most often provided is a sweetened and diluted form of processed cow's milk or a thin rice gruel. This diet could probably satisfy the energy needs but does not supply the quantity of protein diet could probably satisfy the energy needs but does not supply the quantity of protein the grocery shelves are expensive in terms of local purchasing power. Rice supplemented with animal protein offers the best solution but is limited by availability and high cost. The protein intake may, therefore, be improved by the consumption of cheaper protein sources, which could be vegetable legumes.

### NUTRITIONAL AND ECONOMIC VALUE OF MUNGBEANS

Among the vegetable legumes, mungbeans are widely available and commonly consumed in the Philippines. Mungbeans contain 20-25% protein, almost three times that of cereals, and yield as many calories per unit of weight as cereals. When allowed to sprout or germinate, ascorbic acid is synthesized. The amounts of riboflavin and thiamine are also increased.

Just like other legumes, mungbeans have adequate amounts of lysine but are limited in the sulfur-containing amino acids, methionine and cystine. As such they mutually supplement cereals, which are generally deficient in lysine. The protein quality of mungbeans is considerably improved when combined in the 70:30 rice to mungbean proportion (4). The protein efficiency ratio (PER) of the raw bean is relatively low (0.87 compared to 2.5 for casein) because of its low methionine content and the presence of a trypsin inhibitor (2.8). This anti-nutritional factor is, however, inactivated by common cooking procedures (16).

One of the problems associated with maternal acceptance of legumes for feeding young children is the production of intestinal gas or flatulence. It is suspected that the compounds

	Crop	Average	Maturity	edible portion	Production. yield	production
		yield	- days -	- g -	kg/ha	kg/ha/day
	Rice	- mt/ha - 1.60	- days - 120	7.4	75 <sup>b</sup>	0.63 <sup>b</sup>
nia		2n 0,84	M 3.100 oite	9to4 <b>4;9</b>	4	0.04
1:14	: Munabean	11 <b>0.55</b> 07 1	60-11 S	24.4	134	2.20
pu	Peanut	0.57	110	14.1	41 <sup><i>c</i></sup>	0.37 <sup>0</sup>
.8s.g.*	Cowpea	0.40	60	20.4	82	1.40
	Sweet pota		100	1.1	55	0.55

Table 1. Yield of protein by different crops; Philippines,  $1977.^a$ 

a(16). <sup>b</sup>Based on 64% milling recovery. <sup>c</sup>Based on 51% edible portion.

in beans which play a major part in flatus production are the oligosaccharides, raffinose and stachyose (5). Studies on flatus production in children fed legume diets (9) showed that among the legumes, mungbeans were the least flatulent and most easily digestible.

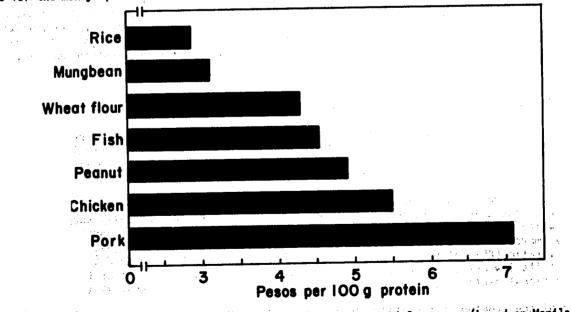
In most developing countries protein yield per hectare of land is important. Table 1 shows that mungbean gives a higher protein yield per hectare than cereals or rootcrops. Furthermore, protein from mungbeans is cheaper compared with that of animals (Fig. 1). They provide more proteins for the money spent than do animal sources.

50

#### PROCESSING AND UTILIZATION

Filipinos eat a relatively small amount of beans. Regarded as socially inferior food, beans are not normally served during special celebrations. Traditionally, mungbeans are cooked, either whole or sprouted, as a vegetable dish in combination with meat, shrimp, or fish. Snacks and desserts are also prepared from the boiled beans. Mungbean starch is also prepared into traditional oriental noodles.

In general, the major disadvantage in the utilization of beans is the extended cooking



Photogenesis Fig. 1. Relative cost of protein from selected raw material sources (based on Manila retail prices, July 1977; P7.35 = US\$1.00); Philippines, 1977. time needed to achieve the desired palatability and digestibility. For infant feeding, the boiled beans must be further mashed and sieved to remove the seed coat for maximum digestibility. The length of time required for such preparation influences the attitude of the busy mother towards its use for child feeding. In order to alter the image of beans and pulses from that of a "poor man's food," as well as to increase the overall acceptance and reduce cooking time, legumes are processed into powder or flour.

The procedures for mungbean flour preparation range from the simple household method of toasting-cracking or soaking-drying-cracking to the more highly mechanized fine dry milling and sifting to remove the seed coat (3, 6, 12, 18, 19). Removal of the seed coat reduces the crude fiber from approximately 5% to 0.75% and increases the protein content by about 8% of the whole bean value.

Realizing the urgency of solving malnutrition, weaning and supplementary foods for the young child based on blends of legumes, oilseed meal, and cereals were developed. Fish, minishrimp powder, or dried skim milk are added, depending on availability. Some selected local formulations using whole mungbean or flour are shown in Table 2.

Table 2. High protein food supplements utilizing mungbeans and other indigenous raw materials; Philipines, 1977.

Category	Form	Basic ingredients	Protein	Calories ,
			(%)	(per 100 g)
Weaning food	Porridge	Mungbeans, "am" (boiled rice broth), sugar <sup>a</sup>	4.4	105
neuning		Mungbeans, rice, milk, sugar <sup>a</sup>	4.4	
	Dry mix	Mungbean flour, coconut flour, skim milk powder <sup>1</sup> (MCM)	25.0	364
		Mungbean flour, rice flour, coconut flour, fish protein concentrate <sup>b</sup> (MRCF)	24.0	383
		Mungbean grits, ground rice, skim milk powder, oil (Nutri-Pak) <sup>o</sup>	12.0	<b>388</b> *
		Rice flour, mungbean flour, full fat soy flour <sup>b</sup>	22.8	: 422
	Drum-dried flakes	Coconut protein isolate, mungbean flour, skim milk powder <sup>b</sup>	22.0	<b>398</b>
	1 Iares	Mungbean flour, rice flour, fish protein concentrate, coconut skim milk <sup>b</sup>	- 25.0	370 P
		Mungbean flour, coconut protein isolate, rice flour, fish protein concentrate	25.0	0 + 1 370 v.t
Snack food	Deep fried crunchies	Mungbean flour, coconut flour, corn meal $^{\mathcal{B}}$	- wa - moti	1 cary with
	Cookies	Mungbean flour, cowpea flour, rice flour, whea	7.2	
	Breakfast bun "pan de sal"	Mungbean flour, bread flour (30:70) <sup>b</sup>	12.0	295 Http://
N. S 7. 1.		Mungbean flour, rice flour (50:50)? And sares	ີ 12 <b>22:0</b> າ ພວກຄົງສະຫຼາ	gn y∰ <b>2368</b> a g-3ne∂arig %

 $\overline{a_{(3)}}^{b_{(1)}}^{c_{(11)}}$ 

•



The porridge-type weaning food prepared from boiled, mashed, and sieved mungbeans with added cereals and sugar (with or without milk) was fed to infants 6-18 months old. Studies showed that the infant supplements were readily accepted and no evidence of diarrhea or gastro-intestinal disturbance of any kind was detected (3).

MCM, which is a blend of 80 parts mungbean flour, 15 parts coconut flour, and 5 parts skim milk powder, was well accepted and tolerated by children aged 1-3 years (1). After 6 months of feeding, results showed a significant increase in weight in the MCM plus rice-fed children compared to the control group who were fed with the usual nursery food of rice with some broth, ground meat, and vegetable for lunch and supper. Similarly, MRCF fed to children 1-6 years of age showed no untoward signs or symptoms attributed to intolerance. A growth test conducted over a 3-month period showed that MCRF is as good a source of protein as the more expensive animal proteins.

"Nutripak" contains individual packets of ground rice, a protein-rice food, which is either mungbean grits, mini-shrimp powder, or "dilis" (anchovy) powder with skim milk powder and cook-ing oil. The ingredients are cooked into por-ridge as directed, with salt or sugar added to taste (11).

The drum-dried flakes were rated highly 5. acceptable and comparable to the imported product of the same type by a panel of tasters com-posed of young mothers (13, 14).

A popular type of breakfast bun locally known as "pan de sal" was prepared by substituting 30% of the wheat flour with mungbean flour. The resulting bread was well accepted, had good vol- 135 7.1 ume, fine uniform grain, and soft crumbs which remained so for 3 days when stored in polyeth-ylene bags at room temperature (7) in The protein and a store ylene bags at room temperature (7). The protein a star 8.2 Liener, I.E. Toxic Factors in Edible Legumes that of the all-wheat commercial formula. The and their Elimination. Am. J. Clin. Nutr. other types of snack foods were likewise highly a dumated accepted.

tially with mungbean flour were rated very acceptable even after 6 months storage of the dry noodles in polyethylene bags at room temperature 1 010 National Institute of Science and Technology (12, 15).

295 CONCLUSION

With the present breakthrough in production as well as improved processing technologies, the role of mungbean in improving the nutritional

status of a large number of people living sin and a developing countries cannot be ignored.

heyn's bas bed-

对任何的统治与周期 **REFERENCES CITED** 

eptimot finition date

- 1. Bayan, A.A., et al. An evaluation of MRCF as a high protein food. Terminal Report: Deve-Iopment and evaluation of indigenous high protein supplement concentrates and isolated: aflatoxin studies; high protein feeding operation. Food and Nutrition Research Center, National Inst. of Sci. and Tech., NSDB, 1974. p 166-173.
- Borchers, R. and C.W. Ackerson. The nutri-2. tive value of legume seeds: Effect of autoclaving and the trypsin inhibitory test for 10 species. J. Nutr. 41(1950): 339-344.
- 3. Eusebio, J.S., et al. Development of food preparations utilizing local beans for infants, preschool and school children. Terminal Report. Development economical sources of food nutrients from local materials. Dept. of Home Technology. U. P. College of Agriculture, Los Banos, Phil. 1972. p 19-42.
- Florentino, R.F. Nutritional Aspects of Eat-ing Rice. Phil. J. Nutr. 27(1974)4:129-140. `\*\*\*\***.4**...
  - Gabr, M. Legumes and green leafy vegetables in infant and child nutrition. PAG Bull. 3(1973)2:46-49.
  - Guerrero, A.C., et al. Process of dehulling mongo and other beans by water soaking. 6. (Under patent application Phil. Patent Office).

Legaspi, G.R.A., et al. High protein "pan de sal" from wheat flour fortified with legume flour. NSDB Tech. J. 1(1976)1:85-90.

(yniy of 000000 11(1962):282-298. Suardae 1000 atedation activity

9. Narayana Rao, M., et al. Flatus production of the second secon 3(1973)2:53.

Tech. Bull. No. 16. Oct. 1972. p 38-54.

11. Nutrition Center of the Philippines. Private communication.

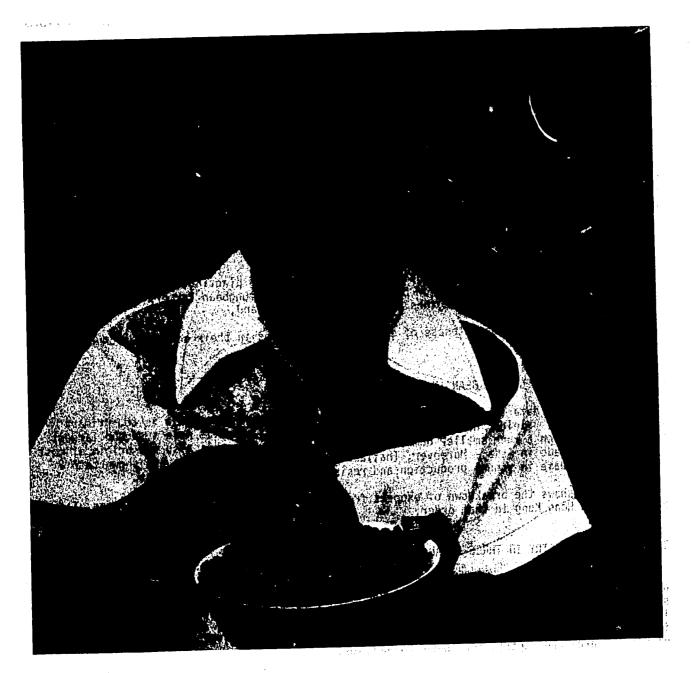
13. Coco cereal weaning flakes based on coconut protein isolate. Phil. J. Sci. 99(1970) 3-4:107-116.

52

- Coco cereal weaning flakes based on coconut skim milk solids. Phil. J. Nutr. 25(1972) 2:95-102.
- 15. Food and Nutrition Research Institute, NSDB, Phil. Unpublished data.
- Philippines recommends series, PCARR; Los Banos, Laguna, Philippines, 1976-77.
- 17. Sevilla-Eusebio, J., et al. Studies of Heat

on the Biological Value of Munggo, Paayapis Tapilan and Kadyos Beans., Phil. Agronomost 52(1968)4.

- Thompson, L.U., et al. Process of dehulling mongo and other beans by water soaking (Under patent application Phil. Patent Office).
- 19. Wrenshall, Cl. L., et al. Mungbean flour preparation. Thai J. Agr. Sci. 7(1974)1: 37-48.



PETERAHI CALKINS is ans Agnicultural Economist, AVRDC, Taiwan; R.O.C.

### Economics of Munabean Production and Trade in Asia

Peter H. Calicons

In order to plan further development of the mungbean industry in Asia, it is necessary to understand the region's current production and trade situation. Mungbean is notorious for both low and unpredictable yields, and great variability in export volumes. This paper takes an integrated approach in addressing these problems. Its specific objectives are to:

- 1) consider production and trade in 3 representative countries: Thailand, the Philippin and Taiwan;
- 2) investigate the climate, cropping systems, reasons for planting, disposition of the crop, and detailed production budgets for samples of mungbean farmers surveyed in re-presentative producing regions of these 3 countries; and,
- 3) evaluate the appropriateness of existing technologies in their economic production environment.

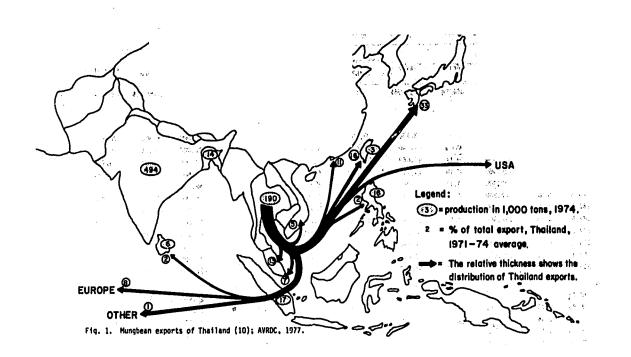
PRODUCTION AND TRADE OF MUNGBEAN IN ASIA

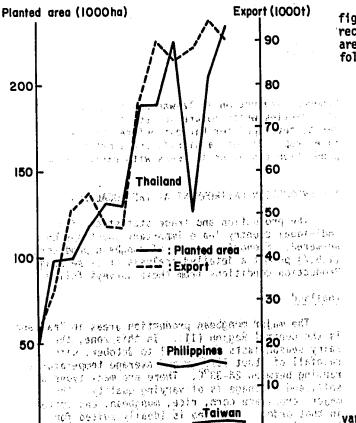
FAO and other data (3,4,9,10) from the Asian region suggest that India is the primary mungbean producer. Yields, however, are highest in Thailand, which is Asia's second largest producer and, given a much smaller domestic consumption than India, is also the origin of most of the export trade in Asia. Moreover, Thailand is the only country which has shown both a consistent increase in annual production and resistance to export instabilities.

Figure 1 shows the breakdown of exports from Thailand. Major importers are Japan, Taiwan, Malaysia, and Hong Kong in that order.

THE MUNGBEAN INDUSTRY IN THREE ASIAN COUNTRIES

Three countries were selected for study to determine why Asian producers face production and trade instabilities for mungbean, and how these may be overcome. Thailand represents a success story of annually increasing production and trade. The Philippines is a minor consum-ing country with a large area planted, but low yields. And, Taiwan, a major consuming country, is endeavoring to increase domestic supply capability. Figure 2 gives the comparative levels of planted area and exports for these 3 countries.





The production, trade, and consumption figures for each of these countries for all recent years in which statistics are available are shown in Table 1. Thailand exhibits the following characteristics:

- steady and dramatic increase in planted area;
- 2) a tendency to declining yield, suggesting that new land brought into production is not as suitable for mungbean, and that there have been no widelyadopted improvements in production technology or genetic material;
- price fluctuations which suggest that farmer income is subject to considerable risk in mungbean;
- steadily increasing production and exports with no history of imports; and,
- 5) large fluctuations in domestic supply accomplanied by a steady increase in population so that large fluctuations also occur in per capita consumption: Such fluctuations are a major deterrent to increased use of mungbean in the Thai diet should exports deteriorate:

55

Thailand's problems of declining yield and the second state of the

. Water and the				
Table 1. Prode	ction, import &	export of mungbeun in i	Thailand, Philippines, and	Talwan."

		والمراجع					Trade Trade [mport(CIF)			Domestic supply			6
	4784	yleld	President for	price	value	quantity	(FOB) value	quantity	value	quantity	value	Population	Consumption
	1000 M	t/he	•• <b>t</b> ••	US1/kg	1000 USS	1	1000 US\$	1	1000 US\$	1	1000 US\$	1000 person	kg/person
Yeer Delland										33,000	4,950	20.884	1.14
1962	49.1	1.06	\$3,,700	0.15	8,130	20,700	2,950			•	9,936	29,792	2.78
1963	98.9	1.15	116,700	0.12	14,700	33,400	4,200			82,800	6,556	30,774	1.94
1964	99.7	1.09	110,300	0.11	12,680	50,700	5,900			59,600	6,960	31,740	2.19
1965	110.2	1.04	124,900	0.10	13,110	55,300	6,550			69,600	10,212	32,781	2.60
1966	131.2	0.98	132,000	0.12	16,960	46,900	6,100			85,100		33,866	2.25
1967	129.3	9.92	122,800	0.16	20,440	46,700	6,600			76,100	12,176	34,993	3.06
1964	187.5	0,92	184,000	0.14	26,490	76,800	10,750			107,200	15,008	36,161	1.73
1969	187.5	0.74	152,400	0.17	13,740	89,800	12,750			62,600	10,642	37,368	1.68
1970	224.2	0.62	148,500	0.12	19,019	85,600	12,750			62,900	7,548		0.97
1971	126.4	U.97	125.600	0.11	14,440	88,300	13,850			37,300	4,103	38,612	2.39
1972	205.4	6.92	190,500	0.17	33,810	95,200	18,700			95,300	16,201	39,891	2.47
1973	2)).1	0.02	191,700	0.20	39,490	90,000	21, <del>6</del> 00			101,700	20,340	41,204	2.4/
milippin	<b>51</b>	ъ.	3.			207	25	207	30	15,990	3,358	38,114	0.42
1970	34,13	0.42	15,990	9,21	3,490		44	1,419	237	17,487	4,022	39,422	0.44
1971	36.90	0.44	16,253	0.23	3,738	105	3	3,290	681	22.724	5,227	40,797	0.56
1972	37,45	0,44	19,440	0.23	4,690	6		410.10		19,112	5,160	42,243	0.45
1973	33.91	0,45	19,120	0.27	5,290	8	41	231	68	16,201	6,480	43,760	0.37
1974	37,48	0,42	16,060	0.40	6,480	90	41	231					
tainer.							20	15,212	2,283	16,490	6,761	15,289	1.08
1972	3.13	0.42	1,320	0.41	540	42	20 \$?	19,324	3.067	21,635	7,572	15,565	1.39
1973	4,33	0.65	2,810	0.35	¥50	199	92. 44	22,126	4,682	75,201	9,576	15,852	1.59
1974	4,70	0.67	3,160	0.38	1,229	65		20,738	5,065	23,575	8,487	16,150	1.46
1975	4, 30	D.66	2,610	0.36	1,030	3	2	CV,/10	3,493				

"[].9,10], and Montmly Bolletin, Bank of Thailand; MAC, Esport Potentials for Hungbeans.

- 1) a fairly constant planted area, yield, and quantity produced;
- an increasing price trend, which however is not closely related either to the export-import situation or to the level of domestic per capita consumption; and,
- 3) no clear-cut trends in trade and consumption. Thus, there is tremendous potential in the Philippines if technology and germplasm can be introduced to elevate yields on a planted area now almost equal to that of Thailand in 1962.

The statistics from Taiwan reveal:

- an increase in area planted, yield, quantity produced, domestic consumption, value of production, and quantity of imports from 1972-1974, followed by a decline in all of these in 1975;
- 2) price instability, posing risk to the farmer; and,
- a general pattern of declining exports which in any case are insignificant compared with the volume of imports.

Mungbean production in Taiwan has great potential if varieties which mature in less than 70 days can be developed for harvest before the summer rice crop. If not, a significant short-fall in production can occur in years with early monsoons.

#### THE PRODUCTION ENVIRONMENT AT THE LOCAL LEVEL

The production and trade statistics of an individual country leave important questions unanswered. Economic surveys of mungbean producers (1,6,7) permit a detailed analysis at close range. Production conditions from these surveys follow.

#### **Thailand**

The major mungbean production areas in Thailand is the Central Region (11). In this zone, the rainy season lasts from April to October, with rainfall of about 1370 mm and average temperatures ranging between 28-33°C. There are many types of soil, and drainage is of varying quality. The major crops are corn, rice, mungbean, and cotton, in that order. The area is ideally suited for production of mungbean, a chief cash crop. There are 2 major production seasons for mungbean, one beginning in April with the first early rains, and the other beginning in August and ending in January. months.

By far the major use for mungbean is cash sales. Among the main reasons for growing mungbean, price is by far the major consideration, with less labor and lower capital intensity as secondary reasons. Only 1% of the Thai farmers mentioned higher yields as a reason for growing mungbean, suggesting that much work can be done on yield improvement.

In comparison with other crops, mungbean uses more labor than sorghum and black gram but less than cotton and soybean, and so, for Thai upland crops, may be considered of medium labor intensity.

#### Philippines

The Ilocos region of the Philippines (northwestern coastal Luzon) has 3 seasons: hot-dry (Mar-May), with average temperatures between 23-350C; hot-humid (Jun-Oct), with a temperature range of 210-28°C; and cool-dry (Ngv-Feb), with temperatures ranging between 18-30°C. Almost all rainfail occurs during the hot, humid season, when over 50 mm may fall each day (2).

In this region, mungbean is usually planted after harvesting the monsoon rice during the last half of Decmeber (7). Harvests are most frequent in the first half of March. Farmers (65%) grow the crop on irrigated lowland, and it is sometimes followed by corn or early rice.

The average total production in 1976 for the region was 341 kg/farm, or 355 kg/ha. The dis-position of the crop was as follows: landlord 27%; harvest labor 18%; next-year's seed 12%; and, operator 43%. The rate of cash sales was 33%, with up to 37% sold on high-yield farms.

Between 1975 and 1976, similar samples of mungbean-producing farmers in the Ilocos Region registered an increase in mungbean planted area from 0.56 ha to 1.02 ha on a total average farm size of 1.58 (7). Thus, there seems to be great supply elasticity in the Ilocos region, especial-ly if the current low yields can be raised. Even the high yielding farms only average 537 kg/ha. Thus, improved breeding lines and cultural practices stand to make a large impact on Philippine production.

#### Taiwan

In Taiwan, over 96% (1975) of the total harvested mungbean area is concentrated in the southwestern counties of Tainan, Chiayi, and Yunlin. However, the mungbean crop occupies only 9% of all hectare-months cropped even on mungbean-producing farms (6). Ó -f

The annual precipitation in Tainan County,

Thus, mungbean production occurs for almost 9 which may be taken as representative of the region, is 1324 mm, with average temperatures between 220-310C. There are 3 production seasons: the hot-dry (Mar-May), with temperatures ranging between  $20-30^{\circ}$ C; the hot-humid (Jun-Sept), with a temperature range between  $25^{\circ}-33^{\circ}$ C; and the cool-dry (Oct-Feb), with temperatures between 160-26°C (8). a a M

> Farmers in Taiwan plant 80% of the mungbean area during the hot-dry season, before the monsoon rice crop. Although mungbean can be cultivated in every season, it cannot yet assure a high or sufficiently stable level of return to be competitive. Farmers choose to grow mungbean for its short growth period and the chance of better income with relatively low labor costs. It is often preferred to sesbania, sorghum, and seed melon. However, the very shortness in its production period, which is its greatest asset, also throws it into the greatest danger of not being harvested. If rains come early in a given year, the crop must be abandoned to ready the field for rice. 11 1885 F

As for the disposition of the crop in Taiwan, about one-seventh of the farmers did not out a sell their crop, consuming about 61% and giving away 39% as gifts. The farmers who sold mungbean, on the other hand, consumed only 49% of the mungbean they did not sell, giving away much of 6 the remainder.

### PRODUCTION TECHNOLOGY AT THE LOCAL LEVEL

The climatic factors in the 3 areas, especially northern Luzon and southern Taiwan, are quite similar. Therefore, we may hypothesize that major differences in production technology are due to economic, rather than agronomic factors. The data given in Table 2 compare the information" from 4 separate farm-level surveys of mungbean production.

The area planted to mungbean on each farm is much smaller in Taiwan than in the Philippines, which in turn is smaller than in Thailand. Yield, however, follows the opposite trend. A possible explanation for this phenomenon is that, as field size increases, the ability to supply necessary production inputs/unit area decreases. Indeed, this is the case, as shown by the labor hours and material and, labor costs/ha in Table 2. It is evident that the whole level of production technology used in Taiwan is higher than that in either the Philippines or Thailand. Because of this higher level of technology, farm income (defined as value of the crop minus cash costs), is also the greatest in Taiwan. Net return, which further subtracts an imputed value for owned assets, tends to follow this pattern as well, except for the case of the Philippines where major non-cash expenditures result in a negative net return.

are i produččion seasonsti viča redicerstuces danging v dana čen savet danging	Phra Buddhabata	Philippines Ilocos <sup>b</sup>	ABOUTAINAN ABOUTAINAN	Taiwan Yunlin, Tainan, Chiayi
2946	1974 (n=108)	1975-76 (n=161)	1975-76 (n=10	) 1974 (n=73)
Field size (ha)	2.14	0.79	0.20	n de la servicie de la destrucción de la destru
Yield (kg/ha) that the second	268 - 268 - 268 - 268 - 268 - 268 - 268 - 268 - 268 - 268 - 268 - 268 - 268 - 268 - 268 - 268 - 268 - 268 - 268	334	672	100 - 100 (No. 2006) 100 - 100 (No. 2006) 100 - 100 (No. 2006)
REVENUE (SUS)	しむすい しょりゅう とかれた たちし	154.0 set	464.1	453.7
TOTAL EXPENSES (\$US)	2 a general de la service de la composition de	191.6	470.3	435.5
tatist to earlies and the second seco	erroge data an internet	55.9 (29)	273.3 (58)	285.7 (66)
Bara bas Budgaus	승규는 가 가장 가슴을 가슴을 했다.	45.1 (24)	109.9 (23)	56.7 (13)
Other capital (%)	7.4 (20)	90.6 (47)	87.1 (19)	93.1 (21)
NET RETURN (US\$)	2	-37.6	62.0	18.2
FARM INCOME (US\$)	· · · · · · · · · · · · · · · · · · ·	43 <b>Ω</b>	301.0	109.1
Labon (hrs/ha) which and he	r (* 14. <b>200.1</b> - State Jack (* 14.	318.3	679.3	651.0
Wagen (US\$/hr) apprendict and	0 <b>,11</b> ,	0.18	<b>0.41</b>	0.41
Capital, (US\$/ha)	PART LEMANT ADVISED AND	135.7	197.0	149.8
Interest (%/yr)	15 ·	15	13	13

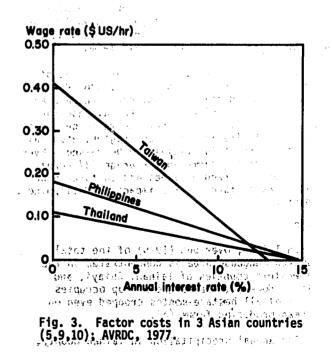
Table 2., Comparative mungbean production cost structure/hagingseveral Asian agroclimates; AVRDC, 1976.

In addition to the *Level* of technology, it is also important to consider the *balance* among material, labor, and other costs (i.e. irrigation fees, and land taxes). Notably, material costs occupy about the same percentage of total costs in all agroclimates under consideration. However, labor costs are the greatest cost component in Taiwan, while other costs are the greatest in the Philippines and Thailand. This suggests that although mungbean is considered a non-labor intonsive crop, it still requires some 600 hr/ha in order to become truly profitable.

#### APPROPRIATE FACTOR RATIOS

64 A

Appropriate technology best reflects the relative costs of inputs in deciding their relative magnitudes in the production mix. Figures 3 and 4 demonstrate the results of such analysis for mungbean production in three Asian countries. The ordinate in Figure 3 shows the wage rate for each country, while the abscissa shows the interest rate. In Figure 4, the ordinate represents capital inputs which are defined as material



a(1), b(7), aAVRDC Farming Practices and Cooperative farmer projects. a(6).

and other nonlabor costs; while the abscissa represents labor costs. By connecting the levels on both axes for a given country, a line is determined with a definite slope. The theory of economic efficiency - or, in other words, appropriateness - suggests that the slopes of the capital/ labor price lines; (i.e. the wage rate to the interest rate), will follow the same sequence as that of the lines connecting the levels of capital and labor used.

Figure 3 shows that:

- the level of wage rates declines as one goes from Taiwan to the Philippines to Thailand;
- 2) interest rates, however, are lower in Taiwan than in either of the other countries; and,
- thus, the factor cost slope is greatest in Taiwan, intermediate in the Philippines, and gentlest in Thailand.

Figure 4 shows that:

- the level of overall production technology declines as one moves from Taiwan to the Philippines to Thailand; and,
- the factor proportion slope is greatest in the Philippines, intermediate in Taiwan, and gradual in Thailand.

Because the order of slopes is not the same in both figures, we cannot accept the hypothesis that technology is appropriate in all countries involved. The Philippines, in which capital is as expensive as in Thailand, uses over 7 times as much of this input. In the Philippines, less capital and at least as much labor could be involved to produce a more appropriate technology for the country. If such a technology were used, then the order of factor proportion slopes in Figure 4 would follow that of the input costs in Figure 3.

The interest rate in Thailand is higher than in Taiwan. Logically, capital expenditures are very low. However, the low wage rate in Thailand would lead one to expect very labor intensive production of mungbeans, especially since, as we have seen, a minimum of 600 hr/ha seems to be essential for good profitability. Yet, land is more abundant in Thailand, so that labor must be distributed over a much larger area. A much lower level of farm income/ha is also acceptable. The statistics in Table 2 reveal that farm income/hr of labor worked is higher in Thailand than in Taiwan. Therefore, technology in Thailand, though apparently underdeveloped, may be the most suitable for the resource base. It is not surprising that Thailand is Asia's major exporter of mungbean.

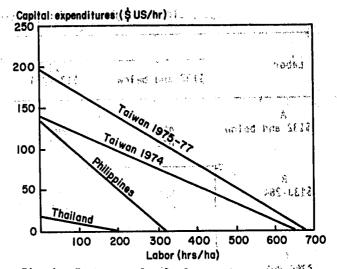


Fig. 4. Factor use levels for mungbean production in 3 Asian countries (refer to Table 2 for sources); AVRDC, 1977.

The interest rate in Taiwan is lower than in the other 2 countries and that, as a result, substantially higher capital expenditures are made per hectare. Also the wage rate is over twice that in either of the other countries. would seem that Taiwan mungbean production would use much less labor/ha. Figure 4 shows that this is not the case. However, as with Thailand, the answer may be found in the man-land ratio. The average size farm in Taiwan is smaller than either the Philippines or Thailand, and the average field size for mungbean is a quarter that in the Philippines and a tenth that in Thailand. Thus it is more important to achieve high return per unit of land than high return per unit of labor. As shown by both net return and farm income/ha in Table 2, income is far greater in Taiwan than in the other 2 countries. Therefore, mungbean production technology in Taiwan may also be appropriate. 1. . . . t i is

APPROPRIATE MUNGBEAN PRODUCTION TECHNOLOGY, IN TAIWAN

So far we have considered only production indices which are *average* for each of the 3 farm samples. One sample from Taiwan will now be examined to test the profitability and efficiency of mungbean production on individual farms. Table 3 shows the distribution of a sample of 73 farmers by level of technological input(6). On the left side of the table, labor is divided into 5 increasing levels of investment value. The same is done for capital along the top. In each capital/ labor technology level cell, so defined, the yield in kg/ha and the number of farms using this level are specified. The following observations may be made:

59)

Marine and a second of

na stragesters

	<u></u>	1	Capital 10 miles	t aff the end	Constant and the second s
Labor	I \$132 and below	11 \$133-264	111 \$265-395	1V \$396-527	over, \$527
A \$132 and below	488 n=2	286 n=2			. <u>.</u>
\$133-264	826 n=7	909 n <b>≑</b> 16	817 n=10	672 n=3	1694 n=1
C \$265-395	1080. so	1252 n=3	882 n=15	1454 n=2	640 n=2
50 € 10 1350 \$396⊒527		1765 n=2	1280 n=1	1225 n=2	1145 n=1
0ver <sup>-</sup> \$527,		,		600 n=1	1020 n=2

Table 3. Average yield to mungbean production (kg/ha) on 73 farms in Taiwan, 1974.

### a(6).

SVG Braja (M. 19

60

- 1) If more than \$264 of capital is employed, then at least \$133 worth of labor expenditure is also made. Similarly, if more than \$395 worth of labor is employed, then no less than \$133 worth of capital will be employed. Thus it is clear that extreme imbalances in the ratio between capital and labor are not found in existing production technologies.
- 2) For every level of capital expenditure up to \$395, added increments of labor result in higher yields. Above \$395 worth of capital, however, the picture is very stratic. Hence, other things being equal, farmers should not invest more than \$395.
- 3) Highest agronomic yield occurs in the technology cell II D. However, sample size for this cell is only 2 farmers and an inspection of individual farm yields in all cells shows considerable variability. For example, the average yield in cell II
  B is 909 kg; however, individual yields range from 336.5 to 1566 kg/ha. These

findings demonstrate once again how variable the yield of mungbean can be.

4) The area in the table outlined in dark black, which encompasses 5 cells, does show consistent patterns or increasing yield with increasing input. This lerds support to the assumption that technology level II D results in the highest yield

under Taiwan conditions.

Yield, in and of itself, is not meaningful to the farmer unless it is accompanied by high economic return. Table 4 uses the same distribution of farmers to assess the profitability of increasing investments in capital and labor. The following points can be made:

- 1) Extremely low and extremely high levels of investment in capital and labor re-
- sult in negative and/or erratic net return. Such technologies should not be
- adopted by most farmers.
- 2) The same block of 5 cells, outlined in

· · · · ·				
\$132 and below	\$133-264	\$265-395	\$396-527	Over \$527
-27	-107			
99	144	24	-15	426
149	190	5	162	-215
L				
	406	50	80	-68
			-621	-664
	-27 99	-27 -107 99 144 149 190	-27 -107 99 144 24 149 190 5	$ \begin{array}{cccccccccccccccccccccccccccccccccccc$

Table 4.	Average net	return to	mungbean	production	(\$US) o	n 73	B farms in Taiwan, 1974."	
		4.54		· · · · · · · · · · · · · · · · · · ·				

black , shows consistent increases in net return and agronomic yield. Within this block, cell II D once again is the most favorable. Cell I B, with slightly higher return, lies in the erratic zone.

We may conclude that investments of \$133-\$264 in capital accompanied by investments of \$395-\$527 in labor yield not only the highest output of mungbean per unit area but also the best profit.

Now that we have determined the most appropriate level of production among the 73 farmers as a whole, it will be of interest to divide them into 3 production areas - Yunlin, Tainan, and Chiayi. Farmers in Yunlin did the best in producing mungbean, for they had the highest yield, revenue, net return, and farm income. How were they able to accomplish this? Table 5 shows that they invested less in capital and labor on both an absolute and percentage of total cost basis than the other two areas. However, such differences are not significant, and there is a striking similarity in total production costs across the 3 samples. The true differences in production technology can be found in the individual operations involved. Farmers in Yunlin used significantly more fertilizer than in the other areas and applied it all before planting. They also spent significantly less on pesticides, suggesting that they are often over-applied in Taiwan. Their harvesting techniques were also much more efficient, for they spent only US\$0.11/ kg versus \$0.13 and \$0.15 for Tainan and Chiayi, respectively. Thus, while it is important to determine the appropriate level of capital and labor inputs, it is just as important to apportion these costs to the most productive activities.

#### ASSESSING DEVELOPMENT PRIORITIES

The yield and market prospects for many vegetables can and should be developed. Two questions arise: "Which vegetable should be given development priority where government resources are limited?" and "Should production or marketing be emphasized?" Figure 5 shows a development priority grid which can be used as a tool to answer the above questions. Six vegetables are listed for Taiwan as examples. Other vegetables will be important in other countries. The ordinate shows adequacy of supply capability and the abscissa, the stength of current demand. Hence, a set of development priorities is determined for each quadrant. If more than one vegetable falls in a given quadrant their relative position on the grid determines which deserver more attention in marketing and/or yield stabilization. It is hoped that the participants in this conference will

61

· · · · · · ·

<sup>&</sup>lt;sup>a</sup>(6).

Item	Yun]in (N=11)	Areas Chiayi (N=7)	Tainan (N=55) 871	
/ield (kg)	1,024	929		
levenue (US\$) 530.4	458.5	436.2		
	(US\$) (%)	(US\$) (%)	(US\$) (%)	
Expense (per ha)				
Material	··· - ·		18.8 4	
Seed Basal fertilizer	24.5 6 24.4 6	25.7 6 3.3 1	18.8 4 19.0 4	
Top dressing fertilizer	0	1.9	0.8	
Pesticide	17.6 4 1.3	33.9 7 0	$   \begin{array}{ccc}     15.1 & 4 \\     2.1 & 1   \end{array} $	
Irrigation	67.8 16	64.8 14	55.8 13	
Subtotal	07.0 10	04.0 14	0010 10	
Labor		10 C 1	41 0 10	
Tillage , and Planting <sup>b</sup>	36.5 9 39.8 10	12.6 4 30.3 6	41.9 10 41.3 9	
Planting Top dressing fertilizer	0	1.3		
Weeding & intertillage	62.3 15	59.9 13	48.9 11 17.0 4	
Pesticide spraying	12.7 3 1.3	46.1 10 0	2.2	
Irrigation Hárvesting Thucsbing	110.4 26	139.2 30	117.3 27	
Threshing	13.7 3	7.4	11.7 3	
Transportation	2.1	0	0.	
Subtotal	278.8 66	296.8 64	280.4 65	
Others				
Water conservancy fee	0.7	0	0.4 23.3 6	
Land tax	17.0 4 3.7 1	25.5 6 4.2 1	6.1 1	
Interest on capital Interest on land	55.5, 13	71.6 15	63.6 15	
	76.9 18	and the second	93.4 22	
Subtotal and Exercise managed and Exercise		and the second second second		
Total Costs	423.5 100	462.9 100	429.6 100	
Farm Income	304.3	198.2	60.5	
Net Return	106:9 · · · · · · · · · · · · · · · · · · ·	-4.4	6.6	

Table 5. Mungbean production cost for Yunlin, Chiayi, and Tainan Areas; AVRDC, 1975.<sup>a</sup>

<sup>a</sup>(6) sample of farmurs whose rain damage loss was 30% or less. <sup>b</sup>Furrowing, applying, basal fertilizer, sowing, closing furrow.

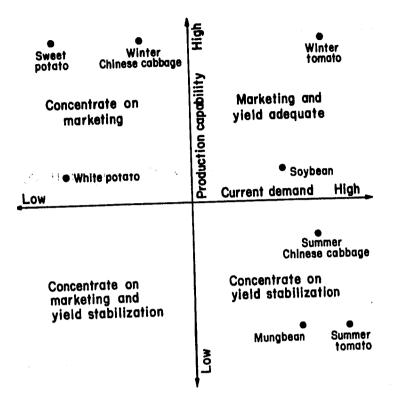


Fig. 5. Development priority grid for 6 vegetables in Taiwan; AVRDC, 1977.

construct such a grid for promotion of mungbean development in their countries. It is also imperative that more complete and more widespread surveys of the problems in current production technology at the farm level be conducted and compared.

#### **REFERENCES CITED**

- Boonma, C. et al. Surio-economic conditions and agricultural planning of Phra Buddhabat land settlement, Sara Buri, Bangkok, 1972.
- Caldwell, S. Proposal for the development of a vegetable production system for the rainy season in the Philippines. Unpublished, 1977.
- 3. FAO. Production Yearbook, 1962-1975. Rome, 1976.
- 4. FAO. Trade Yearbook, 1962-1975. Rome, 1976.
- 5. Herdt, R.W. Costs and returns for rice production in Luzon, Philippines. IRRI, Los Banos,

Laguna, Philippines, 1977.

- Menegay, M.R. and K. R. Huang. Mungbean and rice - a couple. Unpublished survey report of 143 mungbean farmers. AVRDC, Shanhua, Taiwan, ROC, 1975.
- Sayaboc, L.S. et al. Comparative input, output, and financial data for palay, corn, mungo, Virgina tobacco, and cotton, Ilocos Region, 1975-1976. Special Studies Division, Philippine Dept. of Agr., Quezon City, 1976.
- 8. Summary report of Meteorological Data, Taiwan, vol. III, 1961-1970. Central Weather Bureau, Taipei, 1974.
- 9. Taiwan Agricultural Yearbook, 1976. Dept. of Agr. and Forestry, Taipei, 1976.
- 10. Thailand Agricultural Statistical Data Book. Bangkok, 1975.
- 11. Thailand Agro-economic Zones for Agricultural Extension and Development. Bangkok, 1972.

**63**<sub>a</sub>

DORIS C.N. CHANG is an Associate Professor in the Department of Horticulture, National Taiwan University, Taipei, Taiwan, R.O.C.

### A Study of Mungbean Sprout Production

Doris C.N.Chang

#### INTRODUCTION

Mungbean sprouts are a very popular and common vegetable in China as well as in many other oriental countries. They can be produced all year round, require neither soil nor insecticide, and production takes only a few days. Therefore, when compared with other vegetables to which insecticides are widely applied, mungbean sprouts are considered one of the cleanest and most dependable of year-round vegetables. The nutrition value is high enough to compare with asparagus and mushroom (10). In addition to being used as fresh vegetables, they can be frozen or canned.

Many people think that mungbean sprout production is a simple germination process. But actually a commercial grower will always face at least 3 problems: (1) long roots and slender hypocotyl; (2) spoiling; and (3) anthocyanin formation in the cotyledons and hook region. Among these three, the most difficult is how to produce short-rooted and larger diameter sprouts.

Traditional production techniques among Chinese sprout growers and recent research (2,3) suggest that, if etiolated mungbean seedlings are grown under stress, ethylene is produced and acts to regulate the growth of the seedlings, producing short-rooted and larger-diameter hypocotyl sprouts. This information encouraged me to hypothesize that ethylene might be the most important factor involved in producing the short rooted, larger diameter sprouts; and the main purpose of this research is to test that hypothesis.

MATERIALS AND METHODS

Six grams of Thai green, medium-sized mungbean seeds were soaked in cold tap water for 14 hrs, and then transferred to 4" clay pots for germination. The pots were covered with a heavy hamper cloth to maintain darkness and high humidity. All the pots were put on trays. Tap water was added to the trays every 5 hrs during the day, and, at night, the water was decanted and the trays were kept dry. The next day the process was repeated. During the germination process, the following treatments were applied:

1. Temperature effect: both 20<sup>0</sup> and 25<sup>0</sup>C constant temperatures were compared.

2. Ethylene effect:

a. 2,4-D, which is able to induce ethylene production from the plants (4), was applied in concentrations of 100, 150, and 200 µM.

4325 A

b. Ethephon=Ethrel=2-chloroethyl phosphonic acid, which will also release ethylene from the sprouts (8) was applied in concentrations of 2.5, 5, 10, and 20 ppm.

The chemicals were applied to the sprouts after they soaked in water for 36 hrs, or when they were 1.5 cm in length – about the beginning of the most rapid growth (6).

- c. 100, 200, 300, and 400 g of pressure was applied to each pot immediately after soaking the seeds. The amount of ethylene evolution in each treatment was measured by gas chromatography. We also recorded the effect of each treatment on the growth of sprouts.
- Shear press value was measured by a Shear press TP-2 for the texture of hypocotyls (12).
- 4. Anatomical observation:
  - a. Hypocotyl tissues were fixed in TBA series, embedded in paraffin wax, and cut into 10  $\mu$  sections by a rotary microtome. Some sections were double stained with safranin and fast green for light microscopy, and the others were stained with cotton blue for fluorescence microscopy (7).
  - b. Hypocotyl tissues were double fixed in Karnovsky's fixative (5) and osmium tetraoxide solution (11), dehydrated in ethyl alchol series, critical point dried, and coated with gold and carbon (1). Samples were examined by a JSM-35 scanning electron microscope.

RESULTS AND DISCUSSION

#### 1. Temperature effect

Table 1 indicates that at 25°C, 5-day-old sprouts were ready to be harvested with much longer hypocotyl and roots than those at 20°C. However, 20°C had a significant effect on increasing the diameter of the sprouts. Both 5day-old (25°C) and 8-day-old sprouts (20°C) had commercial value, but long roots among the latter remain a problem.

Morphological observation showed that anthocyanin formation was stimulated by higher temperature ( $25^{\circ}$ C), and was closely related to varieties. Usually the anthocyanin was formed in the hook region and cotyledons.

#### 2. Ethylene effect

Lin (6) pointed out that the growth curve of mungbean sprouts is a typical sigmoid curve and, therefore, the timing of chemical application is very important. We found that, at 25°C, the right time for both Ethephon and 2,4-D treatments was after soaking the seeds for 36-48 hrs. That was the onset of straight growth. When the chemical was applied too early the sprouts became distorted and little cell elongation occured. If the chemical was applied too late (about the end of straight growth), then there was no effect. Only when the chemicals were applied at the right stage would they produce the desirable sprouts.

The results in Table 2 suggest that Ethephon 10 ppm; 2,4-D 15  $\mu$ M; and pressure at 300 g/50 cm<sup>2</sup> can produce sprouts with commercially closer desirable characteristics. The results also show that all treatments will result in shorter root and hypocotyl, and will increase the diameter of the hypocotyl. However, the dry and fresh weight of all chemical and pressure treated samples decreased to some extent.

Both Figure 1 and Table 2 show that treatments either release ethylene to the sprouts, (Ethephon), or induce the production of more endogenous ethlene (2,4-D, and physical pressure), and, thus, produce short-rooted and larger-diameter sprouts.

Township		Measurements hypecotyl diameter root length fresh wt.				
Temperature	hypocotyl length	nypocoty i diameter	Toot rengen			
°C		Cm		g/150 pots		
20	2.45	0.29	3.91	41.58		
$\frac{1}{2} = 1 + \frac{1}{2} + $	8.66	0.25	5.42	61.89		
44	7.54	0.31	8.99 ar	75.90		
- 25	16.78	0.22	5,98	79.65		
	20 25 20 25	<sup>o</sup> C 20 2.45 25 8.66 20 7.54 25 16.78	Temperature         hypocotyl length         hypocotyl diameter           °C         cm            20         2.45         0.29           25         8.66         0.25           20         7.54         0.31           25         16.78         0.22	Temperature         hypocotyl length         hypocotyl diameter         root length           °C         °C         °C         °C           20         2.45         0.29         3.91           25         8.66         0.25         5.42           20         7.54         0.31         8.99           20         7.54         0.22         5.98		

Table 1. Effect of temperature on the growth of mungbean spouts at different ages; Taiwan, 1977.

65

1996 45 W RESSERVED TO A CONTRACTOR		n en	Measurements root length dry weight		fresh weight	
Treatment	hypocotyl length	hypocotyl diameter	root length	- diy weight	g/150 pots	
(1997) (1997). 29일(전) (1997) -		CM	<b> </b>		g/150 pors	
Ethephon (p	opm)				. <u>y</u> .	
2.5	4.30	0.25	3.70	6.70	60.50	
5	4.05	0.27	3.51	6.41	58.62	
10	3.53	0.28	<b>3.15</b>	6.12	54.23	
20	2.84	0.30	2.50	5.72	50.21	
2,4-D (11M	kan sa kanalan sa					
₩100	3.88	0.29	1.79	5.85	59.85	
150	3.85	0.28	1.68	6.28	58.14	
200	3.30	0.30	1.43	6.58	55.95	
. • . •	.00 g/50 cm²					
200	4.01	0.26	3.27	6.41	62.41	
	3.48	0.30	3.01	6.23	59.82	
300 400	2.95	0.33	2.74	5.72	51.63	
Check	4.55	0.23	3.78	6.92	63.03	

# Table 2. Effect of chemical and physical pressure treatments on the growth of 5-day-old mungbean sprouts at 25°C; Taiwan, 1977.

#### 3. Measurement of shear press value

Table 3 indicates that both chemical and pressure treatments resulted in the increase of toughness of hypocotyls. Since mungbean sprouts are normally very soft in texture, the increase of toughness is favorable.

Table 3. Shear press values of mungbean sprouts treated with Ethiphon; 2,4-D; and physical pressure; Taiwan, 1977.

	1.1	Treat	nent	·
	check	ethiphon	2,4-D	pressure
	<u> </u>	10 ppm	150 µm	330 g/50 cm <sup>2</sup>
Shear press	0.91	1.85	2.59	2.57
value	65.6r	ž€j, θ		51. 12 

#### 4. Anatomical observation

Light microscopy showed that chemical and pressure treatments all induced an enlargement without any change in the number of hypocotyl cells (Fig. 2a-d); and, more protein-like substances in the vascular bundles (Fig. 2d, arrow). Therefore, the quality of sprouts was better than the control.

Fluorescence microscopy showed that the cell wall of the tracheary element became thicker and more lignified than the control (Fig. 3a and b). This result correlated well with the increase of shear press values, and shows why the sprouts became crispier. Sargeant et al (9) found that the orientation of microfibril of ethylene treated etiolated pea cell walls changed, and the thickness of the cell wall increased.

Scanning electron microscopy showed that chemical and pressure treatments induced the bulge formation of the hypocotyl, and increased the number of root hairs (Fig. 4a-b, 5a-b). Later - the bulges formed lateral roots.

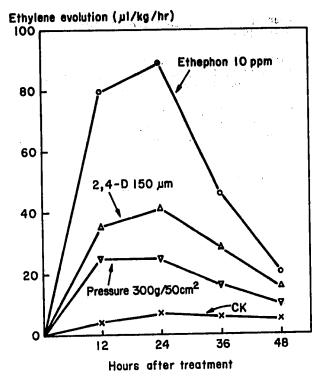


Fig. 1. Ethylene evolution from mungbean sprouts.

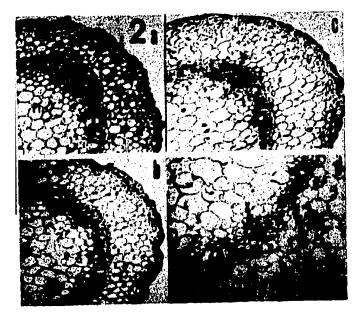


Fig. 2a-d. Cross sections of hypocotyl region of 5-day old mungbean sprouts. Note the enlargement of cortex cells with the increase of chemical concentration or pressure, and the presence of protein-like substances (arrow, Fig. 2d). a: CK; b-d: low to high chemical concentration or pressure treatments. (70 X). C: cortex; E: epidermis; P: phloem; Pi: pith; V: vascular bundle; X: xylem.




Fig. 3a,b. Florescence micrograph of vascular bundle of 5-day old mungbean sprout. Note the thicker and more lignified cell wall in the treated sample. a: CK; b: chemical and pressure treated (170 X).



Fig. 4a,b. Scanning electron micrograph of hypocotyl of 5-day old control (a) and treated (b) mungbean sprouts. Note the bulge formation in the treated sample. (a: 200 X; b: 600 X).




Fig. 5a,b. Scanning electron micrograph of the roothair of 5-day old control (a) and treated (b) mungbean sprouts. Note the increase in number of treated root hairs. (240 X).

In conclusion, the results indicate that ethylene is one of the most important factors in the production of better quality sprouts. We suggest that commercial bean sprout growers pay more attention to the use or inducement of ethylene in their production process. However, if a chemical treatment is used the residu effect should be carefully considered. REFERENCES CITED

- 1. Application Department Electron Optic Division, JEOL Ltd. Preparation of biological specimens for scanning electron microscope. JEOL News 10(1972)2:42-52.
- Goeschl, J.D., et al. Ethylene as a factor regulating the growth of pea epicotyls subjected to physical stress. Plant Physiol. 41(1966):877-884.
- Helms, K., and L.F. Myers. Ethylene in relation to growth of bean sprouts (*Phaseolus* aureus L.) Thai. J. Agr. Sci. 6(1973):293-30L.
- Holm, R.E., and F.B. Abeles. 2, 4-dichlorophenoxyacetic acid-induced ethylene evolution: Its role in soybean hypocotyl swelling. Plant Physiol. 42(1967):530-531.
- 5. Karnovsky, M.J. A formaldehyde-glutaraldehyde fixation of higher osmolarity for use in electron microscopy. J. Cell Biol. 27(1965): 137A-138A.
- 6. Lin, R.S. Effects of physical pressure and Ethrel on the growth and development of mung-

bean sprouts. Masters thesis, Nat'l. Taiwan Univ. 1976.

- Martin, F.W. Staining and observing pollen tubes in style by means of fluorescence. Stain Tech. 34(1959):125-128.
- Maynard, J.A. and J.M. Swan. Organo-phosphorus compounds I. 2-chloroalkylphosphonic acid as phosphorylating agents. Australian J. Chem. 16(1963):596-608.
- 9. Sargent, J.A., et al. Orientation of cell growth in etiolated pea stem. Planta 109 (1973):185-192.
- 10. Tan, S.Y. Growth and canning of bean sprouts. Food Industry 5(1973)3:20-26.
- 11. Trump, B.F., and R.E. Bulger. New ultrastructural characteristics of cells fixed in a glutaraldehyde-osmium tetraoxide mixture. Lab. Invest. 15(1966):368.
- 12. Wiley, R.C., et al. The shear press: an instrument for measuring the quality of food. IV. Application to asparagus. Food Tech. 10(1956):439-443.



CHARLOTTE W. COFFMAN and V.V. GARCIA are from the Department of Food Science and Technology, UPLB, Laguna, Philippines

# Isolation and Functional Characterization of a Protein Isolate from Mungbean Flour

Charlotte W. Coffman and V. V. Garcia

#### INTRODUCTION

The nutritional and functional properties of many plant proteins are being investigated. Of available protein products, protein isolates offer the highest protein content (90% by dry wt), greatest solubility, and fewest extraneous materials. They are also the most expensive. Protein isolates have been prepared from soybean, northern bean, cottonseed, coconut, rapeseed, peanut, and sunflower. The purpose of this study is to extract a protein isolate from mungbean flour and to evaluate its nitrogen solubility, amino acid content, and the functional properties of buffer capacity, foamability, and gelation.

#### MATERIALS AND METHODS

#### Analytical Methods

Mungbean flour was analyzed for moisture, ash, crude fiber, and fat content by standard methods given in the Official Methods of Analyses of AOAC, 10th edition (1965). Non-protein nitrogen (NPN) was determined by tricholoracetic acid precipitation. The micro-Kjeldahl method was used for nitrogen determinations (Protein = % N x 6.25). Fat-free, acid-hydrolyzed samples of flour and isolate were analyzed on a Beckman Model 120C amino acid analyzer. Results were expressed as grams amino acid/16 g nitrogen. No analysis for tryptophan was done.

#### **Isolate Production**

Dried seeds of mungbean, variety MG50-10A, were supplied by the International Rice Research Institute, Philippines. A commercial flour mill used a laboratory Buhler mill to grind the seeds and separate the flour. The flour was used as the starting material because it contains the majority of the protein, is relatively soluble, requires little equipment, and produces few by-products.

Initial investigations compared aqueous, alkaline, and salt extraction methods. Dilute NaOH at pH 10.5 extracted the greatest amount of protein and was used for isolate production (3). Mungbean flour was mixed with dilute NaOH at pH 10.5 at a ratio of 20:1 (water:flour, v:w) and allowed to set for 1 hr with moderate mixing at 15 min intervals. Insoluble compounds were removed by centrifuging at 2,000 rpm for 30 min. To the supernatant liquid 0.5 N HCI was added to effect precipitation. Precipitation was considered complete when the solution reached pH 4.4-4.5. The precipitated protein was separated by centrifuging at 2,000 rpm for 30 min and washed 3 times with an acid solution of pH 4.5. The pH of the recovered protein isolate was adjusted to pH 6.8-7.0 with 0.5 N NaOH and the isolate was freeze-dried. Physical properties of the isolate were: beige color, granular texture, and mild "beany" odor and taste. The protein content was 92.8% (dry wt).

#### Nitrogen Solubility

Nitrogen solubility was determined using Mattil's method (7). Two grams of isolate were dispersed in distilled water of the appropriate pH. Dispersions were stirred continuously with a magnetic stirrer for 30 min and pH was maintained using 0.5 N NaOH or 0.5 N HCI. The final volume of 40 ml gave a solvent:isolate ratio of 20:1 (v:w). The supernatent extract was centrifuged at 3,000 rpm for 30 min, filtered through Whatman No. 1 filter paper and analyzed for total nitrogen by the micro-Kjeldahl method. Results were expressed as percent soluble protein.

#### **Buffer Capacity**

The protein isolate was dispersed in 100 mL distilled water to form a 0.5% protein concentration (w:v). The initial pH was determined and the dispersions titrated to pH 3.0 with 0.1 N HCI or to pH 10.0 with 0.1 N NaOH. The buffer capacity (BC) was calculated for each 0.5 pH change by the equation (9):

$$BC = \frac{meg titrant}{wt of protein (g) \times \Delta pH}$$

#### 744mability

Sufficient isolate w25 added to distilled water to give 8.0% protein (x:v), Solutions were adjusted to pH 7.0 and mixed gently. A 10-speed General Electric M69 electric household Gixer was used for 5 and 10 min of vigorous whipping. Egg white served as the control.

Volumes were recorded before and after whipping and the percent volume increase calculated (6):

% vol increase =

# vol after whipping - vol before whipping x 100 vol before whipping

Keights were taken before and after whipping and the specific volume calculated (1):

Foam samples were inverted and allowed to drip through a wire screen into weighed beakers (1.8). The weight of liquid released from the foam after 20, 30, 60, and 120 min was determined and calculated as percent drip.

#### Gelation

Sufficient isolate was dispersed in distilled water to make 100 mL of total volume and protein concentrations of 2-12, and 14% (4). The pH was adjusted to 7.0 with 0.5 N NaOH. Mixtures were placed in a blender at high speed for 2 min followed by centrifugation for 15 min at 3,000 rpm. Ten mL aliquots were distributed into test tubes and evaluated for gel formation by the Least Concentration Endpoint (2). Samples were heated in an  $80^{\circ}$ C water bath for 10 min and cooled in an ice bath at  $0^{\circ}$ C. The lowest protein concentration that formed a stable gel (remained in an inverted test tube) was considered the gelation endpoint.

#### **RESULTS AND DISCUSSION**

#### Proximate Analyses

The proximate analyses for mungbean flour were: ash 3.3%, crude fiber 1.2%, crude fat 0.8%, protein 28.0%, and carbohydrates (calculated by difference) 66.7%. The flour contained 9.9% NPN.

#### Amino Acids

The amino acid composition of mungbean protein isolate was similar to that of the flour (Table 1). Methionine and cystine were the limiting amino acids in both samples. Most amino acids were present in greater amounts in the isolate but these variations were small and the general amino acid pattern remained unchanged. Flour contained only 0.37 g cystine/16 g nitrogen. Isolate cystine was not recovered in sufficient quantity for measurement. Circle and Johnson (4) attributed the destruction of sulfur-containing amino acids to partial protein hydrolysis by alkali. Wolf (12) reported decreased amounts of essential amino acids in soybean isolate were due to fractionation of protein during isolate preparation.

#### Ritrogen Solubility

The percent soluble nitrogen in the mungbean protein isolate was determined at 7 pH values (Fig. 1). Greatest solubility occurred at pH values far removed from the isoelectric point. Tests ran at pH 2, 8, and 10 yielded the highest percent soluble protein with 84.1, 98.6, and 98.8% respectively. Lowest solubility was recorded at pH 4-5. This was expected as the isolate proteins were precipitated at their isoelectric point of pH 4.5.

Although the shape of the solubility curve proved consistent, a wide range of values was

Amino Acid	Mungbean flour		Mui	<u>Mungbean isolate</u>			
	. 1	2	mean	-1	2	mean	
Alanine	4.39	4.35	4.37	4.75	5.39	5.07	
Arginine	6.76	6.86	6.81	<b>6.9</b> 4	7.07	7.01	
Aspartic acid	11.80	11.90	11.85	10140	9.94	/10.17	
Cystine	0.32	0.41	0.37	-	-	-	
Glutamic acid	17.90	18.20	18.05	19.20	19.80	19.50	
Glycine	3.86	4.01	3.94	3.48	3.71	3.60	
Histidine	2.59	2:58	2.59	2.57	2.40	2.48	
Isoleucine	4.71	4.86	4.79	5.30	5.63	5.47	
Leucine	7.80	8.00	7.90	9.04	9.62	9.33	
Lysine	6.68	6.69	6.69	6.67	6.96	6.82	
Methionine	1.17	1.27	1.22	1.28	1.30	1.29	
Phenylalanine	5.39	5.60	5.50	6.60	6.97	6.79	
Proline	3:80	4:25	4.03	3,82	4:29	4.06	
Serine	4.32	5:40	4.85	2.83	2:11	2,47	
Threonine	2:62	3:ÖÌ	2.82	1.87	1.67	1.77	
Tyreonine	2.84	3.02	2.93	2.95	3.02	2.99	
Văline	5:87	6:03	5.95	6.48	6.96	6.72	
Amnon ta	3:98	3:41	3.70	3,86	4,31	4.09	
% Protein (% N x 6.25)	27:99	27:99	27.99	92.82	92.82	92.82	

Table 1. Amino acid composition of mungbean flour and its protein isolate (g/16 g N); Philippines

recorded for those isolates produced on different days. Variation in legume protein isolate solubility was noted earlier (10,11,13). The main explanation centered on the nature of the globulins, the major protein fraction. In soybeans a portion of the 7S and 11S globulins was shown to exist as aggregates. These aggregates appeared to grow with each step of isolate preparation and effected a corresponding decrease in protein solubility. The rate and extent of polymerization were highly variable.

#### **Buffer Capacity**

Aside from the high buffering capacity at the titration extremes of pH 3.0 and 10.0; the best buffering action was in the pH 5.5-5.7 range. The

lowest values for buffer capacity were recorded at pH 4.0 and 8.0 (Fig. 2). More (9) attributed buffering action to the ionization equilibria involving protein carboxyl groups (pKa 1.8-2.5), citrates (pKa 3.08, 4.74, and 5.40), and phosphates (pKa 2.12, 7.21, and 12.67), and reported increased BC with mineral content.

#### Foamability

The specific volume and percent volume increase were calculated as an indication of air uptake (Table 2). Whipping for 10 min gave higher specific volume and greater volume increases than whipping for 5 min. Specific volume increased from 8.5 mL/g at 5 min to 9.3 mL/g at 10 min. Volume increase of 650% at 5 min rose to 727% at

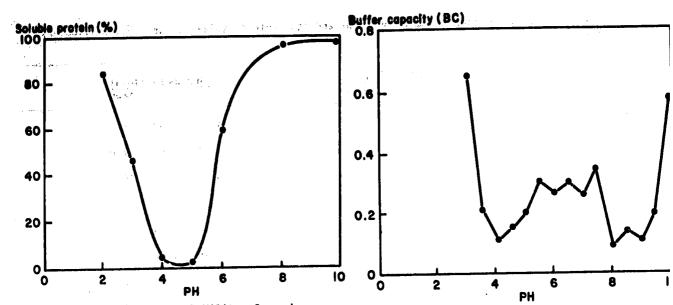


Fig. 1. Effect of pH on solubility of mungbean protein isolate; Philippines, 1977.

10 min. Percent drip was inversely related to foam\_stability (Table 2). Foam stability was not significantly affected by shipping times. Half of the foam remained after 30 min; one-fourth after 2 hrs, \_\_While mungbean protein isolate showed good foamability, it did not equal egg white. Egg white was more stable, more brittle, and a brighter white. Mungbean foam was light beige and creamy.

#### Gelation

Protein concentrations of 10,12, and 14% consistently gelled upon application of heat (Table 3). Gels of 10% were softer than gels of 12-14%. A coagulum was formed at 8-9% protein concentrations but it was not strong enough to prevent gel disruption upon inversion of the test tube.

Fig. 2. Buffer capacity of mungbean protein isolate; Philippines, 1977.

#### CONCLUSIONS

The same amino acid pattern was observed in both mungbean flour and its protein isolate. Cystine was destroyed during the isolation process, perhaps by alki-hydrolysis. This decreased the nutritional value but should not affect the functional value of the isolate. Nitrogen solubility at pH values less than 3 or more than 6 yielded 50% or more soluble protein. Low solubility of only 2-5% between pH 4-5 limits the isolate's usefulness in foods at these pH levels. Buffer capacity was not great and its influence when incorporated into other foods would be minimal. The isolate demonstrated good whippability although it did not equal whipped egg white. Gelation of mungbean protein isolate was found to depend on the protein concentration. Increased

Table 2.	Whipping of	mungbean	protein	isolate";	Philippines,	1977.
----------	-------------	----------	---------	-----------	--------------	-------

the first second s			DR	[ <b>P</b>	
Sample Whipping time Volume increase Spec		20 min	30 min	60 min	120 min
a analog a la la serie de la caracter de la serie d	میند کار برد بر برد از این از این وروال به این از این ا	radiona Zielen et al		4	
min % %	- mc/g				
Isolate 10 727	9.3	23.97	49.22	71.76	79.36
THE AND FOUND AND STORE THE SHARE AND	8 <b>.</b> 5	28.54	48.86	70.01	79.17
1907 446 2017 2017 2015 100 100 100 100 100 100 100 100 100	19.9 19.1 (19. (19. (19. (19. (19. (19. (19.	5.75	19.17	44.13	54.14

Conditions of whipping: Dispersion of 8% protein in distilled, water, at pH 7.0 at room temperature.

% protein	No. of samples	Gelation	Appearance 1. 3 3
2.0	2	-	Liquid
4.0	2	-	Liquid
5.0	3	. <b>-</b>	Liquid
<b>5.0</b> <b>6.0</b>	2	· •	Liquid
6.0 7.0	3	-	Liquid
8.0	9	-	Viscous
9.0	6	-	Very Viscous
10.0	6	Gelation	Gel (LCE) <sup>b</sup>
12.0	3	Gelation	Firm gel
14.0	3	Gelation	firm gel

Table 3. Effect of protein concentration of gelation of mungbean protein isolated; Philippines 19774

<sup>a</sup>Conditions of gelation: heating protein solution of pH 7.0 at  $80^{\circ}$ C for 10 minutes and cooling to 0°C. <sup>b</sup>LCE - Least Concentration Endpoint, lowest protein concentration at which the gel remained in the inverted test tube.

gel rigidity occurred with increased protein concentration.

We concluded that mungbean protein isolate performed well in simple systems under laboratory conditions. However, practical testing in complicated food systems must be done to firmly establish its role as a nutritional and functional food component.

REFERENCES CITED

- Baldwin, R.E. and Sirilak Sinthavalai. Fish protein concentrate foam. J. Food Sci. 39(1974):880-882.
- Briskey, E.J. Functional evaluation of protein in good systems. In A.E. Bender, R. Kihlbery, B. Lofqvist, and L. Munck. (eds.) Evaluation of Novel Protein Products. New York: Pergamon Press. International Symposium Series 14(1970): 303-312.
- 3. Castimpoolas, N. and E.W. Meyer. Gelation phenomena of soybean globulins. I. Protein-\* protein interactions. Cereal Chem. 47(1970)5: 559-570.
- 4. Circle, S.J. and D. W. Johnson. Edible isolated soybean protein. <u>In</u> A.M. Altschul, (ed.) Processed Plant Protein Foodstuffs. New York: Academic Press, 1958. p 399-418.

- 5. Circle, S.J., et al. Rheology of soy protein dispersions. Effect of heat and other factors on gelation. Cereal Chem. 41(1964):157-172.
- Lawhon, J.T., et al. A whippable extract from glandless cottonseed flour. J. Food Sci. 37 (1972):317-321.
- Mattil, K.F. The functional requirements of proteins for foods. J. Am. Oil Chem. Soc. 48(1971):477-480.
- Monaghan-Watts, B. Whipping ability of soybean proteins. Ind. Eng. Chem. 29(1937)9:1009-1011.
- 9. Morr, C.V., et al. Functional characteristics of whey protein concentrates. J. Food Sci. 38(1973):324-320.
- Nash, A.M. and W.J. Wolf. Solubility and ultracentrifugal studies on soybean globulins. Cereal Chem. 44(1967):183-192.
- 11. Rhee, K.C., et al. Effect of processing pH on the properties of peanut isolates and oil. Cereal Chem. 50(1973)4:395-404.
- 12. Wolf, W.J. Soybean proteins: their functional, chemical, and physical properties (rev.). J. Agr. Food. Chem. 18(1970)6:969-976.
- 13. 26(1972)5:44-54. Soy protein? Food Tech.

L.M. LAVAPIEZ, B.DURAN, and J. NICOLAS are Resident Analysts, IRRI-BPI Cropping Systems Outreach Program, Manaoag, Pangasinan, and E.C. PRICE is an Agricultural Economist, IRRI, Laguna, Philippines.

# Rice-Mung Cropping Patterns in Manaoag, Pangasinan: A Costs and Returns Study

L.M. Lavapiez, B. Duran, J. Nicolas, and E.C. Price

#### INTRODUCTION

Mungbean is one of the most popular leguminous upland crops grown by farmers at the IRRI-BPI cropping system test site in Manaoag, Pangasinan. Results of the baseline survey conducted during CY 1974-1975 revealed that 2 widely adopted patterns involving mungbean were rice-mung and rice-mung-other crop, commonly either cowpea or corn. The total area planted to these patterns was estimated at 57 and 11%, respectively. During the following crop year, records of farmer cooperators showed that 24% of their total cropland was planted to rice-mung while 20% was under the rice-mung-corn pattern. Twelve plots planted to rice-mung under farmermanagement gave a gross return of P4490/ha. On the other hand, experimental field trials of the same cropping pattern yielded a gross return of P5169 and P3832/ha for low and high tillage fields, respectively.

Generally, this study aims to determine the profitability of using these patterns in the test area:

1. To determine the yields, costs, and returns at various tillage levels for mungbean and rice-mungbean cropping patterns; and,

2. to compare the yields, costs, and returns for the rice-mungbean cropping pattern applied on farmer-managed fields, and in experimental trials.

#### PROCEDURE AND METHODOLOGY

Data for this study were taken from the farm record keeping project collected in 4 pilot barrios of Manaoag, Pangasinan: Anis, Caaringayan, Lipit, and Pao.

-Of the 102 has tilled by 46 economic cooperators during CY 1976-77, about 32 ha (31%) was planted to mungbean (Almost half of these cooperators planted this legume in 2 plots, totalling 67 plots for all cooperators (Table 1).

Analysis for rice-mung cropping patterns covered 37 farmer-managed plots, Data from 9 experimental trial plots of the same pattern were analyzed for comparison.

Table 1. Distribution of 67 field plots planted to mungbean under farmer's management by barrio and by tillage level; Manaoag, Pangasinan, 1976-77.

Barrio	Ti	Total			
Darrio		low	min.	nıgn	
	<u></u> Nu	mber	of plo	ots	
Anis	5	6	5	2	18
Caaringayan	4	8	2	6	20
Lipit	-	-	11	1	12
Pao	-	1	11	5	17

#### RESULTS AND DISCUSSION

#### Varietal use

The varieties of mungbean used by farmer cooperators were: Wonder, Lopog, Green mung, Yellow mung, Miracle mung, and CES 14. Of these, Wonder mung is the most popular.

#### Cultural practices

- Level of tillage management. Based on farmer's methods, 4 levels of tillage management were identified:
  - (a) Zero tillage broadcasting followed by one harrowing to cover the seeds.

- (b) Low tillage broadcasting followed by one plowing to cover the seeds.
- (c) Minimum tillage one plowing and harrowing as formal land preparation; broadcasting followed by one harrowing to cover the seeds.
- (d) High tillage 2 or more plowings and harrowings as formal land preparation (the first plowing either by tractor or draft animal); broadcasting followed by harrowing to cover the seeds.
- Date of planting and harvesting. Planting dates for mungbean in the test area start from mid-October to mid-December, but 80% of the plots were planted late November to mid-December. Some farmers held the view that if mungbean is planted in early October, the chances of obtaining a lower yield are greater due to a disease which causes wilting.

Harvesting dates generally extend from mid-February to mid-March, about 75 d.a.s.

3. Fertilizer and insecticides. Application of fertilizer on mungbean is not practices in the area. Not a single plot was fertilized. All farmer cooperators applied insecticides on mungbean (Table 2). The choice of insecticide depended on its availability and farmers' operating capital. On the average, the insecticide was sprayed only once at 6 wks after seeding. However, a few plots were sprayed twice, the first at 4 wks after seeding, and the second 2 wks later.

Table 2.	Average amounts of seed Pangasinan, 1976-77.	s and	insecticides	used	on	farmer's mungbean,	67	plots;	Manaoag,	
----------	--	-------	--------------	------	----	--------------------	----	--------	----------	--

		V. V. San and			Insecticides	100	
Barrio	Plots	Seeds	Azodrin	Folidol	Thiodan	Sevin	Others
					kg/ha -		
Anis	18	34.2	0.080	-	0.021	0.069	Lannate (0.015) Eradex (0.037)
Caaringayan	20	33.4	0.053	0.089	-		Broadan (0.044)
Lipit	12	31.6	0.025	-	0.060	0.087	Gusathion (0.005 Endrin (0.010) Hopcin (0.039)
Pao	17	25.1	0.438	0.102	-	0.167	đę
Average	(36,25.)	31.0	0.158	0.054	0.016	0.088	$\partial f_{\mu} n_{A} g_{\mu}^{\mu}$

Tillage Type of farm operation						
level and any	. Tand preparation	seeding	insecticide application	harvesting threshing	Total	
	R R S CALL S	M	an-hours/ha (%)			
Zero		27(10)	9(3)	231(37)	267	
Low	2(1)	54(16)	6(2)	265(81)	327	
Minimum	42(12)	27(8)	18(5)	265(75)	352	
High	112(32)	26(8)	11(3)	195(57)	344	

Table 3. Labor utilization by tillage level, and as percentage of total labor by type of farm operation, 67 plots; Manaoag, Pangasinan, 1976-77.

#### Labor utilization

Labor input spent for various farm operations varied greatly for the 4 tillage levels (Table 3). Interestingly, for high tillage plots, only 57% was devoted to harvesting and threshing operations. This can be explained by the low weed populations present which reduced the time spent on harvesting and threshing operations, and the comparatively lower yields in the high tillage plots. The opposite was observed in terms of weed population and yield at the 3 lower tillage levels.

#### Production data

Farmers commonly measure their produce in one gallon cans, locally termed *limon*. From actual weighing, one *limon* ranges from 2.5-2.8 kg. (2.6 kg average) depending on the variety used.

Table 4 and 5 show average yields. The poor yield performance of high tillage plots may be

Table 4. Average mungbean yields by tillage level, 67 plots; Manaoag, Pangasinan, 1976-77.

strength of the local data in the second sec	NAMES OF TAXABLE PARTY OF TAXABLE PARTY.		
Tillage level	Plot		Yield
(r. 1) - 10 (r.		-	- kg/ha
Zero	9		219
Low	15		251
Minimum	29		251
High	14		185
Average	SLJ.10		233

Table 5. Average mungbean yields by barrio, 67

plots; Manaoag, Pangasinan, 1976-77.

Barrio	Plots	Yield	
	lean an de constant a de s	kg/ha	
Anis	18	280	
Caaringayan	20	185	
Lipit	12	223	
Pao	17	264	
 Average		233	

attributed to a low seeding rate estimated at 27 kg/ha. The highest seeding rates, 33.5 and 31.0 kg/ha, were observed on low and minimum tillage plots, respectively. Zero tillage averaged 29.0 kg/ha. The recommended rate was 30 kg/ha.

#### Costs and returns analyses

- <u>Variable costs</u>. Table 6 shows the average cash costs spent for seeds and insecticides by each barrio.
- Mungbean at various tillage levels. Table 7 shows the costs and returns analyses for mungbean at various tillage levels. The much lower yield obtained in the high tillage plots plus a high labor cost incurred in land preparation accounts for its low return.

Table 8 shows the cost and return analysis of the rice-mung cropping pattern.

 <u>Rice-mung cropping pattern (experimental vs.</u> farmer's management). Table 8 shows the costs

•		. Ir	Inputs		
Barrio		seeds	insecticide	Total	
<u></u>		Pe	esos/ha <sup>a</sup>		
Anis	(18)	175	18	193	
Caaringay	an(20)	172	26	198	
Lipit	(12)	165	24	189	
Pao	(17)	130	118	248	
Average		161	47	208	

Table 6.	Value of material inputs (pesos/ha) spent
	on farmer's mungbean 67 plots; Manaoag,
	Pangasinan, 1976-77.

<sup>*a*</sup> ₽ 1.00 = US\$.13.

and returns for the rice-mung cropping patterns between experimental and farmer-managed plots. Both rice and mungbean on experimental plots outyielded the rice and mungbean on farmer's plots, hence, gross returns are also higher on experimental plots. pattern was almost twice that of farmer's plots. Material costs (seeds, insecticide, fertilizer) under the rice-mung trial was 4 times larger than that of the farmer managed plots. This was brought about by the larger input cost incurred on fertilizer and insecticide. In contrast, material items spent on farmer-managed ricemung plots were much less because no fertilizer was applied to mungbean. Mungbean was sprayed only once.

The return to labor manhours for rice on \$365 farmer's plots was higher but lower for mungbean. However, on the whole, a similar re-338 turn to labor of \$2.80/manhour was accrued both by experimental and farmer-management fields \$355

Return to cash for the rice-mung pattern under farmer-managed plots was P2.40 greater than that of the similar pattern in experimental al plots.

**		Tillage level				
Item	ze	ro	low	mimimum	high	plots
No. of plots		9	15	29	14	67
Gross return (₽/ha)	9	25	1062	1062	782	985
Total variable cost (₽/ha)	4	25	506	579	594	545
Material cash input (P/ha) <sup>a</sup>	1	86	191	233	186	208
Labor (P/ha) <sup>b</sup>	2	39	315	346	408 ···	337
Net return (P/ha) <sup>°</sup>	5	00	556	483	188	440
Return/cash material_input (P/P) <sup>d</sup>		5.0	5.6		на на слад на селото селото во на на селото на селото во селото на селото на селото на селото на селото на село Посто на селото селото селото селото на с Посто на селото селото селото селото на с	4.7
Return/labor man-hour (P/man-hour) <sup>@</sup>	e d	2.8	<b>2.6</b> , em	arso asi <b>2:4</b> s 2:59 - N28	алаасын са <b>1.7</b> Ан станун б	2.3

Table 7. Cost and return analysis for mungbean by tillage level, 67 plots; Manaoag, Pangasinan, 1976-77.

<sup>a</sup>Includes cost of seeds, insecticide; P1.00 = US\$ .13. <sup>b</sup>Includes operator, family and hired labor cost. <sup>a</sup>Gross return - Total variable cost. <sup>a</sup>Gross return/cash material input:  $\frac{1}{3000}$  (Arcumpton) and  $\frac{1}{3000}$  (Arcumpton)

Labor (man-hour/ha)

abola absteamastant, 1976-77. Terta yaw histan		ante que de la sua		general agents	
temping and temping and the second se	zero	Tillage low	minimum	high	All plots
A state of the second secon			<b>t</b> <sub>i</sub> i − i − − − − − − − − − − − − − − − −	8	37
No. : of plots Revealed to the second	6 3414	.9 2806	14 2432	3197	3091
Total wantable cost (P/ha)	1591	1983	1528	1868	1722
Notomial cash input (P/ha) <sup>a</sup>	503	555	448	486	491
Labon (P/ha)	1088	1428	1080	1382	1231
Net return (P/ha) <sup>o</sup>	1823	1823	904	1329	1368
Return/cash material input (P/P) <sup>d</sup>	6.8	6.8	5.4	6.6	6.3
Resturn/labor man-hour (P/man-hour) <sup>e</sup>	3.8	3.2	2.3	2.6	2.8

Table 8.3 Cost and return analysis for rice-mung pattern by tillage level, 37 plots; Manaoag,

 $\overline{a-e}$ See footnotes Table 7; P1.00 = US\$ .13.

Table 9. Comparison of costs and returns for the rice-mung pattern (experimental vs. farmer's plots); Manaoag, Pangasinan, 1976-77.

Item	1st crop (RICE)	2nd crop (MUNG)	Total/averag
No reported Experimental plot Farmer's plot	9 37	9 37	9 37
Yield (t/ha) Experimental plot Farmer's plot	3.76 1.65	0.73 0.22	-
Labor cost (P/ha) Experimental plot Farmer's plot	1616 903	547 328	2163 1231 2123 928
Labor input (man-hours/ha) Experimental plot Farmer's plot	1723 584	400 344	
Material costs (P/ha) Experimental plot Farmer's plot	931 307	1141 184	2072 491
Total variable costs (P/ha) Experimental plot Farmer's plot	2547 1210	1688 512	4235 1722
Gross(return (P/ha)) Experimental plot Farmer's plot	4910 2159	3107 932	8017 3091
Return above VC (P/ha) Experimental plot Farmer's plot	2363 949 <sub>- 10</sub>	1419 (3) 49 (5) 420	1303
Return to labor (P/man-hours) Experimental plot	2.3	"(	2.8
Experimental plot Farmer's plot Return to material cash (P/P) gui Thirsing and Experimental plot Farmer's plot	11. 281 - 00.	18 ;9515(15930) 172(7 9[d6] 1510( 551)	1.669.9



.

SI-HUA WANG, is from the Laboratory f Applied Microbiology, National aiwan University, Taipei, Taiwan, . O. C.

# Traditional Utilization of Mungbean Starch

Hsi-Hua Wang

,79

## THE IMPORTANCE OF MUNGBEAN STARCH NOODLES

The Chinese use transparent noodles made with mungbean starch in their dishes. The nooiles are called "Tung Fung" (winter flour) by the Chinese and "Haru-Same" (spring rain) by the Japanese.

The mechanical properties of producing mungbean noddles were proposed by Schock and  $\epsilon'$  introduced by Honbo (1): the refrigeration, which is in the traditional process before drying the moist noddles, makes the finished noddles less soluble in hot water.

The noodles are tasteless, good looking, transparent, semi-instant or easily cooked, and easily packed. In addition, the noodles are not easily attacked by digested enzymes because of the insolubility and staleness of the noodle starch (2). Therefore, it seems safe to forecast that the noodles have great potential as a world wide food.

ENVIRONMENTAL CONTROL FOUND IN CHINESE TRADITIONAL WET PROCESS FOR MUNGBEAN STARCH MANUFACTURE

The traditional process for separating mungbean starch by the wet process has been done for many years in Taiwan (Fig. 1). During the process, many starch granules are lost in the steeping water which is squeezed off by hand with scoops. In order to improve the process, we have studied:

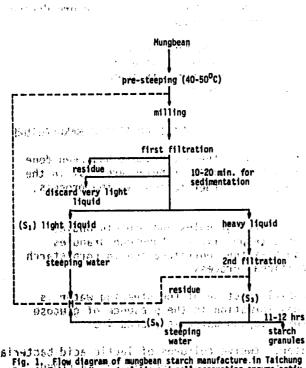
- 1. the structure of mungbean seeds: the size of starch granules and protein bodies existing in mungbean are 20-30 and 1-3 microns, respectively. Mungbean granules could be separated by a mechanical process such as the centrifugation in cornistarch manufacture or the sedimentation in the traditional process.
- 2. the properties of the steeping water: microbial reaction of the steeping water is found to be homofermentative. There is no gas formation in the presence of glucose as a sole carbon source. The final pH of the steeping water is around 4.0:

the microbial activities of the steeping water: twelve cultures of lactic acid bacteria are isolated from the steeping water. The cultures are characterized into 4 groups, and which resemble Leuconoctoc mesenteroide, Lactobacillus casai var. alactosus, il and and Lactobacillus cellobiosus, and Lactobacillus fermentii, respectively.

- 4. the isolation and identification of microorganisms in the steeping water: a cellseparating enzyme and an acid proteolytic enzyme are not found.
- 5. the inhibitory effect of steeping water on amylolytic bacterial isolates: by disc assay, the steeping water shows an inhibitory effect on some amylolytic aerobes and anaerobes, even at pH 7.0.
- (106) the replacement of lactate fermentation with  $H_2SO_3$ : the starch products have more clarity when mungbean is treated with  $H_2SO_3$  in pre-steeping, while the viscosity of starch is the same as when not treated with  $H_2SO_3$  in pre-steeping. Since there are neither proteolytic activities nor proteolytic lactobacilli in the steeping water, it appears that lactate fermentation in the process of steeping is a tool for environmental control which represses the probable presence of amylolytic bacilli or clostridia in the steeping water. The control is analygous to the use of water activity or gas in the other traditional food process (3-6).

THE UTILITY OF STEEPING WATER IN THE WET PROCESS

As shown in Figure 1 there is a tremendous



volume of steeping water in the wet process of mungbean starch manufacture. The steeping water contains many organic substances such as lactic acid. Table 1 shows the COD and BOD values of steeping water were as high as 35,000 and 18,000 ppm, respectively. During the course of another study on methane fermentation of swine waste, 11 *Rhodopseudomonas* strains of non-sulfur purple photosynthetic bacteria, were isolated from the effluent of the digestor. Among them, 4 strain were identified as *R. gelatinosa*, and the remaining 14 strains were *R. spheroides*. The steeping water was treated with the isolate *R. gelatinosa* M-1. Shaking the steeping water fla at the rate of 130 rpm at 30°C in the dark was the best treatment. Under these conditions, the COD and BOD decrements after 3 days were 58 and 70% respectively. (Fig. 2).

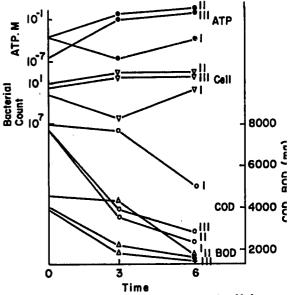


Fig. 2. Increase of bacterial count and cellular ATP content accompanies with COD and BOD reduction. 1, with gentle heating (60°C for 10 min); II, with gentle heating and the inoculated isolate M-1; III, with gentle heating, then sterilization, and the inoculated isolate M-1. Taiwan, 1977.

The protein content and amino acid composition of the cells of *R. gelatinosa* M-1 and *R. apheroidas* C-1 were assayed by an autoanalyzer to assess the feasibility of using the cells as feed. It was found that they contained 60% protein and their essential amino acid content was higher than the FAO reference. The methionine content was remarkably higher than other single cell protein, such as yeast. Besides, the<sub>3</sub> Essential Amino Acid Indices for M-1 and C<sub>A</sub> are 0.90 and 0.85, respectively (7). (Table 2).

ate Sam	ple	pH	A	BC	TN	TS	VS	SS	COD	BOD
			mg/L	call/ine				ng/L		
Jul.2,	I	5.9	1306	-	2660	26545	24265	-	34400	18280
974		6.0	840	<b>-</b> .	525	8825	8095	-	8010	. 5332
Jul. 19,	1	6.0	1353	4.3 x 10 <sup>8</sup>	2408	-	-	-	33200	17400
1974	I	6.1	902	2.7 x 10 <sup>5</sup>	505	-	-	-	7870	5140
	I	5.9	1258	4.6 x 10 <sup>8</sup>	2520	25265	23660	-	37400	19430
Aug. 7, 1974	-	5. <del>5</del> 6.1	772	1.7 x 10 <sup>6</sup>	543	8515	7740	-	8210	6150
	11	6.1	1278	4.9 x 10 <sup>8*</sup>	2620	28170	26530	19360	38600	20680
Aug. 28, 1974	I 		856	1.1 x 10 <sup>6</sup> *	490	9745	8935	1370	8510	6330
	II	6.1			2800	27640	25375	18840	34800	17750
Nov. 6, 1974	I	4.0*		1 - 4 1 - 1 - 1	508	9585	8785	1280	8360	5323
	II		÷1573)		2565	23965	22080	15520	31500	16650
Jan. 26, 1974			2255		484	8325	7410	1140	7170	4990
	11					1.	ولللغ أوسيكار وترورون	17960	35200	.18700
Feb. 5,	Ι	24			:		10.44		8170	5636
	п				*				1.1	
Feb. 5, 1974	I II Ity,	4.0* 4.0* BC: bac	1650 cterial	* -	2589 532	27210 9250	25745 8465	17960 1120	35200 8170	5636

ble 1. Properties of waste steeping water; Taiwan, 1977.

	AV							
							an an Chail	1.12
	이 이 가지 않는 것이 있었다.	1 A					19 A 19 B	
한 중에서는 옷을 가 걸었다. 그					Sector States and Sector	$(1, 2, \dots, 2n) \geq (1, 2n)$		
"我的最高大的人们的"。		· · · ·			1. A 1997 A 1		이 양말 수는 것이 같아요.	1.1
		AND ALL A			S. S	1. A. M.		1.1.1
3 2 V		a start			the state of			,
. S	<ul> <li>A set of the set of</li></ul>							
		the essential a	dep.		1	& photomore	dammas WIT	<b>.n</b>
13月1日日			hear ant	content of the	isolates u	n nnouppeer		1. A.
- II. O. C.	omnamicon of	the essential a	mino aciu	Concent of the			17월 - CHARGE	2 <b>1</b> 1
ladie Z. U	Ullipar i suit or		دهاجي متعالجا	abact Talwan.	19//.			
	Lat. of uboot	and some	other mici	ODES , TUTHUNS				1 C A 3
- 12-13 (MAD) (MAR) 🕇 🚺	nat or wheat,	egg, and some						-
			1. ju				1	4

EAA Isolate C-1	Isolate M-1	S. cerévisiae	C. lipolytica	Wheat Egg
Lys 5.5	6.0	7.7	7.8 5.4	2.8 2.9 5.1
5.1 Net 2.0	5.3 2.7	1.7 1.0	1.8	1.5 1.1 3.3 6,7,
Trp 11eu 6.2 Leu 8.2	5.9 7.0	4.6 7.04 5.3	3.9 7.0 5.9	6.7 8.9 4.4 7.3
Val 5.4 Phe 5.5	6.7 5.6	4.1	4.0	4.5         5.8           0.58         1.0
EAA14 0.85	0.90	0.80		ample)
aEAAI (Essential Amino A	cid Index) =, n E	AA <u>ı(sample)</u> AA <sub>i</sub> (egg)		99)
$\frac{\partial \Omega_{\rm ext}}{\partial \mu_{\rm ext}} = \frac{1}{2} \frac{\partial \omega_{\rm ext}}{\partial \lambda_{\rm ext}}$		T (2. 4464) - 200 - 201 - 201 - 201		81

#### REFERENCES CITED

- Honbo, K. On Dr. T.J. Schock's visit, Denpun-Kogyp Gukaishi. J. Jap. Starch Industry. 14(1967):98-99.
- 2. Eang, H.H. On 15th Anniversary of magazine Shoku-Hine Kogyo. Food Industry, Tokyo, 8(1972):98-99.
- 3. Environmental Control in Chinese Traditional Food Processing Food Industry (Chinese), 1976.
- Wang, H.H. and Y.Y. Chiou. Application of Solid State Fermentation in Agriculture, Taiwan Mushroom 1(1977):25-33.

- 5. Wang, H.H., et al. Bean Starch Manufacture b Wet Process, Kuo-Hsieh Ha-Chuang 2(1974):922-933.
- 6. Role of Steeping Water of Mungbean Starch Manufacture in Chinese Traditional Wet Process. Abstract, 5th International Fermentation Symposium 362, 1976.
- 7. The Use of Photosynthetic Bacteria for the Treatment of Mungbean Starch Waste: Isolatic and Application of Rhodopseudomonas from the Effluent of Methane Fermentation, Memoirs, College of Agriculture, National Taiwan Unive sity 17(1977):50-59.



# Discussion

<u>Calkins:</u> Dr. Amara, how would you compare the production costs of mungbean textured-protein with meat products? Would you say artificial meat is competitive at the present?

Amara: The cost of mungbean textured meat is 1/3 the cost of real meat in terms of protein content. The Thai government is working on a World Bank loan to set up a mungbean processing plant primarily to produce baby food and meat. Our production target aims to serve the needs of 1/3 million school children and about 2 million pre-school children.

Wang: Is the dry milling process being utilized already in Thailand and the Philippines for starch and protein separation?

Payumo: In the Philippines, we are still using the wet process. The dry process is used for hull separation.

Amarc: The same is true in Thailand.

Wang: Is there any pollution control for the wet process in Thailand?

Amara: Yes. The most important method is to use the batch system and the proper clean-up. Prolonging the work overnight needs a lot of water in the system, and this becomes pollution.

Ramanujam: Do you consider cereal proteins alone are qualitatively adequate for adult humans, Dr. Engel?

Engel: Since there have been many studies showing that children do very well on diets containing essentially only cereal protein, certainly adults would come very close to meeting their protein needs qualitatively from cereals. But it depends on the cereal. While the quantity of protein is higher in wheat than in rice, the quality of rice protein is better. Corn protein is somewhere between these two.

Bharati: How does Vigna mungo compare with Vigna radiata in nutrient content?

Engel: I do not think there are any major differences in composition between the two.

Ramanujam: I question your statement that there is no difference between Vigna radiata and Vigna mungo. Cytogenetic studies carried out in India strongly demonstrate genetic isolation between the two. Organoleptic differences supported by biochemical characterisation of protein support this separation. The considerable similarily in phenotype can perhaps be traced to the broadly similar agro-climatic conditions under which the two species are grown. Interestingly, in Pgaseolus sublobalin, the presumable wild progenitor of the two species, there are two distinct types which can be differentiated on the basis of crossability with green and black gram.

<u>C. Yang</u>: You mentioned in your talk, Dr. Engel, that the softness of the mungbean seed coat is related to aflatoxin. Would you care to say where or at what stage the mungbean becomes prone to the *Aspergillus* infestation?

Engel: I did not state a fact. I speculated that in crops which have thin seed coats protecting the germ (corn, for example), the seed is very susceptible to *Aspergillus* infestation. Therefore, a thin-coat in mungbean might result in more *aspergillus* infestation. Generally, susceptible seed can become infested with *aspergillus* any time after it ripens if it is not properly dried. A moisture level above 9-10% leads to infestation, particularly in a warm humid climate.

Ballon: Dr. Tsou, what factors in mungbean breeding increase methionine content? What would you suggest to mungbean breeders for the development of a mungbean breeding program to enhance methionine content.

Tsou: We are working on this subject right now. We only know albumin contains more methionine than other protein fractions. There is also more albumin present in blackgram than in mungbean. Peptides may have some relationship with methionine content.

I suggest that brenders first study the mungbean consumption pattern in their countries to decide whether breeding is feasible. Then, they should work with chemists for protein quality improvement. Techniques for S-AA should be developed before seriously going into breeding.

Ballon: Can you tell us which breeding technique would be more efficient in improving the protein content of mungbean, interspecific or intergeneric breeding?

Tsou: 1'11 have to refer you to Dr. Park.

Park: In general, interspecific breeding would be more feasible than intergeneric. I would strongly recommend that all conventional breeding techniques be thoroughly exhausted before breeders seriously consider unconventional techniques such as mutation or interspecific breeding. Dr. Amara, can you use the by-products of processed mungbean directly?

Amara: There is no way to use the by-products of processed mungbean without subjecting them first to chemical or mechanical treatment. For instance, we have to practice dehydration to improve the absorption capacity of the material.

Ahmad: In all your preparation of mungbean products, the seedcoats are removed. Are the seedcoats of no nutritional value.

Amara: No. So far as I know, they are only crude fiber.

Ahmad: What is the chemica: process occurring under high temperature (25°C) that leads to anthocyanin formation in the hook to cotyledon region of the sprout? How could this be overcome?

<u>Chang</u>: I haven't done much on this problem. From my experiments, we found that lowering the temperature to 20°C can reduce the anthocyanin formation. Other factors such as ethylene, CO<sub>2</sub>, and light also affect anthocyanin.

Ahmad: What was the Calcium level of the water you used in experiments with the production of crispier sprouts?

<u>Chang:</u> One can make the sprouts crispier by spraying 100 ppm CaCl<sub>2</sub> solution on the sprouts. Further investigation is needed to determine if this has practical commercial value.

Engel: In the mungbean consumption data presented today, how much is consumed as starch and how much is consumed as whole grain? In the Philippines, most of the people eat the processed forms. Is this the case in Thailand also?

Amara: We consume a lot of cooked whole mungbean as desserts. Consumption in this form is quite substantial, but I would not know the precise percentage of consumption of whole mungbean.

<u>Duangploy:</u> Do they prefer black or greengram in Taiwan? Why do they prefer blackgram for bean sprouts in Japan?

Park: According to surveys conducted in Taiwan and Japan, blackgram is preferred because it is more stable to temperature fluctuation. In Taiwan, sprouted mungbean has to be sold within 5 days, beyond which the quality will deteriorate due to spoilage. The Japanese have asked us to study the effects of temperature stability on mungbean sprout production.

Zandstra: Dr. Calkins, in the comparative table you presented on yield performance of mungbean in Thailand, Taiwan, and the Philippines, you did not distinguish between the cost of harvest labor and capital. Differences in yield could greatly influence labor costs, is this not trug? <u>Calkins:</u> Your point is quite valid. The problem is that the data from Thailand and the Philippines were not categorized by operation. This makes a cross-country comparison of the effect of pre-harvest labor on mungbean yield quite difficult. I included the detailed data for Taiwan, however, for precisely this reason. There, the highest yield sample uses only 11 morr hours of pre-harvest labor than the second yield r. Thus, for the Taiwan case it is not so much the level but the operational structure of pre-harvest labor which seems significant.

Ng: Can you tell us about the present production Tevel and trade movement of blackgram?

<u>Calkins:</u> I don't know that such statistics exist. The FAO Production and Trade Yearbooks do show such patterns for the category "Dry Beans" as a whole and one may assume that blackgram follows these trends. As mentioned, the production and export volume of dry beans are erratic for all Asian countries, with the single exception of Thailand.

Wang: Dr. Calkins, how do labor costs figure in the total expanditure for mungbean production? In the farm family, what is the ratio between its own labor and the labor it employs? If its own labor is in the majority, it seems to me that farmers will be more interested in cultivating mungbean.

Calkins: Your first question is one of the definition in economic production cost accounts. Even if labor is hired, such costs are included in "labor" and not in "capital". This allows us to compare the aggregate levels of the two types of input. By this definition, then, labor represents a zero fraction of total capital costs. As for your second question, full utilization of family labor in the pre-monsoon season is indeed one of the main reasons why farmers grow mungbean in Taiwan. There is a negligible proportion of hired labor in mungbean production in our three district samples. This may be seen in the large difference between farm return and net return, as shown in Table 10. Net return inputes a wage to family labor and subtracts this from the value of output, while farm income does not. Even though net income is often quite low the farmer is contant with high farm income, which represents the overall return to his family from mungbean cultivation.

Park: Do you think that mungbean prices in the Philippines are still not high enough to induce more planting?

<u>Calkins:</u> According to the studies I reported, the price of mungbean received by farmers in the Philippines is about US\$0.45/kg, which compared well with the price of US\$0.14/kg received in Thailand. It is something less than the price of US\$0.68/kg received by Taiwan farmers but Taiwan has a much more capital-intensive, competitive agriculture. Thus, I do not feel that output price is a serious problem in the Philippines, but rather that effective and stable production technology for input use has yet to be developed.

<u>Convell</u>: In your talk, you made mungbean yield comparisons between Taiwan, Thailand, and the Philippines. Do these comparisons involve the same variety in each country or different varieties? Have you taken into account the mungbean's record as an erratic producer since production and environmental factors leading to an outstanding harvest in one country might

#### produce a miserable failure in another?

<u>Calkins</u>: The yield figure for each country is a <u>composite</u> of the varietal yields achieved by all the sample farmers surveyed. Since in none of the three surveys were yield data recorded by individual variety, it is difficult to assess the impact of different environments on the yield performance of a given line. We do, however, have strong evidence that farmers are rational and choose the variety most suitable to them. Moreover, we noted that the environmental factors in each of the three study areas were quite similar. Thus, the erratic production you mention occurs just as much because of weather variability from year to year in the same country as from country to country in the same year.



# Management

SOME STUDIES ON PRODUCTION MANAGEMENT OF MUNGBEAN AT UPLB-CA 1.C. Cagampang, O.F. Samson, and J.C. Micosalle- 89

EFFECT OF IRRIGATION ON MUNGBEAN YIELD

M.Y. Chiang and J.N. Hubbell --- 93

WHAT WE HAVE LEARNED FROM THE INTERNATIONAL MUNGBEAN NURSERIES J.M. Poehlman --- 97

RESPONSES OF MUNGBEAN TO SOWING DATE IN SARAWAK

Ng Thai Tsiung --- 101

EVALUATION OF MUNGBEANS UNDER IRRIGATION IN NORTHERN AUSTRALIA

D.F. Beech and I.M. Wood --- 107

2

SHORT TERM STORAGE OF DIFFERENT QUALITY MUNGBEAN SEEDS H.F. Chin and Othman Yaacob --- 112

THE MANAGEMENT OF MUNGBEANS IN RICE-BASED CROPPING SYSTEMS W.T. Herrera, H.G. Zandstra, and S.P. Liboon --- 115

,

-continued-

 CARARPARC, O F. STRIDUN, and J C. MICOSA and Associate Protessory Research Assistant, and formation undergraduate student, respectively, Reportment; Agronary, UPLB, Laguna, Philipping;

1.1.1.1



PERFORMANCE OF PROMISING MUNGBEAN VARIETIES PLANTED AFTER RICE UNDER DIFFERENT ENVIRONMENTS

V.R. Carangal, A.M. Nadal, and E.C. Godilano --- 120

### RE MULTIPLE CROPPING WITH MUNGBEANS IN CHIANG MAI, THAILAND Phrek Gympmantasiri, Methi Ekasing, and Suthat Julsrigival --- 125

\* + <u>\*</u> \* \*

-

MUNGBEAN VARIETAL REQUIREMENTS IN RELATION TO CROPPING SEASONS IN INDIA

A.S. Tiwari --- 129

1 1

WEED CONTROL IN MUNGBEAN

Keith Moody --- 132

I.C. CAGAMPANG, O.F. SAMSON, and J.C. MICOSA are Associate Professor, Research Assistant, and former undergraduate student, respectively, Department of Agronomy, UPLB, Laguna, Philippines

# Some Studies on Production Management

I.C. Cagampang, O.F. Samson, and J.C. Micosa

89

INTRODUCTION

The current average mungbean yield in the Philippines of about 450 kg/ha is relatively low compared to achievable yield levels of more than one t/ha. Conveniently, this low-level output can be accounted for by a mixture of interrelated field variables, such as date-ofplanting, plant population density, and row spacing.

The effects of date-of-planting on mungbean performance is poorly documented. Date-ofplanting exerts influence through the effects of various climatic parameters, mainly temperature and insolation which are, in turn, affected by the photoperiod cycle. In the higher latitudes, the effect is more of temperature change so that too early or too late planting can bring about substantial yield reduction. Nevertheless, in a tropical, monsoonal climate like the Philippines, the influence is more on insolation which varies to a significant extent the year round. The effect of date-of-planting, however, is particularly marked in photosensitive crops, like mungbean, as it directly affects the plant's vegetative-reproductive physiology. Most of the commercially grown mungbean cultivars in the Philippines are moderately photoperiodic.

Research on plant population density shows that while there are no absolute population density requirements, there is an optimum density range for a given plant type of a given crop species (1,4,5).

Because of its photoreactive nature, mungbean tends to grow tall, which renders it susceptible to lodging. Reports are not consistent, but there is some evidence that 2, 3, 5-Triiodobenzoic Acid (TIBA), a well known growth regulator, enhances yield through increased flowering, pod setting, and reduced lodging (2,3).

MATERIALS AND METHODS

1 2

1.5

64.3

Experiment 1

Three mungbean cultivars with row spacings of 50, 75, and 100 cm were planted in a splitsplit plot randomized complete block design in 3 replications. Month-of-planting served as the main plot, cultivar as the first subplot, and row spacing as the second subplot. The experimental unit size was 3 x 5 m. The number of rows/experimental subplot was 6,4, and 3 for the -50, -75, and 100 cm spacings; respectively.

We planted on the third day of the month starting from June, 1970 to May, 1971 (except July). The seeds were handsown in the furrow after application of the basal fertilizer (40 kg N/ha and 60 kg each P2Os and K2O. Thinning to 300,000 plants/ha was done 2 weeks after seedling emergence. The February, March, and April plantings were supplemented with 3 applications of irrigation water applied through an overhead sprinkler system at planting, 2 weeks after seed-

#### planting, and at mid-bloom.

#### Experiment 2

(200, 300, 400, 500, 600, and 700 thousand plants/ ha). The experiment was conducted in a randomized complete block design, arranged in split-plots, and replicated 4 times. The cultivars (CES-55 and MG 10A) served as the main plot while the population density served as the subplots. The experimental unit measured 3 x 6 m divided into 4 rows, spaced 75 cm during the wet season planting, and 2 x 6 m with 4 rows, spaced 50 cm during the dry season.

A fertilizer mixture of 40 kg/ha each of N,  $P_2O_5$ , and  $K_2O$  was applied basally just before planting. The dry season crop was seeded on October 13, 1972, while the wet season planting was done on May 22, 1973. To insure that a more accurate population count would be achieved, 50% more seeds were sown than the estimated requirement. The desired population levels were then corrected by thinning the seedlings 10 days from emergence.

#### Experiment 3

We tested the rate of TIBA application and growth stage of the mungbean. The TIBA rates used were 0, 25, 50, 75, and 100 g/ha in the wet season, and 0, 15, 30, 45, 60, 75, 90, and 105 g/ha in the dry season. The growth stages at time of application were second trifoliate (2TF), fourth trifoliate (4TF), and mid-flowering stage. The experiment was laid out in randomized complete block design, in split-plot manner, with 4 replications. The TIBA rate was the main plot while the stages of growth served as the subplot.

The TIBA was thoroughly dissolved in 5 mL of 0.1 N NaOH for rates below 50 g/ha and 10 mL for rates higher than 50 g/ha and mixed with

Table 1. Mean values of agronomic variables of mungbean as affected by month-of-planting across 3 mungbean cultivars and 3 row spacing; UPLB, 1970-71.

spons Mon	e nord i samter i rin I <b>th</b> name i normatini Alterna si normatini	Yield/ha (kg)**	Plant height (cm)**	Nodule <sup>a</sup> count**	Pods/ plant**	Maturity* (day)
June '	70	674	81.3	14.7	12.0	68.0
Aug. '	70 - 1	273	48.8	7.0	16.5	65.0
Sept.'	70 - 10 - 10 - 10 - 10 - 10 - 10 - 10 -	147	47.1	7.9	4.5	59.0
Oct.	70 enotion	159. tv - <b>.159</b> . tv	55.2021	4.7	4.7	61.3
		emybly y Blob Ialionie 1. te <b>1.,586</b> de l'Arecerce	47:31 (A. 1997)	14.6	14.6	71.0
Mar. '	71	609	54.6	14.4	12.7	65.0
LSD (Ö		2*************************************	6.2	7.7	3.76	3.0
April	'71	701	54.4*		9.8 *:\}-: ::	64.3
May	'71	411	50.6*		5.3	64.3
	'71	839	55.5*		12.5	63.0
			. 35 .68 59776201 444 9 1463 1697 5 61 901 9 601269769776 66 901 9 601269769776 66 91 9 601269769776 66 91 9 61 61 61 61 61 61 61 61 61 61 61 61 61			
LSD (.	.05) 891 EVEL , 90 01):EC:1461 - 1	73.0 • 61 9561 , 0005 6266 100.01 0013	3.48* ment puterals dates notfate 19#1s we rat mila (00.000 of put	ro day os cas decem ta the s	2.60 112 9/2 00 (m) ((51 013945/00)	nstr

Tonly nodules found in the primary roots were counted. """" Significant at 1% level; " Significant at 5%. notic show S., will golf to to todays rolantings pashnar at neuronic bollings have light been start at A second over the foliar using a high-pressure hand sprayer.

## RESULTS AND DISCUSSIONS and the development of the set

Table 1 summarizes Experiment 1. Due to a seed shortage in one of the cultivars used after the sixth month, a change was made during subsequent months. Thus, we deemed it more meaningful to treat the first 6-month data separately.

Except for seed weight, the other agronomic variables measure were significantly affected by months-of-planting. The data indicate that the best month to seed mungbean at UPLB or areas with similar climatic characteristics is February.

Table 2. Mean values of mungbean yields as affected by row spacing across months-of-planting and 3 mungbean cultivars; UPLB, 1971-77.

Row spacing (cm)	Yield/ha (kg)**
50	588
75	508
100	414
LSD (.01)	<b>69</b>
	<u> </u>

\*\* - Significant at 1% level.

February, March, and April are dry months in most parts of the Philippines; therefore, moisture be-comes the limiting factor for mungbean when seed-ed during these periods. To take advantage of the abundant insolation and favorable photoperiod, the February planting must be supplemented with irri-gation. Row spacing resulted in significant bean yield differences (Table 2). Plants from the 50 cm spacing yielded significantly higher than the others. No significant differences were detected with the other measured agronomic para-Same and Same and Control of meters.

Table 3 shows the results of Experiment 2. In the wet season, the 300 thousand plants/ha density gave the highest bean yields. In the dry season, however, the highest yield of 1.04 t/ha was obtained from the 400 thousand plant/ha level. The other agronomic variables were not substan-A tially affected by plant density differential.

distilled water, a The spray solution was diluted any The data strongly suggest that the optimum plants to a spray volume of 100 C/ha and sprayed evenly density for mungbean during the wet season plantdensity for mungbean during the wet season plant-ing is in the range of 300-400 thousand plants/ha, while during the dry season, the range is in the model vicinity of 400-500 thousand plants/ha.

> experiment. TIBA foliarly applied at different concentrations during 3 different growth stages of mungbean did not affect bean yield and the other characteristics measured. Plant height, however, was reduced markedly at the higher concentration. The time of TIBA application shortened height when applied at the mid-bloom stage, Similar data were derived from the wet season (2015) planting of CY 1975-76. However, TIBA concentration affected plant height and seeds/pod, although no clear-cut trend was established. Similarly, the growth stage did not affect yield and other parameters, except plant height.

Table 3. Mean values of agronomic variables of mungbear/ as affected by population density across 3 mungbean cultivars, wet season; 1973-74.

Plant density/ha	Yield(kg/ha)*	Pods/plantns
1000		15 30
200	666	<b>10</b> Ga
300	798	9 <sub>00</sub>
400	731	9
500	6//	o tini naj (1601) (44) 8 81 - N
- 600	es 575	18 ↓ 18 ↓ 19 ↓ 19
700	592	
HSD (.05)	209	р Ц 4 — А
200	846	9
300: add ta	94140 239943 941 8194 1.888: 584930 294130214 1928698	icus (H <b>8</b> 4100750 Icus (H <b>8</b> 4100750
Annualle satia	1645 1044 AUT	esta ver <b>8</b> 194sren Esta ver <b>8</b> 194sren
500 '	1026 beboil (	intonda.8 te seu
600	920	FERENCES CETED
bre 700 <sup>1</sup> 12 lugag 2 energy to blut	the growin and y	Butter, 8.8. no rostitistar and rostitistar
. HSD (.05)	.vetru3 .1 .8 bn	

TIBA 29601 925 50 50 50 75 0 29 10 29 10 29 10 29 10 10 29 10 10 29 10 10 29 10 10 29 10 29 10 20 10 20 20 10 20 20 10 20 20 10 20 20 20 20 20 20 20 20 20 20 20 20 20		1.098	Weight 100 seeds 7.71 7.71 7.75 7.62 7.83 7.71	<u>(g)</u>	Seeds/pod 7.9 7.7 8.1 7.3 7.1		Plant height (cm 34,2 cm 35,4 cm 31,8 cm 30,8 cm 30,8 cm 30,8 cm 30,8 cm 30,8 cm 30,8 cm 30,8 cm
2925 - 225 - 50 - 75 - 202 - 205 - 50 - 75 - 75 - 75 - 75 - 75 - 75 - 75 - 75	e disk of Service bas biotics and testing and testing and testing and testing and testing tion time tion time time tion time tion tion time tion tion time tion tion time tion tion tion tion tion tion tion tion tion tion tion tion tion	1,009 1,115 1,160 995 1,020 1,052 1,098	7.71 7.71 7.75 7.62 7.83 7.71	( <b>g</b> )	7.9 7.7 8.1 7.3	10 10 10	1.00000 (
29% 01 925 950 950 950 950 950 950 950 950 950 95	e disking bere here bioding onghing bio rainge bioding tion time tion time That boat of a the bioding that boat of a the bioding of a the bioding of a	221 000 0000 0000 	7.71 7.75 7.62 7.83 7.71	in the second se	7.3	10 10 10	34,2 35,4 35,9 31,8
pp11Ca 25 46 5551M1	tion time TF\u000000000000000000000000000000000000	221 000 0000 0000 	7.71 7.75 7.62 7.83 7.71		7.3		35.9 31.8
pp11Ca 25 46 5351M1	tion time TF\u000000000000000000000000000000000000	221 000 0000 0000 	7.75 7.62 7.83 7.71		7.3		31.8
pp11Ca 25 46 5351M1	tion time TF\u000000000000000000000000000000000000	221 000 0000 0000 	7.83	. : • • • • • • • • • • • •		9 9	
pp11Ca 25 46 5351M1	tion time TF\u000000000000000000000000000000000000	221 000 0000 0000 	1999 - 2009 - 2019 - 2019 2019 - 2019 - 2019 2019 - 2019 - 2019 - 2019 2019 - 2019 - 2019 - 2019 - 2019 - 2019 - 2019 - 2019 - 2019 - 2019	• • • • • • • • • • • • • • • • • • •	/.l 	7 	30.0
pp11Ca 25 46 53 51 M1	tion time TFA toster d-flowering:		7.71	1 g <b>h</b>			
25 46 53 9 1 M 1	TEXable Sec TEX Loss 20 20 <b>deflowering</b> er	1.098	7.71				
46 bts1 <b>M1</b>	The closses en d <b>-flowering</b> er	1.098			7.5	10	34.5
bts Mt	d-flowering:		7.64		7.8	10	35.0
					7.6	9 	31.4
-test	(HSD 5%)						
10. 40	file Final Alton	ns. <sup>A</sup> u an A	ns		0.980	ns	05.53
Q			0.153		i ns 👘	2.6	ns
н , <sup>3</sup> А3	x <sup>r</sup> B <sup>3</sup> 2 - To Martin	ns of the second	ns		ns	ns	ns
-			LIFT OF				
់ ខណ្ឌស	12.00 632	GREETHER BUIL	WET SEA	NUCH	10.2	9	82.3
0		817	6.73		10.3 10.3	10	78.7
15		784	6.77		10.3	9	78.5
30		811	6.83 6.78		10.2	8	73.8
45	01	786 <sup>20,</sup> 749	6.64		9.9	ĕ	78.8
60	91	839	.6.64		10.3	8	78.0
75 90		787	6.73		10.5	8	77.7
90		808	6.67		10.1	10	75.3
	tion time					•	
	TF	839	6.79		10.4	9	81.6
	TF	:\ <b>₽829</b>	6.66		10.2	8	70.4
	d-flowering	734	6.73		10.1	9	81.5
	(HSD 1%)						, y = 4 = 2 2 2 2 4 2 4 2 2 2 2 2 2 2 2 2 2
A		,ns	,ns,	1 . A.F	ns.	<b></b>	ns 0.7757
8		,ns ns	ns. ns	- <b>1</b> - 1	<b>ns</b> ,	ns en ns	U.//5/
	<b>.x</b> .B.,		ns in the second second	-1144	ns None in the	ing in the <b>NS</b> provides and the second	0.7757 ns
	0		pos	an inc	culated sovb	Advan	1 58(1966)4.406-
plying	g TIBA at the	fourth trifoliat	e leat stage The evi-	- 408	Lite pites	5, 5 <b>,0</b> 62, 50, 273	e of soybeans to
onsidei	radiy snorten	ed plant height. son plantings poi	nts out	nead	anast Fraker	いた 355 Fail がし。 マニー ジー・オス・	n an
ence fl	null the c-sed antly that Ti	BA has a dwarfing	effection	3. <u>Hi</u> g	ks, D.R., et	al. Respons	e or soydeans to
unahaar	n. This has	a significant imp	lication in	1.1.6	A 17	1KA   ANO'N1ON	TPTEILIEV LEVELS
erms of	fereducing lo	dging.	500) 500)	<b>Cro</b> -£7	p>501.17(196 50 0 00000000	/)4:39/-398.	्तुहर्ष्ट्र सम् अन्तुर्थः सम् १८ वर्षेष्ट्र स्तिष्ट स्तिर्धः २७१ २ व
EFEREN	CES CITED		600	of	plant popula	tion on vield	s. Influence
<b>D</b>		Facts of plant no	nulation-and	chá	racteristics	of soybean.	Agron. J.
	ery, D.K. ET ilizen on the	fects of plant po growth and yield	of sovheans.	590	1967)5:447-4	49.000	Agron. J.
Can	. Dlant. Sci A	9(1967)6:659-673.		- Urah	- 存在す 三官 - 二官 - 三官 - 三	ひらく せいぶい ふくごり	of plant populati

-TIBA-on-growth, nodulation-and-yields of . Joyal 26 28 Juspitingi2 -

92

.

fand row spacing on soybean and production. And Agron. J. 58(1966)1:994102. And the second solar and production for an and production of the second solar and production of the second solar and production. The second solar and production of the second solar and production of the second solar and production. The second solar and production of the second solar and production. The second solar and production of the second solar and production. The second solar and production of the second solar and production of the second solar and production. The second solar and production of the second solar and producti

•

M.Y., CHIANG AND J.N., HUBBELL, South are Assistant Scientist and Associate Crop Management Specialist, respectively, AVRDC, Shanhua, Taiwan, R.O.C.

# Effect of Irrigation on Mungbean Yield

M.Y. Chiang & J. N. Hubbell

**193** 

Mungbean needs water to undergo its normal physiological processes since photosynthesis occurs in an aquatic environment. Physiological studies on mungbean at AVRDC have shown that 7 days of water stress at different growth stages reduces the photosynthetic rate by 76-99%, resulting in a per plant grain yield reduction of 28-45%. The soil moisture level affects the nodulation status and nitrogen content of mungbean as well as the crop quality. Verma (9) reported that a 50% moisture level was the optimum for dry weight and number of nodules, and total N content of root and shoot. Ishii (5) found that more than 90% hard seeds were produced when soil moisture was reduced from 50 to 20% during the flowering-ripening process.

It is generally accepted that mungbean is a deep rooted, drought-tolerant crop. In a study conducted in Taiwan (3), it was reported that the water requirement of mungbean averaged 3.2 mm/day. (Rates for corn and soybean, 3.2-3.3 mm/day; sorghum, 2.8 mm/day; sweet potato, 1.8 mm/day). Bose (2) investigated the root system of 40 different mungbean varieties collected across the Indian peninsula. He found maximum penetration depth ranging from 17.5-35 cm with working depth (abundant secondary root zone) ranging from 3-12 cm. These studies of water requirements and root systems suggest that mungbean could easily be susceptible to water stress under conditions of limited soil moisture. The most positive way to provide a better moisture environment is through irrigation measures.

Irrigation studies conducted in India consistently show that mungbean is highly responsive to irrigation. Agarwal (1) reported that 2 irrigations, once at flowering and again at grain development, produced 1,040 kg/ha which was 33% higher than irrigation at grain development, and 15% higher than irrigation at flowering. Jana (6) found that irrigated mungbean yielded 40% higher than non-irrigated mungbean. Singh (8) studied irrigation and row spacings on summer mungbean with 3 available moisture levels during pre-flowering and 3 levels during postflowering. The treatment with 60% followed by 40% available water produced the maximum yield which was 2.8 times that of the treatment corresponding to the minimum moisture level combination -- the 20% pre- and 20% post-flowering available moisture level. Irrigation studies (4, 7) conducted in Chainat, Thailand, failed to indicate significant differences among the mungbean responses to different irrigation frequencies. The reason given was the late application of irrigation treatments (initiated at flowering).

To increase this preliminary understanding of mungbean responses to irrigation, astudy was initiated at AVRDC in spring, 1977. Well 2009/A stoambroads out parms (bornso geb 01)

#### MATERIALS & METHODS

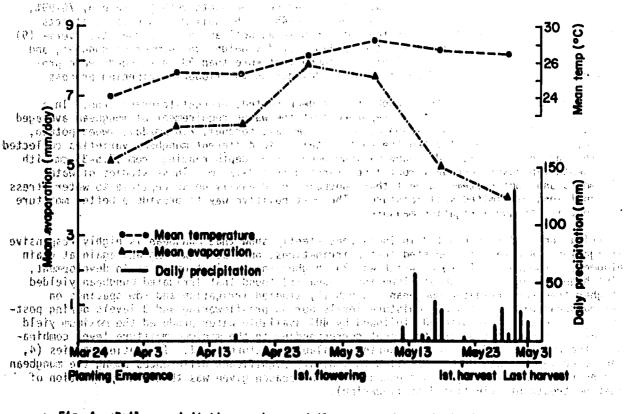
This experiment was conducted at AVRDC during the late dry season (Mar-May). We plant-ed cultivar PHLV #18 (AVRDC 2184), on March 24 in a randomized complete block design with 4 replications. Laid out to facilitate irrigation and drainage of each plot separately, there were 1.5 and 3.0 m separation spaces between plots and replications, respectively. Plot size was 3 x 6 m and contained four 0.75 m spaced beds. Mungbean was planted on each bed in single rows. All plots were given about 70 mm of water one day after planting to stimulate normal emergence. At 10 days after planting, we thinned the stand to a population density of 260,000 plants/ha. The temperature, precipitation, and evaporation data during the experimental period are given in Figure 1. The sandy loam soil on the farm is low in organic matter content and high in pH value (Table 1). The water table was about 1.5 m below the soil surface for the whole growth period.

Fourteen treatments were designed to test irrigation frequency from 0-6 times, and irrigation timing in different combinations. Only 9 treatments were applied (Table 2), since monsoon rains began on May 12 (52 DAE).

Table 1.	Characteristics from AVRDC expen	of typical	soil_profile
	from AVRDC expe	rimental fai	m: Taiwan.
4	11077 - 28 10A 10	100107 100	A ST REAL STATE

					eletina e e e e e e e e e e e e e e e e e e e
Depth	рH	sand	Texti silt	clay	Organic matte content
(cm)			- %		
0-15	8.6	22	54	24	1.4
16-29	8.2	24	52	24	1.4
30-64	8.5	24	48	28	0.7

Each irrigation provided 50 mm of water (900  $\ell$ /plot). A sample of 6 plants from the outer 2 rows of a plot, harvested at 50 DAE and oven-dried, gave data on the total dry matter. The mature pods in the middle 2 rows of each plot were harvested on May 21, 26, and 31. A 10-plant sample determined the number of pods/plant and number of seeds/pod. Hundred seed weight was calculated from the first harvest. Yield and 100 seed weight were adjusted to a 12% moisture level.



vie.Fig. 1xelDaily precipitation, and mean daily evaporation and temperature to seek and Section day period) during the experiment; AVRDC, 1977. The card was an OUSVA about of the RESULTS AND DISCUSSION

All mungbean plants started flowering about 38 days after planting (30 DAE). Pre-flowering irrigation did not affect flowering date. At flowering, the plants in treatments  $T_1$  (check) and T<sub>6</sub> received no water. Treatments  $T_2$ ,  $T_3$ , T<sub>6</sub>, and T<sub>7</sub> received one irrigation; T<sub>5</sub> and T<sub>8</sub> received 2 irrigations; and T<sub>9</sub> received 3 irrigations (Table 2).

The dry matter weight was significantly higher for irrigated treatments than for the non-irrigated check. Treatment T<sub>9</sub> produced 2.2 times as much yield as did T<sub>1</sub>. Better vegetative growth of irrigated treatments, as indicated by higher dry matter production, suggest greater capability in accumulating more carbohydrate for bean production.

Irrigation treatments significantly affected the number of pods/plant and number of seeds/ pod. Hundred seed weight was unaffected. Comparisons of the weight of dry matter and number of pods/plant between  $T_2$  and  $T_5$  suggest that water stress at flowering results in excessive flower and/or pod abortion. Comparisons of dry matter weight and number of pods/plant between  $T_3$  and  $T_5$ suggest that source limitation was responsible for

the low pod number in T.. Adequate water in both pre-flowering and flowering stage is required for mungbean plants to bear the maximum number of pods. Yield is significantly correlated with the number of pods/plant (t = 0.99) and the number of seeds/ pod (r = 0.86)<sup>2</sup>. The distribution of yield among the 3 harvests was not significantly affected by the irrigation treatments. Irrigated treatments produced more yield than the non-irrigated check. Single irrigation at either 15 DAE  $(T_2)$  or at first flowering  $(T_3)$  produced greater yields than the non-irrigated check. There were no significant differences between  $T_2$  and  $T_3$ . Double irrigations, once at 15 DAE and again at first flowering, produced more yield than any single irrigation treatment. Rain occuring at 12 days after first flowering probably masked any effect of the irrigation at 10 days after first flowering. This explains the yield similarity among  $T_2$ ,  $T_3$ ,  $T_6$ , and  $T_7$ , and the yield similarity between Ts and Ta. There was a highly significant linear increase in yield with the amount of irrigation water applied before or at flowering (Fig. 2). These results show the importance of avoiding water stress to mungbeans particularly before and during the flowering stage. To develop general irrigation guidelines for optimizing yield, more studies are definitely needed.

<sup>a</sup>Statistically significant at the 5% level.

Table 2. Yield and yield components of mungbean influences by irrigation, frequency, and timing; AVRDC, 1977.

Т	Irrigation frequency timing	Dry matter wt. 50 DAE	No. of pod/plant	No. of seed/pod	100 seed weight	Bean yield
 1	0 DAE	g/plant 5.9 d <sup>a</sup>	4:3 cd			- kg/ha
2 2	1 30 DAE	8.1 bc	5.3 bc	7.3 bc 6.8 bcd		637 c 569 c
:3 4	1 30 DAE (first flow 1 40 DAE <sup>54</sup>	ering)	3.4 d	6.3 d		309 e
5	2 .15 + 30 DA	E 8.3 bc	7.5 b	7.7ab 7.1 bcd		891 b 602 c
6 7	2 15 + 40 DA 2 30 + 40 DA		5.6 C 5.2 C	6.8 cd	7.3a	613 c
8	3 15 + 30 + 4 10, 20, 30	40 DAE 9.1 b 13.1a	7.7 b 9.0a	7.0 bcd 8.1a		926 b 1098a
	and 40 DAI					

"Means with same letter within each column are not significantly different at 5% level. "Rain occuring 42 DAE probably masked effect of irrigation applied 40 DAE.

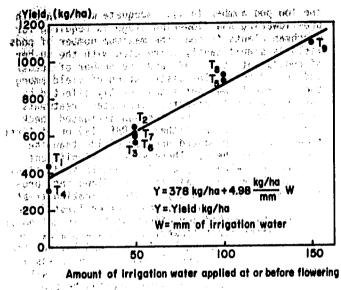


Fig. 2. Yield response of mungbean to irrigation given at or prior to flowering; AVRDC, 1977.

#### **REFERENCES CITED**

- Agarwal, J.K., et al. Response of summer mung to levels of phosphorus and irrigation under different dates of planting. Indian J. of Agr. Sci. 21(1976)3:290-291.
- 2. Bose, R.D., and R.G. Joglekar. Studies in India

pulse no. 6, The rooting@systems@of/greenband black grams. India J. Agr. Sci. 3(1933):1045-1056.

- Final report of upland crop irrigation experiments at Hsueh-Chia Station, Dept. of Agr. Eng., National Taiwan University, Republic of China, 1976.
- 4. First report to the Ministry of Agriculture of the Kingdom of Thailand. Part B. Thai-Australia Chao Phya Research Project. Dept. of Foreign Affairs, Canberra, 1969.
- 5. Ishii, Y. Japan J. Trop. Agr. 12(1969):158-163.
- Jana, P.K. et al. Effect of P. spacing and irrigation on the grain yield of many after rice bean. India J. Agr. Sci. 20(1975)4:374.
- 7. Second report to the Ministry of Agriculture of the Kingdom of Thailand. Part B. Thai-Australian Chao Phya Research Project. Department of Foreign Affairs, Canberra, 1970.
- Singh. A., and R.B.L. Bhardway. Effect of irrigation and row spacing on summer mungbean. Indian J. of Agr. Sci. 20(1975)2:185.
- Verma, A.K., and N.S. Subba Rao. Effect of different levels of soil moisture on growth, yield, and some physiological aspects of nodulation in green-gram. Indian J. Agr. Sci. 45(1975)1:11-6.



J.M. POEHLMAN is a Professor of Agronomy, University of Missouri, Columbia, Missouri U. S. A.

# What We Have Learned From The International Mungbean Nurseries

J. M. Poehlman

I would like to share some experiences gained through the cooperation and efforts of the many dedicated research workers who grew the first 4 International Mungbean Nurseries (IMN's). I will also refer to some of our research on problems identified through the IMN's.

The objectives for the IMN's were ambitious: to study (a) the range of adaptation of the mungbean species, (b) the adaptation of specific mungbean cultivars, and (c) those characteristics of the mungbean plant influencing adaptation. The first 4 IMN's grew a total of 56 strains at 74 test sites located from  $2^{\circ}S$  to  $49^{\circ}N$  latitude on 4 continents. Problems such as photoperiod response of the mungbean and its inheritance, the identification of a local virus, and the inheritance of resistance to the local virus have been investigated further at Columbia. Missouri, as graduate thesis research. Data from the 4 IMN's have been published in University of Missouri, Agricultural Experiment Station Special Reports (3-6).

# PHOTOPERIOD AND TEMPERATURE RESPONSE IN NUNGBEAN

...

The IMN's demonstrated that mungbean strains differ in their photoperiod response when grown at different latitudes. When I visited the First IMN in Kalasin, Thailand, in 1972, all strains were flowering within 34-36 days after planting. At Los Baños, flowering ranged from 31-37 days. Yet, at Columbia the spread in flowering was from 43-78 days, and at Norden Manitoba, the spread was from 61-85 days. Similar observations were made in the Second, Third, and Fourth IMM's. In the short days of the lower latitudes, flowering is hastened and the spread in flowering among strains is compressed into a period of a few days in constrast to the wide spread in "days-to-flower" among strains in the long photoperiods of the higher latitudes. Bashandi, verifying this response in controlled environment chambers, obtained a delay in flowering as photoperiod was increased (2). The amount of delay differed among strains. One strain failed to flower within 180 days (16 hr photoperiod).

Temperature also affects days-to-flower, but at different locations the effects of temperature and the effects of photoperiod on flowering cannot be separated. To study the possible interactions of photoperiod and temperature, we grew 40 strains from the First and Second IMN's in photoperiod ranging from 12-16 hrs, and mean temperatures of  $18^{\circ}$ ,  $23^{\circ}$ , and  $28^{\circ}$ C (1). The 40 strains could be classified into 8 groups based on days-to-flower in the various photoperiod/temperature combinations. Groups 1-3 flowered in all photoperiod-temperature combinations.

<sup>a</sup>Scientific paper No. 795 of the Missouri Agricultural Experiment Station. This research was financed in part by the United States Agency for International Development.

tions, the groups differing only in the mean days required for flowering. Within a group, days-toflower was delayed by reducing temperatures or by increasing the length of the photoperiod, the effects being additive.

Strains in groups 5 and 6 failed to flower in 15 and 16 hr photoperiods. One of the strains in group 5 was the same strain that failed to flower for Bashandi.

Swidell studied the inheritance of photoperiod response and found that the difference in flowering of strains from groups 1 and 3 was inherited in a quantitative manner (8). The failure of a strain from group 5 to flower at long photoperiods was inherited as a single dominant gene, designated Ps. The effect of the Ps gene was not expressed when the mungbeans were grown in short photoperiods or in the field at Columbia. The Ps gene, therefore, would not be identified if the strains in group 5 (all of which originated in India) or their progenies, were to be grown in the short days of the low latitudes. This explains reports that the mungbeans in the IMN's were "short and early" when grown in the lower latitudes.

Some related observations have been made on temperature. Minimum mean temperature for productive growth of mungbean appears to be between  $20^{\circ}-22^{\circ}C$  with optimum mean temperatures in the range of  $28^{\circ}-30^{\circ}C$ , perhaps a little higher if moisture is adequate. Mungbeans are a short day, warm season crop. Little success was obtained with IMM's grown above  $40^{\circ}$  latitude, apparently due to the delay in flowering resulting from the long photoperiod or poor growth due to the cooler temperature. With short photoperiods and high mean temperatures, mungbeans flower within 30-40 days, and fit well into multiple cropping systems in the tropics throughout the year. In long photoperiods and low mean temperatures, flowering requires 50-80 days, varying with the strain and its photoperiod response de Under these conditions only à single crop may be grown within the frost-free period within the frost-free period

# DISEASES AND INSECTS IN RELATION TO VARIETY ADAPTATION

Diseases and insects are important factors in mungbean production and variety adaptation. The diseases most frequently encountered in the IMM's are shown in Table 1. Anthracnose and a bacterial digease (causal organisms unidentified) were reported from Palmira, Colombia.

<u>Powdery mildew</u>. Powdery mildew, reported in 18 of 74 nurseries, was not specific to any geographic area. At Columbia, it always developed late in the season after the start of flowering and pod set, and the effect on yield was minimal. However, if present early in the development of the plant, as was observed in Taiwan, yields may be drastically reduced or plants even killed. Differences in resistance were observed among strains, but none of the strains were highly resistant.

<u>Cercospora leaf spot</u>. Cercospora leaf spot was reported from 18 nurseries, always in Southeast Asia, except for Palmira, Colombia. The reduction in yield from Cercospora leaf spot depends upon how early in the life of the plant the infection occurs. A severe infection may result in almost total defoliation. As with powdery mildew, no highly resistant varieties were identified.

<u>Mungbean yellow mosaic virus</u>. MYMV is one of the more damaging diseases. Reported from 16 nurseries in Southeast Asia, Colombia, and Ethiopia, MYMV is most severe in the Pakistan-India area of South Asia. The ML-numbered strains from Ludhiana India, and Hybrid 45 used as a parent in the development of the ML strains, were the most

Table 1. Number of locations from which diseases were reported in the International Mungbean Nurseries

IMN	Nurseries	virus		porting presen		
	grown	(unidentified)	MYMV	Cercospora leaf spot	<sup>2</sup> c powdery mildew	<u> </u>
Second	11. 48. <b>10</b> . 14 19. <b>10</b> . 18 19. <b>18.</b> - 19. 1	anna Franzis Insertable a 1946 - Elektor Antonio, and 1947 - Elektor Albergan 1947 - Elektor Albergan 1947 - Elektor Albergan 1947 - September 1948 - Albergan 1949 - September 1948 - Albergan	an an Angel an Angel an Angel Angelan an Angel an Angel an Angel Angel an Angel an Angel an Angel	1	, and the second sec	2.1
Fourth	22	.5	5	7	8	
Total	74 *storag	មមាស់មនុស្ស ខ្លាំងនៅការក្រសិកា។ ៧(១។ទូមី (31,86) 20,0 មេះសា	staztistyristister States Age <b>31</b> 7 for	l belien en s	a stan e <b>n b</b> erender	

tolerant and productive at Ludhiana and Pantnagar, India, where the IMN's were exposed to severe and MYMV infections (Table 2).

Table 2. Yield of mungbean strains resistant to a

MYMV\_at:Ludhiana and Pantnagar; VIndia; 🔤

4th.IMN. and there are not start at the second

and the second				
Strain	Ludh rank	<u>iana</u> vield	est <u>eranko</u>	tnagar vield
<u></u>	et again thereit	-	an en en son a	•
· · · · ·	i da june samete Si sa katak	kg/ha	rak saran. Talahir	kg/ha
ML-5	1	900	(not	grown)
ML-1	2 N	589	1,2	666
Hybrid 45	3	449	4	233
ML-6	4 <sup>a</sup>	409	1,2	666

<sup>a</sup>At Ludhiana the 10 next highest yielding strains averaged only 44 kg/ha. Seventeen strains were either killed or so severely damaged that they were not harvested.

<u>Virus (unidentified)</u>. Unidentified viruses were observed more frequently than other diseases, having been reported in 31 of the 74 nurseries. Symptoms commonly reported were mosaic leaf crinkling, dwarfing, or flower abortion. It is not certain that a virus was actually involved at every location, or that the same virus or virus complexes were being observed. And differences in resistance ratings were generally slight.

<u>Cucumber Mosaic Virus</u>. At Columbia, the virus symptoms evident in many strains each have now been identified as a strain of cucumber mosaic virus (CMV-M) (7,9). The cowpea aphid, *Aphia* oraccivora, is a vector. CMV-M may be mechanically transmitted producing local lesions on resistant strains and mosaic in susceptible strains. A large number of mungbean strains are highly resistant to CMV-M. The resistance of strain M101 to CMV-M is inherited as a single dominant gene (9).

<u>Insects</u>. Little information was obtained on insect depredations in the IMN's. Attacks by white striped blister beetles were reported twice from Ethiopia but evidence of varietal resistance was slight. The bean shoot fly is extremely damaging in Southeast Asia, and was cited as the cause for failure in some of the nurseries even though no data were reported.

Root Knot Nematode. Damage caused by root knot nematodes was observed at Normal, Alabama at was Strains M339 and M408 were severely injured, but injury to others was slight. YIELD POTENTIAL AND PROBLEMS OF OBTAINING HIGH 64 YIELDS DEFINE THE STORE STORE STORE

The yield data (3,4,5,6) in the IMN's indicate that the mungbean has a potential for high yield, but high yields were seldom realized. Yield data were reported from 61 nurseries in which:

mean yields of 1000-1771 kg/ha were reported from 17 IMN's;

mean yields of 500-999 kg/ha were reported a from 30 IMN's; and

mean yields of less than 500 kg/ha were re-

The 5 highest mean yields were reported from Melka Werer, Ethiopia (2nd and 4th IMN's); Chiang Mai (3rd IMN); Melkassa, Ethiopia (1st IMN); and AVRDC in Taiwan (4th IMN). Other locations with mean yields above 1,000 kg/ha included Columbia, Missouri (1st IMN); Los Banos (2nd IMN); Stillwater, Oklahoma, (2nd and 4th IMN); Suphanburi, Thailand (3rd IMN); AVRDC (2nd IMN); Karaj, Iran (3rd and 4th IMN's); and Normal, Alabama (2nd IMN).

The diversity of these locations is evidence of wide adaptation but makes it difficult to identify specific climatic characteristics which favor mungbean production. A long period in which to set pods appears to be one condition associated with high yields. In 11 of the 14 locations in which yields exceeded 1000 kg/ha, the period from planting to harvest exceeded 90 days, and at 8 locations it exceeded 100 days. Generally, high yields were not obtained in locations where the crop was of short duration from short photoperiods or high temperatures. In northern latitudes, the growing season may be terminated by frost before a sufficient number of pods have been set to produce high yields on late flowering strains. Freedom from debilitating diseases or insect damage during the growing season is also important for high yields.

The highest yield was recorded in strain M409 from Peru, with a yield at Melka Werer, Ethiopia of 6907 kg/ha in the 4th IMN, and 3032 kg/ha in the 2nd IMN. Strain M1134 from Oklahoma yielded 5800 kg/ha at Melka Werer in the 4t IMN.: In Southeast Asia, M409 and M1134 yielded poorly. By contrast, M350 from Korea has consistently yielded well in Southeast Asia, although it seldom ranked first in yield at any particular location. Comparison of M350 and M409 at several locations in the 2nd, 3rd, and 4th IMN's are reported in Table 3. Factors contributing to the high yields in Ethiopia and Iran appear to be adequate irrigation, high light intensity, slightly cooler temperatures due to the higher elevations, and a minimum of disease damage. Under these conditions, M409 and M1135 which grow vigorously and flower late, produced

large plants and maintained their flowering and/y pod set over a long period.

Table 3. Yield rank of M350 and M409 in 2nd, 3rd, and 4th IMN yield trials.

Test location	Number of trials	<u>Yield rank</u> M350	among 12 s M409	
al set a Konzal kan al ang set ang set ang set	an and the	e erges etas.	ويواريني بالإلاق	
Philippines	eme <b>3</b> Back 2	99-99-11-6	30. 31 × 12.	
(orea			a	
[hailand/ 322	0.62 <b>7</b> 22 Asro			
Ethiopia	. 8	9	F 48 (476 <b>1</b> )	$M_{\rm e}^{\rm TM} = 1$
lran	. 3	11	2	
网络 的复数公司	a second states	tin administra	enter de la composition de la compositi	

Observations were made in some nurseries on the components of yield: pods/plant, seeds/pod, and seed weight. While pods/plant appear to be an important component, yield was also affected by plant proulation. The irregularity in stands made it virtually impossible to form valid conclusions from the data.

It is easier to document reasons for the low yields. Cooperators' comments included infertile soil; inadequate soil moisture; poor stands; lack of nodulation; inadequate population densities; sub-optimum temperatures; disease and insect injury; and damage from rain, windstorms, and typhoons. Low yields reported from so many locations indicated the need for intensive production research, as well as the utilization of better production practices insofar as they are known Many tests were planted on soils low in fertility and poor in structure and without fertilization or Rhisobium inoculation. Yields might have been improved with Rhizobium inoculum, but this did not seem practical. We are than 30

Plant populations were often too low, due to poor stands or to row spacings too wide for the size of plants that developed. Unfortunately, seed supplies were often insufficient to obtain optimum stands under adverse conditions. The 90 cm row-spacing most generally used was satisfactory at locations where plants grew large, but was too wide at locations where they did not. It would appear that higher populations may be needed at the low latitudes where short photoperiods and high temperature induce flowering in 30-40 days, as compared to the higher latitudes which may require 40-50 days. Since early flowering is desirable where mungbeans are to be grown in multiple cropping systems, comparisons of yields on a kg/ha/day basis might be more useful than comparisons on the basis of total yield. The effect MYMV on yields of different strains at Ludhiana, already cited, illustrates the need for disease and insect resistant strains if high yields are to be obtained consistently.

COMMUNICATION AMONGE MUNGBEAN (RESEARCHERS THROUGH ) THE IMN 2007 OF DEPENDENCE OF SECOND CONTRACT OF A CONTRACT O

In addition to the information collected on vield and adaptation of mungbeans, the IMN's served to develop communication among mungbean researc workers. Except for cooperation within India through the All-India Coordinated Pulse Project, and in Southeast Asia through SEARCA, there has been little communication or exchange of breeding materials among mungbean research workers in the past. The International Mungbean Nurseries provide a mechanism for exchanging superior germplasm among participants, and communication of information gleaned from a variety of environmental conditions. This Symposium is a culmination of efforts to obtain better communication among mungbean research workers. For it, the organizers are to be commended.

#### REFERENCES CITED

 Aggarwal, Vas D., and J.M. Poehlman. Effects of photoperiod and temperature on flowering in mungbean (*Vigna radiata* (L.) Wilczek). Euphytica 26(1977):207-219.

 Bashandi, Moheb M.H., and J.M. Poehlman. Photoperiod response in mungbean (Vigna radiata (L.) Wilczek). Euphytica 23(1974): 691-697.

- 3. Poehlman, J.M., et al. Performance of the first International Mungbean Nursery. Mo. Agr. Exp. Sta. Spec. Rep. 158, 1973.
- A second to be a second park a second second
- 5. Distance of the August of the Performance of the third International Mungbean Nursery. Mo.a. Agr. Exp. Star Spec. Rep. 180, 1975.
- 6. Control and a comparation of Performance of the fourth International Mungbean Nursery. More Agris Exp. State Special Rep. 191; 1976. Control and a second second
- 7. Purivirojkul, Watchara, and J.M. Poehlman. Injury in mungbean from natural infection with cucumber mosaic virus. Crop Sci. (in press), 1977.
- Swindell, R.E., and J.M. Poehlman. Inheritance of photoperiod response in mungbean (Vigna radiata (L.) Wilczek). Euphytica (submitted for publication), 1977.
- Sittiyos, Prathes. Identification and inheritance of resistance in mungbean to a strain of cucumber mosaic virus. Unpublished Ph.D. dissertation, University of Missouri, Columbia, 1977.

## Responses of Munabean to Sowing Date in Sarawak

Ng Thai Tsiung

INTRODUCTION

In Malaysia, soybean and groundnuts are the major grain legumes. Mungbean has never been established as a crop although its bean has traditionally been imported for local consumption, mainly for sprouting and confectionery.

In the Malaysian Borneo state of Sarawak, the Department of Agriculture stated an experimental program in 1975 to examine the potential of mungbean as a new grain legume. A wide range of mungbean cultivars have since been introduced from AVRDC for performance testing. Trials are also being conducted to find out the agronomic requirements of mungbean under our conditions.

This paper reports a preliminary study on the influence of sowing date on the performance of a Philippine mungbean cultivar, CES-55 (AVRDC 1387), one of the best cultivars identified from the four International Mungbean Nurseries we have so far conducted (1).

#### MATERIALS AND METHODS

The experiment was carried out at the Kebuloh Experimental Station (4°07'N; 113°57'E) on a loamy-clay soil, pH 6-7, derived from calcareous shale. After the usual field preparation, mungbean seed was sown without inoculation at a density of 100,000 plants/ha (50cm between and 20cm within rows). Sowing was carried out at the beginning of March, May, July, August, and September; 1976. Four replicated plots were sown each time in a randomized complete block design.

Each plot, measuring 21 m<sup>2</sup>, received an adequate supply of N-P-K fertilizers a day before sowing. Crops were grown under rainfed conditions, except during the first 10 days, when they were watered if necessary to promote rapid establishment.

The crop was grown for 70 days and, during the period, 4-5 destructive 10-plant samplings were taken at intervals varying from 10-15 days to follow changes in plant development. Plant height and the number of green and ripe pods were recorded. Plants were then dug up and separated into green leaves (laminae), dead leaves, stem including petioles and peduncles, green pods, ripe pods, and roots. These were oven-dried for dry matter determination.

Leaf area measurement was based on the area/dry weight relation of leaf disks to calculate the leaf area index (LAI) of the crop. Crop growth rate (CGR), relative growth rate (RGR),

net assimilation rate (NAR), and leaf area ratio (LAR) were calculated (2).

To estimate the total seed yield, plants in the central area of the plots, measuring 8 m<sup>2</sup>, were harvested on day 60 and 70. Seeds were sundried to a moisture content of 14% and weighed. Number of seeds/pod and 1000 seed weight were also recorded. Seed quality was rated visually.

Control of insect pests (using Dimethoate 40% EC) and hand-weeding were carried out when necessary. There was no chemical control for leaf spot caused by *Cercospora canescens*. Sever and September, mainly related to a faster rate ity of pest and disease damage to the crop was of leaf senescence. Changes in DM of vegetative assessed visually but not quantitatively scored.

**RESULTS AND DISCUSSION** 

Table 1 shows the growing seasons of different sowing. Climatic data suggest that in March and July, the initial establishment of the crop would be limited by deficient soil moisture if no supplementary water was given. Indeed, field observations indicated that July seedlings were very much stunted by inadequate water (shortage of field labor).

Irrespective of the month mungbean was sown, its phenology was similar: flowering occurred 33 days after sowing, ripening of bean pods was observed at day 51, and the crop matured by day 70. However, there were considerable differences in plant growth. The March and May sowings had the highest total dry matter production whereas subsequent sowings resulted in rather stunted growth (Table 2). Plant height serves as a good indicator of their differences (r= 0.985, P<0.01).

Figure 1 shows the pattern of changes with plant age in its accumulation of total and component dry matter. A common feature irrespective of sowing dates was that the total DM accumulation was relatively slow in the first 30 days (especially the first 20 days), then increased very rapidly once flowering and pod-setting had commenced (as indicated by arrows), attaining the maximum yield at day 60.

DM decreased after day 60 at a rate significantly different among the various sowing The most rapid decline occurred in May dates. plant parts with plant age generally followed the same pattern as the total DM yield.

Phasic changes in DM accumulation were examined by partition among the different plant parts (Table 3). The rapid increase in DM accumulation after flowering was largely attributed to the continued growth of the stem fraction and the fast-growing pods in particular. The pro-portion of total DM increase due to leaves decreased as the growth period advanced. The decline was particularly rapid after day 45 showing negative value in May, August, and September. The DM contribution by the roots was the smallest, generally decreasing in later growth periods.

An explanation of marked growth differences among the sowings cannot be based entirely on the climatic data. Although low rainfall relative to evaporative demand during July could largely account for the poor establishment and subsequent growth of the July sowing, the same was not true for that of March. That the March sowing was not adversely affected by poor water balance was

Table 1. Growing seasons of different mungbean sowings in relation to climatic conditions at Kebuloh Experimental Station; Sarawak, 1976.

Climatic element i sa norman providentes astronomic sentes	1001	1997 - 1997 - 1997 - 1997 - 1997 - 1997 - 1997 - 1997 - 1997 - 1997 - 1997 - 1997 - 1997 - 1997 - 1997 - 1997 -	11 <b>16</b> 14	12 19 <sup>m</sup> - 6	10.000	141 200	CH - Ga			2.2 gr (* 157.9)	og Byad≣ii
Rainfalls(mm): totices	-1615	180	40 13	3-2-166-	> 102	48	212	85	209	349-	295
Cpen-pan evaporation wm(mm)) yeb a construction yedd name evaluation Solar radiation (cal/cm²/day)	319	-7 10 7363 434	433 44	924200000 42000000 420000000000000000000	• (**** • ( <b>417</b> )	419	382	426	407	- <b>389</b> ( )	401
Justi dagagolavab hu bas qu geb osda Growing seasons bus avi	Jg at ⊎nem 2	्विस्तिक इत्यान् पि	!::		10 - 4 <u>14</u> - 10		et pel Galeria	Vitev ÷ Norik	ni serier Li se s	ادو آنهو حسن م	ana kata
an using a statu inst an using an ang ang ang ang ang ang ang ang an											
Measured by "RIMCO" self	-integr	ating	pyranome	ter.	•						
					· .						

Plant characters		March	May	 	July		Aug	Sept ***
Final plant height (cm)	n, 17	55.3a	53.0	a	41.5	b	46.4ab	46.6 ab
Seed yield (kg/ha)	 • . • .	.1161 a	585	.C	809	b	1091 a	955 ab
Dry matter yield <sup>b</sup> (kg/ha)	ξĹ.	3768 a	3567	a	1787	Ь	2211 b	2438 b
Harvest index	· . •	0.3ab	:0 <b>,</b> 1	l7 b	0.4	9a	0.5a	0.39ab
Ripe pods per@plant		29.7a	28.9	) a	20.6	<b>b</b> *.	23.9ab	23.1 ab
Seeds per pod	2.8	n.r.	n.r.		10.9	a	11.7a	10.6 a
1000 seed weight (g)		n.r.	39.7	/ c	65.5	a	62.5ab	52.5 b

Table 2. Influence of	sowing date on plant	characters of mungbean;	Sarawak, 1976.4
	10761	400 . Same & manufill the game	marker and Additional And Althout com

<sup> $\alpha$ </sup>Figures along each row not followed by the same letter differ significantly (P<0.05); n.r. = not recorded. <sup>D</sup>Maximum yield recorded on day 60. <sup>O</sup>Calculated as seed yield (sun-dried basis) over maximum whole plant dry matter yield.

probably due to the adequate supply of stored soil moisture carried over from the preceeding monsoon months. The favorable water balance during the growing seasons of August and September, however, did not result in vigorous plant growth. Field observations indicated that the intensity of *Cercospora canescens* increased with each successive sowing causing severe loss of leaves. Leaf spots were found even in the early seedling stage of the September sowing. It therefore appears that poorer plant growth in sowings later than May was essentially related to the increased severity of *Cercospora* which reduced LAI. Data in Table 4 show that the maximum LAI attained was indeed lower for sowings ater May. Regression of calculated CGR on LAI showed a significant positive linear correlation (r=0.966, P<0.001).

The importance of leaf area was further evidenced from the analysis of growth parameters. Figure 2 plots the changes of RGR and its component determinants, NAR and LAR, with plant age

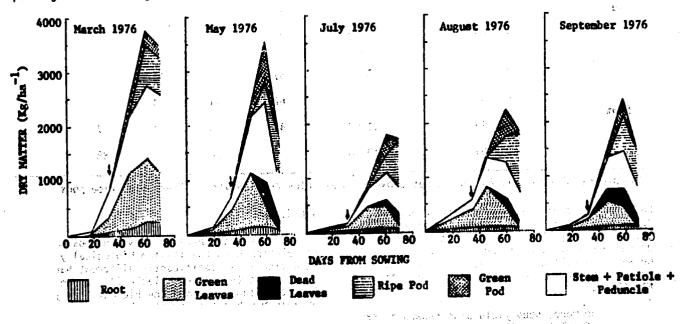


Fig. T. Changes with time in the pattern of dry matter accumulation of mungbean sown on different dates (arrows indicate the date of flowering).

	Growth period	Total DM <sup>a</sup>		Total inc	rease due	to	
Sowing date	And (days)	increase	Teaves <sup>D</sup>	stem	ΓΟΟΣ	pods	
an a	(1)分钟 (1)	g		7			
	<b>. 18</b> 2 - 182	0.52	69	23	8	<b></b>	
	18 - 32 and	8.02	-57	35	8	0	
larch	<b>332 - 47</b> <sup>3</sup>	15.37	30	50	5	15	
ð, þí	47 - 60	13.77	13	25	8	54	
÷	0 - 20	1.28	70	23	7	0	
tani tani tani ≭an	20 - 34	6.00	52	39	9	0	
May	34 - 48	16.95	34	48	5	13	
	48 - 59	11.44	-15	35	2	78	
nga tarta <sup>an</sup> anata 19 ≈ k	0 = 32	1.65	64	24	12	0	
na na harana Aratar	32 - 46	6.51	45	43	8	4	
July	46 - 61	6.72	. 8	21	2	68	
т. ст. с <u>у</u> на на	0 - 35	5.83	56	34	10	0	
Aug	35 - 45	8,16	49	41	3	7	
i est.	45 - 60	8.12	-27	16	1	110	
	0 - 18	0.81	61	28	11	0	
_	18 - 32	2.17	62	34	4	0	
Sept	32 - 46	11.02	46	43	4	7	
	46 - 59	10.38	- 4	Š 14	2	88	

Table 3. Total dry matter increase/plant and its partitioning among plant fractions at various growth periods of mungbean sown of different dates; Sarawak, 1976.

<sup>a</sup>DM decreased after day 60, hence not shown. <sup>b</sup>Green plus dead leaves. <sup>o</sup>Green plus ripe pods.

based on the pooled data of different sowing yi dates as given in Table 4. RGR was found to increase from day 15 to a peak at day 25, then decrease rapidly thereafter. The decrease in RGR between day 25 and day 55, for instance, was due to a faster rate of decline in LAR (56%) than in NAR (36%).

Furthermore, seed yield also showed a strong positive correlation with the maximum LAI (r=0.925, P<0.01). All this evidence suggests that the source is limiting for maximum biological and seed

#### yield. 🖉

Seed yield generally showed no positive correlation with the maximum biological yield resulting in a significantly different harvest index among the sowings (Table 2). March and August sowings recorded the highest seed yield whereas May had the lowest. Sowing later than Muy had significantly smaller numbers of pods/ plant. There were, however, no significant sowing date differences in the number of seeds/pod. Unfortunately, the number of seeds/pod for March

owing date	Growth period	LAI <sup>a</sup>	CGR	RGR	NAR	LAR
3	days	•	(g/m²/day)	(g/g/day)	(g/dm²/day)	(dm²/g)
	0 - 18	0.08	0.29	0.092	0.078	1.18
	18 - 32	1.03	5.73	0.200	0.157	1.27
March	32 - 47	2.01	10.25	0.069	0.070	0.99
	47 - 60	2.39	10.59	0.035	0.048	0.73
	60 - 70	1.92	-2.84	-0.008	-0.013	0.61
	0 - 20	0.18	0.64	0.128	0.101	1.27
	20 - 34	0.84	0.84	0.124	0.100	1.24
May	34 - 48	2.03	12.11	0.086	0.090	0.96
·	48 - 59	0.73	10.40	0.035	0.082	0.43
	59 - 69	0.00	-17.76	-0.069	-1.136	0.06
	0 - 32	0.22	0.51	0.088	0.073	1.20
	32 - 46	0.83	4.65	0.114	0.102	1.12
July	46 - 61	0.83	6.48	0.052	0.091	0.57
	61 - 70	0.18	-0.46	-0.003	-0.011	-0.27
	0 35	0.68	.1.67	0.116	0.103	1.13
	35 - 45	1.50	8.16	0.088	0.079	1.11
August	45 - 60	0.85	5.41	0.031	0.047	0.66
	60 - 70	0.12	-4.03	-0.020	-0.109	0.18
	0 - 18	0.10	0.45	0.116	0.103	1.13
	18 - 32	0.38	1.55	0.093	0.073	1.27
September	32 - 46	1.03	7.87	0.111	0.118	0.94
	46 - 59	0.69	7.98	0.043	0.094	0.46
	59 - 69	0.08	-9.62	-0,050	-0.337	0.15

Table 4. Changes with time of growth parameters of mungbean sown on different dates; Sarawak, 1976.

 $\overline{a}$ As at the end of each respective growth period.

and May was not recorded, but observations showed that most of the pods were not properly filled in the May sowing resulting in a smaller number of seeds/pod. This was mainly caused by insect pest damage; the major pests being the sucking bugs (Riptortus lineari and Dysdercus spp) and podborers (Euchrysops cnejus, Maruca testatulis, and Lampides spp.).

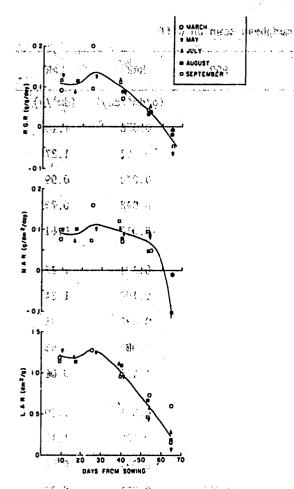


Fig. 2. Changes with time of RGR, NAR, and LAR of mungbean (pooled data from different dowings); Sarawak, 1976.

The 1000 seed weight of the May sowing was also significantly lower than that of later sowings. Both this parameter and poor pod-shelling appeared to provide likely explanations.

The May, and to some extent the March, sowings had the highest proportion of shrivelled, malformed seeds, obviously due to pest damage. The best quality seed was harvested in July and August. Differences in seed quality suggest the possibility of seasonal fluctuations in the insect populations. Quantitative assessment of the pest population dynamics and the actual pod damage done deserve further study.

The major conclusion from this preliminary study is that, under the current experimental conditions, August appears to be the best sowing month. A high yield of good quality seed was harvested. Also, there seems to be a greater efficiency in the partit may of dry matter for seed production as is suggested by high harvest index. It should, however, be stressed that the definition of best sowing time is only tentative and needs confirmation by replicating field trials over several seasons, in more locations, and with more cultivars.

**REFERENCES CITED** 

. .

- Ng. T.T., et al. Performance of mungbean cultivars in Sarawak. Mal. Agr. J. (Under submission).
- Watson, D.J. The dependence of net assimilation rate on leaf area index. Adv. Agron. 22(1952):37-54.

D.F. BEECH AND I.M. WOOD are Experimental Officer and Frincipal Research Scientist, respectively, CSIRO, Division of Tropical Crops and Pastures, St. Lucia, Queensland, Australia

# Evaluation of Mungbean under Irrigation in Northern Australia

D.F. Beech & I.M. Wood

#### INTRODUCTION

Mungbeans (black and green gram) are a relatively new crop in Northern Australia and research is its very early stages. Initial studies were carried out under rainfed conditions but recent research has been with irrigation. Dry land studies have been made at Katherine Research Station in Northern Australia (lat. 14.3°S long. 132.3°E), and irrigated studies at Kimberley Research Station, Kununurra, in Western Australia (lat. 15.7°S long. 128.7°E).

The climate of Northern Australia is tropical monsoonal with 2 well defined seasons-- a wet season which extends from mid-November to March and a dry season which extends from April to November. The annual rainfall at Katherine is 900 mm and at Kununurra, 770 mm. Distribution of rainfall at Kununurra and the mean monthly maximum and minimum temperatures are shown in Figure 1.

Eight experiments between 1971-1975 compared a limited range of 10 accessions from Missouri with 2 local green gram cultivars. Recent work has studied the phenology, growth habit, and yield of 183 genotypes from a wide range of countries. Some studies examined the use of the defoliation treatments to assist harvesting.

#### PRELIMINARY EXPERIMENTS

Early studies at Katherine during 1948-54 showed moderate yields under dryland conditions. with black gram outyielding green gram. The grain yield for the best black gram cultivar, Regur, was 878 kg/ha over a 4-year period; the best green gram was CPI 11013, which gave a mean yield of 843 kg/ha over 5 seasons.

Under dryland conditions, the potential for mungbean is limited to a planting period of December-January. However, under irrigation the potential growing period is much longer. All Studies since the initial work have concentrated on growing mungbeans under irrigation at Kununurra with a range of sowing dates.

The grain yield of range of Missouri accessions and 2 standard cultivars are given in Table 1. The December 13 sowing made the best growth and had the highest potential yield but considerable losses occurred following rain at maturity which caused the seeds to sprout in the pods. The cultivars, Berken, M115, and M68, were the least affected but grain quality was poor. Seed maturation for the February sowing occurred during the early dry season when temperatures were still high. This gave higher grain yields than the March sowing which matured

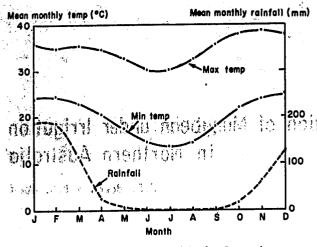




Table 1: Effect of date of sowing on grain yield coff: 10 mungbean cultivars sown at Kimberley Research Station during the 1971-72 wet season.

te antesta	ene der 1	Sowing date	1. <b>1</b> 1. 1.1
Cultivar (	Dec 13	Feb 1	Mar 21
		- kg/ha	
M86	984 (s. )	1326	648
M1150 9.0 m	952	1089	281
Berken <sup>a</sup>	938	1323	622
M758	794	871	605
M75 <sup>01319003</sup>	732	837	326
M15 <sup>4</sup> • 2153	703	660	364
L.C.C. <sup>a</sup>	601	468	924
- M490AE . 192011	61 6 <b>417</b> i -	ias∓ ∺ <b>493</b> % iao	∋# 5 <b>196</b> ¦≎ tor
38 89 M49	() 50 년 1994 <b>394</b>	5- 9 - 0 <b>8</b> 0 0-1 <b>316</b>	597
		5 5 5 7 <b>451</b> - 9763+ 5 1996 - 1997 - 1997 - 1997 - 1997 - 1997 - 1997 - 1997 - 1997 - 1997 - 1997 - 1997 - 1997 - 1997 - 1997 - 1997	
LSD (P=0.05)	ga od konsta Michigada Staturation and	off beach ate:xx:CV356) a	Aytow (E. 17. 181 - mili (E. 18. 191 - Statisticae av
aLocal cultiv	ars. and we a	计分词 臺標 為	अस्य विविधि ।

during the coldest period of the year. The cultivars, M49 and L.C.C.; were exceptions and their highest yield was obtained from the March sowing.

During the 1972-73 wet and 1973 dry seasons, Berken, M75, M758, and M15, were sown in a date of sowing experiment. Plant characteristics and grain yield were recorded and the data for cultivar M15, which is typical of the results obtained, are given in Table 2.

Plant height, which is an important characteristic for mechanized harvesting, decreased with each successive sowing from the first to the last. This was largely associated with a decrease in the number of nodes on the main stem. There was a slight decrease in the inter-node length with delay in sowing range from 4.4 cm in the last sowing. The number of pods/plant was highest in the first sowing and subsequently declined rapidly. The high pod number/plant in the first sowing is not reflected in the grain yield due to heavy rain just prior to harvest which caused severe losses. Estimated potential yield in this sowing was 1700 kg/ha. The later sowings gave progressively lower yields due to fewer seeds/pod and, to some extent, smaller seed. The increase in seed size in the May 29 sowing was possibly due to the warmer temperatures experienced in August during the grain-filling stage.

EFFECT OF TIME OF SOWING ON PHENOLOGY, YIELD, AND GRAIN WEIGHT OF A WIDE RANGE OF CULTIVARS

In 1975, a collection of 183 genotypes was screened at Kimberly Research Station in a wet (Jan 31) and a dry (Apr 20) season sowing. The collection included 120 genotypes of green gram and 63 of black gram. Plots comprised 2 rows sown in 1½ m raised beds. Data on yield, grain size, plant type, phenology level of dehiscence, and susceptibility were recorded for 168 of the 183 genotypes.

A comparison of the distribution of periods from sowing to first flower is illustrated in Figure 2. Generally, the period from sowing to first flower was shorter for the wet season than for the dry probably as a result of the higher temperatures during the former. The pattern of response was generally similar in the 2 sowings but genotypes showed a differential response which suggests that photoperiod or temperature is involved. Most of the genotypes commenced to flower in less than 45 days in both sowings, and there is only a limited number which are laterflowering.

The relationship between the data for the 2 sowings are shown in Table 3. There is a significant correlation with the exception of days to maturity. When compared with the January sowing, the genotypes in the April sowing generally took more days to flower and reach maturity.

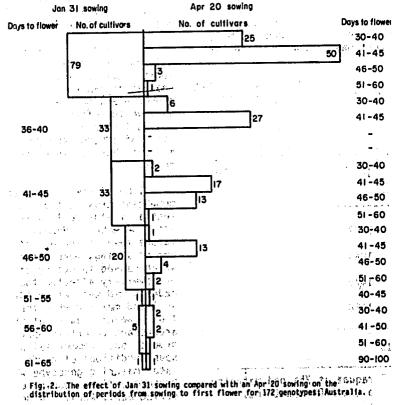
nongenere steenen van steenen steenen. Nongenere steenen steen Nongenere steenen steen	a V P Hel			Sowing date	icontration, August	
hanne eine sterne Stelle eine eine sterne	Dec 20		Jan 27	March 22	May 5	May 29
Plant height (cm)			69.8	52 <b>.</b> 0	47.0	44.8
Number of nodes on main stem		14	13.8	9.8		8.0
Number of pods/plant	32.2	×.	18.1	9.2	11.0	9.6
Yjeld (kg/ha).	587.0	<b>'</b> \$	954.0	475.0	299.0	158.0
100 seed wt (g)	-		6.27	5.98	5.36	5.82

Table 2. Effect of date of sowing on plant growth and grain yield of cv. M15 during 1972-73 wetsand and 1973 dry seasons; Australia and the seasons and the seasons of the

This is possibly due to lower dry season tempera-tures (Fig. 1). The other plant attributes were lower in the April sowing. 6.1

The highest yielding cultivar in the January sowing was CPI 60823 (V. radiata/India) with a yield of 3980 kg/ha; in the April sowing CPI 30759 (V. radiata/Burma) gave the best yield of

3650 kg/ha. In the January sowing the 100 seed weights ranged from 2.10 g for CPI 60825 (V. radi-ata/India) to 6.45 g for CPI 40704 (V. radiata/ U.S.A.). In the April sowing, seed size ranged from 2.01 g for CPI 29976 (V. radiata/Bangladesh) to 6.73 g for CPI 36088 (V. radiata/China). Crude protein content ranged from 24.6% for CPI 29642 (V. radiata/Thailand) to 32.6% for CPI 30755 (V.



the wet season (S <sub>1</sub> ) and dry season (S <sub>2</sub> ) sowings of the mungbean genotype col- lection; Australia.								
Attribution	Regression	Correlation coefficient (r = )						
Days to flower	S₂=38.02+0.133S1	0.270*						
Days to maturity	S <sub>2</sub> =94.29+0.030S1	0.072 <sup>n.s.</sup>						
Plant height (cm)	S2=19.52+0.295S1	0.601**						
Yield (kg/ha)	S2=540.7+0.358S1	0.482**						
100 seed wt (g)	S <sub>2</sub> =1.145+0.735S <sub>1</sub>	0.760**						

Table 3 Relationships of various attributes for

radiata/Burma) in the January sowing, and from 26.2% for CPI 20144 (V. mango/India) to 33.2% for CPI 27413 (V. radiata/Trinidad) in the April sowing.

1339-6

## EFFECT OF DEFOLIATION ON YIELD

BABY SBI ART DRIVER

1. S. H. 1.

Sec. 21

One of the problems associated with growing mungbeans on heavy black soils under irrigation is that the crop often fails to shed its leaves at maturity. This leads to problems with mechanical harvesting giving a poorly cleaned sample with a high moisture content which tends to mold. A defoliation experiment was conducted using the

Table 4. Effects of the desiccant Paraquat on the grain yields of mungbean cv. Berken; Australia.

	9	Stage of_po	d maturity <sup>a</sup>	
Treatment	Feb 50%	2 sowing 100%	Apr 27 50%	sowing 100%
<i>l</i> /ha			kg/ha	
nil	2090	2167	1652	1833
0.7	1319	1844	1591	1786
1.4	1175	* 1475	1092	1972
2.8	1103	de <b>1628</b>	1355	1859
LSD P=0.05			44	1*

The application of Paraquat at 75% pod maturity gave similar results to the 100% treatment.

dessicant paraquat at 4 rates at 3 stages of maturity (when 50, 75, and 100% of the pods were mature). The experiment was conducted on one crop sown in the wet and another sown in the dry season.

Applications made at the 50% mature pod stage significantly reduced grain yields (Table 4). A further decrease occurred as the rates of application were increased. Application at the 75% mature pod stage gave a slight but non-significant decrease in grain yield. Germination percentages were determined on the seed harvested before and after the applications. The various treatments had no effect on the germination level which averaged 94%.

## CONCLUSIONS

Under the irrigated conditions of northern Australia, the ideal genotype would be one which, in both wet and dry season sowings, gave yields above 2000 kg/ha, plants taller than 50 cm, and with a 100 seed weight greater than 5 g. Analysis of the data showed that none of the cultivars in our collection meets these criteria. Details for those genotypes which came closest are given in Table 5. Our data show that there are considerable genetic variations among those characters of importance for mechanized production in northern Australia. We propose to extend our collection and, after further testing, to assess genetic variation and heritability to provide information for a breeding program.

In our early experiments, the mungbeans were all sown in single rows on ridges 75 or 100 cm apart. Our observations on plant growth suggest that an increase in yield could be achieved with higher plant populations. In the 1973-74 wet season, we therefore changed our cultural practice, sowing 4 rows on  $1\frac{1}{2}$  m wide raised beds. Populations of 300,000-400,000 plants/ha were obtained and this has led to higher yields in later experiments.

Time of sowing studies show that generally mungbeans grow best during the wet season and potential yields decline as sowing date is delayed after December. However, the December sowings mature towards the end of the wet season. A number of sowings were affected by rain at maturity which caused sprouting of the seeds in the pods, or adversely affected the grain color. Sowings made in mid-wet season (Jan or early Feb) grew well and matured when the risk of rainfall was low. However, sowing at this time would be a hazardous and uncertain operation for commercial production. Commercial production under the monsoon conditions of northern Australia needs a later maturing genotype which can be sown during December, flower during early March, and mature during early April. A genotype with a short-day

photoperiod response at 12 hrs would greatly assist in meeting these requirements.

Cultivar	Cultivar Species <sup>4</sup>		in yield S <sub>2</sub>	$\frac{100 \text{ seed.wt}}{S_1} \qquad \frac{\text{Plant ht}}{S_2} \qquad \frac{S_2}{S_1} \qquad \frac{S_2}{S_2}$				Origin
	et (1995) of the		kg/ha		g		CM	
17588	M	3270	2640	4.78	4.58	50	45	Mauritius
21042	R	3480	2350	4.47	4.33	30	45	India
27073	M	2720	2010	4.64	4.00	50	55	India
29219	R	2830	1240	4.68	4.74	100	50	Philippines
29928	R	2800	2570	3.25	3.32	60	50	Pakistan
60814	R	2850	1130	5.80	5.80	40	30	India

Table 5. Characteristics of most promising genotypes from a genotype screening trial conducted at Kimberley Research Station during the 1975 wet season (S1) and 1975 dry season (S2); Australia.

<sup>a</sup>R = V. radiata. M = V. mungo.



H.F. CHIN AND OTHMAN YAACOB are from the Agronomy Department, Universiti Pertanian Malaysia, Selangor, Malaysia

## Short Term Storage of Different Quality Munabean Seeds

H.F. Chin and Othman Yaacob

## INTRODUCTION.

The tropical environment is generally unsuitable for storing grain legume seeds because of high temperatures, high relative humidity, and excessive rainfall. Mechanization in seed production, processing, and storage facilities are normally lacking in the developing countrie where most mungbean seeds are grown. Consequently, seeds for storage are variable in quality and not properly stored.

The main objectives of seed storage are to maintain seed viability and vigor for planting, and ensure the stored products are suitable for consumption and not damaged by insects and microflora. Many methods and techniques are available for these purposes. Among these, however, the use of insecticides may have deleterious effects. Paradichlorbenzene has been found to greatly reduce germination, though with widely different effect on different genera (3). Fungicides also influence seed life by depressing germination. In seeds for human consumption, insecticides and fungicides are not applicable; natural protectants such as peanut oil have been used. AVRDC (1) reported both peanut and soybean oil suppressed weevil reproduction in stored mungbean when used at rates ranging from 1-3 ml/kg of seed, and these treatments do not interfere with germination rates.

In this experiment preventive measures are considered, such as proper drying and storage to maintain seed viability an vigour, at the same time ensuring that the mungbean seeds are still consumable and good for sprouts.

## MATERIALS AND METHODS

This storage experiment was carried out using a local glossy variety of mungbean seed. Seeds were sun-dried immediately after harvest. Moisture content was tested according to ISTA rules (4). At intervals, samples were tested and batches of seeds were taken at 7.8, 9.7, and 11.9% moisture levels.

Four replications of .45kg seed samples at each moisture level were placed in 4 glass motiles sealed with rubber caps. A similar number of replications were kept in 0.18 mm polystyrene bags. These 2 types of containers were kept at 2 different storage temperatures; one being at ambient room temperatures  $(26^{\circ} + 3^{\circ}C)$  and the other at aircondition temperature  $(20^{\circ} + 1^{\circ}C)$ . Prior to storage, freshly harvested seeds were tested for their germinability and subcequently seeds were sampled and taken for germination tests according to the ISTA rules at monthly intervals over a period of 3 months. This short period is chosen because it, is the normal period for carry-over seeds to enable a farmer practicing crop rotation to keep and use his own seeds.

<u>Germination Test</u>. Four hundred seeds were sampled for each treatment and planted in boxes of sterilized sand in 8 replications at  $26^{\circ} + 3^{\circ}$ C. Germination counts were taken on the 4th and 7th day after planting. To give the percentage germination, the number of hard seeds were recorded after the final count.

<u>Vigor Tests</u>. The vigor of seeds was determined by 2 methods: - (a) The speed of germination method used by Baskin (2) was carried out simultaneously with the ordinary germination test. A predetermined shoot length of 4 cm was selected as a value for counting seedlings. Seedlings exceeding 4 cm were to be counted 3 days after The number of seedlings counted each planting. day (from 3rd to 7th day) was multiplied by the reciprocal of that day. The higher the value, the more vigorous are the seeds with 100 as maximum. (b) The seedling growth rate test was used to determine the seed vigor as calculated by dry weight of the seedlings after the germination test (7 days). For dry weight calculations, the shoots and roots were separated and dried apart at  $150^{\rm O}{\rm C}$ for 24 hrs. The heavier the seedlings, the higher the seedling vigor.

## RESULTS AND DISCUSSION

For the short term storage of mungbeans, our results indicate a simple storage method. The method involves drying seeds to moisture contents ranging from 8-12%, and storing them in either

sealed glass bottles or polythene bags. At 26°C, they can remain 3 months without deterioration. There were no significant differences in germination percentage after storage of 1-3 months. Also, the type of sealed containers did not affect germination as shown in Table 1.

The results of the germination test of freshly harvested seeds indicated the presence of a higher percentage of hard seeds, which was reflected in the lower average germination percentage of 86%. After a storage period of 1-3 months, the percentage germination increased due to a reduction in the number of hard seeds, which could be an after-ripening effect. The slight variation in the djurnal temperature of those in storage at  $26^{\circ} + 3^{\circ}$ C may play a part in decreasing the number of hard seeds. Daily alternating temperatures cause a fracturing of the impermeable coat at the strophiole allowing moisture. penetration (6). The rate at which softening takes place depends on species, stage of maturation of seeds, and the maximum temperature of the daily fluctuation to which seeds are exposed. Those seeds stored at  $26^{\circ} \pm 3^{\circ}$ C generally germinated more readily than those at  $20^{\circ} + 1^{\circ}C$ ; also in the third month of storage the percentage of hard seeds was reduced nearly to zero (Table 2).

The same trend was observed in vigor; there was no significant difference in vigor index between treatments as shown in the speed of germination or by the total dry matter of seedlings in Table 2 and Table 3, respectively.

At both storage temperatures, when seeds are dried to below 12% moisture content, there seems to be no deleterious effect on germination and seedling vigor. However, freshly harvested seeds

Table 1. Percentage germination of mungbean seeds at moisture content (M.C.) 7.8, 9.7, and 11.9%; stored in glass bottles and polythene bags at  $20^{\circ}$  and  $26^{\circ}$ C; Malaysia.

M.C. Marshall	11.9		.C.	9.7% N	M.C.	7.8%	period	Storage
bags ( ) All (	ttle	ЬС	bags	bottle	bags	bottle	5	(month
			<sup>0</sup> <u>+</u> 1 <sup>0</sup> C	Storage at 20				
92	93	,	97	94	96	96 <sup>&gt;</sup> *	, a	1
94 <sup>5</sup>	95	ste <sup>2</sup>	95	·99	93 <sup>570</sup>	97		2
95 <sup>5</sup>	96	į ir	97 <sup></sup>	<b>`</b> °99	<b>97</b>	98 <sup>°%</sup>	* 1. •	3
			° <u>+</u> °3°C°	Storage at 26				
961	96	86	<b>96</b> (#	<b>»98</b>	<b>96</b> 20	<b>98</b> 50	03	1
985	99	46	96 BB	S <b>97</b>	97 <i>7</i> (	<b>97</b> 89	港位	2
98.	97	£¢.	99 28	<del>3</del> 97	<b>96</b> 3g	97@9	2P	3

Table 2. Percentage of hard seeds found in freshly harvested mungbean seeds and those , after 1,2, and 3 months storage: Malaysia.

Period after harvest % hard seeds un 0 (freshly harvested) 8-12 0.701 2-8 2 mo. wert der eine man oder eine <sup>11</sup>-5 🗄 👾 . Joards extraction 0- 2 

did not germinate as readily as those after storage.

. ....

On examination at monthly intervals, weevils and fungus were both absent from the seeds. This could be due to proper cleaning and drying prior to storage in sealed containers. In the tropics, insect pest damage is a serious problem, as many insects breed continuously and generations overlap (5). Drying seeds to below 12% is fairly safe preventive measure to control insects.

In conclusion, results from this experiment show that it is practical to store mungbean seeds properly dried to a moisture level below 12% and in sealed polythene bags for at least 3 months

 $26^{\circ} + 3^{\circ}$ C: Airconditioned rooms or the addition of pesticides are not necessary. Therefore this method is suitable for storing seeds both as planting material and for consumption as sprouts.

REFERENCES CITED the the ex

1. Asian Vegetable Research and Development Center. Mungbean Report for 1975. Shanhua, Taiwan, Republic of China, 1976.

the set

- 2. Baskin, C.C. Glutamic acid decarboxylase activity (GADA) and seedling growth measurements as tests for seed quality. Processings 1969 short course for seedsmen. Seed Technology Laboratory, State College, Mississippi, p 59-63.
- 3. Day, A.D. and R. K. Thompson. Some effects of paradichlorbenze, napthalene, DDT and Ceresan on the germination of field crop seeds. Agron. J. 57(1965):321-322.
- 4. International Seed Testing Association. International Rules for Seed Testing. Seed Sci. & Tech. 4(1976)1.
- 5. Kirkpatrick, T.W. Insect life in the tropics. London: Longmans, 1957.
- 6. Quinlivan, B.J. The relationship between temperature fluctuations and the softening of harc seeds of some legume species. Aust. J. Agr. Res. 17(1966):625-631.

torage period	7.8%		9.7% M		11.9% M	.C.
(months)	bottle	bags	bottle	bags	bottle,	bags
n in the second s			, Ștorag	e_at 20 <sup>0</sup> C		
1,39	93	<b>88</b> др	· 93	87	88	86
2 <sub>50</sub>	<sub>62</sub> 90	<b>87</b> 🚉	- <mark>92</mark>	88:	<b>91</b>	92
3.0	ae 93	96 👾	. 94	90	90 <sub>84</sub>	91
n methodysztantór a sza	्रिया के स्वारं के स - पूर्व के प्रारं के प्रारं कर प्रारं के स्वारं के स - र		Ştorag	e_at_26 <sup>0</sup> C		
196	39 93	90 àF	<sup>8</sup> 94	9329	92 <sup>80</sup>	89
2	<sup>00</sup> 96	93 👌	92	93 <sup>70</sup>	9679	95
310	<b>16 93</b>	89 🖓	96	96 <sup>3</sup> 0	9678	95

Table 3. The vigor index (speed of germination) of different quality mungbean seeds of 7.8, 9.7, and 11.9% moisture content stored in glass bottles and polythene bags after 1,2, and 3 months storage at  $20^{\circ} \pm 1^{\circ}$ C and  $26^{\circ} \pm 3^{\circ}$ C; Malaysia. 

W.T. HERRERA, H.G. ZANDSTRA, AND S.P. LIBOON are Senior Research Assistant, Head, and Research Assistant, respectively, Multiple Cropping Department, Cropping Systems Program, IRRI, Los Baños, Laguna, Philippines

## The Management of Mungbean in **Rice-Based Cropping Systems**

W.T. Herrera, H.G. Zandstra, and S.P. Liboon

## INTRODUCTION

The IRRI Cropping Systems Program works at 3 sites in the Philippines - in Pangasinan, Iloilo, and Batangas provinces - based on their soil characteristics, rainfall patterns, and present cropping intensity. In those sites mungbean is important in the existing cropping systems (Table 1). مورقون فالمتحدي المح

Mungbean in the Philippines is either row-planted or broadcast in the non-irrigated areas after rice, and uses residual soil moisture. Yields during the last 10 years averaged about 0.5 t/ha, or 50% of the yields realized in farmer-managed fields at 15 sites in Batangas during a 2-year period where farmers used the best available technology (7). The differences in yield may be due to management, variability of rainfall, pests, or varietal responses to envi-ronmental changes. They illustrate the crop's potential, and the need to study crop-environment interactions and crop management methods.

## MUNGBEANS IN THE LOWLAND RICE-BASED CROPPING SYSTEMS

The mungbean is an ideal crop to follow rice in the lowland rice-based cropping systems (2). It is relatively drought tolerant, and performs fairly well in soils with poor structure. It requires a low nitrogen input because of its nitrogen-fixing ability. Fertilizer response trials in 12 sites in Batangas showed a lack of mungbean response to applied nitrogen even at the high rate of 100 kg/ha (1,3).

Rice is normally grown during the periods of heavy rain, followed by upland crops to extend the growing period into the dry season. Rice and mungbean have converse environmental requirements and do not compete for the same environmental niche. Figure 1 illustrates a rice-mungbean cropping pattern. The rice is without critical stress from June-November during the monsoon season, and the potential time for mungbean production is from late October to January under conditions of low rainfall but high light intensities.

The period for sowing mungbeans after rice depends on the timing of the rains and the rice harvest. Most plantings are usually from November through January, after an average 40-days turnaround period between rice and mungbean. Minimum tillage can reduce turnaround time by half (4).

Early rice varieties and early rice establishment techniques allow earlier harvest of the rice, hence providing better planting options for the mungbean. Mungbean production thus moves .

## Table 1. Traditional cropping patterns involving mungbeans (mb) in 3 rice-based provinces of the Philippines, 1976.

Upland rainfed	Lowlan	nd rainfed
Batangas	Pangasinan	110110
Rice-mb (i) BBC())(1); Corn-mb 2(11912/2) Rice+corn-mb	Rice-mb, Corn-rice-mb COCC	Rice-mb Rice-mb+cowpea
Cowpea-mb		e star
Eggplant-mb		
Bitter gourd-mb		

into a better soil moisture regime. Improved moisture allows more complete tillage and better crop establishment methods (e.g., seeding in rows rather than broadcasting), and also allows the mungbean to escape insect and powdery mildew build-up, which normally is more serious at the beginning of the dry season.

The shift to earlier mungbean planting, however; adds the risk of high soil moisture injury. Lower light intensities and higher rainfall may depress yields and impair the harvest quality. The attempt to escape powdery mildew exposes the crop to Cercospora leaf spot and damping-off.

## MUNGBEAN RESPONSES

Response to environment

Mungbean yields vary considerably for different planting dates at the same site (1,7). These effects were considered mainly the result of rainfall during the crop's growth (Fig. 2). However, data indicated that the reducing effect of rainfall becomes a major determinant only when it causes waterlogging. A 60-cm deep soil profile, for instance, would need about 300 mm of rain to become saturated. With evaporation losses of 260 mm for a 65-day mungbean variety, waterlogging may not seriously occur in fields that receive less than 700 mm of rain during the 65 days. Since the results in Figure 3 were from a site in Batangas with well-drained soil, we sought an alternative explanation.

An analysis of monthly planting of rainfed CES 55 mungbean at IRRI showed that yields de creased from July, reached a minimum in October, and slowly increased in November and December. The low yields toward the month of October do not appear due to rainfall (Fig. 3). Rather, solar radiation seems to be the stronger yield determinant (Fig. 4).

Changes in the crop phenology were recorded during monthly plantings of CES 55. Because the plantings were not irrigated, the dates of flower initiation, 100% flowering, and first priming  $^{m a}$ 

<sup>a</sup>Data of flower initiation - determined upon dissection by the appearance of a raceme enclosed in a bract-like structure on the youngest leaf.

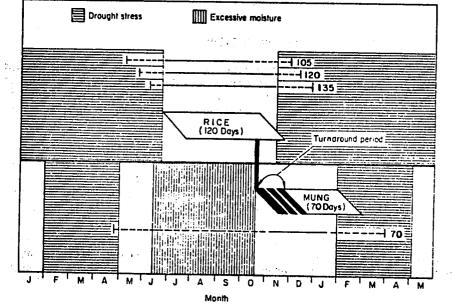


FIG 1. THE PLANTING SCHEDULE AND EVNRIONMENTAL CONDITIONS FOR RICE MUNUBEAN CROPPING.

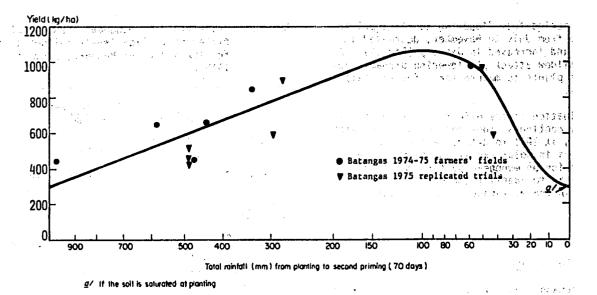


Fig. 2 Approximation of mungbean yield potential for Batangas, Philippines as related to the rainfall between planting and the second priming.

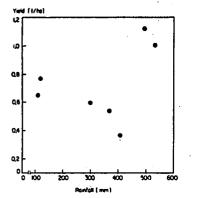


Fig. 3 Relationship of mungbean (CES 55) grain yield to total rainfall received from planting to first priming. IRRI. 1976-77.

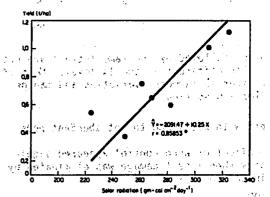
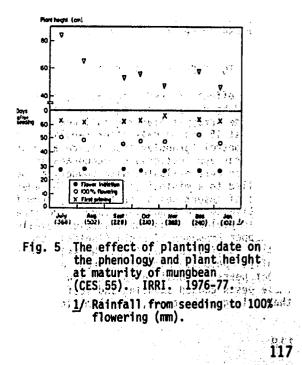


Fig. 4 Relationship of mungbean grain yields (CES 55) to average daily solar radiation from planting to first priming (64 days from seed seeding). IRRI. were a result of solar radiation, temperature, and rainfall.

Dates of flower initiation were constant (Fig. 5). The time from flower initiation to 100% flowering decreased from 24 days in July to 18 days in September, then increased again. This 20-day period in January was probably the result of too little rain from the flowering stage onward.



The period from flowering to first priming increased from July to November, decreased in December and increased in January (Fig. 5). A powdery mildew attack at flowering probably induced the plants to mature early for the late plantings.

Evaluation of the effect of changes in crop phenology continues under rainfed and irrigated conditions at IRRI to determine the effect of differences in solar radiation, temperature, and precipitation on mungbean performance. The objective is to identify the best time to plant mungbean in the rice-based cropping systems.

## Response to tillage

Topographic position, soil type and texture, type of rice culture: (puddled or unpuddled), and rainfall all affect the tillage potential of paddy fields. These factors affect turnaround time between crops and, hence, the intensity of cropping, especially when converting puddled fields to unpuddled. The resulting pattern is usually a minimum tillage operation for mungbean.

Tillage studies at Pangasiann demonstrated good potential for zero or minimum tillage for mungbean after puddled rice (Table 2). Complete tillage resulted in excessive soil drying and lower yields. Turnaround period was also a month longer. In Iloilo, where there was more rain after planting, higher yields were obtained with high tillage (6). The implication is that if there is sufficient rain to maintain plant growth toward the dry season, high tillage levels may be desirable. Otherwise, the recourse is minimum tillage for early crop establishment and for maximum use of residual moisture.

## **RESPONSE TO OTHER CULTURAL FACTORS**

The effect of seed inoculation, fertilizer  $(30-30-30 \text{ kg N}, P_2O_5, \text{ and } K_2O/ha)$ , weed control (herbicide spray at planting followed by hand weeding at 15 and 30 days after seedling), and insect control (granular insecticide at planting and 4 spray applications) on mungbeans in Pangasinan were evaluated with powdery mildew controlled to a minimum (Table 3). The adequate control of insect pests, particularly from the vegetative to the flowering stages significantly improved yields. Subsequent studies revealed the leafhopper Empoasca bigutula (Ishida), the flea beetle, Longitareus manilensis(Weise), and the beanfly, Ophiomyia phaseoli (Tyron) as the major insect pests responsible for the low yields (5). These pests caused stunting and leaf damage at the early growth stages, thus limiting the ability

*		Tillage lev	el <sup>a</sup>
	minimum	medium	high
<u>i,,,</u>		t/ha	
Mungbean alone	(6)0.66	(9)0.56	(9)0.49
With corn intercrop	(3)0.73	(1)0.40	(1)0.10

<sup>a</sup>Minimum - no primary tillage; seeds drilled on shallow furrows.

Medium - farmer's method (1 plowing and 1 harrowing).

High - complete land preparation with handtractor. Figures in parenthesis are number of observations

Table 3. Grain yield of mungbean (CES 55) under various levels of agronomic inputs; Manaoag, Pangasinan, Dec 1975- Apr 1976.,

Inputs	Yield <sup>a</sup>	% of best yield
	t/ha	
Control	0.69 c	40
+ inoculation	0.65 c	38
+ weed control (WC)	0.72 c	42
+ nitrogen (N)	0.62 c	36
+ insect control (IC)	1.45 ab	84
+ WC + N	0.64 c	37
	1.69 a	98
	1.42 b	
+ IC $+$ N $+$ WC	1.68 ab	97
+ IC + WC + NPK	1.73 a	100
Mean	1.13	65

<sup>a</sup>Any 2 means followed by the same letters are not statistically different at the 1% level. Mean of crop cuts from 15 farmers' varieties and management fields = 0.46 t/ha.

to compete with weeds and to set abundant pods.

The effect of weed control appeared significant only when insect damage was eliminated by proper insect control. sally and states

CONCLUSION สารภาษ กละเพราะว่าย สุราชานายาติสิน จึง เป็นจะ The mungbean plays an important role in the diet of many people and deserves attention as an important component in lowland rice-based cropping

systems. Its short maturity period and drought resistance make it a natural fit as a postmonsoon - or pre-monsoon - crop in rice-based cropping systems. Its labor requirement at harvest is high but that falls during slack activity periods after rice. Mungbean can be stored, commands a high market price, and is a versatile food.

A better understanding of the crop's behavior, and its interaction and response to management levels and changes in environment, is a key to the development of technology to bring yields closer to the potential in farmers' fields.


Selection and breeding work on mungbean should further seek to incorporate high and stable yields, good seedling vigor, resistance to insect pests and diseases, determinate growth, uniform maturity, tolerance to early wet conditions and late drought stresses, and better quality protein into elite cultivars.

## **REFERENCES CITED**

- 1. Garrity, D.P. A test of potential cropping patterns for an upland rice-growing region of the Philippines. Unpublished M.S. thesis, 1976.
- Gomez, A.A. and H.G. Zandstra. An analysis of the role of legumes in multiple cropping systems. Paper presented at a workshop on Exploiting the Legume-rhizobium Symbiosis in

Tropical Agriculture. Hawaii, Aug 23-28, 1976.

- 3. Herrera, W.T. and R. R. Harwood. Agronomic results in an intensive upland rice area in Batangas. Saturday Seminar. IRRI, Los Baños, Philippines, June 7, 1975.
- Herrera, W.T., et al. An evaluation of alternative cropping patterns on a rainfed lowland rice area in Pangasinan. Saturday Seminar, IRRI, Los Baños, Philippines, May 8, 1976.
- 5.3 Litsinger, J.A., Grain legume pest complex of rice-based cropping systems at three locations in the Philippines. Paper presented at the International Symposium on Pests of Grain Legumes, IITA, Ibadan, Nigeria, Nov 3-13, 1976.
- Palada, M.C., et al. Cropping systems agronomy program for rainfed lowland rice area in Iloilo. Saturday Seminar. IRRI, Los Baños, Philippines, April 24, 1976.
- Samson, B.T., et al. Production potentials of upland rice-based system in eastern Batangas. Seventh Annual Convention of the Crop Science Society of the Philippines, Davao City, May 10-12, 1976.
- 8. Zandstra, H.G. and E.C. Price. Research topics critical for the intensification of rice-based cropping systems. Paper prepared for research programming meeting on Cropping Systems Research at IRRI, Los Baños, Philippines, May 3, 1977.



V:R. CARANGAL, A.M. NADAL, and E.C. GODILANO are Network Coordinator, Research Assistant, and Research Aide, respectively Cropping Systems Program, IRRI, Los Banos, Laguna, Philippines.

## Pertormance of Promising Mungpean varieties Planted After Rice under Different Environments

V.R. Carañgal, A.M. Nadal, and E.C. Godilano

## INTRODUCTION

Mungbean is an important pulse crop in Southeast Asia and the Indian sub-continent. It has high protein content, shorter maturity than other upland crops, and fits very well before and after lowland rice in areas where moisture is limiting towards the dry season and cropping intensity is low. Mungbean is generally grown after the main rice crop in the Philippines, Indonesia, Burma, Sri Lanka, and Taiwan. In Thailand, it is grown after the wet season corn crop and, to a limited extent, before the main rice crop.

Besides mungbean, the major food crops used in the IRRI cropping systems research program are: rice, soybeans, corn, sorghum, cowpea, peanut, and cassava. Since IRRI has no mandate to develop upland crops, the University of the Philippines at Los Baños (UPLB) screens varieties involved in the IRRI cropping systems program for intensive cropping. Materials for the UPLB screening come from international research centers and national programs. UPLB screened 20 elite and 74 promising varieties after rice taking advantage of residual moisture and undershade (40% light reduction) during the 1975-76 dry season. They also screened 2,057 accessions before rice in 1976.

The network's variety trials are not uniform as recommended by the Cropping Systems Working Group (leaders from different country programs and 2 IRRI representatives). The UPLB elite materials are evaluated together with varieties from national breeding programs. The only common entries come from IRRI. Trials are conducted after rice towards the dry season and, in some countries, before rice. Cultural management varies from country to country depending on recommeded practices. Data collection and ratings are uniform.

## MATERIALS AND METHODS

## Mungbean entries

The promising varieties used in the 1975-76 trials were: CES 55, EG Glabrous #3, MG 50-10A (green), CES 87, MG 50-10A (yellow), and CES 14 from the Philippines; Bhacti from Indonesia; Dau Mo from Vietnam; M350 from South Korea; and M101 from India. These varieties did not come from the UPLB screening but were among the most promising collected by UPLB. Two new entries, CES 1D-21 and BPI Glabrous #3 from the Philippines, were evaluated in 1976-77.

## Test sites and cooperators

Trails were conducted at the following sites in cooperation with scientists collaborating with IRRI. The same trials were conducted on the IRRI farm.

- Outreach site and station
- 1. Oton, Iloilo, Philippines
- 2. Manaoag, Pangasinan, Philippines
- Tanauan, Batangas, Philippines 3.
- Bangladesh Rice Research Institute, Bangladesh, Zahidul Hoque and Peter Hobbs 4. Joydebpur, Bangladesh
- 5. Agricultural Research Institute, Yezin, Burma
- 6. Khon Kaen University, Khon Kaen, Thailand
- 7. Ubon PiMai and Chainat Rice Experiment Stations, Thailand
- 8. Maros Experiment Station, South Sulawesi, Indonesia
- 9. Research Station, Maha Illuppallama, Sri Lanka

### Management

A randomized complete block design with 3-4 replications was used. The spacing between hills was 50 cm with about 23 living plants/m. Plot size for yield determination was 5 m<sup>2</sup>. Ferti-lizer rates were 20-45-45 or 30-60-60 at different sites. In the Philippines, Butachlor was used after planting for pre-emergence weed con-trol at 1.2 kg ai/ha, plus handweeding; Furadan, Malathion, Thiodan, and Azodrin provided insect control; and Benlate was used for Cercospora leaf spot and powdery mildew. Other countries used locally recommended insecticides. Some did not use herbicides but weeded the plots.

In Oton and IRRI, the trials were conducted under zero tillage without land preparation. Mungbean seeds were dibbled at the base of rice stalks and rice straw was used as mulch. In the same locations, additional trials were conducted with good land preparation or high tillage. In Oton, the trial under high tillage was conducted in a lowland rice field after the main rice crop, and that at IRRI was under upland conditions. Trials in Tanauan were conducted under upland conditions with good land preparation. At all the other test sites, evaluations were done in lowland rice fields with good land preparation.

## **RESULTS AND DISCUSSION**

Mungbean peformance data from 12 locations were reported and the 2 promising entries in each

يتعميه والمستحد والمتعور والرواد والم

## Looperator

Rogelio Magbanua and Virgilio Cuaresma

Hermenegildo Gines and Jose Manzano ...

Benigno Samson, Armando Barachina and Romeo Villanueva

S.S. Rajan and U Pe Maung Thein

Terd Charoenwatana and Aron Patanothai

Damkheong Chandrapanya, Cherm Sangtian and Chanchai Ongsard

Farid Bahar and Cesar Mamaril

N. Vignarajah, Walter Fernando and Mervyn Sikurajapathy

trial are shown in Tables 1 and 2. The trials in Ubon and PiMai Rice Experiment Stations had very poor growth due to drought and cold weather, and were discarded. The trials in Bangladesh were affected by mosaic, and all the entries were susceptible.

## Yield

- 4

Tables 3 and 4 summarize mungbean yields from 12 trials conducted at 10 locations in the 1975-76 dry season, and 7 trials in the Philippines during 1976-77. There were only 5 locations that yielded more than 1 t/ha in 1975-76, and 4 locations in 1976-77. The lowest average yield was 0.15 t/ha at Khon Kaen University and the highest was 1.63 t/ha at Maros. Bhacti, a variety from Indonesia, gave the highest overall average yield.

The average yield levels were very low in Oton when evaluated under lowland conditions at zero tillage; in IRRI when evaluated under upland conditions at high tillage; in Khon Kaen University when evaluated under upland conditions at high tillage; and, in Manacag at high water table. The other tests gave reasonable yield levels in spite of problems, particularly water stress. The average yield levels were low at Manaoag because of drought, at Khon Kaen University because of drought and soil problems, and at IRRI because of continuous rainfall at the flowering stage."

At Oton, the trial conducted in lowland rice fields with zero tillage showed lower yields com-يحجر فالصطوف فيعمد وواعر فالتجار المتحاجين المتحور العلال المتاريب والمراج

pared to the same entries tested in lowland conditions with high tillage. However, at IRRI zero tillage yielded as good as the high tillage. It seems that traditional lowland rice areas where rice is planted using zero tillage is not advisable for mungbean cropping, especially if moisture is limited.

At the Philippines outreach sites, the outstanding varieties were CES 55, Dau Mo, CES 87, M350, Bhacti, and CES 1D-21 (a new variety included in the 1976-77 dry season trials) (Table 1). These varieties were better than the local checks. We are now using CES 55 and CES 87 in the cropping pattern trials. CES 1D-21 was the highest yielder. It will be used in the cropping pattern trials in the Philippine cropping systems outreach sites as well as on the IRRI farm starting October, 1977.

There were several varieties identified as promising in other countries (Table 2). In Sri Lanka, 7 entries were better than the recommended variety (M1.1) under rainfed and irrigated conditions. The best were CES 87 and MG 50-10A (G) under rainfed conditions, and CES 14 and CES 55 under irrigated conditions. In Indramayu, EG Glabrous and Bhacti gave significantly higher yields. Bhacti was also the highest yielder in Chainat, Maros, and Yezin. Harvesting for yield determination is usually done 2-3 times. The yield data in all the trials are the total harvest. The data in Yezin had separate yields for the first and second harvest. More than 90% of the seed yield for CES 87, M350, and MG 50-10A was harvested during the first harvest but only 52, 62, and 65%, respectively, for Bhacti, CES 14, and EG Glabrous #3. In other entries, higher percentages were achieved during the second harvest. In rice-based cropping systems, varieties that mature earlier and those providing more than 90% of the yield during the first harvest are desirable.

#### Days to flower

Days to flower varied from 28-43 days at different locations. Flowering occurred in 29.1 days under zero tillage at Oton, and in 39.9 days at Khon Kaen University. Days to flower was 29.1 days when evaluated under zero tillage at Oton and 30 days at IRRI, compared to 32.8 days at Oton and 34.1 days at IRRI under high tillage.

#### Days to mature

The test at Indramayu matured in 54.2 days, and at IRRI under zero tillage, 72 days. The zero tillage trials at Oton matured later than those under high tillage. Likewise, zero tillage

Entry	1975	<u>Yield</u> 1976	Mean	Days Flower	to Matu- rity	Plant height	Seed- ling vigor	<i>Cercospora</i> leaf spot	Powdery mildew	No. of pods/ plant	No. of seeds/ pod	Wt. of 1000 seeds
IRRI high tillage uplan	nd condi	-t/ha-				cm						-g-
CES 1D-21 BPI Glabrous #3 Bhacti	- 0.59	1.66	1.66 1.02 0.95	33 32 35	77 70 68	60 56 62	3.7 3.0 2.0	2.7 5.0 3.0	- - -	19 9 10	13 14 12	47 53 60
Tanauan, Batangas high	tillage	uplan	d condit	tions								
CES 55 M350	1.83 1.75	1.04 0.99	1.44 1.37	39 38	67 68	64 62	3.2 3.3	2.8 3.4	3.2 2.3	16 17	12 12	69 45
RRI zero tillage with	mulch a	fter le	wland w	rice								
CES 1D-21 EG Glabrous #3	-	1.43 1.35	1.43	30 30	78 73	61 69	2.0	1.5 3.0	-	18 11	12 13	53 71
ton, Iloilo zero tilla	age afte	r Iowia	and rice	e s s								
EG Glabrous #3 CES 87	0.76 0.38		0.48	29 28	20 69	32 32	2.0 1.5	3.0 3.0	2.6 3.1	5 4	10 9	77 73
Dton, Iloilo high till	age afte	r lowl	and ric	e, ···								
M350 CES 55	1.85	1.31	1.58	32 32	59 62	. ,61 58	3.0 1.5	3.0 2.3	2.5 3.1	11 12	11 10	48 80
Manaoag, Pangasinan ze	ro tilla	ge low	water	table								
CES 1D-21 Local Check	-	1.11	1.11	8	.66 68	54 62	1.0 1.3	1.5 2.8	1.5 3.3	12 23	10 11	54 - 44
Manaoag, Pangasinan hi	gh water	table	zero t	illage								
CES 87 August 199	والمتهاد وا	0.31	0.31	49 😳	2-81 - 81		3.0 5 3.0	nationalist Stationalist Antionalist	2.0 2.0	7 7	10 11	73 36

Table 1. Yield and agronomic characters of the 2-3 most promising mungbean varieties evaluated at the IRRI and Philippine cropping systems outreach sites; 1975-76 dry season.

Entry	Yield	Day: Flower	s to Matu- rity	Seed- ling vigor	Cercospora leaf spot	Plant height	Pod 1ength	No. of pods/ plant	No. of seeds/ pod	Wt. of 1000 seeds
	-t/ha-					C	M			g
Agricultural Research		i Lanka u	nder rat	infed co	ndition					
CES 87 MG 50-10A (G)	0.92	37 37	68 67	2 3	-	53 49	-	12 11	11 11	68 77 37
Igricultural Research	Station, Sr	i Lanka u	nder ir	rigated	condition			_		~
CES 14 CES 55	1.17 1.17	29 29	64 64	3 3	-	46 44	10 10	21 16	11 12	69.: 69
laros Research Instit	tute for Agri	culture,	Indones	ia						71
Bhacti MG 50-10A (G)	2.04 1.94	32 32	59 59	1 1	2 4	69 69	-	18 18	10 11	71 70
Chainat Rice Experim	ent Station,	Thailand							•	
Bhacti Dau Mo	1.35 1.22	40 43	67 68	3 3 ·	1 3	35 33	-	13 13	9 10	67 62
Agricultural Researc	h Institute,	Burma							• •	6
Bhacti CES 14	2.21 2.00	-	-	- - ·	-	-	19.7 10.7	19 15	11 13	6
Indramayu, Indonesia										_
EG Glabrous Bhacti (IRRI)	0.75 0.74	-	53 56	-	-	-	-	-	-	-
Khon Kaen University	, Thailand									-
Dau Mo CES 87	0.27 0.23	43 39	69 69	-	-	38 30	-	-		-

Table 2. Yield and agronomic characters of the 2 most promising mungbean varieties evaluated in different countries; 1976 wet season.

Table 3. Summary of yield and other agronomic characters of promising mungbean varieties grown after rice in the Philippines and other countries; 1975-76 dry season.

Entry	Yield	Days Flower	to Maturity	PTant height	Pods/ plant	Seeds/ pod	Weight of 1000 seeds
	-t/ha-		· .	cm			-g-
Bhacti	1.03	35	63	48	14 `	10	67
ES 55	0.87	34	64	48	12	11	70
Dau Mo	0.87	36	65	56	12	11	65
EG Glabrous #3	0.87	35	65	47	12	11	74
MG 50-10A (G)	0.85	34	63	43	12	<b>i1</b>	66
	0.84	33 .	63	48	12	11	52
M350	0.86	34	64	48	12	11	67
CES 87	0.82	34	63	42	13	10	72
MG 50-10A (Y)	1.5 8.63	35	65	53	13	11	68
CES 14	0.90 0.74	33	63 ,	36	12	, <b>10</b>	61
Mean	<b>0.8</b> 7		6 <b>4</b> ***	47		: . : <b>: : : :</b> : : : : : : : : : : : : : :	66 / 10 / 166 /
Trials	12	9	10	9	- 10	10 10	a - Vallan Orth I V - Alfert 10

intry	Yield		s to Maturity	Plant height	Pods/ plant	Seeds/ pod	Weight of 1000 seeds	<i>Cercospor</i> disease rating
	-t/ha-			CM			-g-	,
CES 1D-21	1.04	34	69	51	15	12	52	2.0
CES 55	0.89	34	67	58	12	12	71	2.9
Dau Mo <sup>se</sup>	0.88	36	67	62	12	12	65	3.0
CES 87	0.87	35	67	60	11	12	69	3.3
M 350	0.86	34	66	54	10	12	46	3.5
Bhacti	0.85	35	67	56	11	10	70	3.8
CES 14	0.82	36	67	63	11	12	69	3.5
EG Glabrous #3	0.82	37	68	56	11	12	74	3.1
MG 50-10A (Y)	0.77	33	64	51	10	11	73	4.0
MG 50-10A (G)	0.76	34	64	53	11	11	65	4.0
BPI Glabrous #3	0.76	36	67	60	11	12	60	3.3
Mean	0.85	35	67	57	11	12	65	3.3
Trials	7	7	7	7	7	7	7	5

Table 4. Summary of yield and other agronomic characters and disease rating of promising mungbean varieties grown after rice in IRRI and the Philippine outreach sites; 1976-77 dry season.

## at IRRI matured later than high tillage.

## Number of pods/plant and seeds/pod

There were very few pods/plant in trials with very low yields indicating a high correlation between number of pods and yield. The number of pods/plant was highest in Yezin, with an average of 19.1. The zero tillage trial at Oton gave the lowest with only 4.2.

Unlike the number of pods/plant, there were few variations between locations and entries. The number of seeds/pod varied from 9.8 to 12.0.

## Seed weight

The seed weight which is an indication of size can be divided into small, medium, and large. M350, CES 1D-21, and M101 were small seeded; MG 50-10A (Y), BPI Glabrous #3, and Dau Mo were medium; and CES 55, CES 87, Bhacti, CES 14, EG Glabrous #3, and MG 50-10A (Y) were large.

## Disease rating

The trials were protected by spraying insecticides as often as necessary. Powdery mildew and *Cercospora* leaf spot were the most common diseases recorded in the Philippines. CES 1D-21 was the most tolerant to *Cercospora* leaf spot and powdery mildew with an overall average disease rating of 2.0 and 1.6, respectively.

## SUMMARY

Several varieties were identified as promising at the Philippine cropping systems outreach sites. CES 1D-21 was the most outstanding not only because of high yield but also because of its tolerance to powdery mildew and *Cereospora* leaf spot. In Maha Illuppallama, CES 87 and MG 50-10A (G) were promising under rainfed conditions, and CES 14 and CES 55 under irrigated conditions. Bhacti was high yielder in Chainat, Thailand, Maros and Indramayu, Indonesia, and Yezin, Burma. Bhacti also gave the highest overall average yield. PHREK GYMPMANTASIRI, METHI EKASING, and SUTHAT JULSRIGIVAL are from the Multiple Cropping Project, Faculty of Agriculture, Chiang Mai University, Chiang Mai, Thailand

## Multiple Cropping with Mungbean in Chiang Mai, Thailand

Phrek Gympmantasiri, Methi Ekasing, and Suthat Julsrigival

Mungbean is an ideal plant to include in multiple cropping systems in northern Thailand. By virtue of its short growing season, it may preceed the monsoon paddy rice or be planted with equal success in the immediate post-monsoon month of September. Mungbean cultivation has expanded throughout the north and central plains of Thailand due to its steady demand and favorable prices. The Department of Agricultural Technology recently released a new improved variety M-7A (U thong 1), from introduced materials that promises to increase the importance of mungbean in Thailand. The fourth National Economic and Social Development Plan includes mungbean as one of Thailand's main crops, and has set a yield target of 390,000 mt by the end of 1981:

## MUNGBEAN CULTIVATION IN THE CHIANG MAI - LAMPOON VALLEY

In the irrigated area of northern Thailand, mungbean is usually grown during summer. Figure 1 shows the common cropping pattern of mungbean with rice and garlic.

Mungbean is planted in hills on seed beds (1.5-2.0 m wide) used during the previous garlic crop. Plant spacings are not always consistent, but 50 x 50 cm is common. Farmers usually place 6-7 seeds/hill. No thinning is practised during seedling establishment. "Golden Pod," a local variety which requires 5 pickings, and the improved M-7 A variety are the most common in the region.

Mungbean, as grown in Thailand's northern provinces, is seldom fertilized or inoculated with *Rhizobium*. Active *Rhizobium* reside in the soil and plants are usually nodulated. Residual fertility from the previously well-fertilized garlic crop is doubtlessly captured by the subsequent mungbean crop.

Weed control consists of 2 hand hoeings for the entire crop season. Insect pests appear to influence yields. However, insecticide applications are not common for the crop. In some areas, pod damage caused by the green stink bug (*Nesara viridula* L.) is very severe. An average mungbean yield is about 1000 kg/ha (Table 1), though ranges between 881-1218 kg/ha have been recorded in recent years, which probably reflect varying climatic conditions.

The Multiple Cropping Project at Chiang Mai University has for 5 years conducted research in intensive cropping systems adapted to the irrigated area of the Chiang Mai - Lampoon valley. The Project is principally concerned with small farmers whose average farm size is 1.5 ha. A major aim is to develop cropping systems that maximize net farm incomes and yet conserve natural resources.

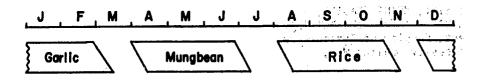


Fig. 1. Common mungbean-rice-garlic cropping system in Thailand.

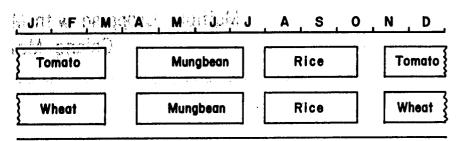


Fig. 2. Two rice-based cropping patterns with mungbeans in Thailand.

Table 1.	Average	seed yield	of mungbean	in	Chiang.
	Mai, Th	nailand.			

Year	Yield	Total production		
	- kg/ha -	mt		
1969	881	239		
1970	1032	313		
1971	943	356		
1972	1000	813		
1973	1218	801		
<b>1974</b>	1131	234		
1975	1100	317		
A Baks	1 N 1			

The purpose of this paper is to examine the role and performance of mungbeans in multiple cropping patterns grown between 1974 and 1976.

Figure 2 shows the rice-based cropping patterns, including mungbean that are under study.

Where possible, the rice-based multiple cropping systems include one leguminous crop. The Rice-Tomato-Mungbean system is characterized by transplanting rice early in July, with harvest scheduled during late October or early November. This is possible when non-photosensitive, early maturing R.D. 7 is used. Tomatoes can be planted as early as November so that the crop can utilize the Nov-Dec cool season. This results in good establishment, higher fruit yield, and high prices in the early market. One month lapses during the tomato harvest leaving the field free for summer mungbean, a most desirable legume for the hot season. Mungbean variety CES 55 has been used in the Multiple Cropping Project testing program.

## EXPERIMENTS

Individual crops within the sequential cropping system were planted in an  $800 \text{ m}^2$  area consisting of completely randomized plots with 3 replications. When one cropping cycle was completed, the second year rice crop was planted to determine the apparent effect of each cropping system on rice yield. Average crop yields are presented in Table 2.

The rice crop during 1974-75 and 1975-76 was fertilized with 80 and 60 kg N/ha, respectively. During 1974-75, mungbeans received 50 kg N/ha but during the second year no nitrogen was added. The average rice yield (6.2 t/ha) obtained in the Tomato-Mungbean system exceeded by 1.2 t/ha the rice harvested from plots similarly managed but containing no legume. For instance, the Rice-Wheat-Field Corn system, and the Rice-Garlic-Sunflower system produced an average rice yield of 5.0 t/ha. The 1975-76 rice yield indicated a similar trend, but the yield difference was not as marked.

Mungbeans were harvested only on June 5, 1975. An unexpected rainstorm in June made thu

Average crop yields obtained in the Rice- Tomato-Mungbean cropping system; Thai-
land, 1974-76.

Year	Month	Crop	Avg. yield (t/ha)
1974	July	Rice	5.6
	Nov.	Tomato <sup>a</sup>	-
1975	Apr.	Mungbean	1.9
	July	Rice	6.2
1974-	75	Rice	5.0
 1975	July	Rice	5.1
	Nov.	Tomato	23.5
1976	Apr.	Mungbean	1.2
	Nov.	Rice	5.1
 1975-	-76	Rice	4.6

<sup>a</sup>The tomato crop was severely damaged by early blight, bacterial wilt, and root rot diseases. Yield could not be assessed.

second harvest impossible due to lodging. Mungbean yield for the first year averaged 1.9 t/ha. which is above average. Beanfly (*Melanagromysa* sp.) was effectively controlled by Furadan. At the pod-setting stage, Lannate was sprayed at 3week intervals. The green stink bug population was relatively low.

The average yield of 1.2 t/ha for the nonnitrogen fertilized mungbean crop of 1975-76 was about 40% less than the first year crop which received 50 kg N/ha. These results suggest that either the mungbean was not nodulated with an effective *Rhizobium* strain (no inoculant was applied) or accrued residual fertility was minimal.

Mungbean has been reported to have an allelopathic effect on certain subsequent crops. Rice yields obtained in this study do not support this hypothesis. A simple experiment was conducted to test the allelopathic effect of mungbean on a subsequent rice crop. The treatments consisted of:

a. whole mungbean plants removed after harvest;

some and b. "only roots aleft after harvest

c. whole mungbean plants incorporated during paddy prepration; and, isouther?

d. no mungbean as a control.

Rice was transplanted into the various treated plots. Subsequent rice yields, as presented in Table 3, were used as indicators of allelopathy.

Table 3. Rice yields following mungbeans compared with a control; Thailand, 1974-75.

Treatment A	wg. yield (t/ha)
Whole plants removed	5.8
Only roots left	6.2 ×
Whole plants incorporated	8.1
No mungbean: Control	6.1
LSD 5%	2.2
<ul> <li>Second State (1) = 10 − 10 − 10 − 10 − 10 − 10 − 10 − 10</li></ul>	2.2 becompations: made from

Results confirmed the observations made during the 1974-75 cropping system seasons: mungbeans had a beneficial effect on subsequent rice yields. Indeed, rice grown in plots where whole mungbean plants were incorporated into the soil yielded significantly more grain (8.1 t/ha) than where the mungbean plants had been removed (5.8 t/ha).

## MUNGBEAN AS AN INTERCROP

The sequential cropping of Rice-Garlic-Sweet Corn provides an opportunity to intercrop the sweet corn with mungbeans. To maintain even modest yields the Rice-Garlic-Sweet Corn system requires considerable nitrogen fertilizer in most tropical soils. Garlic is fertilized, and possesses a shallow root system. Sweet corn, with a deeper root system, provides a means of capturing residual nutrients when it follows garlic. Nevertheless, additional nitrogen fertilizer is often required for a good sweet corn crop, which makes this a high cost cropping system. An alternative is available to the farmer either by substituting mungbeans for sweet corn.

An experiment was initiated in summer, 1977, to study the effect of intercropped mungbean in sweet corn with a constant plant population but different row spacings. Yields of both crops were

no haten market chester beatonic gradel	Mungbean	Sweet corn
CONTRACTOR AND A CONTRACT		kg/ha
1. Sole sweet com		12,250
2. Sole mungbean	1,632	•
3. Intercrop sweet corn (75 x 25) + mungbean (150 x 5)	564	8,958
4. Intercrop sweet corn (100 x 18.75) + mungbean (2 rows 50 x 5)	668	10,416
5. Intercrop sweet corn (120 x 15) + mungbean (2 rows 60 x 5)	805	10,083
LSD 5%	223	1,883
1%	320	2,716

Table 4. Yields of mungbean and sweet corn under intercropping compared with sole crop yields; Thailand, 1977.

compared with sole crop yields when planted at optimum sole crop plant populations.

1999 (<u>1999)</u> - 1

The crops were all furrow-irrigated on prepared seedbeds and fertilized with 100 kg N/ha, banded and split-applied where sweet corn was grown. The sole mungbean crop received nitrogen fertilizer at 25 kg/ha. Phosphate and potash were banded in all plots at rates suggested by soil tests. Mungbean and sweet corn yields obtained when grown either under intercropping or as sole crops are presented in Table 4.

A yield loss of 65% could be sustained in mungbean compared with the sole crop when intercropped with sweet corn (Treatment 3). However, when sweet corn (120 x 15) was planted between 2 rows of mungbean (Treatment 5), the total yield per unit area appears quite attractive. Considerable analysis remains to determine the implications of this data including relative Land Equivalent Area values, economic feasibility, and the possible residual effects various treatments may have on subsequent crops. Meanwhile, the technique for such an intercropping system is relatively simple and might be readily adopted by farmers.

These results, though preliminary, suggest the practicality of intercropping mungbeans with sweet corn and thus provide a means to include legumes in a "high cost input" Rice-Garlic-Sweet Corn system. A.S. TIWARI is a Pulse Geneticist, Department of Plant Breeding and Genetics, J.N. Acricultural University, Jabalpur, India

## Mungbean Varietal Requirements in Relation to Cropping Seasons in India

A.S. Tiwari

Mungbean is grown mainly as a *kharif* or season (July-Nov.) crop in almost all the states of India. Its cultivation in *rabi* or winter season (Sept-Jan), however, is restricted to the eastern and southern parts of the country, or 30-35% of its total area (1). It is grown under the following major cropping systems:

- mixed-cropping with taller millets (sorghum and pearl millet), taller oilseed (sesamum), and other grain legumes (pulse crops) like pigeon peas and urdbeans;
- 2. inter-cropping with cotton, sesamum; and,
- 3. sole-cropping during kharif, rabi, and summer (Apr-Jun) seasons.

Mungbean contributes only 12-13% of the total pulse production of the country. Grown on only 1.94 million ha out of a total pulse crop area of 22 million ha, it has an annual production of around 600,000 t. Mungbean has, however, the potentiality to make a much large contribution to the pulse economy of India and thereby help overcome the wide-spread protein malnutrition. Its inter-cropping has been found profitable with crops like cotton, sugarcane, tapioca, banana, coconut, and arecanut (4). It also finds a place in several multiple- or relay-cropping sequences because of its short duration and suitability in all 3 cropping seasons. This paper, therefore, discusses mungbean varietal requirements for application to cropping seasons and systems in India.

#### KHARIF SEASON CROPPING

## Mixed- and inter-cropping

Mixed-cropping is still practiced by the traditional farmers in India. In this system seeds of 4-5 different crop species are mixed in varying proportions and broadcast. Generally the major component is millet and minor components are sesamum and pulse crops, like pigeon peas, urdbeand, and mungbeans. Mungbean and other short duration pulse crops are inter-cropped with cotton, sesamum and other *kharif* season crops on a limited scale. Inter-cropping is now recommended extensively for many other medium to long duration crops because non-legumes grown in association with legumes increase in yield without adversely affecting legume yield (6).

Mungbean cultivars grown in mixed-cropping systems are, generally late maturing (120-140

days), tall and twining in growth habit, and shy bearers. If taken as a sole-crop these yield 500-600 kg/ha. Genotypes of almost equal productivity are also being grown in inter- and sole-cropping systems. The first and foremost requirement for any system and season, therefore, is high genotype productivity. Little success has been attained in this direction so far as the presently available mungbean varieties are only marginally superior in yield to the locally grown cultivars. Hence, intensive breeding efforts are necessary by way of making multiple crosses among genetically/diverse parents and adopting and effective breeding methodology so that rapid yield gains can be achieved.

Breeding for yield in specific mungbean cropping systems has not been undertaken so far. Present varieties are a product of selection either from naturally occuring variability, or created by limited hybridization and then tested under sole-cropping. Presently, little is known about which characteristics contribute to high yield under mixed- and inter-cropping. In pigeon peas, productivity of the genotype proved to be important irrespective of sole- or inter-cropping (10,12). Spreading genotypes, in general, recorded higher yields than compact or semi-spreading types under both sole- and inter-cropping systems. In soybean, Sehutz and Brim (7) reported differential response of the genotypes for their competitive ability. It should, therefore, be possible to select for genotypes having greater production efficiency under mixed- and inter-cropped systems. Basic information on mungbean genotypic responses for interspecific competition should be gathered before breeding for yield or before initiating a specific cropping system.

Mungbean cultivars are not only low yielding but also asynchronous in maturity and, there-fore, 3-4 pickings become essential in order to avoid pod shattering. This makes the crop less remunerative because of extra expenditure. Incorporation of non-shattering or synchrony of maturity in mungbean genotypes should, therefore, prove profitable in all the growing seasons.

Mixed-cropping is generally practiced in areas receiving rainfall above 60-70 cm until the first week of October. Therefore, improved varieties maturing in 110-120 days should only be developed for rainy season cropping since, if sown at the onset of monsoon in July, they come to maturity after the rains stop. But varieties maturing earlier are likely to be caught in the September rains resulting in poor seed quality and sometimes seed-sprouting in the pods.

Acceptable seed quality is another varietal requirement not only for this but for all the cropping seasons. It includes 4-5 g/100 seed protein content of 20-30%.

Solescropping:

Ser. Brink

In the kharif season, mungbean is sole-cropped mostly in areas receiving rainfall below 70 cm, and also as a preceding crop to rabi cereal cropswherever irrigation is available. The specific requirement of this system in this season, therefore, is varietal maturity duration of 80-90 days so that the crop does not suffer from moisture stress in rainfed areas and matures in time for double-cropping in irrigated areas.

The incidence of diseases and pests do not allow full realization of the productivity potential of mungbean genotypes. Therefore, a closer and wider examination of the incidence and extent of losses from different diseases and pests in various seasons and agro-climatic zones will help develop suitable resistant varieties and increase productivity.

The commonly occuring viral diseases in the kharif season are yellow mosaic virus (YMV) and leaf crinkle. However, YMV is considerable only in northern and central India. The important fungal diseases are leaf spots caused by Macrophomina phaseoli and Cercospora canescens, and root rot caused by Rhizoctonia solani and Macrophomina sp.

The common *kharif* season pests are jassida (Empoasca kerri), pod borer (Adisura atkinsoni), and galerucid beetle (Medurasia obscurella).

Presently we feel that resistance to diseases would be useful under all the cropping systems. However, incorporation of resistance for important diseases should receive priority. For instance, we know that heavy incidences of YMV are causing declines in mungbean and urdbean in the *kharif* seasons in parts of Madhya Pradesh and Uttar Pradesh. Recently urdbean variety Pant U 26 has been found free of YMV infestation under field conditions during the rainy season at Gwalior, where the disease appears under field conditions (3). The resistance of this variety needs confirmation from other YMV prone areas and, if possible, under glasshouse conditions. In mungbeans, such resistant varieties are yet to be identified. However, out of the hundreds of lines tested for 2 years under field conditions, a late maturing variety from Punjab, L 24-2, was found fairly tolerant (2-3.6% plants infected) to YMV as against Jawahar 45 and line 15225 which had shown 30-35% infection (2,3). Until better donors are identified, L 24-2 could be used in breeding YMV resistant mungbean cultivars.

RABI SEASON, CROPPING

## Cropping systems and varietal requirements

In the rabi season, mungbean is either sown weight, and preferably a shining green color with after the harvest of early kharif paddy September/ October on residual moisture, or broadcast in a

standing paddy crop a week before harvest. This latter system is referred to as *utera* cultivation and is prevalent in Bihar, Madhya Pradesh, and Orissa.

Rabi season cropping, feasible only in areas where winter is not severe, is restricted to eastern and southern India. However, with the availability of thermo and/or photo-insensitive varieties, mungbean could be grown in other areas as well as in this season. Presently, however, there is quite a good deal of scope for extension of cropping area for mungbean, urdbean, and cowpea in eastern and peninsular India under both rainfed and irrigated situations. For instance, in the rainfed areas of Orissa, one crop of early rainy season cereal is grown for harvest in September. In irrigated areas, land remains free from 90-100 days after the rainy season harvest until the planting of dalva paddy in February. Hence, the September-January period can accomodate early and productive pulse crop varieties because there is no competion with cereals. Under such rainfed conditions, early maturing varieties of mungbean, urdbean, and cowpeas could produce yields of 1400-1600 kg/ha (5). A good crop of mungbean and urdbean could be taken in this season between early maize and wheat under irrigated conditions in Bihar (9).

Besides the common varietal requirements stated earlier and those of thermo- and photoinsensitivity, resistance to powdery mildew (Erysiphe polygoni) and YMV are important. These diseases are common in winter and may cause a total crop failure.

#### SUMMER SEASON CROPPING

Improved irrigation facilities extend summer season cropping to new areas in India. However, there is a very limited choice of crops in this season because only 70-80 days exist between *rabi* and *kharif*. Mungbean, being of shorter duration, fits very well into this growing season.

The mungbean area in the above niche could be increased extensively provided high yielding and early maturing (60-70 days), or photo- and thermo-insensitive cultivars become available. In mungbean, maturity and, possibly, response to photoperiod are reported to be under simple genetic control. Hence, it should be possible to incorporate early maturity with photo- and thermoinsensitivity in locally adapted cultivars by a backcross program. Such day-neutral versions of local types would be very useful not only in summer but also during the *rabi* season.

Disease like YMV, leaf crinkle, and pests like thrips and jassids are common in *rabi* season. Incorporation of resistance to these diseases and pests in mungbean cultivars would be very useful. Until this is done, well known plant protection measures should be observed in order to obtain high yields.

#### REFERENCES CITED

- 1. Anonymous. Pulse crops of India. I.C.A.R., New Delhi, 1970.
- Report of plant pathological research work on *kharif* pulses, JNKVV, Jabalpur, 1976.
- Report of plant pathological research work on *kharif* pulses, JNKVV, Jabalpur, 1977.
- Jain, H.K. and P.N. Bahl. Recommendations of the symposium on multiple and inter-cropping of grain legumes, Indian J. Genet. 35(1975)2: 304-305.
- Mishra, R.C. Off-season cultivation of pulses in Orissa. Proc. IX Workshop (kharif pulses), New Delhi, 1973. p 63-70.
- 6. Saraf, C.S. and De Rajat. Intercropping with legumes. Indian J. Genet. 35(1975)2:209-215.
- Sehutz, W.M. and C.A. Brim. Inter-genotypic competition in soybeans I. Crop Sci. 7(1967): 371-376.
- Sen, N.K. and A.K. Ghosh. Breeding of a dayneutral type of green gram var. Sonamung from the short photoperiodic one. Proc. Nat. Inst. Sci. India. 27B(1961)4:172-178.
- Sharma Roy, et al. Agronomy experimental results report, Agr. Res. Inst., Dholi, Bihar, 1977.
- 10. Singh, L., et al. Breeding studies in relation to cropping systems in pigeon peas. Proc. of All India Pulse Workshop on *kharif* pulses, Coimbatore, 1977.
- 11. Tiwari. A.S. and S. Ramanujam. Genetics of flowering behavior in mungbean. Indian J. Genet. (In press), 1976.
- 12. Tiwari, A.S., et al. Spreading plant type does better in pigeon pea. Tropical Grain Legume Bulletin No. 7(1977):7-9.

KEITH MOODY is an Agronomist, Department of Agronomy, IRRI, Los Banos, Laguna, Philippines

132

## Weed Control in Mungbean

eith Moody

Mungbean is not very competitive against weeds and, therefore, weed control is an essential and important step in the growth of the crop. The magnitude of yield loss due to weeds is dependent upon environmental conditions and weed growth. For example, in Taiwan, yield losses of 60% occurred in spring, 1975, yet in summer of the same year, only a 27% loss occurred (1). In the Philippines a 95% loss occurred during the wet season. But, in the dry season, when weed growth was less, a 77% loss was recorded (5).

Despite these high losses due to weeds, weeding of mungbean in many parts of Asia is the exception rather than the rule. In the Philippines, farmers may do some interrow cultivation if the crop is sown in rows or, some desultory hand weeding, probably to obtain feed for their animals, if the crop is broadcast-seeded. More often than not the crop is left to fend for itself. Resultant yields are low.

Farmers are probably unwilling to risk their limited resources on weeding considering the low yield potential of the cultivars they currently use and the economic return to weeding. They would have a greater motivation to control weeds if obtainable mungbean yields were 2000 rather than 500 kg/ha.

Weed control in the early growth stages of the crop is essential. Madrid and Vega (5) reported that mungbean need only be kept weeded for the first 5 weeks during the wet season and for only 3 weeks during the dry season to yield as well as fields that were kept weed-free throughout the life cycle (Table 1). Envi (3), however, reported that weeding as late as 8 weeks after sowing was necessary to obtain optimum yields.

Madrid and Vega (5) reported that weeds had little effect on crop yield if they were allowed to compete with mungbean for 2 weeks during the wet season and for 4 weeks during the dry season (Table 1). After these times, considerable yield reduction occurred as a result of competition. Weeds should be removed before competition begins as crops never recover from an initial setback due to competition, and never yield as well as crops that have not been subjected to competition. Late weeding, however, may be better than nothing. With one late weeding (30 days after seeding), I succeeded in increasing yield in Iloilo, Philippines, by an average of 34% over the yield of the farmer who has not weeded.

Based on Madrid and Vega's findings, it would seem that one timely weeding or, at the most, 2 weedings during the early growth stages should be sufficient such that yields would almost equal those obtained when mungbean is maintained weed-free for its growth duration. At the International Rice Research Institute (IRRI), I observed that when 5 mungbean cultivars were weeded once 2 weeks after emergence, an average yield depression of only 9%, compared

eed control <sup>® C.3</sup>	wet (197	al yield	Weed competition	wet (1970	ion yield Yevitid) ) dry (1971)
wks		kg/ha	wks		kg/ha
1	39	142	1	840	1148
2	354	303	2	978	975
3	402	1092	3	774	964
4	313	1019	4	523	1907   1 <b>58</b>
5	1021	1258	5	262	746
6	898	990	6	133	677
7	937	1054	7	39	566
8	948	1283	8	8	266 : . - 266 : .

Table 1. Effect of the duration of weed control and weed competition on mungbean yield; Philippines, 1971.4

<sup>a</sup>(3).

with the weed-free check, occurred as a result of competition. However, Envi (3) reported that 3 weedings during the first 8 weeks after sowing were necessary to achieve optimum yields.

METHODS OF WEED CONTROL

Since man first started weeding his crops, a number of weed control methods - biological, chemical, managerial, physical, and preventive have evolved. To be fully effective, these methods must be applied in combination. However, research on weed control in mungbean is sadly lacking.

#### LAND PREPARATION

Weed control is a serious problem in mungbean which is sown in land that has been inadequately prepared. There are more weeds present and more time is taken to harvest a crop when less land preparation is done. The chances of success of a post-planting weeding operation, especially if herbicides are used, is lessened when weeds are present at planting. More time will be needed to remove the weeds that are present if manual weeding is practiced.

In order to obtain full benefit from the residual moisture and the end-of-season rains, the possibility of using zero tillage in mungbean needs to be explored. However, problems associated with seed and fertilizer placement, seedling establishment, and weed control must be overcome before such techniques can be used successfully

CROP COMPETITION

The use of the crop to compete against weeds and suppress them is a weed control technique that is frequently overlooked. Mungbean cultivars vary in their ability to compete with weeds. For 5 cultivars tested at IRRI, the dry weight of weeds at harvest was related to the leaf area index (LAI) of the cultivar in the weeded plots 41 DAE; the lower the weed weight, the higher the LAI except for CES 14 (Table 2).

The reduction in mungbean yield caused by weed competition was not related to weed weight at harvest. The weeds that grew in association with BPI Glabrous #3 had the lowest weight, yet, the yield reduction (96%) was greatest for this cultivar. On the other hand, CES 14 had the second highest weight of weeds but the lowest reduction in yield (73%).

The factors which are responsible for the improved competitive ability of certain mungbean cultivars need to be examined further. Emphasis needs to be placed on root development in addition to above-ground plant growth. Frequently scientists tend to overlook root development and, yet, competition between crop and weeds for water and nutrients usually begins before competition for light.

Cultivar Mary and	LAI weeded	(41 DAE) unweeded	Reduction in LAI	Weet wt at harvest	Yield reduction due to weeds
Lances MARX -		a a su a	%	kg/ha	%
CES 14 BALL	1.09 048	0.84	23	3408	73
CES 55	0.79	0.69	13	2071	83
MG 50-10A (green)	0,53	0.32	40	3974	88
MG 50-10A (ye11ow)	0.55	0.41	25	3243	89
BPI Glabrous #3	1.21	0.79	35	2027	96

Table 24: (Competitive "abilities" of 5 mungbean cultivars against weeds; IRRI; 1976.

Perhaps plant breeders should select their cultivars in presence of weeds. Thus when a new cultivar is introduced, it will not only be high yielding and have disease and insect resistance, it will also have weed "resistance".

Generally as the plant density is increased, the crop becomes more competitive and yield losses caused by weeds decline. Both soybeans and cowpeas when planted at narrow row spacings are more effective in suppressing weed growth and suffer less yield reduction due to weeds than when they are planted at wide row spacing (Table 3). Surprisingly, row spacing had little effect on the competitive ability of mungbean. Weed growth was approximately the same and weed competition caused about 50% reduction in yield irrespective

Table 3...Effect of row spacing on weed weight and yield reduction caused by weed competition for 3 legume crops; Philippines:

atola babana ana pr			<u>jan set </u>
canta for set a constant Crop	33	Row spaci 50	<u>ng (cm)</u> 100
vet as we also and	Sage of	Prod Black	
adprow more all calers notal location and the	- weed	weight (	kg/ha) - 🕚
		997	
Cowpeas (EG #2)	213	220	551 <sup>7467</sup>
Mungbean (CES 55)	3316	2997	3603
respectfile for the fa-	% yiel	dreducti	
Soybeans (TK 5)	<sup>, 196</sup> 14 (). 1963 - 196	29	- 245443 d 01 20490
Cowpeas (EG #2)	1013 <b>47</b> 5.5 NGN <b>47</b> 560	n [c] <b>73</b> 001	00
Mungbean (CES 55)	50', 50',	57 <sup>1</sup>	

of the row width. The effect of plant spacing both within and between crop rows on weed growth needs to be researched further for mungbean.

## MULCHING

In unweeded plots in trials conducted at IRRI and Pangasinan, Philippines, weed weight declines significantly by 41 and 19% in mulched plots compared with unmulched plots, yet there was no corresponding increase in the mungbean yield. However, Lantican (4) reported an average yield increase of 79% among 20 mungbean cultivars when they were mulched.

The feasibility of using mulch in mungbean needs to be examined further. It appears as though it has considerable potential provided the residues from previous crops are used <u>in situ</u>.

## INTERCROPPING

may tates

Intercropping of mungbean with sugarcane, cereals, and tree crops is practiced in some areas. The growing of a number of crops in close proximity to one another such that the plant density is greater than in sole cropping should result in greater competition against weeds and thus reduce the need for weeding.

Corn and mungbean are an excellent combination for competing against weeds. In the Philippines, the weight of weeds growing in association with corn-mungbean intercrops has been as low or lower than that of those growing in association with the sole crops (2).

The major methods of controlling weeds in intercropped corn and mungbean are manual or mechanical. Because there are less weeds in the intercrop combination, the time required for weeding is probably less than for the sole crops either because less time is required to do the same number of weedings or fewer weedings are required.

#### MANUAL AND MECHANICAL WEEDING

Except for India, hand weeding and hoeing are not widely used for weed control in mungbean. Manual weeding operations are extremely time consuming. Row planting of crops instead of broadcasting permits the use of interrow cultivation and considerably reduces the time needed for manual weeding. However, interrow cultivation of mungbean reduces yield compared with plots that were maintained weed-free by hand weeding (6). Root damage due to the cultivation is a possible reason for this yield decline.

#### CHEMICALS

Herbicide trials in mungbean have been conducted on research stations for a number of years, but to my knowledge, no farmer in Asia uses any herbicide for weed control in this crop.

Mungbean appears to be extremely sensitive to many of the herbicides that are commercially available. Because of the limited market potential, herbicides have not been specifically developed for use in mungbean. Researchers have to rely on compounds that have been developed for, or show promise, in other grain and vegetable legumes.

In Taiwan (1), several commercially available herbicides have given excellent control of the grass and broadleaf weed population, and yields similar to that of the hand weeded check have been obtained (Table 4), These herbicides, however, failed to control *Cyperus rotundus* L. In the Philippines, generally all herbicides that have been tested, including those that performed best in Taiwan, have either been phytotoxic to the crop or failed to control one or more of the dominant weeds. In India, nitrogen and alachlor were very effective in controlling weeds and yields obtained from plots treated with these compounds were similar to the yields obtained from the hand weeded check (7). The crop stand was reduced by both these compounds although alachlor was more toxic.

Unfortunately, many of the trials involving herbicides have been conducted during the wet season or under irrigated conditions. Thus, results obtained are not relevant to the situation where mungbean is planted after the main season crop. Presently available pre-emergency herbicides have limited potential under such conditions because there is insufficient water available to activate them. Suitable selective post-emergence herbicides have yet to be found or developed for use in legume in the tropics.

It is highly unlikely that herbicides will be used on mungbean by the Asian farmer until such time as those that give broad spectrum weed control without crop damage have been identified, and until the yield potential of the crop has been increased substantially.

## **REFERENCES CITED**

135

Table 4. Effect of different herbicide treatments on mungbean yield and degree of weed control; AVRDC, 1976.

internet and a second	aver of the second s	an an ann an Anna an Anna Anna Anna Ann			ontrol:	
Herbicide	nato	Yield spring summer	annua	l weedsa	Сурегие г	<u>otundus:</u>
			spring	summer	summer	elerupe≠ Aut
		g jagester i j	± } \$.	<u>a ta an an an an</u>	in <u>Contract</u>	<u>, y (69,00)</u> 
ang	- kg/ha -	t/ha			%	
		1.3	94	86	на на сет <mark>8</mark> лен Серит сод 2901 г	ana ang san san sa Kuru
Pendimethalin	0.5	1.9 <sup>5</sup> 4.51	98	69	0	7.58064
Handweeded	ngg ver gegante tal aftraat	1.0 2.2		Sector there are the	Send Collocate to set the of	eq mail and the
Butralin	2.0	1.2	100 W H	nt pair <b>73</b> 5 award Ervord boop Red	o si oppul <b>43</b> un A oj novispicati u	opur soptato; opur rojnos:
Butralin	1.0	1.1 1.8	99 <sup>17494</sup>	/⇔59 <b>56</b> ×13€30 5 dornw ,asbrol	abr sa nao <b>o</b> naa Maansaasgabaa	nana stanti Gorg stanti
Unweeded	une i competente	1.6 2000 1.6 20000	П()?x	ase pina and m	tivede ther, this planted after	กลางชื่อเกิด แ

<sup>a</sup>Elevisin indica, Echinochloa colona, Amaranthus spinosus (spring only), and Portulaca oleracea.

<sup>1.</sup> Asian Vegetable Research and Development Center. Mungbean report for 1975. Asian Vegetable Research and Development Center. Shanhua, Tafwan, 1976.

- Castin, E:M., et al. The effect of different, weed control practices on crop yield and weed, weight in solecropped and intercropped corn and mungbeans. Paper presented at 7th Annu. Conf. Pest Contr. Counc. Phil. Cagayan de Oro City. May 5-7 1976
- May 5-7, 1976. 1:545
- 3. Envi, B.A.C. An analysis of the effect of weed competition on growth and yield attributes in sorghum (*Sorghum vulgare*), cowpea (*Vigna unguiculata*), and green gram (*Vigna radiata*). J. Agr. Sci. 81(1973):449-453.
- 4. Lantican, R.M. Field crops breeding for multiple cropping patterns. Paper presented at a "Symposium on cropping systems research and development for the Asian rice farmer" IRRI, 002602 Hises H

## Discussion

of aldations show

Ballon: PI Would like to ask Mr. Chiang if he has observed any adverse effects of irrigation when applied before flower formation.

M. Y. Chiang: No adverse effects were observed. However, irrigation stimulated weed growth so that we had to spend more time weeding.

Ballon: What type of irrigation is most effective for Malaysia?

M. Y. Chiang: We normally practice flooded and furrow irrigation. We have not made any comparative study on the effectiveness of each method. However, the type of irrigation used would depend on whether we plant on the rows or on the furrows. A stand to see the second standard to see a

Aspe: Why don't you irrigate the field right after planting? Do you think that irrigating the field right after planting will reduce germination or will it help them germinate?

M. Y. Chiang: We applied 70 mm germination water which we think will balance the initial water requirement. In the dry season planting, as with our experiment, irrigation is essential for germinating mungbean seeds.

H. F. Chin: What are the prospects of preemergent herbicides for weed control in mungbean, Dr. Moody?

Moody: If consistently high yields can be obtained, the prospects for use of pre-emergence herbicides when mungbean is grown during the wet season or under irrigation look good provided suitable compounds can be identified. Presently, available pre-emergence herbicides, which require moisture to activate them, should not be used 6 when mungbean is planted after the main season crop and has to survive on residual moisture and <u>Ballon: -Mr.-Ng</u>, have you observed differences in end-of-season rainfally ends but the end-of-season rainfally ends but the end of season varietal presponse to date of solving in Malaysia?

Los Baños, Laguna, Philippines, Sept 21-24, \$1976. aporte a reavel an application for teacher and 

- 5. Madrid, M.T. Jr., and M.R. Vega. Duration of weed control and weed competition and the effect on yield. I. Mungbean (Phaseolus aureus L.) Phil. Agr. 55(1971):216-220. 10.00
- 6. Saroha; M.S., and O.P. Gupta: Anote on the evaluation of soil applied herbicides in the second Phaseolus aureus (green gram) and Vigna catjang (cowpea). India J. Weed Sci. 4(1972):124-125.
- 7. Singh, P., et al. Effect of some herbicides and their doses on weed population and yield of mung. Indian J. Agron. 16(1971):293-295.

Islam: In your experiment weeding four times gave the highest yield. Did you consider the cost of weeding with regard to increased yield.

Moody: None of the data presented indicates that the highest yields were obtained with four weedings. Envi (1973) reported that the highest yields were obtained with three weedings. He did not consider the cost of weeding with regard to the increased yield. However, if the assumption is made that it takes 20 man-days to weed a hectare of mungbean and that the wage rate is 8.00/day and mungbean sells for P 1.00/kg, then it would be profitable to do three weedings in mungbean based on Enyi's data.

Ballon: What is the prospect of using postemergence herbicides on mungbean crops?

Moody: None of the presently available selective post-emergence herbicides are suitable for use on mungbeans. Prospects of one being developed do not appear great. Non-selective herbicides could be used provided they are applied as directed applications.

Yang: Dr. Wood, what specific mungbean diseases have you observed in Australia's northern territories, particularly during the wet season?

Wood: We have experienced very few problems with diseases in wet season crops. Sporadic outbreaks of "little leaf" especially in the December sowings sometimes occur. This is believed now to be a bacteria Rickettsia transmitted by leafhoppers. In dry season crops, powdery mildew is a serious problem. On the whole insects are a more serious problem than diseases. This is possibly a result of strict quarantine procedures adopted for seed brought into the area.

----

Ng: Not at this stage in our program, but we would like to investigate this later.

<u>Ahmad</u>: What is the relationship of seed yield and dry matter yield. Table 2 did not indicate a consistent positive correlation between the two characters.

Ng: There was no consistent positive correlation as can be seen in the significant differences among sowings in the harvest index.

Laing: Have you conducted any experiments on the use of dry lime to dry seeds for storage?

H. F. Chin: No. Once the seed is properly dried, there is no exchange of moisture anymore. The farmer only has to dry the seed and seal the storage container properly.

<u>Ramanujam</u>: How was the moisture content reduced? In most places, the atmospheric humidity at harvest and/or insufficient sunshine may prevent this without artificial heat.

<u>H. F. Chin</u>: The moisture content of mungbean seeds was reduced by sun-drying. In case of wet weather, artificial drying may be necessary.

Lawn: In Indonesia, I have seen farmers include small bags of quicklime in sealed containers for seed.

<u>H. F. Chin</u>: This method of using quicklime in packeted seeds will further enhance the storage life of seeds.

Ballon: What is the most practical and economical way to store mungbean seed?

H. F. Chin: In my opinion the use of polythene bags is more economical and simple. I have not experimented on the effect of various chemicals. As long as seeds are low in moisture and clean, insects do not survive inside the polythene bags.

<u>Park:</u> Is weevil infestation a problem in Malaysia? Do you spray any insecticide before harvesting your material? Have you seen any weevil eggs on the seed?

H. F. Chin: Weevil infestation is a problem in Malaysia. Insecticide, 'Rogor 40,' is sprayed on our crops prior to harvesting. There was no sign of weevil infestation damage or eggs on the seeds.

Engel: We have heard six papers this morning on the production and management of mungbean but none has mentioned the main objective of our research: high protein production. I would be interested in hearing from the speakers about the effects of various management practices on protein content,

<u>Wood</u>: Data are presented in our paper indicating the range of crude protein ( $%N \times 6.25$ ) recorded in the wet and dry season sowings of our mungbean collection. These data show that the range of protein content was about 25 to 33% in both sowings. The variation in protein content is much less than the variation in yields and so yield of protein per hectare is more dependent on yield than protein content. Also, we have observed dilution and environmental effects. Extreme temperatures in northern Australia decrease rhizobial activity which, expectedly, affects protein content.

Engel: Is there really a dilution effect?

<u>Wood</u>: It is hard to say. There are other environmental factors involved also. I am a little bit concerned that we are generalizing yields of certain varieties which are tested in different countries under different cropping and environmental conditions.

<u>Carangal</u>: I see your point and I appreciate your concern. The trials are not that uniform. Different cultural patterns are involved. Our main objective in these trials is to see the overall performance of varieties under different environmental conditions so that we can determine which to recommend to countries where the trials are conducted.

Laing: Did you find any variety photoinsensitive in your work in the International Mungbean Nursery?

Poehlman: The term "photoinsensitivity" is often misused. It is not possible to state that a variety is photoinsensitive - not even in wheat unless it has been tested over the entire range of photoperiod. We examined the mungbean strains only over a range of 12 to 16 hours. Some strains were less sensitive; none were insensitive within the range.

<u>Grewal:</u> Did you come across root rot in mungbean at your station or in any other station where mung nurseries sent by you were grown?

Poehlman: At Columbia, Missouri, we occasionally found a dead plant and suspected root rot but did not identify the organism responsible. In the International Mungbean Nurseries root rot did not appear to be a serious problem at any location.

# Protection

MUNGBEAN DISEASES AND CONTROL

Charles Y. Yang --- 141

POWDERY MILDEW AND CERCOSPORA LEAF SPOT OF MUNGBEAN IN THE PHILIPPINES

F.C. Quebral --- 147

GENETIC POLYMORPHISM AND ONTOGENETIC ISOZYME PATTERNS OF CERCOSPORA LEAF SPOT RESISTANT AND SUSCEPTIBLE VARIETIES OF TWO VIGNA SPECIES

Desiree I Menancio and D.A. Ramirez --- 149

FUNGAL DISEASES OF MUNGBEAN IN THE PHILIPPINES

Lina L. Ilag --- 154

MUNGBEAN SCAB IN INDONESIA

Mukelar Amir --- 161

DISEASES OF MUNGBEAN IN INDIA J.S. Grewal --- 165

VIRUS DISEASES OF MUNGBEAN IN INDONESIA

Mitsuro Iwaki and Hamid Auzay --- 169

-continued-

## Protection

VIRUS DISEASES OF MUNGBEAN IN THE PHILIPPINES

Dante R.A. Benigno and Angelita C. Dolores --- 173

BREEDING FOR YELLOW MOSAIC VIRUS RESISTANCE IN MUNGBEAN

T.S. Sandhu --- 176

MAJOR MUNGBEAN INSECT PEST MANAGEMENT ALTERNATIVES H.S. Chiang, C.Y. Su, and R.I. Rose --- 180

INTRODUCING PEST CONTROL TECHNOLOGY TO A LOW MANAGEMENT CROP: THE MUNGBEAN EXAMPLE IN THE PHILIPPINES

> J.A. Litsinger, E.C. Price, R.T. Herrera, J.P. Bandong, M.D. Lumaban, C.B. Quirino, and M.D. Castillo --- 183

> > CRITICAL GROWTH STAGES FOR INSECTICIDAL APPLICATION IN MUNGBEAN

> > > R.S. Rejesus and V.P. Banasihan --- 192

PLANT PARASITIC NEMATODES OF MUNGBEAN IN THE PHILIPPINES M.B. Castillo and J.A. Litsinger ---- 195

> CHARLES Y. YANG is Plant Pathologist and Legume Program Leader, AVRDC, Taiwan, R.O.C.

140

. . .

Charles V. Vang

Mungbean and its close relative, blackgram (*Phaeeolus mungo*), are widely grown throughout the tropical countries of Southeast Asia and India, where they are used as a human food in the form of bean sprouts, green beans, boiled dry beans, noodles, and candy confections. The crop also appears suited to production under both dryland and irrigated conditions. Since the mungbean is grown under a wide variety of soil and climatic conditions, it is exposed to numerous diseases, and these are partially responsible for low yields in this region.

Mungbean diseases are caused by parasitic organisms such as fungi, bacteria, nematodes, viruses, and mycoplasma that depend on the host plant for their nutrition. The constant feeding of these organisms weakens the mungbean plants so that they do not grow properly and fail to produce maximum yields. The severity and prevalence of pathogens are determined by environmental conditions, such as temperature and humidity. Therefore, some mungbean diseases are geographically limited, whereas others are widely distributed. Usually, all mungbean diseases do not occur every year in a locality, and it is also not unusual to find fields with several diseases present. A disease may be very destructive in a host cultivar grown in one season but may not appear the next.

A total of 26 diseases are known to attack mungbeans, most of them are found in tropical and subtropical Asia. In this paper the more important diseases, whose presence in mungbean cause losses severe enough to merit control measures, are listed and referenced. Using resistant varieties is the emphasis of control since the cost of using chemicals may be beyond the reach of many mungbean farmers, and is uneconomic for most diseases. A more detailed discussion of mungbean diseases and controls will be published as a monograph by AVRDC in 1978.

## FUNGAL DISEASES

A large number of fungi parasitize mungbean and the diseases caused by them vary greatly in importance. As presented in Table 1, there are at least 9 types of mungbean diseases which are known to be caused by fungal pathogens. Of these, damping-off or collar rot, seedling blight, and root rot, are caused by soil-borne plant parasites. The rest are caused by air-

....

and generative states and the

## SOIL-BORNE DISEASES

Mungbean c, e prone to infection by soil-borne pathogens. Diseases such as pre-emergence and post-emergence damping-off or seedling blight are caused by a group of soil fungi, exerting the disease effect in a concerted fashion; whereas, in other cases, one fungus, such as *Rhizoctonia solani*, can affect many parts of the same plant at different growth stages.

see and bein complete constructions and sub-

## AIR-BORNE DISEASES

Most of air-borne fungal diseases can spread through localized air movement for a shorts and distance or, by wind for a long distance. The diseases and damages which they cause are usual-

Disease name	Causal organism	Reference	
Damping-off, collar rot	Pythium aphanidermatum; Р. ultimum: Rhizoctonia воlani	2-4, 16, 22 2-4, 14, 18, 46, 63	
Seedling blight	Phomopsis sp.	51	
Root rot.	Macrophomina phaseolina; Rhizoctonia solani	2-4, 18, 46, 48, 51	
-Anuparts medits Least spot at a p eriotics and a p outed leaders to at become at 	Cercospora canescens; C. oruenta; Macrophomina phaseoli; Sclerotium rolfsii; Alternaria alternata	1-4, 28, 41, 48, 51, 59, 23 29 11	
Powdery mildew	Erysiphe polygoni (Oidium sp.)	2-4, 41, 48, 55, 59	
Rust	inanopoora paongrinoso	48, 51, 59, 62 49, 5 64	
Anthracnose	Colletotrichum lindemuthianum	48, 51	
Leaf blight; Rhizoctonia Web-blight: gbodom.e.: algor pacto	Tanatephorus cucumeris; Curvularia eragostidis; Synchytrium phaseoli; Rhizoctonia Sp.	61 6 63, 36	
Scable by the second second	Elsince iwatae	30	

Table 1. Mungbean diseases caused by fungal pathogens; AVRDC, 1977.

ly dramatic and heavy should epiphytotic conditions prevail in a large cultivated area. Infection of mungbeans by many air-borne fungal pathogens is primarily expressed through external symptoms on the diseased leaves. If severely attacked, premature defoliation will usually result. Complete defoliation at any time can significantly reduce the plant height, number of pods/plant, and grain yield. The greatest reduction occurs when mungbean plants are defoliated at the early-podding stage 8 wks after sowing (4). A 95.3% reduction in mungbean grain yield resulted from a complete defoliation (9).

## 906667136655

## BACTERIAL DISEASES

Only 2 bacterial diseases - bacterial leaf spot and halo blight - have been found on mungbean (Table 2).

Since the bacterial plant pathogens are basis: of morphology are difficult and inadequate to siparticular parasitic relationships with the mung-[herefore, for a successful identification of

any disease caused by a bacterial pathogen, all morphological and physiological character, serology, and pathogenicity tests on the host range must be employed.

## and it stigt at the se NEMATODE DISEASES

## anat-Huz yd taace - ----

Whenever grown, mungbeans are attacked and often seriously injured by various plant parasitic nematodes. Nematodes are tiny, round wormlike animals, but the adult female of centain a kinds are swollen, being pear- or lemon-shaped. The majority of nematodes are invisible except through a microscope; however, the large forms. can be seen with the naked eye. They appear as small white specks on infected roots, particularly when these roots are brown from decay.

A number of plant parasitic nematodes can attack mungbean plants and cause injury or yield Since the bacterial plant pathogens are losses (Table 3). However, only a few detailed extremely minute, their differentiation on the differentiation for the description of the nematodes and their bean hosts are currently available.

		ふう (*1) とうしょう (おびりんけ) いわに しんりんしょう
Leaf spot; bacterial blight Halo blight	Xanthomonas phaseoli Pseudomonas phaseolicola	<pre>&gt;***********************************</pre>
1e 3. Mungbean diseases cau	used by nematodes; AVRDC, 1977.	ม (การสารรับ (1975)) (การสารรับ (1975)) (การสารรับ (1976)) (การสารรับ (1976)) (การสารรับ (1976)) (การสารรับ (1976))
	Scientific name	Reference a structure to the
Root-knot nematodes	Meloidogyne incognita M. incognita aorita M. javanica M. arenaria	7, 8, 15
Soybean cyst nematode	Heterodera glycines	10
Reniform nematode	Rotylenchulus reniformis	39

## Table 2. Mungbean diseases caused by bacterial pathogens; AVRDC, 1977.

<sup>a</sup>Nematodes belonging to Aphelenchoides, Aphelenchus, Heliotylenchus, Pratylenchus, Tylenchorhynchus and Tylenchus were also found on mungbean plants.

## and the state of the

:

Table 4. Virus diseases reported on mungbean and blackgram; AVRDC, 1977. . .

Causal agent	Also known as	Reference	an the second
Yellow mosaic virus	Yellow mosaic of mung; yellow mosaic	27, 31, 34, 35, 51, 57, 59, 60,	49, <u>59</u> , 62,
Mungbean yellow mottle virus	Mungbean yellow mottle; M	ne se den linnen i de den seen en en de de la MYMV: linne 361 4a en de de la register	· · · · · · · · · · · · · · · · · · ·
Mungbean mosaic virus	MMV	18, 19, 41	Эн илинги
Mungbean mottle virus Greengram mosaic virus	Mungbean mottle; MMV	Соянн Бар портнений (Биал Соянн н <b>3, 4</b> роры рынски) Свесский н (Эбн) (А <b>44</b>	ologi da ad Koongasa
one andre of the manual leader with	M-TMV vi (autorited)	Fund 35 45 49 56	Mi crateni Oli , newssi 58
Leaf crinkle virus of urd	Blackgram leaf crinkle vi leaf crinkle; BLCV	irus;,,21,,32,,33,,35,,	7, 16075) 51, 62706) 11(3761)di
Leaf curl virus art-655 og at	Leaf Curl solutenna a	10124363 35, (51 .8 cibada	,offises:
Blackgram sterility nosaic virus Satellite tobacco necrosis virus	S BSMV 10 SPECERTI	s needyaa, acodyaan itte 199 Nation - Santasi 199 National - Santasi	n the end 11-99.
	117 TERI Taran Francistati	allisses all have 2	3 montheast

#### **VIRUS DISEASES**

Many different types of viruses can infect mungbeans. Unfortunately, confusion often exists 9. Enyi, B.A. Effects of defoliation on growth in the literature owing to insufficient infor-and-yield in-groundnut (Arachis hypogea), mation or incomplete studies. As presented in Table 4, at least 11 mungbean diseases have been reported to be caused by viruses. However, only the few frequently encountered will be described here.

To use resistant mungbean varieties for a given virus disease is the only effective means of control. Weeding, sanitation measures, and the control of insects, if identified as virus transmitting vectors, can help reduce the incidence and severity of some mungbean viral diseases.

#### MYCOPLASMAL DISEASES

- 1. <u>Phyllody</u> is caused by a virus, possibly a mycoplasmal-like organism, and is characterized by the transformation of floral parts into leaf-like structures.
- 2. Mungbean witches' broom (MWB) is a minor disease of mungbean first observed at AVRDC in a field trial.

#### **REFERENCES CITED**

- 1. Ahmed, Q.A. Varietal resistance and susceptibility of Phaseolus radiatus towards Cercospora. Sci. and Culture 14(1949)10:436.
- 2. Asian Vegetable Research and Development Center. Annual Report 1972-73. Shanhua, Taiwan, ROC, 1974. p 18-23.
- 3. Asian Vegetable Research and Development ton actia Center. Annual Report 1974. Shanhua, Taiwan, ROC, 1975. p. 34-44.
- Asian Vegetable Research and Development Center. Mungbean Report for 1975. Shanhua, Taiwan, ROC, 1976. p 35-40.
- 5. Asian Vegetable Research and Development Center. Mungbean Report for 1976, Shanhua, Taiwan, ROC, 1977. of und, missic of und
- 6. Barman, B., et al. Leaf blight of green gram Bull. 23(1975)2:33-39. Caused by Curvularia eragrostidis: Currin Sci. 199 (2019) 199 (
- associated with mungbean, soybean and peanut in the Philippines. Phil. Agr. 59(1975)3-4: 91-99. - 25

city of Meloidogyne javanica on mungbean Phaseolus aureus Roxb. Phil. Agr. 59(1975)5-6: 189-195.

- cowpea (Vigna unguioulata), soybean (Glyoine max) and green gram (Vigna aureus). Ann. Appl. Biol. 79(1975)1:55-56.
- 10. Epps., J.M., and A.Y. Chambers. Mungbean (Phaseolus aureus), a host of the soybean cyst nematode (Heterodera glycines). Plt. Dis. Rept. 43(1959)9:981-982.
- 11. Gupta, B.M. New disease on mungbean from Udaipur, Rajasthan, India. Plt. Dis. Rept. i filet 54(1970)6:453. 14.671.551
- 12. Gupta, R.B.L., et al. Efficacy of different fungicides against powdery mildew of moong. Ind. Phytopath. 28(1975)2:164-166.
- 13. Huang, Cheng-Chiu. A critical note on the scientific name of the leguminous plant "Lu tou". Acta Phytotaxonom. Sinica. 10(1965)1:103-104.
- 14. Huang, C.S., et al. Screening for varietal resistance to Rhizoctonia damping-off in mungbean and other legumes. Plt. Protection Bull. 17(1976)4:8.
- 15. Plant parasitic nematodes in Taiwan. Monograph Ser. No. 1. Inst. Bot., Academia Sinica, Taiwan, Rep. of China, 1972.
- 16. Jaganathan, T., et al. Studies on the damping-off of disease blackgram (Phaseolus mungo L.). Madras Agr. J. 61(1974)6:156-159.
- 17. Jhooty, J.S., and S.S. Bains. Evaluation of different systemic and non-systemic fungitoxicants for the control of damping-off of mungbean caused by *Rhisoctonia solani*. Ind. Phytopath. 25(1972)4:509-512.
  - 18. Kaiser, W.J., et al. Diseases of pulse crops (edible legumes) in Iran. Plt. Dis. Rept. 52(1968)9:687-691.
  - 19. Kaiser, W.J., and G. H. Mossahebi. Studies with cowpea aphid-borne mosaic virus and its effect on cowpea in Iran. FAO Pit. Prot.
- 21. Kolte, S.U., and Y.L. Nene. Studies on symptoms and mode of transmission of the leaf crinkle virus of urd bean (*Phageotus* 8. Catibog, C.S., and M.B. Castillo. Pathogeni-mungo). Ind. Phytopath. 25(1972)3:401-404.

- 22. Kraft, J.M. Effects of nutrients and inoculum density on the virulence of Pythium aphanidermatium and Pythium ultimum to mungbean seedlings. Dis. Abstr. Sect. B. 37(1967)11: 3744-3745.
- Kumar, S.M., et al. Macrophomina leaf spot of urid (*Phaseolus mungo* L.) I. Some observations on disease resistance. Mysore J. Agr. Sci. 3(1969)4:472-474.
- Litzenberger, Samuel C. Mungbeans (Vigna radiata). Washington, D. C., Office of Agr., AID, 1974. p 138-145.
- 25. Liu, H.Y., et al. Satellite tobacco necrosis virus from mungbean. Phytopath. 59(1969): 833-836.
- 26. Malhan, Indra., et al. Systemic activity of benomyl in urd bean (*Phaseolus mungo* L.). Acta Phytopath. Aca. Sci. Hung. 8(1973) 3/4:295-300.
- 27. Mathur, R.S., et al. The effect of vector control on yellow mosaic incidence on moong (mungbean) in India. Plt. Dis. Rept. 49(1965)2:166-167.
- Mew, I-pin C., et al. Inoculum production and evaluation of mungbean varieties for resistance to *Corcoopora canescens*. Plt. Dis. Rept. 59(1975)5:397-401.
- 29. Mishra, R.P., et al. Sclerotium leaf spot of urid (*Phaseolus mungo*). Ind. Phytopath. 24(1971)3:609-611.
- 30. Mukelar, A., et al. Mungbean scab in Indonesia. <u>In</u> Proceedings of the First International Symposium on Mungbean (this volume); Los Baños, Philippines, Aug. 16-19, 1977.
- Nair, N.G., et al.: Reaction of certain urd bean varieties to yellow mosaic virus of mungbean. Ind. Phytopath. 27(1974):257-257.
- Narayanasamy, P., and T. Jaganathan. Sources of resistance to black gram virus diseases. Madras Agr. J. 60(1973)9-12:1836-1938.
- 33. Seed transmission of black gram leaf crinkle virus. Phytopath. Z. 82(1975):107-110.
- 34. Nariani, T.K. Yellow mosaic of mung (*Phaseolus cursus* L.). Ind. Phytopath. 13(1960):24-29.
- 35. Nene, Y.L. Viral diseases of some warm weather pulse (urd bean, mungbean, soybean, pigeon pea, and cowpea) crops in India. Plt. Dis. Rept. 57(1973)5:463-467.

- 36. Patel, M. K., et al.: A new Synchytrium on Phaseolus mungo: Curr. Sci. 18(1949)5:171.
- 37. Patel, P.N., et al. Studies on resistance in crops to bacterial diseases in India IV. Resistance in mungbean (*Phaseolus aureus*) to Xanthomonas phaseoli. Ind. Phytopath. 25(1972)4:526-529.
- 38. Patel, P. N., and J.K. Jindal. Bacterial leaf spot and halo blight disease of mungbean (*Phaseolus aureus*) and other legumes in India. Ind. Phytopath. 25(1972)4:517-525.
- 39. Prasad, S.K., et al. Root-knot nematode, Meloidogyne javanica (Treub, 1885) chitwood, 1949 and stem borer, Stomopteryx nertaria meyrick affecting green gram, Phaesolus aureus. Ind. J. Ent. 33(1971)1:55-60.
- Purseglove, J.W. *Phaseolus aureus* Roxb. Tropical Crops: Dictyledons 1. New York: John Wiley, 1968. p 290-294.
- 41. Quebral, F.C. Some diseases of legume (Mungo peanut, and soybeans) in the Philippines and their control. <u>In</u> IRRI Multiple Cropping Training Course, Jan-May, v. 4, 1974.
- 42. Rachie, K.O. Grain legumes of the lowland tropics: Mungbean. <u>In</u> K.O. Rachie & L.M. Roberts. Adv. in Agron. 26(1974):62-77.
- 43. Ramakrishnan, G., et al. Studies on a new mosaic disease of *Phaseolus aureus* L. Madras Agr. J. 56(1969)5:378-380.
- 44. Studies on new mosaic virus occurring on *Phaseolus aureus* Roxb. Madras Agr.J. 60(1973)7:465-468.
   45. Studies on mosaic
- 45. Studies on mosaic disease of blackgram (Phaseolus mungl L.). Madras Agr.J. 60(1973)7:469-471.
- 46. Ranganathan, K., et al. *Rhizoctonia* root rot on blackgram, lab-lab and French bean. Madras Agr. J. 60(1973)7:588.
- 47. Rangaswami, G., and S. Gowda. On some bacterial diseases of ornamentals and vegetables in Madras state. (Bacterial leafspot of *Phaseolus mungo* L.). Ind. Phytopath. 16(1963) 1: 74-85.
- 48. Rangaswami, G. Disease of pulses: Bengal gram, black gram, & green gram. <u>In his</u> Diseases of Crop Plants in India, 2nd ed. New Delhi: Prentice-Hall of India, 1975. p 257-269.
- 49. Raychaudhuri, S.P. Diseases of pulses pose a challenge to plant pathologists, breeders. Indian Farming 17(1968)1:39-43.

- 50. Schmitthenner, A.F., et al. Halo/blightalimits Ohio production of mungbeans. Ohio Rept. 1971. p 58-60.
- 51: Sen Gupta, P.K. Diseases of major pulse crops in India, PANS 20(1974)4:499-515.
- 52. Sharma, O.P., et al. Effect of seed treatment with systemic and non-systemic fungicides on the control of seedling blight of mung (*Phaseolus aureus*) caused by *Rhizoctonia* solani. Ind. Phytopath. 28(1975)1:114-115.
- 53. Shekhawat, G.S. and P.N. Patel. Seed transmission and spread of bacterial blight of cowpea and leaf spot of green gram in summer and
- monsoon seasons. Plt. Dis. Rept. 61(1977)5: 390-392.
- 54. Shyam, R., and P.S. Bhatnagar. Phyllody in black gram (*Phaseolus mungo* L.). Sci. and Culture 31(1965)6:312-313.
- 55. Soria, J.A., and F.C. Quebral. Occurrence and development of powdery mildew on mungo (*Phaseolus aureus* Roxb). Phil. Agr. 57(1973) 3:153-177.
- 56. Srivastava, K.M., et al. A mosaic diseases of black gram (*Phaseolus mungo*). Sci. and Culture 35(1969)9:475-476.
- 57. Varma, J.P., et al. Occurrence and incidence of virus diseases of moong and urid in Haryana. Ind. Phytopath. 26(1973)3:592-594.

. . . .

diale.

- 58. Verma, G.S., et al., Studies on the virus diseases of pulse crops in Lucknow and its suburbs (urd. moong, arhar, pea, beans, soy-
- bean, lobia). Proc. 3rd. Ann. Workshop Cong. on Pulse Crops, New Delhi, 1969. p 117-123.
- 59. Vidhyasekaran, P., and D. Jandasamy. Carbohydrate metabolism of *Phaseolus aureus* infected with obligate and facultative parasites. Ind. Phytopath. 25(1973)1:48-54.
- 60. Virmani S.S., et al. Note on the screening of greengram germplasm against yellow-mosaic virus disease in India. Ind. J. Agr. Sci. 46(1976)5:243-245.
- 61. Wang, T.C., and C.Y. Yang. Mungbean leaf blight - A new disease of mungbean. Plt. Prot. Bull. 17(1976)4:8-9.
- 62. Williams, F.J. et al. Serious and new diseases of pulse crops in India in 1966. Plt. Dis. Rept. 52(1968)4:300-304.
- 63. Williams, R.J. Plant pathology in the grain legume improvement program at IITA (cowpea, soybean, lima bean, mungbean). Proc. of the first IITA grain legume improvement workshop, 1973. p 261-268.
- 64. Yang, C.Y. Soybean rust in Eastern Hemishpere Paper presented at Asia-Oceania Soybean Rust Workshop/Seminar, Manila, Philippines, Feb 28-Mar 4, 1977.



F.C. QUEBRAL is an Associate Professor, Department of Plant Pathology, College of Agriculture, UPLB, Laguna, Philippines

## Powdery Mildew and *Cercospora* Leaf Spot of Mungbean in The Philippines

F.C. Quebral

The diseases of mungbean in the Philippines that merit attention are powdery mildew and *Cercospora* leaf spot.

#### POWDERY MILDEW

Powdery mildew has been consistently observed on production plantings both at experiment stations as well as on farmers' fields. The disease is caused by a fungus whose development is favored by high relative humidity, cool nights, and trace amounts of rainfall (4). The disease is, therefore, prevalent during the dry season planting (Jan-Feb), when abundant spores can be caught, and practically absent during the rainy season.

Powdery mildew is chiefly a leaf disease. The first visible symptom of infection is the appearance of small white, powdery spots on the upper leaf surface. This white superficial fungus growth later covers part or all of the leaf surface. From a distance, an infected fields looks as if it was intentionally dusted with flour. Severely infected leaves gradually turn yellow, then brown, and defoliate. Tests conducted at the University of the Philippines at Los Baños College of Agriculture (UPLB) showed that powdery mildew can reduce yield as much as 21% when all the leaves are covered with mildew colonies at flowering time (3).

Field experiments conducted in 1968 showed that powdery mildew can be effectively controlled by timely spraying of benomyl fungicides at the rate of 30g/100 liter at least twice during the growing season at 10-14 day intervals (Table 1).

Since benomyl is also claimed to have systemic activity, we conducted a greenhouse test with benomyl incorporated in the soil for the control of powdery mildew. Results indicated that benomyl, when mixed into the soil at 0.5, 0.25, 0.15, and 0.07 g/400 cc of rooting medium, provided complete protection against powdery mildew for 70 days (1).

Various mungbean accessions obtained from the UPLB-CA-SEARCA germplasm, bank were tested for their reactions against powdery mildew in pots and microplots in 1973. A disease assessment was made at the flowering and pod initiation stages. Table 2 shows the disease reaction.

#### CERCOSPORA LEAF SPOT

CES 14, 55, and the MG series now widely planted in the Philippines are highly susceptible to *Cercospora* leaf spot. Caused by a fungus, the disease is serious during the wet season

Table 1.	Yield of mungbean CES 14 in protect	ed
	and unprotected plots; UPLB-CA, 196	8.

------

Treatment	Mean yield (kg/ha)
Protected	1,138.5
Unprotected	902,5

1002 1091 ONOCCOSSES 200 W91485 Table 2. Comparative reaction of different acces-29010 sions of mungbean and perennial mungbean (PM) to powdery mildew at various stages of growth; UPLB-CA, 1973

Acc. No.		lowering microplot		Initiation microplot
<i></i>				
226	S	I-S R	S	S
290	R-I	The R of the A	1-S	R
291	S	R-I	Š	ï
292	R-I		R-I	Ř
293	R	R	R	R
294	R	R	R	R
295	R	T	n c	r r
		L	3	1
270	Γ.	The Repair to	Kel	et de la re <b>R</b> úcia de la
2/9 35-3	ារ <b>ដ</b> ោះ ខ្	e ete <b>R</b> a transforme	R	ach e E <b>R</b> eise san
304	K	EstoRay Provide	R	ਅਤੇ⊈_8 <b>.</b> R⊂ ⇒
305	sta R-I	$e^{i\epsilon t}$ is $\mathbf{I}_{i}$ , such that	S	9 14 46 <b>1</b> 9 70 0
306	R	R	R	R
450	R-I	R	S	R
PM	. R	$\mathbf{r}_{\mathrm{res}} = (\mathbf{R}_{\mathrm{res}})_{\mathrm{res}} \mathbf{r}_{\mathrm{res}}$	Ř	R

planting (Jun-Oct) and can reduce mungbean yield by 23% when 75% of the follage is killed (2).

The first and visible symptom of infection is the appearance of water-soaked spots on the leaves. Later, these spots become tan to reddish-brown necrotic areas with small gray centers. The individual spots may join, causing large dead areas on the leaves. Severely infected leaves may have 50-100 spots. A heavy infection of *Corcospora* causes pre-mature drying and defoliation. Paired plot experiments conducted at UPLB-CA during the 1969 wet season planting showed that spraying with benomyl twice at 10-day intervals during the growing season at the rate of A30 g/100 liters of water effectively controlled leaf spot (2). (Table 3).

Table 3. Effect of leafspot control on mungbean yield; UPLB-CA, 1969.

Mean yield (kg/ha)		
• 764.33		
587.19		

Spore trapping at UPLB-CA Experiment Station during the 1975 wet season planting showed that *Cercoapora* spores were abundant in September, and present on all days sampled with a daytime peak and gradually decreasing at night. *Cercospora* leaf spots were also present in the fields during September.

The hybridization program at UPLB-CA has produced a variety, CES ID-21 (Pag-asa), which is highly resistant to powdery mildew and moderately resistant to *Cercospora* leaf spot.

#### REFERENCES CITED

- 1. Quebral, F.C. Greenhouse test for controlling mungbean powdery mildew by incorporating chemical in the soil. Phil. Phytopath 5(1969) 1-2:52-54.
- Quebral, F.C. and I.C. Cagampang. Influence of *Cercospora* leaf spot control on yield of mungbean. Agriculture at Los Baños 9(1970)4: 4,7,12.
- 3. Quebral, F.C. and R.M. Lantican. Effect of Benlate on powdery mildew and yield of mungbean. Agriculture at Los Baños 9(1969)1:13-14.
- 4. Soria, J. and F.C. Quebral Cocurrence and development of powdery mildew of mungo. Phil. Agri. 57(1973)3-4:153-177.

DESIREE I. MENANCIO and D.A. RAMIREZ are Instructor and Professor of Genetics, respectively, Department of Life Sciences, College of Agriculture, University of the Philippines, Los Baños, Laguna

# Genetic Polymorphism and Untogenetic Isozyme Patterns of *Cercospora* Leaf Spot Resistant and Susceptible Varieties of Two *Viana* Species

Desiree I. Menancio and D.A. Ramirez

149

Resistance and susceptibility are alternative reactions exhibited by a plant in the course of plant infection. The first is characterized by suppression of the disease and subsequent recovery of the plant; whereas, the latter is the enhancement and development of the disease leading to the plant's untimely death. Isozymic analyses of disease conditions help us understand the underlying concept between resistance and susceptibility. Resistance reaction is attributed to the activation of endogenous enzyme systems accompanying altered metabolic pro cesses.

Plant peroxidases have been particularly useful for these studies because of their presence in all plants. Several species of crop plants are reported to have high peroxidase activity and greater numbers of isozymes in the course of diseases and injuries among the resistant varieties as compared to their susceptible counterparts. These isozymes can be separated by gel electrophoresis. They have been shown to vary with plant genotypes, developmental stage, organ, tissue, and location in the cell.

Catalases, on the other hand, have no defined catalytic function. However, they are often associated with peroxidase inhibition. They show the same ubiquity and heterogeneity in the plant system.

Genetic polymorphism is finding increased use in plant breeding. It is a very convenient supplementary tool in screening procedures since it does not resort to destructive methods. Electrophoretic patterns can be obtained rapidly and with small amounts of tissues. Thus, a large number of single plant selections can be tested without sacrificing the whole plant. It appears to be useful both as a preliminary test and as a determinant of genetic origin.

The mungbean plant provides suitable material for studying enzyme profiles. A wide range of disease responses have been observed during the plant's development. Practions range from near immunity to total susceptibility. On this basis, we conducted an ontogenetic study of the enzyme activities of resistant and susceptible varities of *Vigna radiata* and *Vigna mungo*. A second objective was to determine possible differences in peroxidase and catalase patterns. between resistant and susceptible varies, and to establish the period in the plant development when these differences occur.

MATERIALS AND METHODS

We used one Vigna mungo and 10 V. radiata varieties in this study. Five mungbean we aureau aq

varieties were reported resistant to *Cercospora* leaf spot, and 5, susceptible. *V. mungo* was found almost immune to the disease. All the plants were grown in clay pots. A sample collection was made every 7 days from germination to pod-bearing stage. From each plant, 2 leaves were collected and analyzed for peroxidase and catalase patterns and activities using starch gel electrophoresis. For each variety, 3 replications were provided, each with 20 plants.

SUCUTIE

RESULTS AND DISCUSSIONS

#### Peroxidase Analysis

Eleven mungbean varieties were examined for possible isoperoxidase differences. One cathodic and 5 anodic banding patterns were detected (Fig. 1); 3 anodally distinct patterns in the resistant accessions (Group I) and 2 in the susceptible accessions (Group II). The cathodic


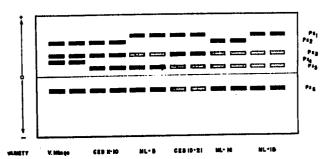


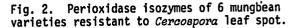
Fig. 1: Composite diagram of banding patterns of peroxidase isozymes detected in crude leaf extrace of 11 varieties of mungbean.

banding pattern observed was common to both groups. The primary difference between Group I and Group II anodic patterns is the absence of Px 4, or Px 5 in the latter. Furthermore, the bands in Group I were generally darker stained than those in Group II, indicating the probability of higher activities of isoperoxidases in the resistant varieties than in the susceptible ones. This relatively small amount of variability in isoperoxidase patterns of *Vigna* species is in marked contrast to the high degree of variability observed in other crops like *Zea mays* (1), barley (4) and *Cucurbita pepo* (2).

Using the number of bands observed at different stages of plant development, we found significant statistical differences between the 2 groups. These findings indicate that isoperoxidase patterns may be used as a selection index for resistance to *Cercospora* leaf spot of mungbean.

A significant deviation from the banding patterns exhibited by the resistant varieties and the was that of the variety CES 1D-21, a highly resistant variety produced at UPLB-CA. The number of isoperoxidase bands in this variety were not statistically different from any of the susceptible varieties. However, upon closer examination, we observed that this variety differs from susceptible varieties in its isoperoxidase pattern. This indicates that it is not the quantity of isoperoxidases that would be different in a resistant variety but the quality of the isozymes, and confirms that a particular enzyme can be chiefly, if not exclusively, responsible for induced resistance in the plant. Note that all the resistant varieties exhibit Px 4 or Px 5. and that these 2 isoperoxidases were not observed in any of the susceptible varieties (Fig. 2 and 3).








Fig. 3. Perioxidase isozymes of 5 mungbean varieties susceptible to *Cercospora* leaf spot.

Within each group, we observed further subgroup differences. These were classified into the 5 distinct anodic class A banding patterns obtained only from V. mungo. It has the characteristic band No. 4 (Px 4) which is not present in any of the other classes. Classes B and C, on the other hand were observed on all the resistant mungbean varieties. They appear to be quite similar because their main difference lies in Px 1 and Px 2. Class B possesses Px 2, while Class C has Px 1. In the susceptible group, class D and E also differed from each other in the same manner as classes B and C. Class D isoperoxidase pattern

150 J

was exclusive to PI 226657, while the rest of the susceptible varieties showed a typical class E banding pattern. The very distinct banding pattern of V. mungo may be a species characteristic since it was only in this accession where Px 4 was observed. This isozyme may also be responsible for the almost immune reaction of V. mungo to Cercospora leaf spot. Among the mungbean varieties, 2 patterns were distinctly those of the resistant varieties, and 2 were of the susceptible varieties. The resistant varieties have Px 5, which was not observed in the susceptible varieties. Both the resistant and the susceptible varieties have Px 1, Px 2, and Px 3, and the differences were only in terms of the intensity of the band stains. Based on these observations, it may, therefore, be concluded that Px 5 is the resistance factor in mungbean.

Diagrammatic representation of the zymograms of individual accessions are presented in Figures 2 and 3. Qualitative variability between individual isoperoxidases were observed in both resistant and susceptible groups. The fastest anodally migrating bands of each accession did not show any variability in intensity. Variability was more prominent in Px 3, Px 5, and Px 6. The differences in relative activity may be due to intrinsic differences in enzyme concentration in the leaves.

Table 1 shows the results of the ontogenetic studies of the different varieties which establish-

ed that, during the early seedlings stage, peroxidase activity was absent or at least minimal in both the resistant and the susceptible varieties. An exception is a V. mungo accession (CES x-10) which showed a single peroxidase band at one week after germination. Beginning the second week, a general trend of increasing intensity was observed (Fig. 4). While there was an increasing intensity of bands accompanying maturity, a fluctuation in the number of isoperoxidases was detected. Isoperoxidase 3 seemed to be the most affected by the development shift.

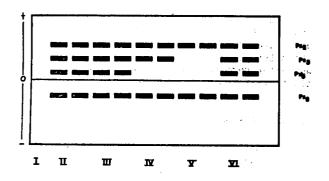


Fig. 4. Isoperoxidase patterns of CES X-10 at different stages of development: I-seed-ling; II & V- flowering; VI-pod-bearing.

Species/Variety			Stage of deve	lopment		,
	I	11	ÎII	IV	V	VI
ML-5	-	1,3,6	1,5,6	1,5,6	1,5,6	1,3,5,6
ML-16	-	1,3,5,6	1,5,6	1,5,6	1,3,5,6	1;3,5,6
ML-18	-	2,3,5,6	2,3,6	2,3,6	2,3,5,6	2,3,5,6
CES X-10	-	2,5,3,6	2,3,5,6	2,5,6	2,6	2,3,5,6
CES 1D-21	-	1,3,6	1,6	1,3,5,6	1,6	1,3,5,6
V. mungo	.4	2,3,4,6	2,3,4,6	2,3,6	2,3,4,6	2,3,4,6
CES 55		2,3,6	2,3,6	2,6	2,3,6	2,3,6
CES 87		2,3,6	2,3,6	2,3,6	2,6	2,3,6
M 350 .	`	2,3,6	2,3,6	2,6	2,3,6	2,3,6
londer Mungo	` <b>-</b>	2,3,6	2,3,6	2,6	2,3,6	2,3,6
PI 226657	S e	1,3,6	1,3,6	1,3,6	1,3,6	1,3,6

Table 1. Isoperoxidase bands present at different stages of development of several *Vigna* varieties; Philippines.<sup>a</sup>

 $a_{1-6}$  represents the isoperoxidase band number (Px).

suggests that different periods. Perhaps each isozyme is particularly attance of isoperoxidases activated at different periods. Perhaps each isozyme is particularly attaned to a particular cellular change during growth or senescence. The disappearance and reappearance of isoperoxidase 3 could be attributed to the repression of this isozyme by high auxin levels character stic of the vegetative-flowering stage, and its induction by ethylene near maturity (3). Further verification of the presence of these 2 hormones must be undertaken to establish the isozyme shift observed at different developmental stages.

In addition to using isoperoxidase patterns as a selection index to *Cercospora* leaf spot resistance in mungbeans, screening should be undertaken during the vegetative stage (2 and 3 wks after germination), and at pod-bearing (6 wks after, germination). It was during these stages that the Px 5 is detectable.

1.17

#### Catalase Analysis

A small variability in the number of isozyme patterns was detected for catalase. In all 11 accessions, there were only 2 anodally distinct patterns observed with 3 anodal bands and no cathodal bands (Fig. 3). The first pattern, which was observed only in the V. mungo accession, is composed of a single band. The second pattern, which was exhibited by all the other varieties, has 2 distinct anodal bands. This uniqueness in the catalase pattern of V. mungo corroborated the findings in this variety's peroxidase pattern. Statistical analysis for the catalase isozyme did not show significant differences between resistant and susceptible varieties which have similar catalase isozyme patterns (Table 2). Individual isozyme analysis did not show any qualitative variation among the different varieties. This further indicates that catalase isozymes cannot be used as a selection index for resistance to *Cercospora* leaf spot.

Developmental studies of catalase isozymes showed more pronounced qualitative changes (Fig. 5). There was an increase of one band from the




Fig. 5. Catalase isozyme patterns of CES X-10 at different stages of development: A-seedling; B- vegetative; C- flowering; and, D- pod-bearing.

Species/Varie	+		Weeks a	fter germinat	ion	
	J I	II	111	IV	V	VI
V. mungo	°	<b>3</b>	3	3	3	3
ML-18., 25, 20, 50	3. A. <b>2</b> %	. 1	. 1,2	1,2	1,2	1,2
ML-16: 8: 8: 5	<b>,2</b> ,1	1	1,2	1,2	1,2	1,2
ML-5 3, A, 8, 1	2	2	2	1,2	2	1,2
CES X-10 8	0, k, <b>:2</b> , (	÷, , , 2	···· 1,2	1,2	1,2	1,2
CES 10-21:	1, <b>2</b>	<u>)</u> <b>X</b>	3 <b>2</b>	2	1,2	1,2
CES 87 8,8,5	. <b>2</b> ·,	ð 🧠 <b>1</b>	1,2	1,2	1,2	1,2
PI 226657.,S	₹., <b>(2</b> , 5	5 <b>, 1</b>	2	:1,2	1,2	1,2
M 350 @,£,S	<b>h, (2</b> , 5	ð, <b>1,2</b>	a, E, <b>1,2</b>	1,2	1,2	1,2
Wonder mungo	e, <b>2</b> , i	ð, E. 1,2	ð, E. <b>1,2</b>	1,2	1,2	1,2

Table 2. Isocatalase bands present at different stages of development of several *Vigna* varieties; Philippines.<sup>a</sup>

 $a_{1-3}$  represents the isocatalase band number (Ct).

seedling stage to the vegetative stage. Both catalases and perpxidases showed increased activities from the seedling stage to maturity. Quantitative measurements of the relative activities of both enzymes will give more accurate information about the relationship between catalases and peroxidases.

## **REFERENCES CITED**

 Brewbaker, J. and Y. Hasegawa. Polymorphism of the major peroxidases of maize. Isozyme III. <u>In</u> C.L. Markert (ed.). Developmental Biology, New York: Academic Press, 1975.

- 2. Donna, W. and M. Alexander. The isoperoxidases of *Cucurbita pepoli*. Isozymes II. <u>In</u> C.L. Markert (ed.) Physiological Function, New York: Academic Press, 1975.
- Galston, A.W. and P.J. Davies. "Hormonal regulation in higher plants. Science 163(1969):642-645.
- 4. Le Berge, P.E., et al. Peroxidase isoenzymes in mature barley kernels. Can. J. Plant Sci. 53(1973):705-713.



EINA LUCILAGeis an Associate Professor, Department of Plant Pathology, College of Agriculture, UPLB, Laguna, Philippines . B/)

# Fundal Diseases of Mungbean in The Philippines

Lina L. Ilag

## INTRODUCTION

Several fungal diseases attack mungbean. Some of these diseases attack the plant at specific growth stages; others may cause infection at any stage.

## ANTHRACNOSE

Serious outbreaks of this disease occur in Mindanao, in the southern Philippines (2). It is specially severe during the rainy months.

#### Symptoms

In seedlings, brown sunken lesions are formed on the cotyledons and the young stems. In wet weather the lesions increase rapidly in size and number, and the young plant is killed. In pods, depressed black cankers appear, sometimes with flesh-colored centers. The seeds may also be infected. When such seeds are planted, the seedlings may die before emergence.

#### Cause

Anthracnose of mungbean is caused by Colletotrichum lindemuthianum (Sacc. & Mgn.) Bri. & Cav. (3). The fungus forms saucer-shaped erumpent acervuli. Filiform setae are present, 2-to. 4-septate, 3.5-12 um. Conidia are cylindrical or ellipsoidal, hyaline, non-septate. Conidia measure 3-6 um x 10-20 um. When present in mass they form pink or orange slimy drops.

#### CERCOSPORA LEAF SPOT

Carcospora leaf spot has long been a serious mungbean disease throughout the Philippines. It is especially severe during the rainy season but also occurs during dry months. The Philip-pines' "Pag-asa" variety has moderate resistance.

#### Symptoms

The leaf spots are somewhat circular to irregularly-shaped with tan or gray centers, and reddish brown or brown to dark brown margins. Lesions vary in size depending on the isolate

"Color pictures of the disease symptoms mentioned are shown on page 157

of the fungus and host variety. Individual lesions vary in size depending on the isolate of the fungus and host variety. Individual lesions increase in size and coalesce until the greater part of the leaf, or the entire leaf, turns brown and dries up. Defoliation may then occur. Plants of all ages are subject to infection.

#### Causal organisms

Two species of *Cercospora* were isolated from infected mungbean leaves and both were found to be pathogenic.

In culture and in the host tissues, the conidia of *C. canescens* Ell. & Mart. were acicular with a truncate base and narrow tip, hyaline, straight or curved, multi-septate, measuring 53-224 x 3.4-6.4 um with an average of 142.0 x 4.9 um. Conidiophores are multiseptate, usually straight or slightly curved, light brown, measuring 144-234 x 5.25-6.97 um with an average of 183.0 x 6.06 um.

C. cruenta Sacc. has multiseptate conidia, pale olivaceous, straight or slightly curved, obconic base, sub-acute tip, measuring from 54-181 x 3.6-5.0 um with an average of  $112.0 \times 4.2$  um. Conidiophores are light brown, sometimes branched, septate or non-septate. Fruiting by both fungi on the leaf surface is amphigenous.

The morphology of the 2 fungi agree with Chupp's description (1) except for slight variations in spore measurements.

Wells (5) attributed the cause of this disease in the Philippines to C. oruenta:

#### POD ROT OF MUNGBEAN

The disease was first observed in the summer of 1976 in various parts of Laguna. No previous report of the occurrence of pod rot is known. Serious damage can occur as entire pods blacken and rot before maturity.

#### Symptoms

The first symptom appeared 2 days after inoculation as a soft rot on unfilled young pods. Infection spread rapidly and, within 5 days after inoculation, the entire pod had rotted and turned dark brown to black. Darkening usually starts from the stem end and progresses to the tip of the pod. The infected pod, at first soft and soggy during the early stages of infection, eventually becomes dry and hard. If infection occurs after the pod-filling stage, but before the seeds are fully developed, the seeds become dark and shrivelled. <u>Cause</u>

Initial studies reveal that the associated organism forms pycnidia on the infected pod. After isolation, pathogenicity tests were performed.

The pathogen is *Diplodia* sp. Pycnidia are globose or subglobular, black, occur singly, immersed in host tissue, erumpent. Conidia are onecelled and subhyaline, becoming dark brown, 2-celled and striated with age, ovoid or ellipsoid, non-constricted, are borne on simple conidiochores. Pycnidia measure 285.6-938.4 um in diameter. Conidia are 16-38 x 11-17 um, and 28 x 14 um on the average.

The fungus also causes soft rots in pricked and unpricked pods of the common bean (*Phaseolus vulgaris*), cowpea (*Vigna sinensis*), and "sitao" (*V. sesquipedalis V. sinensis*). Six to 8 days after inoculation, specks of black pycnidia can be seen on the surface of infected pods. Under moist conditions a white to grayish velvety mat of mycelium may cover the pods. When the weather is dry, diseased pods dry up and become hard.

#### POWDERY MILDEW OF MUNGBEAN

The disease is most serious during the dry season and is practically nonexistent during the rainy season. The disease is favored by temperatures from  $22-26^{\circ}C$ , and relative humidities 80-88% (4).

#### Symptoms

Infection usually starts on the lower leaves. The earliest visible symptom is the appearance of small white powdery areas on the upper leaf surface. These powdery spots, which consist of the causal organism's structures, increase and may cover the entire leaf surface. In some instances the powdery mass may also be observed on the lower surface. In severe infections, the leaves turn yellow, wilt, and defoliate.

#### Causal organism

The cause is *Erysiphe polygoni* D.C. (4). In the Philippines only the asexual stage has been observed. Mycelium and spores are formed on the host surface with haustoria below the epidermis. Conidia are hyaline, one-celled, cylindrical, measure 25.1-33.7 x 16.4-21.4 um with an average of 28.0 x 18.4 um, produced in chains; conidiophores are simple, upright, bear chained conidia.

#### ROOT AND STEM ROTS

The mungbean seedling is susceptible to rotting of the stem near the soil. This makes the infected portion too weak to support the plant and

 $\Delta T_{\rm c}$ 

the young seedling dies. Older plants are alsough subject to root and stem rots which are caused by yarious fungily and as a local state of the second state sation in the second state.

## Symptoms and Causes

Lesions, caused by *Rhizoctonia solani* Kuhn, appear on the stem near the soil surface and are oblong to elongate, sunken and reddish brown to dark brown with clearly defined margins. The lesion may appear only on one side or may girdle the stem. Roughly circular to irregularly flattened (1-4 mm dia), brown sclerotial bodies soon appear embedded in the infected portion. Roots may disintegrate. Leaves soon wilt, and the plant dies. The host range of this fungus includes soybean, cowpea, tobacco, peanut, common garden bean, corn, eggplant, and pepper (5).

Root and stem rot caused by *Sclerotium* rolfeii Sacc. first appears as dark-brown lesion adjacent to or just below the soil surface. The lesion may later girdle the stem. Under moist conditions a white mycelial mat covers the lesion. Tiny, spherical sclerotia, the size of mustard seed, appear on the affected portion. Sclerotial bodies are whitish or cream at first and turn brown later. In severe cases, the leaves turn dark brown, wilt, and the plant dies.

Other fungi associated with mungbean root and stem rot are the various species of *Fuscarium* and *Pythium*. These fungi also cause damping-off in very young seedlings.

RUST

Mungbean rust has been present in the Philippines for sometime as a minor disease. Recently, however, we've observed that many commerical varieties of mungbean are susceptible to rust, and the occurrence of the disease appears to increase in frequency and in extent.

### Symptoms

The earliest symptom appears as tiny lightcolored flecks or spots on the lower and upper leaf surfaces. In a few days these become dark reddish-brown circular pustules about the size of a pinhead. The rusty or cinnamon-brown color is due to the uredinia containing powdery masses of spores which occur on both leaf surfaces. The pustules may be surrounded by a yellow halo. After some time the leaf turns yellow, then brown as it dries up, shrivels, and defoliation occurs.

#### <u>Causal organism</u>

The disease is caused by Uromyces vignae Barcl Uredinia are sub-epidermal in origin, erumpent, amphigenous, cinnamon-brown on petioles. Uredospore one-celled with 2 usually supra-equatorial pores, obovoid or broadly ellipsoid; wall, echinulate throughout, light golden, 1.2-1.73 um thick. Uredospores measure 25.4-32.0 x 18.8-25.0 um. No other spore stage aside from the uredinial stage was observed.

#### **REFERENCES CITED**

- 1. Chupp, C. A monograph of the fungus genus Cercospora. Ithaca, New York, 1953.
- Franje, N. The effect of six fungicides on anthracnose of *Phaseolus aureus*. B.S. thesis, 1972.
- 3. Quimio, T.H. Anthracnose organisms and diseases of Philippines crops. Tech. Rept. no. 30, U.P. Natural Science Research Center, Diliman, Metro Manila, 1975.
- Soria, J.A. and F.C. Quebral. Occurrance and development of powdery mildew on mungo. Phil. Agr. 57(1973):153-177.
- 5. Welles, C.G. Studies on a leaf spot of *Phase*otug aureug new to the Philippine Islands. Phytopath. 14(1924):351-358.

MUKELAR AMIR is an Assistant Plant Pathologist, Division of Plant Pests and Diseases, Central Research Institutu for Agriculture, Bogor, Indonesia

## Mungbean Scab in Indonesia

Mukelar Amir

#### OCCURRENCE

A fungus "scab" disease of mungbean occurred at Cikeumeuh and Muara Substation of CRIA, in 1973-1974 (2). The disease seriously attacked almost all mungbean varieties, including Indonesia-improved and promising varieties Siwalik, Arta hijau, and CRIA No. 129.

Further investigations in 1973-1975 at CRIA, Bogor, and the National Institute of Agricultural Sciences, Tokyo, identified the fungus of mungbean scab as *Eleinoe iwatae* Kajiwara et Mukelar sp. n. (3).

## SYMPTOMS

The disease appears on leaves, leaf stalks, stems, and pods. When plants are severely infected young leaves curl and plants are stunted.

Leaves. The leaf lesions are at first small, circular, about 1-2 mm in diameter and brown to reddish brown in color. Frequently the leaf tissue around the lesion shows yellowing. The lesion enlarges gradually up to 3-5 mm, and sometimes appears slightly angular. In old lesions, the center turns gray on grayish white and drops out, giving the leaf a "shot-hole' appearance. Leaf lesions are usually produced on or along the veins and midrib. They look like buff-colored scabs, and are more conspicuous on the lower than the upper side of leaves. Leaves show distortion and curling when they are infected at a young stage.

<u>Stems</u>. Lesions on the stem are round to elliptical, 3-5 mm in diameter, gray to grayish white 9 in the center, and surrounded by reddish brown borders. They are sometimes confluent and reach 1 cm or more in length, being parallel to the axis of the stem. Such lesions are some and what raised and show typical scab symptoms.

Pod., Pod lesions constitute the most conspicuous symptoms of the disease. Individual desions) on immature green pods are somewhat sunken, elliptical, semicircular, or sometimes irregular, and They range in size from mere flecks to 5-8 mm in diameter, are dark brown to reddish brown in color, and their centers are frequently gray. As the pods mature, the lesions are raised gradually and the color becomes lighter.

Generally these symptoms resemble those of anthracnose caused by Colletotrichum and a lindomuthianum. The symptoms of scab disease, however, are different with respect to the

conspicuous distortion of the organs and the absense of pinkish spore masses on the lesions.

#### DISTRIBUTION AND HOST RANGE

In a short report from Kenya E. phaseoli was designated as the causal fungus of mungbean scab but details were not described (6). In Southeast Asia, we found no report on either Elsinos or Sphaceloma attacking mungbean.

Observations conducted in 1975 and 1976 found infected areas in Lampung, Central and East 'No survey has been conducted on the Jāva ( occurence of mungbean scab in other provinces of Indonesia.

The host range of E. iwatae is apparently not wide. At the National Institute of Agricultural Sciences, Tokyo, we studied host plants in 1975. The results are presented in Table 1.

Table 1. Pathogenicity of mungbean scab fungus to leguminous plants; Indonesia, 1975.ª

	-		
Mungbean	Siwalik CRIA No.129	++++26.52	++++
Azuki bean	Oodate No. 1	+	+
	Kairyo-otabe Henderson bush		
Hyacinth-bean	Nakate-shirobana	<b>1</b> _ +,,	<b>.</b>
Soybean presses F	Norin No. 4	a hiti ata u T	en a neve T
Asparagus-bean	Kuródane-sanjaku CE 52:30 CE 53:50 CE 53:50 CE 58:50	∦17855 4 25 9910 € 28 4940 €	2 (19754 <b>_</b> 247) 6 4 7 4 − 5 4 19 4 7 <b>4</b> 128
อลน เกษบ	Hakuryu-endo (ma (may 2005) (yaca Nagasaya-wase- sorrmame	316	بالرواب في

awand nelebor of award drah ave, redeced or an

DThe fungus isolated from mungbean severely infected both Simalik and CRIA No. 129. The symptoms appeared 5 days after inoculation, and typical symptoms could be seen 7-9 days after and as inoculation (5).20 This fungus also showed slight work , of youngeralesions withey are disc- or cushion-t pathogenicity to hyacinth-bean (Dolichos lablab)

and azuki bean (Phaseolus angularis) . On hyacinth-bean, Chlorosis appeared on hyacinth-bean leaves 4 days after inoculation, and small convex brown spots were produced on leaves and stem 2-4 days later, but they did not enlarge. On adzuki bean, small brown spots were produced on leaf veins and stems. The fungus did not show pathogenicity to other legumes, including sword bean (Canavalia gladiata) or lima bean (Phaseolus lunatus).

#### ECONOMIC IMPORTANCE AND YIELD LOSSES

The results from an experiment performed at Cikeumeuh Substation in the 1974-1975 wet season clearly indicates that mungbean scab can cause serious yield losses (4).

The disease significantly decreased with the application of Topsin M, Bavistin, or Benlate, and the yield of treated plots reached about 2.5-2.6 times that of the control.

Further experiments are needed to confirm whether chemical control is economically feasible,

## CHEMICAL CONTROL

Further experiments on chemical control were continued in the 1975-1976 wet season. The results indicate (Table 3) that 3 selected fungicides: Thiophanate, Bavistin and Benlate were still effective in controlling mungbean scab.

## VARIETAL RESISTANCE

54 10 4 Gene

The prevalence and severity of mungbean scab at both the CRIA experimental Station Cikeumeuh <sup>6</sup> and Muara is a hindrance to the breeding program and to seed production at CRIA. Our previous experiment indicated that the disease caused Statistical States of about 60%. A control method should be established as soon as possible. Since or 1974, joint research between CRIA plant pathologists and breeders have screened hundreds of varieties and lines against this disease using matural infection (Table 4).

## PATHOGEN MORPHOLOGY AND TAXONOMY

Kahiwara and Mukelar (3) described the a(4). BCRIA is the source of these varieties; morphological and cultural characteristics of Japaniis the source of all others: 101000 the causal fungus of mungbean scab as follows: nt out Bod but excellences were could be applied your your - WE<mark>ConidialEstage:</mark> MP and the could be a product of found tempore onles add hos vileotere Acervuli develop in the central region of berecently formed lesions and in the marginal-zone shaped. Conidiophores arising from a stromalike base are very short, closely compacted, and not easily distinguishable.

Conidia are produced abundantly on the conidiophores under favorable conditions and piled up on the acervuli. However, they are scarcely formed on the old lesions. Conidia are hyaline, 1-celled, oblong or elliptical and 5-6.5 x 2-3  $\mu$ m in size.

#### Perfect stage:

The fungus produces asci in stroma formed under the host epidermis. Perithecia are absent. The asci develop singly or in groups, sometimes with their wall in contact. Asci are hyaline, ovoid, globose to ellipsoid,  $25-27.5 \times 17.5-22.5$ µm in size. In water, they become oblavate and the outer gelatinous wall ruptures, discharging 8 ascospores from an ascus. Ascospores are obovate or elliptical, hyaline, 2-3 septate, and 11-14 x 5-7.5 µm in size.

Colonies from single ascospores grow slowly on PDA media, reaching 1 cm in diameter after 2 months at room temperature  $(22^{\circ}-26^{\circ}C)$ . Colonies rise conspicuously and have a very wrinkled surface. They are yellowish at first and then turn reddish purple or redish brown in the center. Usually conidia are not present in the colony on PDA. From these morphological and cultural characteristics, the fungus belongs to *Elethice* and *Sphacelona* are described for the legumes (Table 2).

The mungbean scab appears similar to E. canavaliae, E. dolichi, and E. calopognii in morphology, and is somewhat different from E. phaseoli, E. sebaniae and E. wisconsinensis in the size of asci and conidia. However, the differences among them are not too distinct.

Results of inoculation tests indicate that the fungus of mungbean scab appears to be a different ferent species from *E. canavaliae* and *E. phaseoli*, as it did not show the pathogenicity to sword  $(x_{AO})$ bean and lima bean.

From the taxonomical concept, when a fungus is the same in the morphology but different in the pathogenicity with a certain species, the fungus is usually designated as a *forma specialis* of that particular species. In view of such a concept, we concluded that *Elsinoe* on legumes might be unified under one species and each should be named as an individual *forma specialis* of *E. canavaliae* as Jenkins (1) already pointed out. It is, however, necessary that further investigations on the pathogenicity of each *Elsinoe* and *Sphaceloma* from the leguminous plants be clearly designated before unification.

Table 2. Comparison of the morphology of the causal fungus of mungbean scab and species of *Eleinoe* and *Shpaceloma* on legumes; Indonesia, 1975.<sup>4</sup>

Species	Asci	Ascospores	Conidia
Fungus of mungbean sçab	Ovoid, globose-ellipsoid 25-27.5 x 17.5-22.5 µm	Obovate, elliptical hyaline, 2-3 septate 11-14 x 5-7.5 µm	Oblong, elliptical hyaline 5-6.5 x 2-3 µm
E. canavalias (Raciborski 1900)	Ovoid, elliptical 20-22 x 16-19 µm	Oblong, hyaline, 2-3 septate 9-12 x 2.8-3.5 µm	
8. oalopogonii	Globose, ovate-globose 26-32 x 20-24 µm	Oblong hyaline, 3 septate 14-17 x 4.5-6 µm	
8. dolichi (Jenkins et al.1941)	Subglobose, pyrtrorm el- lipsoid 20-32 x 15-22 µm	Immature 1-septate probably becoming 3-septate upon $\infty$ maturity, 7-13 x 3-5.2 µm	On host: 3.5 µm in culture: sperical-elliptical.3-76 x 1.5-3 µm
5. phaseoli (Bruner and Jenkins, 1933)	Ovoid, subellipsoid 40 x 30 µm	Oblong-elliptical, 3 septate 13-15 x 5-6 µm	Spherical, ovoid, oblong- elliptical hyaline, 10 x 4 µm
<i>B. seebanias</i> (Limber and ) Jenkins, 1946)	Globose, avoid 11.5-16 x 11.5-15 µm	Subclavate-oblong hyaline, 1-3 septate 10-12 x 3.5- 4.5 µm	Oblong-ellipsoid 3.6-6 x 1.5-3.5 µm
8. wisconsinensis (Greens 1957)	Loculate, subglobose broadly ellipsoid or ovoid, 15-25 um	Cylindric hyaline, 3 septate 10-12 x 4-4.5 um	Ellipsoid, ovoid hyaline 2-7 x 2.5-3.5 µm
8. araohidis (Bitancourt and Jenkins 1940)			Macroconidia: elongate cylindric O-1 septate 12-20 x 3-4 µm microconidia sphirical, hyaline
S. glycines (Kurata and Kuri- bayashi 1954)			Macroconidia: ovoid, elliptical, pale-colored 4;7-13;x:2:1-5:6 µm
S. sornias (Bitancourt and Jenkins: 1940)		:	Marcroconidia: none Microconidia: oblong, 1 x 0.5 um

a(4).

163<sup>1</sup>

Chemicals control (2012) and	Active ingredient	Disease I	infection II	<u>Grain yi</u> I	eld II
and the constraints of the second sec	kg/ha	- 1999 ( _ 1979)	6	kg/ha	
Thiophanate 70% WP	0.19	67.92**	53.33**	275.00**	319.71**
Bavistin 50% WP	0.19	56.67**	37.08**	265.17**	271.66**
Benlate 50% WP		60.00**	52.08**	344.46**	383.21**
Control	2000. <u>-</u>	93.33	95.83	102.33	162.38
LSD at level 5%		3.1	32	82.15	
. 1%		5.	12	110.24	24

Table 3. Effect of 3 selected fungicides on mungbean scab. Cikeumeuh Substation, 1975-1976 wet season; Indonesia.

I : 1 application at 20 d.a.s. (days after seeding).

II: 2 applications at 20 and 40 d.a.s.

For these reasons, the fungus of mungbean scab is identified as a new species, and proposed here to be named *Elsinoe iwatae* Kajiwara et

Table 4.		ab
	(Elsinoe iwatae); Indonesia. <sup>a</sup>	

CRIA Acc.no.	Common names			
127	Black matse			
9/2	Kacang hijau			
100	Black grain var. gwalier 2.			
133	Kacang hitam			
70	Phaseolus mungo No. CPI 12106			
74	Phaseolus mungo No. CPI 3335			
1/2	Boc E. Kojae			
14	Kassa			
89	Minoe 505			
5/2 (R check)	Kacang Hijau I			
129 (S check)	BPT mungo No. 50-10A			

<sup>a</sup>Replicated 4 times.

Mukelar sp. n. until further extensive cross inoculation tests are done with the *Elsinoe* on the legumes. The name of *E. iwatae* is given in memory of D. Y. Iwata who has contributed distinguished service as the leader of the Japan-Indonesia Joint Food Crops Research Program since 1970.

#### REFERENCES CITED

- Jenkins, A.E. Lima-bean scab caused by Elsinoe.
   J. Agr. Res. 42(1931)1:13-23.
- Kajiwara, R. and A. Mukelar. Occurrence of mungbean scab in Indonesia. Proceedings of the Third Congress of Indonesian Phytopathological Society, Bogor, Indonesia. Feb 22-25, 1975.
- Mungbean scab causeed by *Elsinoe* in Indonesia. Contrib. Centr. Res. Inst. Agr. Bogor, No. 23 (1976):1-12.
- Mukelar A., et al. Chemical control for mungbean scab. Contrib. Centr. Res. Inst. Agr. Bogor, No. 24(1976):1-7.
- Mukelar, A. and T. Kajiwara. Pathogenicity of mungbean scab fungus. Proceedings of the Fourth Congress of Indonesian Phytopathological Society, Bandung, Indonesia. Dec. 20-21, 1976.
- Nattrass, R.M. Host test of Kenua fungi and bacteria. Mycological paper 81(1961):1-46.

J.S. GREWAL is a Plant Pathologist (Pulses), Division of Mycology and Plant Pathology, Indian Agricultural Research Institute, New Delhi, India

Diseases of Mungbean in India.

J. S. Grewal

Pulses provide essential protein to the vegetarian population of India. Ranking fourth among pulses in area and production, mungbean is grown on 1.94 million ha, and production reached 0.6 million t.

Diseases such as yellow mosaic, and *Cercospora* and bacterial leaf spots cause heavy production losses in mungbean. Prevalent in all states, these diseases are relatively more destructive in the northern and central states of Punjab, Haryana, Rajasthan, Uttar Pradesh, Bihar, Madhya Pradesh, and Orissa. Powdery mildew, another important disease, is prevalent in the southern states of Maharashtra, Andhra Pradesh, Tamil Nadu, and Rajasthan.

In the All-India Co-ordinated Project for Improvement of Pulses, our major emphasis is on the development of high yielding, disease and pest resistant varieties. In order to achieve this, study of the pathogens and identification of sources of resistance are essential.

## YELLOW MOSAIC<sup>a</sup>

The first symptoms appear on young leaves as yellow specks or spots. The leaf emerging from the apex shows bright yellow patches interspersed with green areas. In several cases there is complete yellowing of the leaves, and infected plants are stunted in growth. Diseased plants usually mature late and bear very few flowers and pods.

The disease is transmitted by a white fly (Bemisia tabaci) to Vigna radiata, V. mungo, V. acutifolia, V. lathyroides, Glycine max, and Dolichos biflorus. The disease is not transmitted through sap, soil, or seed; however, there are reports that transmission can occur by grafting (4,5). In grafting and white fly transmission, disease symptoms appear within 12-16 days. Detailed investigations of the virus/vector relationship revealed that even a single viruliferous white fly can transmit the disease, and 100% transmission was obtained with 10 white flies (11). The vector acquires the virus within 15 minutes of acquisition feeding. The minimum inoculation period was found to be 10 min, and 30-60 min was enough to cause 100% infection. A latent period of 5-6 hrs after acquisition feeding was necessary for successful transmission. Pre- and post-acquisition fasting for different periods did not increase the transmission efficiency of the vector.

<sup>a</sup>Color pictures of the disease symptoms mentioned are shown on page 158

	. 1	975		1976
Variety	plants infected	disease intensity <sup>a</sup>	plant infected	disease intensity
			%	
L 24-2-1	0	Free	0	Free
15227	0	Free	0	Free
15225	3.0	Traces	0	Free
15229	3.0	Traces	0.5	Traces
15176	6.0	Light	2.0	Traces
15127	10.0	Light	2.0	Traces
LM-168	10.0	Light	10.0	Light
LM-170	5.0	Mod	22.0	Mod
LM-87	15.0	Mod	5.0	Mod
189-4-1	30.0	Heavy	35.7	Heavy
294-1	50.0	Heavy	66.6	Heavy
305	100.0	Heavy	100.0	Heavy

Table 1. Incidence and intensity of yellow mosaic in promising mungbean varieties; India, 1976.

<sup>a</sup>Free (nil); traces (0-5%); light (5-25%); mod (26-50%); and, heavy (above 50%).

We screened 681 mungbean genotypes for resistance to yellow mosaic. The disease reactions of 11 promising lines tested over 2 years under epiphytotic conditions are given in Table 1.

#### LEAF CRINKLE

The chief symptoms of leaf crinkle are conspicuous crinkling on the upper surface of young leaves. The inflorescence of the affected plant bears large numbers of small flower buds with thick dark-green sepals giving a bushy appearance. The virus is sap, seed, and aphid transmissible (Aphis oraccivora Koch. and A. gossypii Glov.) (1). Aphis oraccivora is a highly efficient vector giving 100% transmission. Its host range is restricted to mungbean, urdbean, mothbean, and cowpea.

#### CERCOSPORA LEAF SPOT

The leaf spots caused by *Cercospora canescens* Ellis & Martin are brown with greyish white centers and reddish brown margins. Prevalent in all mungbean growing areas, the pathogen is seedborne to some extent. The initial symptoms are observed 30-35 days after sowing, depending on temperature and humidity. Sporulation is heavy at 27°C and 96% relative humidity (9). Leaf spots increase in number and size during flowering, but the increase is most rapid in September when the pods are filling. In susceptible varieties infection increases rapidly, resulting in premature defoliation. The size of pods and seed is reduced, thus causing a yield reduction.

The mungbean germplasm collection and promising lines were screened for resistance to *Cercospora* at Ludhiana and Kanpur. LM 162 was graded as resistant to Ludhiana. Lines 6008-1, 364-68-1, 546-68-1, 554-1, and 155-1, showing 0.1-10% leaf infection, were graded as tolerant Kanpur. These lines are being tested at other stations before introduction into the disease resistance breeding program.

Bavistin (2-methoxy carbamoyl benzimidazole), Benlate [2-methyl-1-(butyl carbamoyl)-2-benimidazole carbamate], Captan (N-trichlor methylmercapto-4-cyclohexene, 1-2-dicarboximide), and zineb (Zinc ethylene bisdithiocarbamate) were sprayed on variety S-8, 35 and 50 days after sowing to compare their efficacy for the control of *Cercospora* leaf spot at New Delhi (Table 2).

	-	1975		1976	n (1995) 1996: 1996: 1996: 1996: 1996: 1996: 1996: 1996: 1996: 1996: 1996: 1996: 1996: 1996: 1996: 1996: 1996: 1996: 19
Fungicides	Dosage	disease incidence	yleld	disease intensity	yleld
<del></del>	- kg/ha -	%	- kg/ha -	%	- kg/ha -
Bavistin	0.5	$(10.5)(18.91)^b$	750	11.2 (19.52)	700
Benomyl	0.5	24.0 (29.33)	600	25.0 (29.94)	520
Zineb	2.5	25.0 (30.00)	580	25.0 (29.94)	520
Captan	2.5	32.5 (34.57)	540	24.5 (29.08)	510
Control		45.1 (42.19)	500	48.7 (44.27)	470
C.D. at 5% 1	evel	( 3.94)	0.15	( 4.68)	0.94

Table 2. Effect of *Cercospora* leaf spot on the yield of mungbean variety S-8 with different fungicide treatments; India, 1976.<sup>2</sup>

<sup>a</sup>4 replications in 5 x 3 m plots. <sup>b</sup>Angular transformed values.

#### POWDERY MILDEW (Erysiphe polygoni)

The fungus attacks all parts of the plant except the roots, and initial symptoms are marked by faint, slightly dark areas on the leaf. These areas develop into small, white powdery spots. They enlarge and coalesce to form a complete coating of white powder on leaves, stems, and pods. The powdery mass, consisting of mycelium and conidia, eventually turns dirty white. In cases of severe infection, defoliation takes place. Pods are not formed, and, if already formed, they remain stunted and bear subnormal seeds.

Mungbean germplasm lines and selections were screened for powdery mildew resistance in major mungbean growing states of India. Line 29-13-2 remained free from disease even under epiphytotic conditions at Banapur (Maharashtra). Varieties found resistant in one state were often susceptible in another, and the possible existance of physiologic races has not been ruled out. Powdery mildew can be effectively controlled by 3-4 sprays of wettable suplhur (3 kg/ha) at 10- day intervals starting on the appearance of the disease. Control increases the yield by 35-100% depending on the incidence and intensity of the disease.

# ROOT ROT (*RHIZOCTONIA BATATICOLA* AND *RHIZOCTONIA* SOLANI)

Root rot is prevalent in all mungbean growing states, but is particularly important in Tamil

Nadu. Mungbean is attacked by *Rhizoctonia bataticola* and *R. solani* in India. The former causes more damage than the later.

R. bataticola attacks the stem at ground level, forming localized dark brown patches which coalesce and encircle the stem. Soon after, a number of tiny black dot-like sclerotia are formed on the surface and below the epidermis on the outer tissue of the stem and root. Mature sclerotia are smooth and measure  $100-150 \mu$ . Spots formed on the leaves and stem coalesce to bring about a blight effect. Dark brown to black pycnidia of Macrophomina phaseoli are formed on the spots. The pycnospores coming out of pycnidia can infect the host, and help in the aerial spread of the disease. Lines LM-220 and MS 9385 have been found resistant to this disease at Coimbatore.

Rhizootonia eolani attacks mungbean seedlings. It infects the stem at ground level forming reddish brown patches. In older plants the infected leaves and stem wither. Sclerotia on diseased plant parts are bigger than those of *R. bataticola*. Sclerotia are white at first and later change to brown. There is a second type of microscopic growth on leaves: 2-3 sterigmata are borne on club shaped basidia under the white layer of fungus. Each sterigmata carries a single spore. The spores are hyaline, oval, unicellular, 10-12 x 6-8  $\mu$  in diameter. The basidial form is known as Thanatephorus cucumeris (fr.) Donk. This is produced in nature under well-shaded, damp conditions. T. cucumeris infects more than 20 hosts (10).

## BACTERIAL LEAF SPOT

Bacterial leaf spot caused by Xanthomonas phaseoli (Smith) Dowson was first observed in India on urdbean (8), and in China on mungbean (3). Bacterial leaf spot has been reported from all states and is characterized by raised dry spots. The first appear as superficial eruptions and gradually invade the tissue through the leaf thickness, becoming corky or rough. In some cases, when the corky cells wither away, spots appear sunken or coalesce to form big necrotic areas. The lesions on petioles are brown, raised, occur singly or in long Xanthomonas phaseoli can infect streaks. Phaseolus vulgaris, V. lunatus, Dolichos lablab, and Lens esculentum, but the reaction is not as severe as on mungbean (6).

Patel et al. screened 2160 mungbean germplasm lines for resistance to Xanthomonas phaseoli; 29 proved resistant (7). Lines P 476, P 530, PLM-501, and one variety, Jalgaon 781, were better than others.

#### HALO BLIGHT

Another seed-borne bacterial disease of mungbean, halo blight, is caused by *Pseudomonas phaseolicola*. Recorded for the first time at New Delhi, halo blight produces water soaked spots surrounded by a characteristic halo, as well as other symptoms similar to bean halo blight (6). The distribution has not been worked out yet.

## REFERENCES CITED

 Dhingra, K.L. Transmission of urd-bean leaf crinkle virus by two aphid species. Ind. Phytopath.28(1975):80-82.

- Dwivedi, R.P. and H.K. Saksena. Web blight of black gram caused by Thanatephorus oucumeris. Indian Farm Sci. 1(1973)58-61.
- Fang, C.T., et al. A comparative study of the species of the genus *Xanthomonae* from leguminous plants. Acta Phytopath. Sinica 7(1964):21-31.
- Nariani, T.K. Yellow mosaic of mung (*Phaseolus aureus*). Ind. Phytopath. 13(1960):24-29.
- Nene, Y.L. A survey of the viral diseases of pulse crops in Uttar Pradesh. Res. Bull. 4, G.B. Pant. Univ. Agr. and Tech. 1972.
- Patel, P.N. and J.K. Jindal. Bacterial leaf spot and halo blight diseases of mungbean (*Phaseolus aureus*) and other legumes in India. Ind. Phytopath. 25(1972):517-525.
- Patel, P.N., et al. Studies on resistance in crops to bacterial diseases in India. IV. Resistance in mungbean to Xanthomonas phaseoli. Ind. Phytopath. 25(1972):526-529.
- Rangaswami, G. and S. Gowda. Some bacterial diseases of ornamentals and vegetables in Madras State. Ind. Phytopath. 16(1963):74-85.
- Rath, G.C. and J.S. Grewal. A note on Cercospora leaf spot of Phaseolus aureus. Indian J. Mycol. & Plt. Path. 3(1973):204-207.
- Saksena, H.K. and R.P. Dwivedi. Occurrence of web blight by *Thanatephorus cucumeris* on mungbean. India J. Farm Sci. 2(1974):100.
- Venkatesevanlu, V. Investigations on yellow mosaic of mungbean. M.S. thesis, P.G. School, IARI. New Delhi, 1972.

MITSURO IWAKI is from the Institute for Plant Virus Research, Tsukuba Science City, Yatabe, Ibaraki, Japan; and MAMID AUZAY is from the Research Institute for Industrial Crops, Jalan Cimanggu, Bogor, Indonesia

## Virus Diseases of Mungbean in Indonesia

Mitsuro Iwaki & Hamid Auzay

Mungbean is an important secondary crop in Southeast Asia. In Indonesia, mungbean is cultivated in many localities and an a large area. But, many kinds of diseases causing great yield damage, have been observed during field surveys. The following virus diseases were observed on some mungbean fields: mungbean yellow mosaic virus (4), mungbean mosaic virus (1), urdbean leaf crinkle virus (7), alfalfa mosaic virus (2), cucumber mosaic (2), bean common mosaic virus (3), southern bean mosaic virus (6), and tobacco ringspot virus (5).

In this experiment, the diseased plants were collected, causal viruses were isolated, and the properties of these viruses were investigated. Two viruses isolated were identified as mungbean mosaic virus (MMV) and bean yellow mosaic virus (BYMV).

#### MUNGBEAN MOSAIC VIRUS (MMV)

#### Host range and symptom

Thirty-seven plant species belonging to 11 families were inoculated mechanically with the juice of a diseased cowpez leaf by the usual method using carborundum (600 mesh) to test their susceptibility to the virus. The tests were replicated 3 times. The presence of the virus in the inoculated leaves without symptoms one week after the inoculation, and also in the non-in-oculated leaves without symptoms 3 weeks after the inoculation, were investigated by back in-oculation to *Chenopodium amaranticolor*.

As shown in Table 1, the virus infected 13 plant species belonging to 4 families (Chenopodiaceae, Amaranthaceae, Leguminosae and Pedaliaceae), showing the narrow host range of the virus. Especially, systemic infection was limited on a few plant species.

#### Transmission test

1. Aphid transmission: aphid transmissibility of the virus was tested by using non-viruliferous aphids (Aphie oraccivora and A. glycines). Cowpea was used as both the source and test plants. Allowed to fast in a glass beaker for about one hour, colonies of these aphids were transferred to the diseased cowpea to feed for 15 min. After acquisition feeding, each 10 insects were transferred to each test plant. The following day, they were killed by insecticide. For the control, 10 non-viruliferous aphids were transferred to each of the test plants to feed. They, too, were killed with insecticide the following day. A. craccivora transmitted the virus to 7 of 10 plants in 2 trials; and A. glycines transmitted to 15 of 18 plants in 3 trials. However, in control, 6 and 3 plant were not infected by A. craccivora and A. glycines, respectivel

Const	Species (variety)	Series			
California (	Species (veriety)	Inoculated leaf	non-Inoculate Teaf		
falygene: ever	forger anti-	****			
	A COLORADO AND CONTRACTOR OF COLORADO	•	-		
Cheragedlacria	through the original local ar	Ł	•		
	Spinione elemente Peste valgerie	ŵ	:		
Antracthecrae	tiong known a flakiona	(•)			
<b>1</b>		•••			
Cruciferee	Brearlas rega Asphones estima	•	:		
Leganizasor	America Approved (Beateng)	•	-		
	Astronolius sinious	•	•		
	Contraores publicares Contalaría Juncas	•	•		
	Clurine ner (Chabers unto)	in	:		
	Clyrine ner (Ouders usse) Clyrine ner (Lishiyana edunane)		•		
	lathered advected	(•)	•		
	Massalys angula-is P. rollatus	<u> </u>			
	7. mlauria (makintaki)	(P)	91,916) Mai "M		
	P. valgaria (Nankiniski) P. valgaria (Tap crop)	:			
	P. Weiserfa (Tambibirg Aurosanda)	(•)	•		
	Plant actions (Groupess) Plant actions (Sanjunichi kinusaya)	<b>[;</b> ]	•		
	Trifellum innumatum	( <u>?</u> )	:		
	T. prelamon T. prejamon	•	•		
	7. reparts f. gigenteum	:	:		
	Viria fabe (Vese negesare)	i			
	right ecosulpadelle (furedane sanjaky)	(i)			
	Pipes claimele (Black eye)	Ľ.	N		
Alvicese	Hibland contentse	•	•		
WOC JAGCODO	tions reas	•	•		
ial anacese	Capelous avean	•	•		
	Construct around (Person)	•	•		
	Betwee etronomium (properetions conclusion (Ponderoja)	•	•		
	Plantine salarar (Bright yellow)	:	•		
	W. glutines	:			
	Petinte hybride	•	•		
Vdillaceae	teems inline	L	VC,H,Ne1		
actri i tecese	Cumple setting	•	•		
	Carageria a papa	•	•		
enges i tau	Aratium Lappa	•			
	Lorine autine (Sreet Lakes)	•	•		
	Larture active (Maya Head)	•	•		
	clonic stopped	•	-		

Table 1. most range of damplean adjust views (1992).

"Evice) lesion, Heussic, Holenalformation, Wirela-clearing, musild mateir, (\*)-mo symptom but positive In back insulation to C. answertforfor, \*\*\*\* symptom and sepative in back insculation to C. answertfor refer.

2. Seed transmission: seed transmissibility of the virus was investigated by using cowpea, mungbean, and adzuki-bean. The plants showing mosaic by mechanical inoculation were grown until maturity in the greenhouse. Seeds harvested from these plants, were planted in pots. The presence of the virus in the seedlings was investigated by back inoculation to *C. amarantiaolor.* We tested 826 mungbean seeds (Siwalik, No. 9/2, and No. 26/1), 27 adzuki bean seeds, and 101 cowpea seeds. Among these, 5 of 295 mungbean seedlings (No. 9/2), and 1 of 27 adzuki bean seedlings showed mosaic. The presence of the virus was proven by inoculation tests to *C. amarantioolor.* 

#### Stability in vitro

Thermal inactivation point, dilution end point, and longevity of the virus was investigated from the crude juice of diseased compea leaves. Three grams of diseased compea leaves were macerated together with 30 ml of 0.05 mol phosphate buffer (PB) (pH 7.2), and squeezed through double cheesecluth. This juice was centrifuged at 3000 rpm for 20 min, and the supernatant was used as a crude juice. Infectivity of the virus was assessed by the number of local lesions on 4-6 leaves of *C. amaranticolor* inoculated. Thermal inactivation point of the virus was 55°-65°C for 10 min, dilution end point was 1,000-100,000 times, and longevity in vitro was 3-7 days.

## Virus particles

Two kinds of samples were prepared from diseased cowpea leaves by the dip and direct negative staining methods. These samples were sent to Japan by air mail and observed by Dr. Tochihara at the Institute for Plant Virus Research, using EM Hitachi HU 11B in Chiba, Japan. Elongated flexuous particles, 700-750 nm in length, were observed in both samples.

#### Serological test

One gram of diseased leaf was macerated to-

gether with 5 ml of 0.05 mol PB (pH 7.2), and squeezed through double cheesecloth. Then, this juice was centrifuged at 10,000 rpm for 5 min. The clarified juice was used as an antigen. One drop each of antigen and antiserum against BYMV, which was provided by Dr. Tochihara, were dropped in the hole of a slideglass, and mixed. This solution was covered by liquid paraffin. The reaction was observed 2 hrs after mixing and results showed no reaction in every trial.

#### BEAN YELLOW MOSAIC VIRUS (BYMV)

#### Host range and symptoms

Thirty-six plant species of 11 families were inoculated mechanically with the juice of diseased cowpea leaves to test their susceptibility to the virus. As shown in Table 2, 21 plant species of 6 families (Chenopodiaceae, Amaranthaceae, Leguminosae, Solanaceae, Pedaliaceae and Compositae) were proved susceptible to the virus, indicating that the virus has a wider host range than MMV.

#### Transmission test

- 1. Aphid transmission: aphid transmissibility of the virus was investigated using non-viruliferous aphids (A. oracoivora and A. glycines). Soybean and mungbean plants were used as virus source plants. Healthy soybean and cowpea were used for test plants. A. craccivora transmitted the virus to 3 of 6 plants, and A. glycines transmitted it to 9 of 10 plants in 2 trials.
- 2. Seed transmission: seed transmissibility of the virus was investigated by using mungbean, soybean, and cowpea. These plants, inoculated with the virus and producing mosaic, were grown in the greenhouse until maturity. The seeds were harvested and sown in pots in the greenhouse. The presence of the virus in the seedlings was investigated by the iroculation to *C. amaranticolor*. There were 270 mungbean seedlings (Siwalik and Bhakti), 137 soybean, and 22 cowpea. Only 2 mungbean seedlings (Siwalik) showed mosaic, and the presence of the virus was proven by inoculation tests, but the other seedlings had no virus.

		Sympton			
Genus	Species (variaty)	inoculated leaf	non-inoculated leaf		
Polygonaceae	Pagopyrun esculentun	•	•		
Chenopodiaceae	Chemopodium aministiculor Bela vulezrie	L (+)	:		
Ameranthecese	Comphrens glaboos	(+)	•		
Crucilerae	Trassica rapa Raphrass satirus	:	•		
Leguninotae	Anashia Apposed (Banteng) Astrogatice atlance Controvem spabacome Crostaria frances Cipcine mar (Okuhra usia) Cipcine mar (Okuhra usia) Cipcine mar (Okuhra usia) Cipcine mar (Okuhra usia) Phaseolae angularia P. migaria (Inpainia) P. migaria (Inpainia) P. migaria (Inpainia) Phase atlanc (Sanjuniah Linuisya) Phase atlanc (Sanjuniah Linuisya) Phase atlance T. protense T. protense T. reprus T. reprus T. reprus T. reprus T. reprus T. sigantan Phase atlance (Sanjuniah Linuisya) Phase atlance T. reprus T. reprus T. reprus T. sigantan Phase atlance (Sanjuniah Linuisya) Phase atlance T. reprus T.	ىق، ۋ. <u>ئىتە</u> ، بۇ، بىدىۋىن			
Nelvaceae	Ribione esculentus	•	-		
Apocynecese	Vince room	•	•		
Solaniceze	Careform annian Careform annian Dalame Sipormian Debare Sipormian Depopareicon echilentine (Pondeross) Stantiane Labaren (Bright yellow) St, giaitanea Petania hybrida	(.) (.)	• • • • • • •		
Pedallaceae	Siasma indian	- <b>L</b> .	VC,N		
Cucurbitaceae	Cuourle settime Cuourleite jepo	• :	•		
Composition	Arotiun Lappa Laotune estive (Greet Lakes) Laotune ostine (Naya heed) Zionia ologana	: 	•		

"Lelacal failes, Heunsaic, VC-rein clearing, mentid motaic, CS-chlorotic spat, (\*)-ne symptom but gesitive is back inscribition to C. amarenticolor, -reo symptom and negative in back inscribition to C. amarenticolor.

## Table 2. Host range of bean yellow mosaic virus (DTHV).

#### Stability in vitro

Thermal inactivation point, dilution end point, and longevity of the virus were tested using the crude juice of diseased soybean leaves. The crude juice was prepared the as same as with MMV.

The thermal inactivation point of the virus was  $55^{\circ}-60^{\circ}$ C for 10 min dilution end point was 10,000-1,000,000 times, longevity in vitro was 3-7 days at room temperature (24-30°C).

#### Virus particles

Samples were prepared from diseased soybean leaves as previously described. The present virus consisted of elongated flexuous particle, 700-750 nm in length.

#### <u>Serological test</u>

Test methods were the same as MMV. The reaction of antiserum to antigen from the diseased soybean leaves was found positive, but negative to that from healthy leaves, indication that the virus has a serological relationship with BYMV.

#### EFFECT OF INFECTION OF 2 VIRUSES ON MUNGBEAN YIELD

The effects of the 2 viruses on mungbean yield was investigated by using mungbean (Bhakti) grown in pots (1/5000 a). Each virus was inoculated on 6 plants, and 6 healthy plants were used as the control. These pots, put in the greenhouse at random, were grown for about 2 months. The number and weight of seeds from diseased plants, measured after harvest, decreased about 64-78% compared to those from healthy plants. The rate of decrease was larger for MMV than BYMV. But it was not clear whether this difference was due to the virus or to the susceptibility of the variety of mungbean to each virus.

REACTION OF VARIETIES/LINES OF MUNGBEAN TO 2 VIRUSES

Eight mungbean varieties/lines (Siwalik, Arta Ijo, Bhakti, No. 5/2, No. 9/2, No. 108, No. 129, and No. 160), from the Agronomy Division of CRIA, were tested for resistance to MMV and BYMV by mechanical inoculation. The reaction of each variety/line was very different. Siwalik, Arta Ijo, and No. 160 seemed to be resistant to MMV, showing a low percentage of infected plants. However, there were no varieties/lines that seemed resistant to BYMV

## DISCUSSION?

in Indonesia was proven in this test. MMV is a seed-borne virus, and the percentage (0-25%) of seed transmission is very different depending on variety (1). Although the percentage of seed transmission was low on varieties/lines used in this test, it should be investigated on others. However, a few varieties/lines seemed resistant to MMV. Further field tests are desirable.

BYMV was shown to have a wide host range in leguminous plants. BYMV is usually not seed-borne, but it was reported that the virus could be tranmitted through the seed of such plants as: pea, broadbean, white sweet clover, and yellow and white lupin. In this test, the virus was transmitted through mungbean seed (Siwalik), although the percentage was low (about 1%). Varieties of mungbean resistant to BYMV were not found in this test.

These viruses in mungbean do not occur widely in Indonesia. But, the fact that these viruses are transmitted through seeds is very important, because they might be introduced by seed to new localities. Therefore, precautions should be taken to collect seeds from healthy plants. Efforts should be made to find resistant varieties.

REFERENCES CITED

2.2.2

- 1. Kaiser, W.J., et al. Plant Dis. Rept. 59(1968)9:687-691.
- 2. Bulletin, Faculty of U. of Teheran, Karaj, Iran, 1972.
- 3. Kaiser, W.J. and G.H. Mossahebi. Phytopath. 64(1974):1209-1214.
- 4. Nariani, T.K. Ind. Phytopath. 13(1960):24-29.
- Shivanatham, P. International symposium on virus disease of tropical crops. Tokyo, Japan. Sept. 28-Oct. 1, 1970.
- Singh, Rajendra, and Raghuraj Singh. Phytopathologia Mediterranea 14(1975):55-59.
- 7. Williams, F.J. et al. Plant Dis. Rept. 52(1968): 300-304.

DANTE R.A. BENIGNO and ANGELITA C. DOLORES are Assistant Professor and Acting Chairman, Department of Plant Pathology, and Graduate Student, respectively, College of Agriculture, University of the Philippines, Los Baños, Laguna

## Virus Diseases of Mungbean in The Philippines

Dante R.A. Benigno & Angelita C. Dolores

#### INTRODUCTION

Only 11 mungbean diseases have so far been reported in the Philippines (2). Six of these are caused by fungi, 3 by nematodes, and 2 by viruses (Table 1).

Investigations on mungbean virus diseases in this country started only recently. This paper describes 4 virus diseases and their viruses.

#### YELLOW MOSAIC

The virus causing the yellow mosaic disease is isometric, measuring about 25-30 nm. It is a seed-borne virus and readily sap transmitted, but not apparently transmitted by aphids.<sup>a</sup> by leafhoppers (*Nisia atrovenosa* Leth. & *Sogatella fursifera* Howarth), or by whitefly (*Bemisia tabaci* Genn.). It is highly stable in vitro being still infectious at 100°C after 10 min exposure, and at 1:10<sup>8</sup> dilution. The virus in crude extracts, kept at room temperature (25°-32°C), lost infectivity after 3 weeks but remained infectious for more than 3 months when kept at freezing temperatures. It causes necrotic local lesions and systemic yellow mosaic in mungbean, necrotic local lesions on cotyledon leaves of *Vigna unguiculata*, and vein necrosis on *Phaseolus vulgaris*. *Chenopodium amaranticolor*, *Datura Stramonium*, *Gomphrena globosa*, *Nicotiana glutinosa*, and *N. tabacum* were not hosts of the virus (6).

#### GREEN MOSAIC

The virus causing green mosaic is rod-shaped, measuring on the average about 333 nm, and aphid-borne. It does not induce necrotic local lesions in mungbean and V. unguiculata, but produces numerous small faint chlorotic local lesions on C. unaranticolor. In mungbean, inoculated cotyledon leaves usually exhibit vein necrosis. The uninoculated first trifoliate leaves show vein yellowing with several tiny yellow dots, followed eventually by systemic green mosaic. It is also seed-borne and readily transmitted mechanically by sap. It is very stable in vitro with a thermal inactivation point between  $90^{\circ}$ - $100^{\circ}$ C and a dilution end-point between  $1:10^{\circ}-10^{\circ}$ .

<sup>a</sup>According to Soria, Aphis oracoivora Kock. is the vector of this virus (10).

Table 1. Diseases of mungbean in the Philippines.

Causal organism	)tseas(	ference
Cercospora cruenta Sacc.	Leaf spot	12
Colletotrichum lindemuthianum (Sacc.&Magn.) Briosi & Cav.	Anthracnose	7
Erysiphe polygoni DC.	Powdery mildew	9
Meloidogyne javanioa (Tr.) Chit	Root-knot	11
sloidogyns spp.	Root-knot	5
Pratylenchus SPP.	Root lesion or root rot	5
Rhizootonia solani Kuedin	Blight, stem end-rot	8
Rotylenchulus sp.	Root rot or decay	3
Uromyces appendiculatus (Pers.) Link	Rust	9
Virus	Mosaic	4
Virus	Yellow mosaic	6

# LEAF CURL BROWNING

Leaf curl browning virus is aphid-borne, seed-borne, and transmitted mechanically by sap. It induces narrowing and inward curling of top leaves, enlargement of veins, followed by a purplish-brown discoloration on the nether surface of curled leaves. It induces very few large chlorotic local lesions in *C. amaranticolor* with pin-head sized straw-colored centers. No reactions were observed on *D. stramonium*, *G. globosa*, *N. glutinosa*, and *N. tabacum*. No virus particles were seen in the electron microscope when crude and semi-purified extracts were examined. This difficulty in locating the virus particles could be due to a low virus concentration as evidenced by the few lesions produced on *C. amaranticolor* when inoculated mechanically.

#### LITTLE LEAF

174

The morphology of the virus causing littleleaf is not yet established. However, it is also seed- and aphid-borne, but apparently not mechanically transmitted by sap. No other properties of the virus are known. It is suspected that this virus is similar to. if not the same as, the cowpea littleleaf virus previously reported (1).

Aphia oraccivora Kock, an aphid which colonizes on mungbean, transmitted all the last 3 named viruses in a nonpersistant manner.

#### REMARKS

All 4 virus diseases can occur in a mungbean plant or in one field at the same time. However, all 4 can also be isolated into pure cultures by using differential hosts (Table 2). Mungbean and cowpea are good diagnostic hosts for mungbean yellow mosaic virus for they react by local lesions when inoculated mechanically. Mungbean and C. amaranticolor are good diagnostic hosts for mungbean green mosaic virus for mungbean reacts by vein neorosis (cotyledon leaves only) while C. amaranticolor by numerous faint small chlorotic local lesions. For the leaf curl-browning, C. amaranticolor is a good diagnostic host for it reacts by large chlorotic local lesions with distinct pin-head sized straw-colored center. Littleleaf virus can be isolated through aphid-transmission to mungbean using Aphis craccivora as the vector. Trifoliate leaves become diminutive in size.

#### REFERENCES CITED

- 1. Benigno, D.A. and M.A. Favali-Hedayat. Investigations on previously unreported or noteworthy Plant Viruses and Virus Diseases in the Philippines. FAO Plt. Prot. Bull. 25(1977) 2:78-84,87.
- 2. Benigno, D.A. and F.C. Quebral. Host Index of Plant Diseases in the Philippines. (In press), 1977.

Table 2.	Differentiating	the 4	mungbean	viruses	through	the use of	differential hosts.
----------	-----------------	-------	----------	---------	---------	------------	---------------------

		the second of the second s		
Virus		n of some the first of the target Remarks		
Mungbean yellow misaic	Phaseolus radiatus	Necrotic local lesion and systemic mosaic		
	Vigna unguiculata	Necrotic local lesion		
•	Phaseolus vulgaris	Vein necrosis		
Mungbean green mosaic	Phaseolus radiatus	Vein necrosis and systemic mosa		
	Chenopodium amaranticolor	Numerous small, faint chlorotic local lesion		
Mungbean leafcurl-browning	Chenopodium amaranticolor	Very few large chlorotic local lesion with pinhead size straw- colored center		
	Phaseolus radiatus	Inward curling of top leaves, en- largement of veins, browning of nether surface of leaves		
Mungbean little leaf	Phaseolus radiatus	Diminutive trifoliate leaves		

- 3. Castillo, M.B. Reniform nematode, *Rotylenchulus* sp. in mungo, soybean and peanut soil at the UPCA Central Experiment Station. Phil. Phytopath. 7(1971):61-67.
- 4. Cortado, R.V. The control of mungo mosaic by insecticide spray against the aphid. Phil. Phytopath. 8(1972):2 (Abstr.).
- Davide, R.G. Nematodes of Philippine Crops and Their Control. Phil. Phytopath. 2(1972): 34.
- Bolores, A.C. Studies of a yellow mosaic disease of mungo (*Phaseolus aureus* Roxb.). B.S. thesis, UPLB, 1975.
- 7. Franje, N.S. Effect of six fungicides on the anthracnose of mungo (*Phaseolus aureus*) B.S. thesis, UPLB, 1972.

- Nacion, C.C. Study of *Rhimoctonia* blight of beans. Phil. Agr. 12(1924):315-327.
- 9. Reinking, O.A. Philippine economic plant diseases. Phil. J. Sci. 13(1918):165-216.
- 10. Soria, J.A. Epidemiology of mungo yellow mosaic virus in the Philippines. Ph. D. dissertation, 1976.
- 11. Toledo, R.R. and R.G. Davide. Reactions of different vegetables and field crops to infection by *Meloidogyne javanica*. Phil. Phytopath. 5(1969):45-51.
- 12. Welles, C.C. Studies on the leaf spot of *Phaseolus aureus* new to the Philippine Islands. Phytopath. 14(1924):351-358.

T.S. SANDHU is from the Department of Plant Breeding, Punjab Agricultural University, Ludhiana, India

# Breeding for Yellow Mosaic Virus Resistance in Mungbean

T.S. Sandhu

Mungbean has been cultivated in India since ancient times. Numerous varieties are found in different parts of the country, but this plant is not known in the wild state. The closest related species is *Vigna radiata* var. *sublobata* (Roxb.) which grows wild in India and Indonesia, and may be the proginator of both mungbean and urdbean (*V. mungo*).

Disease reduces the average yields of both mungbean and urdbean in India. The major diseases in order of severity are mungbean yellow mosaic virus (MYMV), bacterial blight (C.O.:Xanthomonas phaseoli), leaf spot (C.O.:Cercospora oruenta), and leaf crinkly and leaf curl viruses. Powdery mildew, among others, is of minor importance in northern India.

MYMV is the major disease limiting the exploitation of mungbean yield potential, and breeding for MYMV resistance is of prime importance to production. Disease surveys show that MYMV is prevalent on mungbean, urdbean, and soybean throughout India, and is most severe in the north (1).

#### TRANSMISSION AND HOST RANGE

MYMV is transmitted by whitefly (Bemesia tabaci) Genn. (3). Nene examined the host-virusvector relationship and reported that this virus is not transmitted through soil, seeds, sap, or by any other insect (5,6). MYMV infects many host plants such as: Brachiara ramosa (Gramineae); Cajanus cajan, Dolichos biflorus, Vigna aconitifolia, Phaseolus acutifolius, V. radiata var. radiata, P. lathyroides, V. mungo(Leguminosae); Eclipta alba and Xanthium strumarium (Compositae)(3,7). Two additional hosts, Cosmos bipinnatus cav. and P. vulgaris L. var. Manitou, were reported by Rathi and Nene (8).

## SYMPTOMS

MYMV symptoms on mungbean appear as yellow mottling on susceptible varieties with mild scattered yellow specks or spots appearing on young leaves. The next trifoliate leaf emerging from the growing apex shows alternating irregular yellow and green patches. The size of the yellow areas increases in the new growth, and utlimately some of the apical leaves turn completely yellow. The diseased plants usually mature late and bear very few flowers and pods. The pod size is reduced and the proportion of immature and small seeds increases with the severity of the disease. On some varieties mottling of seeds with a yellow tint may occur. Another type of symptom, called necrotic mottling occurs, on some urdbean cultivars (4). The necrotic mottle is visible first as small spots well delimited by finer veins. The spots increase in number but not much in size. Very soon a necrotic center develops in most of these yellow specks; however, the leaves rarely turn completely yellow. These symptoms are systemic and both the necrotic and yellow mottle are host reactions to the same virus. The varieties showing necrotic mottle yield better and are less severely affected than those showing yellow mottle. Apparently, the necrotic mottle is a type of resistant reaction to MYMV (2). Under field conditions the spread of yellow mosaic in the yellow mottle type of varieties is faster than in the necrotic mottle type. The differences in acquisition feedings of these 2 groups of varieties may be responsible for the differences in rate of spread; or these differences may be due to differential nutritional compatibility of the host plant and the virus.

#### BREEDING FOR RESISTANCE

The wide host range of MYMV and the presence of host plants throughout the year leave no other alternative except to breed varieties with inherent resistance to minimize yield loss. The generally high mutation rate in viruses makes vertical resistance less dependable, so horizontal resistance is favored in such situations.

In the Punjab, mungbean improvement was initiated in the 1930's by making pure line selections from local mixtures. As a result of selection, 2 improved mungbean varieties, No. 54 and No. 305, were released for cultivation under irrigated and rainfed conditions, respectively. Moong No. 54 was fairly tolerant to MYMV, and other bacterial and fungal diseases. The yield potential of these varieties was not more than 700 kg/ha. Shinning Moong No. 1, a selection from China, was released in 1962 for spring cultivation on the plains, and for general cultivation in the hills. Though this variety could give a good spring crop (March-June), the yield potential did not improve much.

#### IMPROVED MYMV RESISTANT VARIETIES

The research on mungbean was intensified at the Punjab Agricultural University in 1967. Objectives included yield improvement and its stabilization by incorporating resistance to MYMV and other diseases. Screening available germplasm for disease resistance, and the hybridization of elite strains were initiated simultaneously. This breeding program led to the development of new improved lines which were more resistant to MYMV and other diseases. A significant improvement in grain yield was also achieved in a limited number of lines. Out of these lines, ML 1 was released for general cultivation in the Punjab in 1973, but it had hard seeds. Another strain, ML 5, which was free from hard seeds had a marginally higher yield than ML 1 and was released for cultivation in the Punjab in 1977. This variety was approved for general cultivation in the north plain (west and east zones) of India. The yield potential of both these varieties is about 2500 kg/ha, but on the average they yield 1000-1200 kg/ha. They possess a fair degree of field resistance to MYMV.

The performance of some newly developed promising strains at Ludh.ana during *kharif*, 1976, is given in Table 1.

ML 109, 131, and 161, which possess a high degree of resistance to MYMV, will be further assessed in disease and insect pest nurseries at Ludhiana and Gurdaspur, as well as in multilocation yield trials.

The derived lines from different crosses possess a higher degree of resistance than either of the parents as a result of selection pressure applied during segregating generation for MYMV resistance under heavy natural disease incidence at Ludhiana. This resistance appears to be of the horizontal type in many strains. No work on MYMV inheritance has so far been reported in India; however, investigations have been initiated at Ludhiana.

#### RESISTANT GENETIC STOCKS

Some ML lines having a high degree of resistance to MYMV, as indicated by the initial observations during *kharif*, 1976, are: 37, 74, 94, 101, 102, 104, 105, 113, 116, 124, 125, 126, 127, 128, 129, 130, 132, 133, 134, 154, 157, 158, 162, 163, 164, 165, 166, 167, 168, and 171. These lines will be further critically evaluated in disease nurseries at 2 locations, and utilized in a crossing program.

The following ML lines, evaluated in 1973 at Missouri Agricultural Experiment Station, Columbia, against an unidentified complex of viruses, were given a virus score of around 20 on a scale of 0-100: 1, 3, 4, 18, 24, 29, 37 (12). The viruses were suspected of transmission by an insect. ML 1 and 3 were observed to be fairly resistant, and ML 37 was highly resistant to MYMV at Ludhiana under field conditions.

The preliminary screening in 1972 of the 713 LM germplasm lines available at Ludhiana under heavy natural incidence of MYMV indicated that only 13 lines possess some degree of resistance: 134 from Madagascar; 168 from Pakistan; 238, 392, 404, 496, 509, 687, and 692 from India; 113 from Afganistan; 170 and 171 from Iran; and 87 from Turkey (10). Further evaluation of these lines and other lines under field and glasshouse conditions during 1973 and 1974 found LM 94, 168, 354, 392, 404, 671, and 692 tolerant to MYMV.

Variety,	Pedigree	hleiv "bva. vield	Days to	100-seed	Dis	ease sco	reage
· · · · · · · · · · · · · · · · · · ·	All Harley Congress and Her S Bright Her Her Congress and Her S	A AND AND AND A	maturity	i fini <b>i Wt</b> i i i	MYMV	BB	LS
STOR CLEAR CONTRACT	<ul> <li>March 2017 Barrier March 2017 Astro- Myr March 2017 Barrier March 2017 Astro- March 2017 Barrier March 2017 Barrier March 2017 Barrier March 2017 Astro- March 2017 Barrier March 2017 Barrier March 2017 Barrier March 2017 Astro- March 2017 Barrier March 2017 Astro- Ast</li></ul>	kg/ha		- g -			••••••••••••••••••••••••••••••••••••••
Tudal 1						• .	•
1. 3101 . Therefore	argen na ser en en en en en en en er Referenze gente en elle ser en enter			1			1 i i i
	EC 27515 x Hyb. 45	1643	88	2.6	2.75	3.25	2.50
ML 5 (check)	e di esse	1290	87	2.5	3.00	3.50	4.50
C.D. 5%	n Parus - Bollowski je slove 1997 – Maria Paris I. stalove	172				*	
Trial 2 Comments			1				
	ML 1 x ML 13	1390	82	<b>2</b> E	0.00	0.00	
ML 111425 (17.359)				2.5	0.00	2.00	4.75
ML 5 (check)		1310	78	2.4	1.00	3.25	5.00
	an a	1189	86	2.5	2.50	3.25	4.75
	n na stratistick († 1990) Na stratistick († 1990) - Kristick	216					
ML 131	1L, 4 x ML 23.	1154	82	2.9	1.00	2.00	4.00
	11 1 x ML 23	- 1154	87	2.7	1.75	2.00	3.75
ML 5 (check)		822	87	2.7	2.50	2.50	4.00
C.D. 5%		236					
<u>rial 4</u>							
1 <b>L-161</b> (1997)	IL 7 X ML 23	1203	87	2.6	0.00	3.66	3.00
AF # 1 1.1 1.1 1		979	85	2.4	3.00	3.66	3.66
C.D. 5%		326	1 · ·				

Table 15% Performance of promising strains at Ludhiana during kharif; India, 1976. 6 1 A G T

aMYMV - mungbean yellow mosaic virus; BB - bacterial blight, LS - leaf spot; disease scale: O-free, 1-traces, 2-light, 3-medium, 4-high, 5-very high.

15 题题 44 日前回日本。

(11). LM 214 was resistant under both glasshouse and field conditions, and appeared to be better among all the lines tested. Lines LM 113, 168, 170, 171, and 404 were resistant to MYMV under field conditions at Ludhiana, and also possessed a high degree of resistance (or tolerance) to bacterial blight and Cercospora leaf spot.

## FUTURE PROGRAM

The diverse genetic material generated from crosses discussed in the previous section will be selected for better plant type, optimum maturity period, and resistance to MYNV and other diseases. With this, we hope to push up the yields further by breeding for better plant types responsive to increased plant population and for disease and pest resistance. We propose to screen the entire world mungbean germplasm in collaboration with

AVRDC, Taiwan, against MYMV under field condition at Ludhiana. We hope to identify diverse sources of resistance in order to further enlarge the genetic base in breeding for higher yield poten-tial. The resistance of MYMV is also achievable by breeding for vector resistance. Screening for resistance to whitefly is under way. Mutation breeding for inducing vector and virus resistance needs to be explored.

# REFERENCES CITED

y i se ser se 📲

- 1. Gill, K.S., et al. Evaluation of mungbean (Vigna sadiata (L) Wilczek) germplasm. Cro
- Improvement 2(1975):99-104.

- Nair, N.G., et al. Reaction of certain urdbean varieties to yellow mosaic virus of mungbean. Indian Phytopath. 27(1974):256-257.
- 3. Nariani, T.K. Yellow mosaic of mung (*Phaseolus aureus* L.). Indian Phytopath. 13(1960):24-29.
- Nene, Y.L. Annual Report (No.1) Project, FG-In-358, U.P. Agricultural University, India, 1968.
- 5. A survey of the viral diseases of pulse crops in Uttar Pradesh G.B. Pant Univ. Agr. Tech. Pantnagar, Res. Bull. 4, 1972.
- Viral diseases of some warm weather pulse crops in India. Plt. Dis. Rept. 5(1973): 463-467.
- Nene, Y.L., et al. Additional hosts of mungbean yellow mosaic virus. Indian Phytopath. 24(1971):415-417.

- 8. Rathi, Y.P.S. and Y.L. Nene. The additional hosts of mungbean yellow mosaic virus. Indian Phytopath. 27(1974a):429-430. Indian Phytopath. 27(1974a):429-430.
- Raychaudhuri, S.P., et al. Virus diseases of pulse crops in India. Seed and Farm 3(1977): 7-17.
- Virmani, S.S., et al. Maintenance and evaluation of mungbean germplasm at the Punjab Agricultural University, Ludhiana. Presented at *kharif* Pulse Workshop held at I.A.R.I., New Delhi, India. June 7-9, 1973.
- 11. Note on the screening of green-gram germplasm against yellow mosaic virus disease in India. Ind. J. Agr. Sci. 46(1976):243-245.
- Watt, E.E., Et al. Evaluation of mungbean (Vigna radiata (L.) Wilczek) strains at Columbia, Missouri, 1974.



H.S. CHIANG and C.Y. SU are Research Assistants, and R.I. ROSE is an Entomologist, AVRDC, Taiwan, R.O.C.

# Major Mungbean Insect Pest Management Alternatives

H.S. Chiang, C.Y. Su & R.I. Rose

Insect pests attack mungbean<sup>a</sup> throughout its growth and storage. Beanflies, (Ophiomyia phaseoli (Tryon), O. centrocematis (de Meijere), and Melanagromyza sojae (Zehntner), attack especially in the seedling stage and, at times, severely weaken or totally destroy the crop stand. Cowpea aphids (Aphis oraccivora Koch) attack throughout the growing period; however, their occurrence is usually confined to the cooler months. Although cowpea weevil (Calloso-bruchus ohinensis (Linn.)) infestation starts in the field during pod development, the main damage occurs during storage periods when the grain is riddled with holes and covered with egg masses. At the Asian Vegetable Research and Development Center (AVRDC) we launched an integrated mungbean pest management program which included screening for varietal resistance, application of chemicals, and pest and parasite population monitoring.

#### VARIETAL RESISTANCE

In the beanfly resistance field screening we planted 50 seeds of each accession. Two 10plant dissection counts were made for each variety 4 and 6 weeks after planting. The number of beanfly larvae and pupae/plant, and percentage of plants with damaged stems, were recorded. The greenhouse screening test was similar to the field tests except that fewer plants and fewer varieties were used under caged conditions with introduced beanflies.

As of June 1976, 2640 AVRDC mungbean accessions had been screened for beanflies 2 or more times in different seasons. AVRDC accession numbers 1667, 1741, 2517, 2520, and 2774 were selected as moderately resistant. One hundred cultivars selected by AVRDC plant breeders for superior agronomic traits and designated as parental lines were screened in Taiwan, Thailand, and Indonesia (Table 1). A standard deviation (SD) classification technique was applied to the data counts to rank the mungbean varieties into 5 categories. Those accessions ranking more than 2 SD below the overall mean were catagorized as highly resistant, those more than one SD below were considered to be moderately resistant. Twelve accessions were thus selected as moderately resistant in 2 locations and one accession, 2500 (LM 196), was moderately resistant at all 3 test sites.

We developed a systematic mass-screening technique in 1976. High beanfly populations were maintained by sequentially planting known susceptible varieties of soybean, mungbean, and snapbean as source rows at 2-week intervals. A series of screenings were regularly conducted by

<sup>a</sup>Pictures of the insect pests discussed may be seen on page 160

Table 1. Mungbean varieties with moderate beanfly resistance at 2 or more Asian test loca-tions; AVRDC, 1975. 1. 

AVRDC	0.1.1.1	Location			
acc no.	Cultivar	Taiwan	Thailand	Indonesia	
1180	LM 115	X		X	
1533	LM 001		X	X	
1548	NP-16-3		X	X	
1667	M 0236	X		X	
1741	LM 210	Х		X	
2106	M 1879	X	X		
2127	M 1897	X		X	
2275	ML-8	X	X		
2366	CO-1		X	X	
2500	LM 196	X	X	X	
2542	NALUR	X		X	
2547	LM 210	X		X	
2774	ML-4	ÿ		X	

<sup>a</sup>100 entries planted at each location. <sup>b</sup>Shanhua, Taiwan - planting date: Nov 3, sampled: Dec 4-12; Chiang Mai, Thailand- planting date: Mar 2, sampled: Apr 4; Bogor, Indonesia- planting date: Sept 29, sampled: Nov 4-5.

planting 100-140 accessions once biweekly. Data counts and varietal resistance ranking methods used the SD classification technique. As of March 1977, we have screened 1180 AVRDC mungbean accessions using this system and 24 accessions were ranked as moderately resistant.

We also evaluated mungbean varieties for resistance to cowpea aphids twice during spring, 1976. In the first greenhouse screening, 100 mungbean varieties were planted in pots and aphids were released at 14, 18, and 21 days after plant-ing. Aphid infestation levels were evaluated on each variety 2 weeks after the initial release. Varieties which had the lowest number of aphids in the first screening were selected and screened again for confirmation. In the second screening with 3 replications, 18 cultivars identified in the first screening as either highly resistant or resistant were compared to a variety previously classified as highly susceptible. The results of the first and second screenings were consistent. We selected 14 varieties as free from cowpea aphid attack (Table 2).

#### CHEMICAL CONTROL AGENTS

In late 1975 and 1976, we conducted 3 insecticide evaluation experiments at AVRDC. Each experiment, involving 9 insecticides and a control (10  $\rm m^2$  plot size), was replicated 4 times in a randomized complete block experimental design. Granular insecticides were topdressed by hand,

ladie 2.	sistant mungbean cultivars; AVRDC, 1976."				
AVRDC acc. no.	Cultivar	Screening 1 2			
1180	LM 115	HR			
1250	M-0101	HR HR			

Table 2. Secondary screening of cowpea aphid re-

1180	LM 115	HR	SA BERNAR SE SE SA SE
1250	M 0101	HR	HR
1377	EG-MG-12	HR	HR
1381	MG 50-10A	HR	HR
1387	CES-55	HR.	HR
1952	R.S. 4	HS	HS
1394	EG-MG+4	HR,	HR
1397	PHLV. #18	HR	. HR .
1476	Stb. #129	HR	HR
1854	OB 76-1/4	HR	HR
1944	MG 50-10A yellow	HR	HR
1952	R.S. 4	HS	HS
1945	BPI Glabrous # 3	HR	HR
1946	Yellow Mungo	HR	HR
1947	CES-44	HR	HR
2179	PHLV. #13	HR	HR
1954	S-8	HS	S
1952	R.S. 4	HS	S
2837	V 1067-1-1	HR	HR
1177	M 0236	R	S .
1410	MD 15-2	R	HR
2216	PHLV. # 177	R j	HR
1952	R.S. 4	HS,	HS
		<u>}</u>	

<sup>a</sup>Planting date: 30/4/76; aphid release dates: 13/5/76, 17/5/76, 20/5/76; sample date: 5/25/76. bResistance rating: no aphids, highly resistant (HR); 10-100 aphids/plant, resistant (R); 10-1000 aphids/plant, susceptible (S); more than 1000 aphids/plant, highly susceptible (HS).

and emulsifiable and wettable powder formulations were applied with air pressure sprayers. Evaluation was based on the dissection and count of the actural number of larvae and pupae, and the percentage of damaged plants in 30 plant samples. Oxamyl 24 £ (0.25 kg, a.i./ha) was most effective for the control of beanflies in a winter test. In an early spring test, phorate 10 g (1 kg, a.i./ ha). DDT 25 EC (0.5 kg, a.i./ha), and carbofuran 40 F (2 kg, a.i./ha) foliar sprays provided the most effective control. In a later spring trial,

181)

phorate and disulfoton 5 g (2 kg, a.t./ha) granular treatments provided the best control.

In an experiment evaluating phostoxin (aluminum phosphide) to control southern cowpea weevil, we found that all life stages were killed by a dosage of 1.6 g/1000  $\ell$ . In addition to the phostoxin treatment, peanut oil mixed with mungbean seeds at the rate of 2.0 ml/kg of seeds provides protection from the cowpea weevil for up to 4 months, and the treatment has no adverse effects on seed viability.

LOCAL INFESTATION PREDICTION THROUGH THE MONITOR-ING OF POPULATION DYNAMICS

During 1976, a pest population dynamics study monitored beanflies and their parasites. Beanfly larval and pupal populations increased in February and declined in May. Numbers remained comparatively low until November, when there was an abrupt population increase which was the maximum observed for the year (Fig. 1). The percentage of damaged plants reached 100% in February and May, then fluctuated between about 20-80% until November when 100% was again reached. We observed a positive correlation between the beanfly




Fig. 1. Variation in beanfly population and mungbean plant infestation, 4-weeks after planting at AVRDC during 1976.

population and the percentage of plants with damage similar to a 1975 survey of AVRDC (1). The percentage of parasitized beanfly pupae fluctuated considerably during the year but surpassed 60% during July and declined to nearly 0% in December and January (Fig. 2). As expected, a negative correlation existed between the populations of beanfly and the parasite and, thus, the parasite appears to suppress the beanfly population.

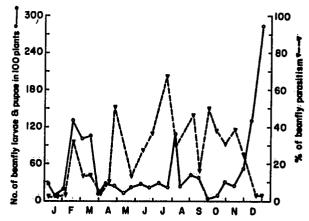


Fig. 2. Variation in beanfly population and parasitization, weeks after mungbean planting at AVRDC during 1976.

#### CONCLUSIONS

The purpose of integrated pest management is to utilize at least 2 control methods to reduce pest populations and maintain them at levels below economic significance while minimizing cost, labor, and pesticide hazards. Use of the pest management practices discussed in this paper would be simple, feasible, and compatible for practical application on the farmer's fields.

#### **REFERENCE CITED**

 Asian Vegetable Research and Development Center. AVRDC Mungbean Report for 1975. Shanhua. Taiwan, Republic of China, 1976. p 41. J.A. LITSINGER is an Associate Entomologist, E.C. PRICE is an Economist, and R.T. HERRERA, J.P. BANDONG, M.D. LUMABAN, and C.B. QUIRINO are all research Assistants, Cropping Systems Program, IRRI; and M.B. CASTILLO is an Assistant Professor, Plant Pathology Department, College of Agriculture, UPLB, Laguna, Philippines

# Introducing Pest Control Technology to a Low Management Crop: The Mungbean Example in The Philippines

J.A. Litsinger, E.C. Price, R.T. Herrera, J.P. Bandong M.D. Lumaban, C.B. Quirino, and M.D. Castillo

## INTRODUCTION

Pest control technology is a component of the multidisciplinary approach in the design and testing of new cropping patterns at the International Rice Research Institute and the Philippine Bureau of Plant Industry. Sites in the Philippines currently receiving the attention of the Cropping Systems research ceam are: Tanauan, Batangas (upland rice); Oton and Tigbauan, Iloilo; and Manaoag, Pangasinan (rainfed or partially irrigated lowland rice) (3,5).

The site-specific focus of the program calls for pest control technology designed to fit the local conditions of farmer resources, managerial capabilities, crop production practices, pesticide availability, traditional cropping systems, and pest complexes. Most of our research effort focuses on adapting recommended pest control practices rather than formulating new ones.

### MUNGBEAN - A LOW MANAGEMENT CROP

Mungbeans in the Philippines are most commonly grown by rice farmers cultivating small land units in lowland rainfed or upland areas where little or no irrigation is available (6). Over the years these farmers have evolved methods of cultivation fitted to local physical and biological conditions. Although farmers purchase seed and insecticides, cash inputs are low since fertilizers, herbicides, or fungicides are seldom included.

Our research over the past 2 years on farmers' fields has demonstrated that yields of over 1,500 kg/ha are attainable if higher insecticide inputs are used (4). With such a demonstrable potential, why is it that farmers do not employ higher management levels to mungbeans as they do to rice?

In this paper we address the issues behind the yield gap between farmer- and researchmanaged fields, and point out the implications to future research and extension efforts.

## THE PEST PROBLEMS

Two years' research has revealed that mungbeans are attacked by 26 insects, 6 diseases, 1 and 2 nematodes from the seedling stage through post harvest (Table 1).

		Mean peak inf	estation	levels re		
Pest species	Damage/pest status <sup>d</sup>	sampling unit	Batangas 1975	1975	Pangas 1975	1976
INSEC!						
leanfly Ophionyis phaseoli (Tryon) (Agromyzidae)	Plant sture up, seedling iess (BPI)	Larvae + pupa 15 plants	e/ 5	7	8	11
flee beetle Longitaneus munilensis feise (Chrysomelidae)	Seedling loss, defoliation (P)	10 net sweeps At night	2	8	<b>8</b> 3	21
eeffolder Lanprovina Indicata L. (Pyrelidae)	Defoliation	o. tunnels/ 5 plants	< 1	4	< 14	< 1
Coffee leaf roller Nomona coffuaria Hetner (Tortricidae)	Defoliation	•	< 1	5	3	2
eaf roller sylepts subimusalls When (Pyralidae)	Defoliation	•	< 1	3	0	C
eefhopper Doponess bigutulla biraki (Cicidellidee)	Plant stunting (8P)	Ho. nymphs/ 15 plants	7	< 1	25	2
slace been ephid Aphia crussivora foch (Aphidee)	Plant stunting (BI)	Rating scale	Small colonÿ/ plant	Småll colöný/ plânt	None	Smill colony/ plant
iemi-looper Chrysodsixis chalaites (Esper) (Noctuidae)	Defoliation	No.larvae/ 15 plants	2	< 1	< 1	1
utworm Spoenpters Litern (Fabricius) (Noctuidae)	Defoliation	-	< 1	1	< 1	12
Armynorm Mythians repainsts	Defoitation.	*	< 1	<1	< 1	< 1
iornuorn Appia convolvali [Linnaeus] (Sphingidae)	Defotiation		< 1	<1	< 1	2
Grasshopper Actinemorpha peittacina (Haan) (Acrididae)	Defoliation	-	< 1	7	0	< 1
Lemata migratoria mmilemaia (Never) (Acrididae)		No./10 net	<1	< 1	< 1	< 1
Kalydid Phanamptons functions Stal (Tettigoniidae)	Defoliation	•	2	30	2	< 1
Rpilaniwa philippinonala Dreke (Coccinelidae)	Defoliation	•	.<.1	0	0	0,
Lesiminer Stonoptoryz subsociueila (Zeller) (Gelechildae)	Defoliation	No, tunnels/1 plants	5 6	14	3	13
Bean bug Riptortus Linnuris (Fabricius) (Coreidae)	Seed loss	No./10 net sweeps	< 1	1	<1.	<1
Green stink bug Namina viridula Linnerus (Pentatomidae)	Seed loss	- ***\$\$\$**** 8,777	Å		Ž	n 1µ. ∽ry5 <b>1</b> ⊳
Bean thrips Taenfothripe longlatylue Karny (Thripidae)	Bud Toss	No./10 buds	-	स. <b>३</b> इ.स. २ २ २ <b>१</b> ३	র <b>র≐,</b> ≣রণ র৲নন	16
Corn earworm Haliothis armigera (Hubner) (Koctuidae)		No. larvae/15 plants			ing to Shine to Shine to	e ô :
Rean lycaenid Catookrysopa ensjus Fabricius (Lycaenidae)	•••	No. larvae/1	5 < 1			
Bean pod borer Maruna testulalis		a lagu ya nefa ti		se inde I		
(Geyer) (Pyralidae) Lima bean pod borer Ecialia	Seed loss (1)	-	õ	15 281		

# Table 1. Check list of mungbean insect, disease, and nematode pests with reference to type of plant damage, pest status and peak infestation levels recorded in each of the three Philippine provinces, 1975-76.

"Key pests by province - B - Batangas, I - 110110; P - Pangasinai) in parantheses: acver ase dorssered arapy of

# Table 1 (Cont'd)

Pest species	Dimige/pest status	Maan peak int sampling Ba unit	estation tangas 1975	levels re Iloilo 1975	corded by Panga 1975	province sinan 1976
Squash beetle Aulooophora similis Diver (Chrysomelidae)	Pod and seed loss	No./10 net sweeps	2	0	0	0
Bruchid seed weevil Callosobruchus spp. (Bruchidae)	Seed loss in storage (BIP)	No. adul ts/100 seeds	< 1	< 1	< 1	< 1 1 1000 - 10 12
Toy beetle white grub Lewoopholis irrorata (Chev.) (Scarabaeidae)	Root loss	No:/1.sq. m sóil	< 1	0	0	0 , 
DISEASE <sup>b</sup>	<b>.</b>	S_]ężţares	10	10	40	5ì <sup>°</sup>
Powdery wildew Erysiphs polygoni DC	Loss of photosynthetic area (BIP)	5 lear area infested	10	10		p i an
Geroospora lesf spot Ceroospora spp.	Loss of photosynthetic área	•	5	5	0	17
Rust Uromyoes vignae Barcl.	Loss of photosynthetic area	•	< 5	< 1	< 1 2	, <b>?</b> i 0,
Demping-off Rhizoctonia solani Kuhn, Salerotium rolfsii Sacc.	Seedling loss	X seedling loss	0	< 1	Õ	
Bacterial wilt <i>Pseudomonas solanscearum</i> E.F. Smith	Plant loss	% plant loss	< 5	0	0	0 
NENATODES		the NOTION AND	11.202	â		
Root knot Neloidogyne Spp.	Plant stunting	No:/250 cc so and 1 gm root		0	7	ುಳಾಗಿತೆ. ೧೯೯೪ರ್ಗಳು
Reniform Rotylenohulus SPP.	Plant stunting	<b>Å</b>	91	6	1. 1	1

<sup>a</sup>Key pests by province - B - Batangas, I - Iloilo, P - Pangasinan in parentheses: <sup>b</sup>Batangas - peak/month of planting, average of 4 fields; Iloilo - average of 6 fields; average of 7 fields; 1976 - average of 6 fields;

# APPLICATION OF CURRENT PEST CONTROL TECHNOLOGY

Relying solely on pesticides for insect and disease control, we brought about dramatic yield increases over current farmer levels, particularly in Pangasinan (4). Proper timing and dosages with pesticides, plus identification of the pest problems, were the keys to high yields.

Trials conducted on farmers' fields in Pangasinan over 2 years indicate that the key insect pests differed each year. In 1975, the main pests were pre-flowering-flea beetle; beanfly, and Empoasea leafhopper.

Lower yields were achieved in 1976 because of the sudden appearance of *Haliothis* in addition to the flea beetle and beanfly. The best treatment, 4 applications of monocrotophos, yielded 0.9 t/ha (Table 2). Insecticide costs were greater (\$120/ha) because higher dosages (0.75 kg ai/ha) were needed for *Haliothis* control giving a benefit to cost ratio of 3.6:1. Even with this high input, we did not achieve an acceptable level of control. Applications with higher dosages should have been started at flowering.

# FARMERS' CURRENT PEST CONTROL PRACTICES

Understanding the extent of pest control practices currently employed by farmers forms a basis from which to make changes leading to better pest management. Small increments of change are preferred over quantum leaps if we expect early adoption by farmers. A goal of the Cropping Systems Program is to maximize farmers' resources (5).

We monitored farmers' practices through the daily record keeping of farm operations in the 3 provinces. The survey included 48 farmers who grew mungbean in Pangasinan, 31 in Iloilo, and 15 in Batangas. In addition, we interviewed 36 other farmers in each of the 3 locations.

# Use of Pest Resistant Varieties

No mungbean varieties with any pest resistance were mentioned in the interviews. Our observation of traditional varieties in farmers' fields bears this out, since we recorded the same pest intensity as on the introduced CES varieties.

Tablë 2. In	nsect control, costs and returns,	and mungbaan response to pre-flowering and	l post-flowering insecticide to	eatments on Variety (
CE	ES 55 planted in December after 10	muland rainfed rice, Manaoag, Pangasinan, 1	1976-77.4	

Defoliation <sup>b</sup> Flea beetle <sup>c</sup> (%) (no./10 sweeps) 20 DAE 35 DAE 40 DAE	<u></u>	Per 10 plants		Demand	Plant	Deda /	Pods	Insec-					
	beanfly (no.larvae +pupae)		<i>Втроавоа</i> (no.) 40 DAE	Heliothia (no.) 40 DAE	Damaged pods (%)	stand (1000/ ha)	stand plant		Yield (kg/ha)	d ticide.	Bene- fit/ cost <sup>d</sup>		
Four ap	plicatio	ns - monocrotophos	sprays at !	5, 21, 35, and	1 45 DAE.							- 1.5.5.8 1.1	- <b>.</b> .
11 a	6 b	7 a	2 a	33	1	3 a	16	139 a	14 a	2.0	903 a	120	3,6
our ap	plicatio	ns - monocrotophos	sprays at t	5, 15, 25, and	1 35 DAE.							1	
2.a	5 a	3 a	1 a	28	0	4 a	29	133 a	11 à	1.5	639 a	80	3.4
ihree a	pplicatio	ons - carbofuran b	asal, monoci	rotophos spray	s at 21 and	35 DAE.							· ·
і4 Б	8 C	÷ 2 a	3 a	33	0	4 a	31	132 a	11 a	1.4	396 b	55	2.3
o inse	cticide.			· · · · ·									• •••
4 c	"45 d	21 a	7 a	75	1.3	2 b	24	112 a	6 b	0.7	193 c	-	_

<sup>2</sup>Average of 6 fields. Two applications of benomyl to all plots. Days after emergence (DAE). Carbofuran (Furadan 3 G) 0.5 kg a.i./ha, monocrotophos (Azodrin 16.8 EC) 0.22 kg a.i./ha (5-35 DAE), 0.75 kg a.i./ha (45 DAE). Means in columns followed by a common letter are not significantly different at the 5% level (DMRT). <sup>b</sup>Visual per-plot estimate. <sup>c</sup>Night. <sup>d</sup>Mungbeans priced at US\$0.60/kg. Change in value of product/insecticide cost.

#### Use of Cultural Control Practices

Farmers employ a wide variety of cultural practices which reduce pest pressure or allow a greater tolerance to pest damage. They have developed these methods through experience by measuring yield responses; for the most part, farmers are unaware that they are influencing pests.

Seeding rate. Lowland farmers use high seeding rates, frequently attaining stands of over 300,000 plants/ha. We found this particularly common in Pangasinan where the flea beetle often reduces up to 30% of the stand (4). By using seeding rates above 30 kg/ha, farmers are spending money to compensate for seedling loss due to insect damage. If they properly understood the causative agent, they might opt to apply insecticide as it is less costly. In our interviews, 58% of the farmers stated that they increased seeding rates to control pests.

<u>Time of Planting</u>. Farmers are quite aware of the seasonal occurrence of pests, and, if offered a choice, they will adjust the date of planting to avoid pest problems. In Pangasinan, 31% of the farmers avoid planting mungbeans in October and November because they notice that seedling loss is greater during these months. But by delaying mungbean establishment until December, farmers run the risk of drought unless they have supplemental irrigation available.

<u>Synchronous planting</u>. Farmers are also aware that late plantings, out of phase with neighboring fields, will result in heavy pest pressure. Due to sociological reasons and local environmental conditions, this is generally not true for large areas covering several villages, but occurs in contiguous units at or below the village level.

<u>Crop rotation</u>. Upland farmers practice crop rotation of grain legumes and vegetables with rice and corn. Experience shows they will achieve higher yields by doing so. Yet, they are unaware that the damaging effects of pests, such as plant parasitic nematodes and soil-borne pathogens, are reduced by crop rotation.

<u>Flooding</u>. Lowland farmers do not need to practice crop rotation to control soil pests because plant parasitic nematodes and soil borne pathogens are suppressed by the flooding that occurs during paddy rice culture (2).

#### Use of Mechanical Control

In our survey 84% of the farmers interviewed practice hand picking large insects from the crops or removing rogue disease-infested plants.

#### Biological Control

We have no evidence that farmers manipulate or conserve natural enemies of insect pests. Very few farmers know that there are beneficial arthropods in their fields and tend to think all arthropods except spiders and dragonflies are pests. For instance, lady beetle predators of aphids are considered to be defoliators because farmers associate holes in the leves with their presence. Surprisingly, we have found no numerous natural enemies of insect pests in mungbean fields (4). This may mean that the major pests out their natural enemies.

#### Use of Pesticides

All farmers interviewed in the survey used pesticides, and 98% believed they achieved increased yields through pesticide use. However; only 41% of the farmers used insecticides and less than 2% used fungicides on mungbean. In Iloilo, only 10% used insecticides.

In the Philippines, pesticides are readily available, and only 9% of the farmers reported that they were not able to purchase a pesticide when it was needed. All farmers reported having access to knapsack sprayers (8-19 & capacity): ownership (60%), borrowing from neighbor (33%); or, cooperative (11%). Most farmers (94%) do the spraying themselves; however, 31% hire helpers from time to time.

Most tenant farmers (97%) make the decisions regarding pesticide usage without the influence of the landlord. All farmers chose sprayable insecticide formulations (Table 3).

We asked farmers how they chose the insecticide they currently use. The extension worker was the principal source (32%) followed by the farmer himself (24%).

To determine the amount of pesticide to add to sprayers, most farmers (77%) said they followed the written directions on the containers. They use either the bottle cap (69%), tablespoon (25%), or graduated cup (10%) to measure the pesticide. Dosages per application are very low, especially in Pangasinan - monocrotophos averaged 0.079 kg a.i./ha (Table 3). This is 3-10 times less than the recommended dosage. However, farmers (81%) stated that they increased insecticide dosage in response to greater pest pressure.

We asked farmers what volume of knapsack sprayer they had and how many sprayer loads they used per field. From this, we calculated the size of the field and determinded that farmers apply 135 L/ha, which is about 3-10 times less than the recommended spray volume. Water for sprayers is generally accessible; however, 31% of farmers said water was difficult to obtain.

The farmers (95%) said they aim the spray nozzle over the plants rather than under the leaf canopy, and 90% emphasized that it was important to spray all the plants in the field. Eighty percent said the pesticides wash off the plants during rains. The second second second at the task it in and set o

Frequency of insecticide application varied: from 1-4 times (Table 4). Exceptofor Iloilo, 2009 where little insecticide was used, the percen-side

. . .

have been introduced into the Philippines with tage of fields receiving one, 2, or 3 application the same for Pangasinan and Batangas. We asked farmers what signs they looked for to guide them in timing insecticide applications. The most frequent response (60%) was the occurrence of flowering, followed by the presence of pests (16%).

> The timing of applications varied in Pangasinan and Batangas (Table 5). No insecti-20 cide applications occurred during the first 2 weeks in Pangasinan, as the majority were directed at mungbeans in the podding stage. It is evi-dent that farmers timed their insecticide sprays to control pod borers rather than the early season pests. Surprisingly, farm record-keeping data revealed that there was no relationship between insecticide usage and mungbean yield (Table 6). Even in Batangas, where higher dosages are evident, farmers who used no insecticide had comparable yields to those who spraye 1-3 times.

Pangasinan farmers each spent more on insecticides for mungbeans (US\$3.80) than those in Batangas (US\$0.50). These differences are related to differences in land area/farmer (Table 4). When converted to a per hectare basis, Batangas farmers out-spent (US\$10.16) Pangasinan farmers (US\$7.76).

Almost all the farmers (94%) purchase pes ticides with their own money, and 6% said the landlord provided the cash input. Farmers source of cash was 63% from personal savings, 62% from bank loans, and 28% borrowed from relatives or neighbors.

18.

# REASONS FOR THE YIELD GAP

#### Choice of Variety

It may be argued that farmers are adequately controlling pests on their local varieties but that the varieties are not responsive. Extensive variety trials using the local varieties. as a check, show that the local varieties are seen responsive to high management and often outyield improved varieties (1).

### Cultural Control

We have shown that farmers already employ/603 a wide array of cultural practices which reduce pest pressure. We conclude that the high yields. in research-managed plots are not due, to difter the ferences in cultural control practices.

# Biological Control

1 The higher insecticide input in research and an es managed fields would be more severe on natural the enemies than in farmer-managed fields. 1 It 15 area

wit abw (400 cinsecticide (and same ad short (229 m mat + 1200 cinsecticide (and short ) a spectrum 200	Average dosage	Farmer-users
2010 	- kgia.l./ha -29. 380 Cost abi stiport st. das tonat	ne te a <b>gricozo</b> na <b>Al</b> Lago - e Hanson Satureona -
್ರಿಕ್ಷೇತ್ರಿ ನಡೆಗೂ ಅವರ ಎಂದಿ ಬಂದು ಮಾಡಿದಾರುವು ನವರ ಗಾವಾನ ದಿನ್ನಾಗಿ ಇವರ ಗಾವಿಗೆ ಸಂಗ್ರೆ Izodrin ಅಥವಾ ಭಾರತ್ನ ನಡು ಮಾಡಿದಾರರಂ (approximate a second and a second a se	0.079	59 59
eýjnýs septorský sereciské <b>Carbaryl</b> , manské vyšše stetu věský gáres selto zesto prodek a zesta švěj (redate 1910) arapestos substant sereci <b>methyli parathion</b> strategické se	0,136,2000,000,000,000 	11
The end of very service in the service of the servi	0.085	<b>11</b>
Rogoriansens de Reine date dimethoate est en est en en en en en en en en est	0.066	4
Thiodan w, water the segment of endosulifan of the endosulise	0.055	a <b>. 4</b>
availate processes and a second process restriction of the second process restriction of the second process of	0.371	4
age: All Serre Bay of Constant of the Server lesistox	. 0.033	. <b>4</b>
olidolcaper up to be commethy la parathion of the	0.260	80
の時代はない。 の時代はない。 例でので、 使用のの時代ので、 作iodangroeiのある。 「hiodangroeiのある」 「相合い」」 作用のの別目でのので、 にのして、 のののので、 ののので、 ののので、 のののので、 のののので、 ののので、 のののので、 ののので、 ののので、 のので、 ののので、 のので、 のので、 ののので、 のので、 のので、 のので、 のので、 ののので、 ののので ののので、 ののので のので	0.146	10
<pre>parture a control active active</pre>	<b>0,109</b>	10

Table 3. Insecticide usage and average dosages/application on mungbeans for 33 farmers in 2 Philippine based on a sector of the provinces, 1975-76.

unlikely that biocontrol agents are more numerial ous in high yielding plots.

# Chemical Control

As we stated, 64% of the farmers in the 3 research sites did not use any pesticides on mungbeans. Among those who did, 100% used insecticides and 2% used fungicides. Because of the intensive insect pressure, it is not surprising that non-users obtained low yields. However, the harvest of those using insecticides was also low, in fact no different from non-users.

Choice of insecticide. In Pangasinan most farmers used monocrotophos, which is a very effective insecticide. In Batangas the favorite was methyl parathion, which has broad spectrum activity and is recommended for legumes.

Insecticide dosage. Farmers use very low dosages, especially in Pangasinan where the average dosage/ application of monocrotophos was only 0.079 kg ai/ha. Farmers tend to follow the pesticide manufacturers' recommended rates when they measure the chemicals into sprayers, but fail to deliver the correct spray volume/hectare. In Batangas the dosages are high enough to control early season insect pests but would have little effect on pod borers.

Frequency of applications. High yields were obtained from 2-4 insecticide applications on research-managed fields, depending on the presence of pod borers. Of the farmers using insecticides, the majority applied them at least twice. Insufficient number of applications does not appear to be a reason for low yields.

Timing of applications. We have shown the importance of early season protection, within the first week after crop emergence. In Pangasinan our data showed that no farmer applied insecticide during the first 2 weeks of crop growth. Insecticides are aimed at pests attacking the pods, and applications are made at the flowering stage.

Applications	Fi Pangasinan	<u>elds</u> 11o11o	Batangas
· · · · · · · · · · · · · · · · · · ·	********	. %	
0	60	94	62
1	18	6	12
2	8	0	15
3	10	0	12
4	3	0	0
No. farmers	48	31	14
No. fields	93	67	26
Land/farmer (ha.)	0.81	0.55	0.07

Table 4. Frequency of insecticide application to Table 6. Relationship of mungbean yields to insec-mungbeans for 93 farmers in 3 Philippine ticide frequency for 93 farmers in 3 provinces, 1975-76.ª

Philipgine provinces, 1975-76.

T

305.3

Insecticide application

kg/ha -----253(3) 179(3) 390(2) 187(1) 171(9)<sup>a</sup> Pangasinan 236(2) 255(3) 213(1) 204(12) Batangas 165(21) 51(1) Iloilo

<sup>a</sup>Number of observations in parentheses.

Without

insecticide

Province

# Pest Recognition

<sup>a</sup>A mixture was considered 1 application.

Table 5.	Weekly frequency of insecticides applied					
	to mungbeans by 33 farmers in 2 Philippine					
	provinces, 1975-76.					

Week after	Total applications/field			
planting	Pangasinan	Batangas		
	% -			
1	0	10		
2	.0.	10		
3	1	15		
4	11	15		
5	6 . <b>8</b> .	5		
6	15	5		
7.	17	25		
8	21	10		
	18	12 5 5 6 KA		
10		0		
11	2	hA∳ <b>Q</b> a}		

An explanation for the improper insecticide timing and lack of fungicide use could be that farmers are not aware of the major mungbean pests. We approached this problem in 3 ways in our farmer interviews: First, we determinded if farmers have names in their local dialects for each mungbean pest. We reasoned that if farmers do not have names for pests then they cannot consider them important. Second, we asked them to rank the 3 most important pests and compared their list with ours in each of the 3 sites. Finally, we showed farmers color photographs of major pests with the associated damage symptoms and asked them to identify the problem.

Pest names in local dialects. Farmers have names in the 3 dialects - Tagalog, Ilongo, and Ilocano - for most insect pests, particularly the larger more conspicuous ones such as defoliators and pod borers. Most of the terms are very general and translate into English as "worm", "bug", "beetle", "aphid", and "fly". They ap-parently have no names for leaf miners, thrips, and other small arthropods. Farmers are less precise about plant diseases; many have no name at all. They do have terms for powdery mildew, bacterial wilt, and rust. It is not surprising that they have no name for nematodes.

<u>Pest ranking</u>. A clearer picture emerges when we compare farmers' rankings of pests in the 3 provinces (Table 7). Of the 3 key pests according to our ranking, farmers recognize only aphids and pod borers. Beanfly, flea beetle, and powdery mildew diseases are absent from their list. Farmers have names for these organisms but do not consider them pests.

Batangas	Iloilo		Pangasinan		
Rank Farmer researcher	farmer	researcher	farmer	researcher	
Aphid Beanfly	Lady beetle	Beanfly	Army worm/ cutworm	Flea beetle	
12X6: Cátérpillar/ Powdery worm mildew	Aphid classe	Powdery mildew	Aphid	Pod borers	
3 Termite Aphid	Caterpillar/ worm	Aphid	Pod borers	Beanfly	

Table 7. Comparison of farmers: (108) and researchers: ranking of the most important mungbean pests by province: Philippines, 1976.

# IMPLICATIONS TO EXTENSION PROGRAMS

We conclude that farmers are not achieving higher yields because they do not recognize most of the key pests and, therefore, do not properly time their insecticide applications nor use fungicides against powdery mildew. We further conclude that farmers need to increase pesticide dosages to achieve adequate control.

These gaps can only be bridged by extension campaigns designed to instruct farmers on pest identification, proper pesticide timing, as well as adequate spray volumes/ha. From our experience farmers do not know that yields over one ton/ha are possible with mungbeans. Extensive demonstration plots on farmers' fields would be one way of stimulating farmers to practice better pest control practices.

# IMPLICATIONS TO FUTURE PEST MANAGEMENT RESEARCH

We have achieved dramatic yield increases solely from pesticide usage. Such a singlefactor stress against pests is bound to cause pest resistance to chemicals in time if extensively adopted (3). There is an urgent need to broaden the base of pest control methods in order to obtain long term sustained yields.

The pesticide input that we used in achieving high yields is 15-fold (\$10 vs \$150) more than the farmers' current level in terms of capital, when we consider only the value of pesticides and not labor. The returns to pesticide input are high so farmers are likely to increase usage once they see the results of better pest control practices.

There is a need to improve pesticide delivery systems to replace the knapsack sprayer which requires such a high water volume that farmers find difficulty in relizing the desired dosages. The hand-held spinning disc sprayers now being developed may fill this need. There is little need to screen new pesticides as there already exist a wide array of effective chemicals.

There is an urgent need for research programs to concentrate on developing multi-pest resistant varieties, cultural control practices, and the biocontrol component of pest management.

Figure 1 shows the present and projected future contributions for each of the various pest control technologies to mungbean yield. In the farmers' current system, yields and inputs are low. There are contributions from pesticide, biological, and cultural control but nonefrom pest resistance. With the adoption of a greater pesticide input, yields soar, but at the expense of the biocontrol aspect. We do not expect these gains from pesticides to remain high over time because of the imminent danger of pesticide resistance developing. Rather than enter into the all-too-familiar pesticide treadmill syndrome, we can begin to shift the emphasis from pesticides to pest resistant varieties. This will not only lower the capital input requirement but will reduce the pesticide decisionmaking requirement on the part of the farmer, letting him concentrate his efforts with higher yields as the end result. As these aims are being achieved, more effort can yo into developing more effective cultural control mechanisms such as fine adjustments of planting time, plant spacing, and intercropping. The most time-consuming, and last to be integrated, would be the manipulation of natural enemies, either through augmentation or introduction of exotic species. This end result is at least a decade away but would place pest management on a more stable footing.

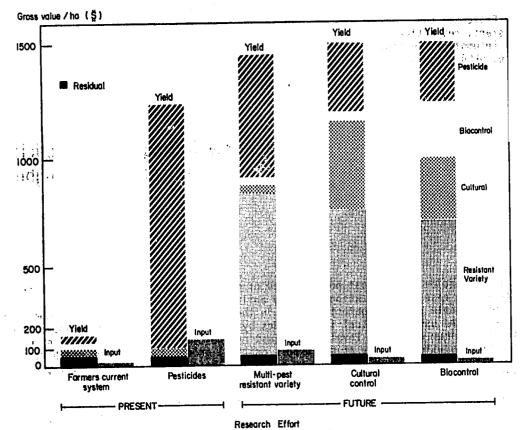


Fig. 1. Present and future contributions of the various insect, disease, and nematode pest control technologies (pesticides, varietal resistance, cultural and biological) to the gross value (US dollars) per hectare of mungbeans with the associated pest control input

# **REFERENCES CITED**

 Carangal, V.R., et al. Performance of promising mungbean varieties planted after rice under different environments. <u>In</u> Proceedings of the First International Symposium on Mungbean (this volume); Los Baños, Philippines, Aug. 16-19, 1977.

costs to the farmer.

- Castillo, M.B. and J.A. Litsinger. Plant parasitic nematodes of mungbeans in the Philippines. <u>In Proceedings of the First</u> International Symposium on Mungbean (this volume), Los Banos, Philippines, Aug. 16-19, 1977.
- Litsinger, J.A. and K. Moody. Integrated pest management in multiple cropping systems. <u>In</u> R.I. Papendick et al. Multiple Cropping Special Publication No. 27. American Society of Agronomy, Madison, Wisconsin, 1976.
- 4. Litsinger, J.A., et al. <u>In</u> Grain legume pest complex of rice-based cropping system at three

locations in the Philippines. <u>In International</u> Symposium on Pests of Grain Legumes, International Institute of Tropical Agriculture, Ibadan, Nigeria, 1977.

- 5. Zandstra, H.G. Cropping systems research for the Asian rice farmers. <u>In</u> Symposium on Cropping Systems Research and Development for the Asian Rice Farmer. International Rice Research Institute, Los Baños, Philippines, Sept. 21-24, 1976.
- Herrera, W.T., et al. The management of Mungbeans in a rice based cropping system. <u>In</u> Proceedings of the First International Symposium on Mungbean (this volume), Los baños, Philippines, Aug. 16-19, 1977.
- 7. Lavapiez, L.M., et al. Rice-mung cropping pattern in Manaoag, Pangasiuan : a costs and returns study. <u>In</u> Proceedings of the First International Symposium on Mungbean (this volume), Los Baños, Philippines, Aug. 16-19, 1977.

191<sup>/</sup>

R.S. REJESUS and V.P. BANASIHAN are Associate Professor and Research Assistant, respectively, Department of Entomology, College of Agriculture, UPLB. Laguna.

# Philippines

# Critical Growth Stages for Insecticidal Application in Mungbean

R.S. Rejesus & V.P. Banasihan

The use of insecticide is the most popular form of insect pest control in the world because of availability, ease of application, and the ability to decimate pest populations (3). In the absence of workable pest management schemes in the developing countries, it becomes practical to rationalize the use of chemical insecticides by reducing application frequency, lowering dosages to the minimum effective level, and adjusting the timing of applications in relation to the pest's peak population density at the crop's critical growth stages. For example, furrow application with systemic granulars prior to sowing and before flowering elicited good growth and higher yields from mungbean and soybean (2,4).

Mungbean is generally grown in small and isolated areas, and often as a catch crop with few or no protection inputs resulting in low yields (1). Any protection provided is mainly chemcial based on a calendar system of application which is not only expensive but also environmentally disruptive.

This experiment was conducted to define the proper timing of insecticidal treatments in relation to the growth stages, and to develop a simple and practical approach for use by small farmers.

# MATERIALS AND METHODS

A  $600m^2$  upland area was planted to mungbean at UPLB, Philippines, and divided into plots each measuring 13.3m<sup>2</sup>. The land was prepared and the crop grown according to standard cultural practices during the dry and wet seasons of 1976-77(5).

We laid out 15 treatments with 3 replications in randomized complete blocks. The growth period was divided into the following critical growth stages: emergence (3 DAE), mid-vegetative (17 DAE), flower initiation to full bloom (31-34 DAE), and pod-fill to pod maturity (41-45 DAE) stages. Insecticide was selectively applied at single stages or at a combination of stages (Tables 1 and 2). Azodrin 168 (monocrotophos EC) was applied at .05% using approximately 1.34 kg ai/ha in a single spraying which started at 3 DAE.

Sampling methods included sweeping with a net (50 sweeps/plot/week) followed by actually counting the insects caught. The recognized major mungbean pests on which this investigation is based are: Beanfly (Ophiomyia phaseoli Tryon), corn semi-looper (Chrysodeixix chaloites), leaf folders/leafrollers (Lamprosema indicata and Homona coffearia), common cutworm (Spodopter litura), pod borers (Maruca testulalis and Etiella sinckenella), and corn earworm (Heliothis armigera).

Beanfly damage was assessed during the first and second week after emergence by placing a leaflet over a mm grid and directly reading the degree of defoliation (Tables 1 and 2). One hundred pods/plot were examined individually at pod-fill and at maturation, and the percentage of pod infestation determined. The number of damaged seeds and the total number of seeds/100 pods were counted, and the yield/plot determined.

#### RESULTS AND CONCLUSIONS

. . . i i.

Rather than follow the calendar method, insecticide treatment(s) could be properly timed to correspond to the mungbean's pest-sensitive growth stages. Although the beanfly infestation

,

was relatively low during both seasons, the yield was generally higher when 2 or more growth stages were sprayed. One spray at any given stage of growth did not provide adequate protection to mungbean based on yield.

During the dry season, growth stage spraying at 3+17+31+45 DAE produced the highest yield followed by 17+31+45, 3+17+31, 17+31, and 3+17 DAE. Where beanfly is not a problem, 17+31 DAE is the minimum treatment, and 17+31+45 when defoliators are heavy.

During the wet season 2 spraying at 31+45 DAE gave the best yield followed by 3+31, 3+17+ 31, 3+17+31+45, and 17+31 DAE. These dry and wet season results were identical as far as relative

Table 1.	Reduction of insect pest growth stages of mungbean	damage by appropriate timing of i (dry season); UPLB, Philippines;	insecticidal a , 1976-77.	application at indicated
	<b>J</b>		and the second	1 p. 1

	Beanfly damage $^{\alpha}$	Defoliation <sup>b</sup>	Pod damage <sup>o</sup>	- Yield <sup>d</sup>
Spray schedule	week 2	Deroitation	pod fill maturity	Neru Neru
(DAE)		m <sup>2</sup>	%	- kg/ha
3	1.23 b	13.61 ab	28.33 bc 31.66 bo	c 375.93 e
17	1.81 ab	14.06 ab	28.66 bc 32.00 b	c 363.40 f
31	1.23 b	13.99 ab	15.33 h 32.66 al	bc 338.34 g
45	1.68 ab	19.65 a	25.67 cde 31.33 b	c 338.34 g
3+17	1.21 b	12.82 ab	33.66 a 31.33 b	c 438.59 c
3+31	1.45 ab	15.23 ab	20.00 fg 29.33 c	
3+45	- 1.96 ab	13.88 ab	24.66 de. 33.66 al	b
17+31	1.66 ab	12.59 ab	22.00 ef 31.66 b	c 476.18 d
17 <b>+</b> 45	1.45 ab	12.95 ab	26.00 cd 30.33 b	cd 338.34 g
31+45	1,30 b	15.55 ab	18,66 fgh 30.00 c	d <sup>urest</sup> 3255.81 <sup>1</sup> Fun Priver and
3+17+31	1.71 ab	14.15 ab	25:00 cde 30.66 b	cd 476.18
3+17+45	1.70 ab	11.10 Б	24:33 de 1940 / 1829.33 c	d 325.18
17+31+45	1:66 ab	13.26 ab	19.66 fgh (29.33 c	
3+17+31+45	1.58 ab	9.13 b	18.00 gh 27.33 d	626.56
Control	2.10 a	23.56 a	31.00 ab 35.66 a	162.90

<sup>a</sup>Mean of 3 replications; 20 plants/treatment/replication; 0-no damage, 1-eggs laid on leaves/no tunnels, 2-mines on leaves, 3-tunnels on leaves and stems, 4-stunted growth/heavy stem damage. <sup>b</sup>Mean of 4 weeks; average of 3 replications; 20 plants/treatment/replication. <sup>a</sup>Mean of 3 replications; per 100 pods/ treatment/replication. <sup>a</sup>Based on yield/13.3 m<sup>2</sup>. Means followed by the same letter are not significantly different at 5% level, DMRT.

Spray schedule		pod fillpart der television		e bete ti	
tvanie en		and the second s	She the second states	- kg/ha	
1 2213 1: (03 32	26.7. bc	27.7 abc	29.0 bcd	74.1 0	cde
(e) (e) 17	18.2 bc	28.7 abc	29.0 bcd	49.9	9
10 31 20	29.4 b	24.0 c	25.7 cd	91.6	abcd
1 . (570) 1 <b>45</b> 92	(1) 20 2 (1) 20	34.7 ab	37.7 ab	51.2	de
Bara 755. ⇒ 3+17	15.7 C	23.7 c	24.7 cd	71.1	cde
c.3+31 ···	619 F 17:4° bc	25.7 abc	24.3 cd	125.7	ab
3+45	18.2 bc	26.0 abc	26.3 cd	91.4	abcd
17+31	стра 17 <b>.2</b> с	25.0"bc	26.7 cd	93.7	abcd
17+45	20.6 bc	28.7 abc	31.0 abc	84.7	bcde
31+45	16.1 c	26.7 abc	28.0 cd	138.3	a
3+17+31	14.8 c	25.0 bc	26.0 cd	106.4	abc
3+17+31 3+17+45	17.4 bc	27.0 abc	29.0 bcd	73.0	cde
17+31+45	15.6 c	23.3 c	24.3 cd	72.2	cde
3+17+31+45	14.6 C	20.3 c	21.0 d	102.7	abc
Control	50.7 a	35.3 a	38.3 a	55.1	de

Table 2:: Reduction: of insect pest damage by appropriate timing of insecticidal application, at indicated strangrowth stages of mungbean, wet season; UPLB, Philippines, 1977. We set to be back to be a strange of mungbean.

<sup>a</sup>Mean of 4 weeks; average of 3 replications; 20 plants/treatment/replication. <sup>b</sup>Mean of 3 replications; per 100 pods/treatment/replication. <sup>b</sup>Based on yield/12.5 m<sup>2</sup>. Means followed by the same letter not significantly different at 5% level, DMRT.

.

yield and damage trends were concerned. However, there were indications that during the wet season spraying frequency could be effectively reduced to 2. Apparently microbial control exerted its toll on most insect pest species. Likewise, observations indicate that the intensity of pest infestation is generally low during the wet season.

### REFERENCES CITED

1. Anonymous. Report of the Steering Group on Pest Control Under the Conditions of Small Farmer Good Crop Production in Developing Countries. Organization for Economic Co-operation and Development. Paris, France, 1977.

- Chang, L.C. Studies on the chemical control of soybean insects (in Chinese). J. Taiwan Agr. Res. 20(1971)2:61-67.
- 3. Metcalf, R.L. Insecticide in pest management. <u>In</u> Metcalf, R.L. and W.H. Luckman (eds.) Introduction to Insect Pest Management. New York: John Wiley and Sons, 1975, p 235-273.
- Pablo, S.J. and G.A. Pangga. Granular systemic insecticides in the control of pests of mungbean. Phil. J. Plant Industry. 36(1971) 3:21-28.
- 5. Philippine Recommends for Mungo, Philippine Council for Agricultural Resources and Research (PCARR). Los Baños, Laguna, 1977.

M.B. CASTILLO is an Assistant Professor, Department of Plant Pathology, College of Agriculture, UPLB; and J.A. LITSINGER is an Associate Entomologist, Cropping Systems Program, IRRI, Laguna, Philippines

# Plant Parasitic Nematodes of Mungbean in Philippines

N.B. Castillo & J.A. Litsinger

# INTRODUCTION

Past studies have shown the susceptibility of mungbean to root-knot nematodes, Meloidogyne spp., under controlled conditions in the Philippines (2). Nadamba obtained a 12.4% increase in mungbean yield from soil fumigation with Vydate at the rate of 4.58  $\ell$  a.i./ha (11).

This paper is a summary of our subsequent findings, some of which have already been published. We hope that this compilation will create an awareness of nematode pests as among the major deterrents to increased yields of mungbean and other crops.

# DISTRIBUTION AND POTENTIAL IMPORTANCE OF PLANT PARASITIC NEMATODES.

Among the plant parasitic nematode genera found associated with mungbean, *Rotylenchulus* and *Meloidogyne* appear to be the only important pests of the crop based on abundance, distribu-tion, and experimental results (1). In upland areas, mixed populations of these 2 genera were encountered in almost any field where mungbean was grown, and heavy root infections were frequently associated with crop decline (5,6). Conversely, very low nematode populations were observed in lowland areas, where mungbean usually follows paddy rice. Five pathogenic species were identified: M. acrita, M. arenaria, M. incognita, M. javanica, and R. reniformis (reniform nematode).

In simultaneous pot, microplot, and field experiments, yield reductions on mungbean grown in soil initially infested with approximately 1,200 R. reniformis and 90 M. acrita/hill were 63.9, 69.8, and 61.5%, respectively. In soil initially infested with approximately 600 M. 03.9, 09.8, and 01.3%, respectively. In solid initially intested with approximately 000 M acrita only, yield reductions were 40.5 and 28.0% in pot and field, respectively (10). In the *R. reniformia-M. acrita* experiment, the density levels of the nematodes at harvest time (457 *R. reniformia* and 22 *M. acrita*/250 cc soil and 1 g root sample) were lower in more than 50% of the farmers' fields in the upland areas recently surveyed (8,9). This indicated the potential threat that nematodes impose on mungbean and other susceptible crops in those areas.

# SYMPTOMS OF DAMAGE CAUSED BY ROOT-KNOT AND RENIFORM NEMATODES

## Below-ground

Root-knot nematodes cause the formation of characteristic galls or swellings on the roots. of mungbean and other susceptible crops. There is usually a stimulation of root growth due to formation of galls at low infection levels, and a depression of root growth accompanied by necrosis at high infection levels. Inside the vascular cylinder, where most feeding occurs, giant cells which block and disrupt the vascular tissues are formed, thereby reducing the nutrient and water uptake from the soil by the roots.

Reniform nematode-infected roots are usually necrotic, with severity increasing with infection level. Nematode feeding destroys epidermal cells and causes discoloration and death of cortical tissues.

Root injuries caused by root-knot and reniform nematodes serve as entry points for secondary invaders, such as fungi and bacteria, which may amplify the damage. A massive nematode invasion of newly-germinated seedlings may cause failure of the seedlings to emerge.

#### Above-ground

Like other crops deprived of a normally functioning root system or suffering from mineral or moisture deficiency, mungbean plants attacks by root-knot and/or reniform nematodes initially show leaf chlorosis, particularly when under moisture stress (10). Leaves of less severely attacked plants turn green again a few days after irrigation. Chlorosis of more severely attacked plants is followed by stunting and/or death, depending on infection levels. Early flowering is stimulated by heavy root infections by both *R. reniformis* and *M. aarita*. The pods produced, however, are fewer and shorter than those of nematode-free plants. This and the reduction in plant stand result in decreased yield.

# POPULATION DYNAMICS OF RENIFORM AND ROOT-KNOT NEMATODES

In a well-drained upland field, 2 croppings of corn (DMR-2) or sorghum (Cosor-2), or 3 clean fallow periods checked the population of R. reniformis, while 3 croppings of mungbean (MG-50Y) or soybean (TK-5) or 2 croppings of sweet potato (BNAS-51) favored population build-up, with nematode counts increasing with number of croppings (Fig. 1)(7). Apparent but less increase also resulted after 2 croppings of bush sitao (Los Baños #2) or peanut (CES 101).

In a nearby-field with poorly-drained soil, we studied the population behavior of the R. reniformia-M.acrita complex during 2 successive wet season and one dry season plantings of mungbean (MG 50 10A), soybean (TK-5), cowpea (EG #2), and peanut (CES 101). Six morths prior to the conduct of the experiment, the field was divided into plots, where different treatments were randomly applied. These treatments included growing crops with varying susceptibilities to

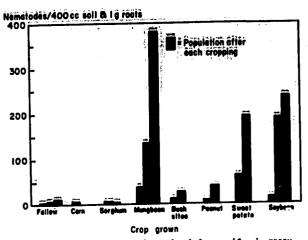


Fig. 1. Average numbers of *Rotylenchulum reniformic* recovered from successively monocultured crops; Philippines, 1976.

nematodes, soil fumigation with Carbofuran 3G, and transplanting of nematode-infected mungbean plants. through these preliminary treatments, 4 different nematode population levels, which were considered as the initial levels, were obtained at the start of the experiment. Subsequent nematode determinations were made at 1-2 months after planting and at last harvest for each cropping. Processing of composite soil and root samples was through the sieving-Baermann funnel and root staining techniques. To account for nematode eggs in the soil, the sieved soil was assayed (9). Nematode populations were erratic during the 2 wet season plantings, particularly during the second (Table 1), except in Nemacur-treated check plots where populations were maintained at very low levels. The intermittent soil saturation resulting from frequent heavy rains, and its interaction with other undetermined factors probably account for the irregular population densities observed. Surprisingly, M. acrita was encountered in considerable numbers only during the first cropping, after which its population was reduced to almost nothing. Over all levels, the mean density peaks of this nematode/300 cc soil and 1 g root sample were 89, 4, and <1 for the first, second, and third cropping periods, respectively. Populations of R. reniformis increased geometrically with time of cropping during the dry season planting. During this season, preplanting populations of only 13-21 R. reniformis/sample caused yield reductions as high as 75%. It appeared that the limited capacity of the roots to function due to nematode injuries was aggravated by moisture deficiency. Conversely, the much lower yield losses during the first and second wet season plantings, despite the very high nematode population density during the former, were probably attributable to the compensatory effect of the abundance of moisture.

Trends in the data obtained from soybean and cowpea, which are also susceptible to both  $R_i$ , remiformis and N. acrita, were generally identical

No: of R. before plantingb	reniformis and N. acrit 1 mo. after planting	<u>a collected/300 cc soil</u> 2 mo. after planting	& 1 g root last harvest	Yield loss <sup>c</sup>		
FIRST CROPPING (WS)						
3 (check) <sup>đ</sup>	1		12			
49	51	-	721	29*		
213	558	-	1,466	27*		
479	268	-	1,244	23*		
SECOND CROPPING (WS)						
1 (check) <sup>đ</sup>	1	7	0	_		
63	24	288	57	19*		
43	17	179	68	11*		
27	38	] 034	202	18*		
THIRD CROPPING (DS)						
0 (check) <sup>đ</sup>	0	4	1			
18	52	186	308	63*		
13	45	219	544	69*		
21	49	203	675	75*		

 Table 1:
 Behavior of 4 initial population levels of RotyLenchulus reniformis - Netoldogyne dorita;

 complex during two successive wet season (WS) and one dry season (DS) plantings of mungbean and its effect on yields in a poorly-drained soil; IRRI, Philippines, 1976-77.4

<sup>a</sup>Data are means of 4 replications. <sup>b</sup>Data for the first cropping were the initial population levels. <sup>a</sup> + denotes significant at 5% level. <sup>a</sup>Soil treated with Nemacur (19.3 kg a.1./ha).

with those obtained from mungbean; the minor differences appear due mainly to the differences in crop susceptibility. Data obtained from peanut also reflect the crop's susceptibility to R. reniformia and resistance to M. aorita.

#### CONTROL OF ROOT-KNOT AND RENIFORM NEMATODES

# Chemical control

Carbofuran 3G, an insecticide-nematicide chemical, when incorporated into the soil before planting and at 45 days after planting at the rates of 1.0 and 6.0 kg a.i./ha, respectively, controlled *R. reniformis* on mungbean and other crops (7).

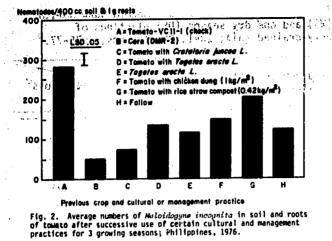
Preplant soil application of Nemacur, a contact nematicide, at the rate of 19.3 kg a.i./ ha consistently controlled *R. reniformis* and *M. aorita* during the 3 successive croppings of mungbean, soybean, cowpea, and peanut earlier discussed:

Control through cultural and management practices

We evaluated the efficiency of several cultural and management practices to control M. *incognita* on a succeeding tomato crop. The results are shown in Figure 2. It would appear that at least 2 successive croppings of corn, T. *erecta*, tomato with T. *erecta* or C. *juncea* intercrop, or tomato with a soil application of chicken dung or rice straw compost, or 3 clean fallow periods were needed to significantly reduce the nematode population.

In well-drained farmers' upland fields, the effect of crop rotation on populations of *Rotylenchulus* spp. and *Meloidogyne* spp. is shown in Table 2. A nematode survey in these fields showed that successive croppings of susceptible pulses (mungbean, cowpea, soybean, peanut, lima bean, and hyacinth bean) and solanaceous (tomato, and eggplant) crops, for 3 years perpetuated the pests. One and 2 croppings of the resistant cereals (rice and corn) preceding a susceptible

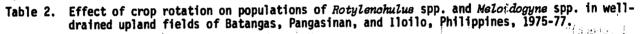
197<sub>1</sub>-



ing crop during each cropping year gave fair nematode (2%) control, with the latter providing better control than the former. Cropping cereals for 2½ years before a susceptible crop kept the populations at low levels. The suppressive effect of prolonged cropping of cereals, however, appeared to last for only one cropping when 2 successive croppings of susceptible crops followed a 2-year cropping of cereals which resulted in high nematode counts.

> In pot experiments, we obtained significant reduction in R. reniformis and M. incognita populations on mungbean and tomato, respectively, due to flooding for one, 4, and 7 days (4). To determine the effect of flooding on nematode populatic's in farmers' fields, a survey was conducted in rainfed or partly irrigated lowland rice

> > elas jar tertsta ew<mark>ita</mark>a



	1.				i .	A state of the	/ <b>+</b>
urtin 1 €		Nematodes collected/250 c		cc soil & 1 g roots <sup>b</sup>		£7-	
Cropping pattern <sup>a</sup>	сà	R. spp.		M. spp	<u>,                                    </u>	total	• £4
<u> </u>	ens.		<u></u>		-05		15
S – S		957		266		(1,223,)	
C - S		280	81 <b>8</b> #	458	Ð	<b>738</b> ( <sub>3</sub> )	
$C = C^{\frac{1}{2}}$ S	N(#	106	461	276	Se.	382	
C (2.5 yrs.) - S	N 9-2	4	415	45	24 con	49	
C (2.5 yrs.) - S C (2.0 yrs.) - S -	s series S	398	245	398	<b>税</b> 算 	796	
المراجعة والمراجعة والمراجعة				<u></u>			

"Over a 3-year period; S=susceptible pulse and solanaceous crops; C=resistant cereals (rice and corn). <sup>b</sup>Collected from the last crop in the cropping pattern; averages of 10-60 composite samples from 1-8 plots. Lapedoman adult francesides acoust al

 $(-1)^{(1)}$ Population of Rotylenchulus spp. and Meloidogyne spp. in a 3-year old rainfed or partly 

 Table 3. Population of Rotylenchulus spp. and Meloidogyne spp. in a 3-year of a raining of pattern rice-field legume/vegetable-fallow under different environments;

 Philippines, 1976.4

Environment Buration of floodin With the second sec	2 MATAS Ng	Némátodes ( <i>R.</i> spp.	collected/200 cc soil & 1 g roots M. spp. total
the state of the second sec	isted lies	940 <b>44</b> 11 bi	на се село ексенскихе, Население 268 година и 312:00, Консело из село и бало има бало
Isolated parties in drainage ways 2-3 mos./yr among upland fields	Let av 19 bag	895 - <b>1</b> 55 - 5	is we to 7 then the s Based a measure of bell forstr (V) rest
Highly intermittently flooded few hrs. to few paddies flooding period	5 . NY 1979	C al vo anto: t on extern	naifigea trac tractions na in , aistictionan toacr
Normal rainfed paddies 3 mos./yr.	tanta shere Sherenga ma	1.1.1 1.1.1 (1.1.1)	antio china y timber 234 nar 6 and patrub pairwas annua antipatrub pairwas

°<sup>D</sup>Collected "Field legumes=mungbean and cowpea; vegetable=eggplant, bottle gourd and bitter gourd. from field legumes or vegetables; averages of 4-28 composite samples from 1-7 plots.

area of Pangasinan, where the different ricegrowing environments have distinct durations of flooding. Nematode counts obtained from the dominant cropping pattern <u>rice-field legume/vegetable-fallow</u> indicated that flooding controlled the populations of *Rotylenohulus* spp. and *Meloidogyne* spp. (Table 3) (5). The highest populations were detected in non-flooded upland fields (with 2-3 mos. of flooding/yr.) yielded surprisingly low populations.

Data on nematode recoveries from upland and lowland areas of Iloilo concurred with earlier observations (6). Successive croppings of field legumes (mungbean and cowpea) and solanaceous (tomato and eggplant) crops favored the build-up in populations, particularly of *Rotylenchulus* spp. while reduced populations were associated with cropping of flooded rice for 1-3 growing seasons. It appeared that one cropping of paddy rice a year was sufficient to control the nematode attacks on the succeeding field legume. (Table 4).

# Control through resistant varieties

All the hundreds of locally-available mungbean varieties, accessions, and lines, and those from AVRDC, which were screened for resistance to root-knot nematodes, were found susceptible. However, a multifoliate mungbean mutant showed some resistance to *M. acrita*, *M. incognita*, and *M. javanica*, and susceptibility to *M. arenaria* in preliminary pot screenings. Field experiments are currently under way to confirm these observations and to determine the mutants' reaction to *R. reniformis*. REFERENCES CITED to a

- 1. Castillo, M.B.; Plant parasitic nematodes associated with mungbean, soybean and peanut in the Philippines. Phil. Agr. 59(1975):91-99.
- 2. A second to the second of plant parasitic (nematodes in the Philippines. UPLB Tech. 33, 1974:) 10 apple 1981 appreciate appreciate atomic (20000 a)
- 3. Nematodes in cropping patterns. II. Control of *Meloidogyne incognita* through cropping patterns and cultural practices. Phil Agr. 59(1976a):295-312.
- Effect of flooding on pot populations of Rotylenchulus reniformis and Meloidogyne incognita. Phil. Phytopath. 12(1976b):(in press).
- Nematodes in cropping patterns.
   IV. Populations of plant parasitic nematodes associated with cropping patterns under different rice-growing environments in Manaoag, Pangasinan. Phil. Phytopath. 12(1976c):(in press).
- 6. Nematodes in cropping patterns. V. Populations of plant parasitic nematodes associated with different land forms and cropping patterns in a rainfed rice area in Iloilo. Phil. Phytopath. 12(1976d):(in press).
- Nematodes in cropping patterns.
   I. Populations of *Rotylanohulus reniformis* on successively monocultured crops. Phil. Agr. 59(1976e):288-294.

Table 4. Populations of *Rotylenohulus* spp. and *Meloidogyne* spp. in selected cropping patterns in Table 4. Populations of *Rotylenohulus* spp. and *Meloidogyne* spp. in selected cropping patterns in tionzula total fields; Iloilo, Philippines; 19774 down these seconds and the field set total tot

 $\sim \pi^{*}$ 

Cropping patterna top stantal consisti Ne Bropping patterna sobolizati (sisted Ross Statistica el Patronia asso bacivol al ovitatio	matodes collected/300 cci solla & 1 giroots <sup>b</sup> een land pp. M. spp. total
UPLAND of the option of the op	<ul> <li>Johnan, andrish, difficult second continues</li> <li>Johnan, andrish, difficult second content of the second content of the</li></ul>

<sup>4</sup>Over a 3-year period; susceptible crops mungbean, cowpea, stomato, landseggplant; still algumentum great or cowpea. <sup>5</sup>Collected from the last croppin the cropping pattern; saverages of 20-90 composites samples from 4-16 plots.

. · · ·

8. Nematodes in cropping patterns III. Composition and populations of plant par--orasitic mematodes in selected cropping patterns ardin Batangas ar Philip Agr. (60(1977a):285-292.) 2009 - 2010 - 2010 - 2010 - 2010 - 2010 - 2010 - 2010 - 2010 - 2010 - 2010 - 2010 - 2010 - 2010 - 2010 - 2010

Increased efficiency of deter-9. mining populations of Rotylenohulus reniformis and Meloidogyne acrita in soil or in both and roots through bioassay. Phil. Agr. 61(1977b): (in press).

- -9513 Joseph / Pathologic reactions and yield 10. loss of mungbean to known populations of RotyLenchulus renifo.mis and Meloidogyne aorita Phil. Agr. 61(1977c):(in press)
- 11. Madamba, C.P. The control of plant parasitic nematodes on mungo and other field legumes. In R.G. Davide, Abstracts of nematode research studies in the Philippines. Nat. Sci. Dev. Board, Manila, Philippines, 1974. p.31.016

# Discussion

.awn: Is it possible that in your screening for iphid resistance, differences were related more to palatability than to resistance per se? If this were the case, some of the apparently resistant lines could be infested in the field only in the absence of more palatable genotypes. 1464-021.5

H.S. Chiang: The mechansim of resistance includes non-preference, antibiosis, and tolerance. If the resistance is caused by non-preference, it is possible that the plant may be attacked in the absence of more papatable genotypes.

-223650bh Ballon: Dr. Rejesus, don't you think that the Cred ... use of chemicals to control insect pests is over-used? What are the prospects of implemeting biological measures to control insect pests. ( ) a concrete Litsinger: Farmers get better results with

Rejesus: I think you mean to say "overemphasized" not overused because, actually, farmers are not using enough insecticides on their farms. Regarding biological control measures, we have not accumulated sufficient information to warrant field application. There is not enough support for studies in this direction and biological control research cannot operate under short term conditions. Perhaps, in another two more decades, we will be practicing biological control.

Litsinger: I would like to add that biological control is very desirable but it is a long term effort. We have very few people conducting research on it. In our travels in the country, we noted that the farmers's practice of incorpo-assayor Thisdfinding is not new as In Indonesia it is well? rating rice stubble in the soil, and even mulchering on known that weedy, fields have less bean fly in-os to ing, reduce beanfly infestation. But so far, we

have not come across any explanation for this, except perhaps, the effect of pure obstruction.

Ramanujam: You have recommended breeding for resistance to Heliothie as an important objective. What is your assessment of obtaining genetic resistance to such a polyphagous pest? Are 1.13 Heliothie resistant strains known in any genotype. of cultivated plants? ·. 3

Litsinger: We have found field resistance to and Heliothis in cowpeas (V 59-14) at the IRRI and and UPLB Experiment Stations. We should try to find resistant lines by screening our mungbean germplasm. Who knows what we will find but we surely will not find it unless we look.

ten one constructions are appreciately specific and well Aspe: ; Would you recommend granulated insecticides for better insect control?

gorgranulated insecticides. However, they are not effective in lowland areas where pH is 7 to 8 as a result of flooding. The soil is almost a gravel consistency which does not allow compaction and the activation of granules. Another limitation of Segranules is the high amount of recommended application which the farmers are not always happy about. The granules can be washed off also by is: flood water so that immediate absorption by the plant is required. 「時間日本の分割

Wood: Why do you think minimum tillage leads to such a marked reduction on beanfly infestions.

a

1

0

Litsinger: Evidently the host-seeking responses of the beanfly are obstructed by rice stubble. festation. Even rice straw mulch is effective and

<u>Park:</u> Dr. Ramirez, could you say that only P x #5 is responsible for the resistance to the *Cercospora* leaf spot. If not, isozyme testing may not detect resistant lines which are controlled by factors or enzymes other than P x #5.

<u>Ramirez</u>: The results of this particular experiment indicate that P x #5 is a resistance factor and may, therefore, be used as a selection index. This does not preclude, however, other chemical compounds as resistance factors. Further studies along this line are being pursued.

<u>Park:</u> May we know why disease resistance for <u>Cercospora</u> leaf spot seems to break down as the plants reach pod maturity stage?

<u>Ramirez</u>: This might be due to the advanced stage of the disease or to the occurrence of chemical resistance factors during the different stages of the mungbean's life cycle.

<u>Ramanujam</u>: What genetic factor is responsible for the differences in the results of tests conducted by you, Dr. Benigno, and Dr. Ikawa?

Soria: No specific line was used as a host plant. Dr. BEnigno and I used the same variety.

Konno: Do nematodes affecting soybean also attack mungbean?

<u>Castillo</u>: If you are referring to the soybean cyst nematode, we have not observed it yet in the Philippines.

<u>Dolores:</u> What is the mechanism in manure which is responsible for controlling nematodes?

<u>Castillo</u>: We don't have any idea, what the mechanism is. However, following are the probable reasons why organic manuring controls nematodes: direct toxicity of the products of decomposition; buildup in populations of matural enemies of nematodes; and, increase in vigor of treated plants due to increased soil fertility, which enable them to resist nematode infections.

Litsinger: How many mungbean diseases do you suspect are transmitted in seed, Dr. Yang? What precautions should be observed in shipping seeds from place to place?

C.Yang: Dr. Grewal mentioned in his paper that are about 7 to 9 seedborne diseases affecting mungbean. These are bacterial and viral in nature. I suggest that we comply with the seed certifica tion regulations before shipping and insist on s treatment. However, these are generally easier said than done, especially when large collection of germplasm are involved.

<u>Wood</u>: Would you please comment on the risks to local commercial production posed by inoculating field sowings of mungbean accessions.

<u>C:Yang:</u> There is a certain amount of risk involved when inoculating field screenings of mung:

bean for disease resistance. However, as a rule of thumb, any disease screening nursery or screen ing field for any crop must be located far away from local commercial production; therefore, the choice of location for a disease screening nurser is mandatory, taking precedence over all other considerations.

<u>Herrera</u>: In your trials, Dr. Quebral, did you include Benlate in both pot and plot experiments

<u>Quebral</u>: Yes. However, reinfection occured when the roots outgrew soil contact. Contamination occured with exposure of the roots to the spore bearing air. I also mentioned in my presentation that the controlling effect of Benlate would be strengthened if it could be manufactured in granule form to enhance its activity when mixed with the soil.

Legaspi: Since mungbean roots penetrate deep into the soil, how deep should Benlate be incorporated to be feective?

Quebral: Our plot experiment incorporated Benlate only in the first 3-4 inches.

<u>Grewal</u>: Dr. Yang, do you think *Cercospora* & powdery mildew will develop resistance to new systemic fungicides like Benlate and Bavistin in the next few years? If so, what approach would you suggest to check this tendency?

<u>C.Yang</u>: I believe that, in time, the pathogens will develop resistance to these chemicals since there has been ample documentation about the metabolic breakdowns of Benlate. A long-range continuous screening program for fungacides (systemic or otherwise), just as with the screening for varietal resistance to disease, should be carried out. In fact, AVRDC, besides screening for varietal resistance, also has a program for evaluating fungicides and pesticides.

\$(201

Varietal

# Improvement

BUBBLES MUMELLAN TOR THATLAND COMPTTIONS

PHYSIOLOGICAL BASIS FOR MUNGBEAN YIELD IMPROVEMENT C.G. Kuo, L.J. Wang, A.C. Cheng, and M.H. Chou --- 205 AIREMOTRI & DAILOGENE, ZARRINGH, SC. CHENG, INSCR. Chou --- 205 HOMERLARS ... DEP DESCR. MORE AND A MARKED A

BIOMETRICAL BASIS FOR YIELD IMPROVEMENT IN MUNGBEAN S. Ramanujam --- 210 MARE NI NOITANNATTO DEA , NOITCOUDONS DAIGEARD MARDADM

school of south a st

THE MUNGBEAN BREEDING PROGRAM AT THE ASIAN VEGETABLE RESEARCH AND DEVELOPMENT CENTER ONFORTHER MORENTATION IN AND CONTACTION OF AND CONTACTION OF A CONTACTION

Shoshin wanna and tanada wanahma ...

MUNGBEAN VARIETAL IMPROVEMENT PROGRAM OF THE BUREAU OF PLANT INDUSTRY

IVAE WAR SUME F.B. Ballon, B.M. Legaspi, and E.M. Catipon --- 217

"Chang-Soon Alm and Richard W. Harroman.

AVRDC PHILIPPINE OUTREACH PROGRAM MUNGBEAN STUDIES

B.M. Legaspi, E.M. Catipon, and J.N. Hubbell --- 220 SANGLART DIALEBRICHTED OF FOOD LEGUMES OF FLANT BREEDING OF FLANT BREEDING

D. Liang, K. O. Rachie, and G. Giraldo --- 224

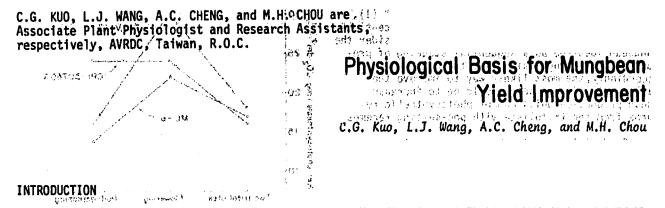
RUTATION BREEDING IN MUNCHEAN

MUNGBEAN BREEDING PROGRAM OF UPLB, PHILIPPINES 1.G. Catedral and R.M. Lantican --- 225

-continued

	BREEDING MUNGBEAN FOR THAILAND CONDITIONS		
1977) 4 1977	Soontorn Duangploy	1	22
	PHYSICGOCAL AASIS FOR MUNIFAN VIELD IMPROVEMENT		
205	non's PRESENT STATUS OF MUNGBEAN BREEDING IN INDONESIA		
	Sadikin Somaatmadja and T. Sutarman	7	23(
	BIONETRICAL EASTS FOR VIELD IMPROVEMENT IN MUNCHEAN		
210	MURILINUMERS 2. MUNGBEAN BREEDING, PRODUCTION, AND UTILIZATION IN IRAN		
	M.C. Amirshahi	;	23
	MASDORS ONIGROUP MARSHON MAT		
\$15	ADD CULTIVATION OF ADZUKI BEAN IN JAPAN	•	
	Shoshin Konno and Tomoaki Narikawa	;	23
	HEROBERS VARTETAL INTHOUGHENT PHOTEAM		
vis	REGITED INTERSPECIFIC, HYBRIDIZATION AMONG FOUR SPECIES OF THE GENUS VIGNA SAVI		
	Chang-Soon Ahn and Richard W. Hartmann	2	24
	AVRIC INTLIFTIE OUTREACH PROGRAM MUNOBLAN STUDIES		
220	Stadden . M. Character A. S. A. S. A. S.		
	ALTATAN MAJONN.C. Chen, J.F. Parrot, J.T. Jacobs, L.R. Baker, TAID TE and P.S. Carlson	2	24
188 mar	D. Ling, K. O. Rashie, and G. Giracia		
	MUTATION BREEDING IN MUNGBEAN		
	BANIAAITIHA BIAA AO WANDONG BNIGEANE WARBONDE. Dahiya	2	25





The objective of mungbean physiological work at AVRDC is to determine physiological or an information of the second secon

## VEGETATIVE GROWTH

Although mungbean yield is directly determined during the post anthesis period, the crop's potential is largely dependent on its earlier growth. Growth before anthesis is very insufficient in terms of dry matter production. Evidence for this insufficiency is provided by the fact that the leaf area index (LAI) of mungbean increases very slowly until the beginning of flowering (3).

LAI is important as a determinant of dry matter production and, nence, yield. Incretore, the ideal foliar development of a crop would be the immediate attainment of the optimum LAI upon seed emergence. One of the major limitations to high mungbean yields is the length of the time required from planting until the optimum leaf area is produced. Higher LAI values can usually be achieved by increasing plant population density and nutritional supply. However, LAI values tend not to respond well to increased population density or nitrogen fertilization at the vegetative stage (3). Greater growth before anthesis, obtained by improved cultural methods and by development of new varieties with this capacity, is desirable.

### LIMITING FACTORS FOR SEED YIELD

 $(\mathbf{r}, \mathbf{r})$ 

后面, 一口 一种地址

이라지 않은 것 PECTONE PERSON (PECTON)

Further increases in mungbean's yield potential would undoubtedly be assisted by increased understanding of the physiological processes which limit yield most: photosynthesis (source), translocation, and sink capacity. The relative impact of these limitations will, of course, vary with variety and growing conditions, and especially with the sequence of events during inflorescence development and the seed-filling stage. In adapted high yielding varieties, if the sources, translocation, and sink capacities for assimilates may well be in equilibrium, and must be raised in a coordinated way for yield to be increased.

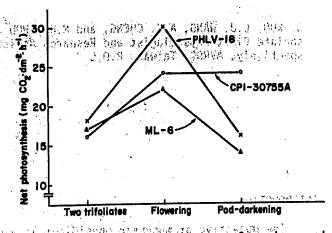
# PHOTOSYNTHESIS AS A LIMITATION ON YIELD

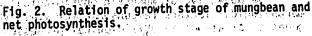
Investigations into the translocation of 14C-labelled assimilates have shown that the count carbohydrate in the seed is chiefly derived from photosynthesis during the reproductive period di (3) A Carbon assimilated early in the life cycle has virtually nordirect relevance to seed development, so carbon fixed during reproductive development must be relied upon to furnish the seed! requirement. the addition of soldator of soldator (Sall) are additioned for the best (Sall) are additioned to be be be been additioned to be be be be additioned of the seed of the seed of the seed of the best (Sall) are additioned to be be be been additioned of the seed of the second of

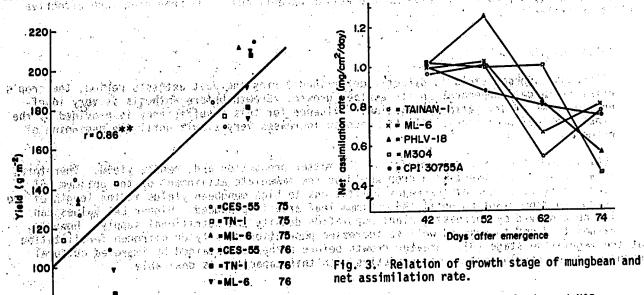
Photosynthetic leaves at mungbean's flowering nodes are deeply committed to the nourish-219

ment or subtended racemes ( $\leq$ ), and this assemblage has been referred to as a "nutritional unit" (1), or a production unit" (2). This is the "source-sink" mechanism in its simplest form. We may consider the mungbean ideotype as a sequential stacking of production units progressively up the main stem Accordingly, the most likely way to improve the carbon nutrition of seeds would be to increase these production units and/or photosynthetic returns from the trifoliate with pod-setting racemes.

Seed yield may also bear a close relationship to the duration and rate of photosynthesis after anthesis. Shading or reduction of leaf area during the period after anthesis reduces yield substantially (3). Exposure to abundant solar radiation during the reproductive period improves mungbean yield (Fig. 1) which implies that increased photosynthesis during the reproductive period can result in increased seed yield. One might also 111. 计行行法语 1.2







The infrared CO2 gas analysis and NAR measurement had sufficient sensitivity to identify genetic variation in mungbean. However, because the photosynthetic rate tends to vary with environment, and measuring NAR is time consuming, some more easily measured and stable characters might be a better selection index. Wareing et al. (10) suggested that the activity of ribulose diphosphate (RuDP) carboxylase is rate limiting for photosynthesis under many conditions. Frey and Moss (6) also found genotypic variations in RuDP carboxylase activity in barley. Similarly, RuDP carboxylase activity from the top third fully expanded mungbean leaves at the flowering stage were found to be positively correlated with specific leaf weight (SLW) measured at the same growth stage (Fig. 4), or the final yield (3). Therefore, a biochemical process such as RuDP carboxylase activity may be amenable to genetic manipulation, and a sufficiently rapid and economical method of measuring SLW might be used as a routine screening procedure.

74

transfer 911 velopet : Iteas all y desidented to fuit is it (aprilas) star Solar radiation ( k callom\*) fally start f as : "Damping to itims another whit wend to summer Fig. 1. Relation between seed yield and solar radiation in the period of 30 days from the anthesis of each mungbean variety. The Mar walk half

expect to find higher photosynthetic rates/unit of leaf area among higher yielding mungbean varieties. Under a light intensity of 5 x  $10^4 \ \mu W/cm^2/$ min, we demonstrated that individual leaves of high yielding variety PHLV-18 had a net photosynthetic rate, measured by infrared CO2 analyzer, about 30% higher than those of medium or low yielding varieties, ML-6 and CPI-30755A at flowering stage (Fig. 2). This is also supported by the measurement of net assimilation rate (NAR) (Fig. 3).

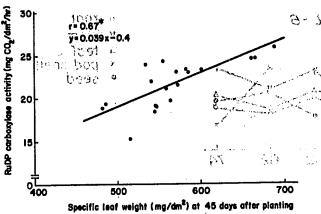
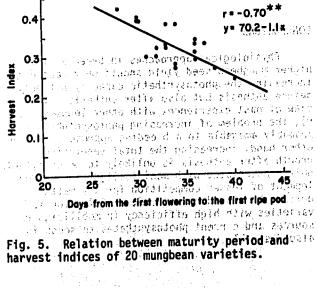


Fig. 4. Relation of specific leaf weight and RuDP carboxylase activity of mungbean.

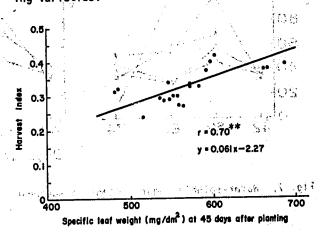
# TRANSLOCATION AS A LIMITATION ON YIELD

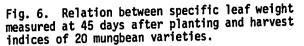
The ultimate partitioning of dry matter between reproductive and vegetative parts is indicated by the harvest index (HI). And one of the most fundamental factors affecting this is the capacity to mobilize photosynthate to the plant organs having economic value. In general, HI was higher for the earlier-maturing cultivars and decreased progressively with genetic lateness of maturity among varieties (Fig. 5). This general inverse relationship between HI and the length of vegetative growth may be attributed in part to several factors. Firstly, a vegetative growth period in excess of that necessary for the formation of closed canopies in the particular agronomic conditions resulted in further dry matter production, particularly in stems and leaves.

eren internet exercise and the control of the control of the control and the control of the cont



without a parallel increase in seed yield. In Some instances, extended periods of vegetative growth resulted in reduced seed yield due to increased lodging and senescence of lower shaded stems and leaves, Secondly, there is a positive correlation between HI and SLW at the early reproductive stage (Fig. 6). This implies a higher proportion of leaf dry matter to be mobilized during the early reproductive phase of development, thereby enhancing HI. On the other hand, sucrose, which accounts for 90-95% of the translocate in soybean (5), has been found to accumulate to a greater extent in the stems and leaves of high yielding mungbean varieties (PHLV-18 and M-304) after anthesis This also implies that there is (Fig. 7). more mobilizable carbohydrate available for translocation to the sink in the high yield-18203 ing varieties.





.809 Physiological processes (e.g. photosynthesis) or morphological characters (e.g. SLW), for which the use of genetic variability can be considered in breeding for higher yield, are positioned near the beginning of the process which forms yieldcomponents. Measuring only economic yield is the opposite extreme; it considers only a single, economically important output from the process. From a physiology-oriented plant breeder's viewpoint the all-inclusive outputs of the yield process, and also the most easily measured, are the biological yield (net dry matter accumula-tion) and partitioning (HI). Economic yield is not always closely correlated with biological yield because of inefficient partitioning. Thus; measurements of HI can help identify and define the translocation capacity, and, thereby, nelp identify varieties with high partition potential (9).

207 -

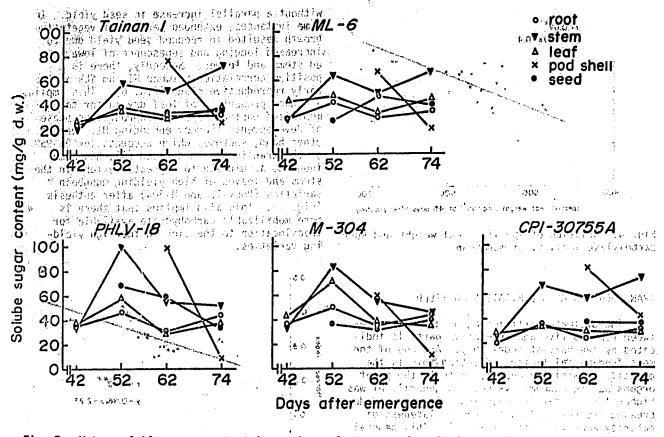


Fig. 7. Water-soluble sugar content in mungbean plant parts in relation to days after emergence and a solution to days after emergence and a solution of the set of t

Spectra real warger (my date at 48 days alter playing -

(i), 6. Naistion botwhen specific leaf weight mainwised of 45 days after planting and harvest therees of 27 membran variaties.

### SINK CAPACITY AS A LIMITATION ON YIELD

"Mungbean sink capacity depends on the number: of pods/unit area, the number of seeds/pod, ind the individual seed size (2). The relative as nagnitude of these yield components varies substantially with growing conditions at the various stages in crop development, with such features of agronomic practices as population density and the variety. In some cases pod number may be the dominant component (2,7); in others, seed size (3). Inverse correlations between pod number and population density or 1000-seed size have been found, and these support the view that there is little impact on yield in raising one component while another decreases (1). However, these compensating mechanisms may also be due to hormonal. interactions such as those found in a related : Vigna species, cowpea (8), rather than to a limited supply of photosynthates... Little is known of a the role of growth regulators in mungbean but all the

and parts in greation coverys after emergence with a second second

preliminary experiments with several growth regulators show that kinetin has a promotive effect on pod number (3).

** OT 0 · · ·		1.0
CONCLUSIONS **		2
		•

Physiological approaches in breeding for higher mungbean seed yield should be directed to increasing the photosynthetic capacity not only before anthesis but also after anthesis. In view of past experiences with other legumes (4, 9), the problem of increasing photosynthesis is probably amenable to a breeding approach. On the other hand, increasing the total vegetative growth after anthesis is unlikely to be profitable unless associated with modifications in the development of lesser competition for dry matter during the reproductive period. Selection for varieties with high efficiency in mobilizing resources and current photosynthates to seeds is also desirable.

### REFERENCES CITED

- Adams, M.W. Basis of yield component compensation with special reference to the field bean, *Phaseolus vulgaria*. Crop Sci. 7(1967):505-510.
- 2. Asian Vegetable Research and Development Center. Annual, Report for 1972-73. Shanhua, Taiwan, 1997 R.O.C., 1974.
- 3. Asian Vegetable Research and Development Center. Mungbean Report for 1975. Shanhua, Taiwan, R,O.C., 1976.
- Buttery, B.R. and R.L. Buzzell. Some differences between soybean cultivars observed by growth analysis. Can. J. Plant Sci. 52(1972): 13-20.
- Fisher, D.B. Kinetics of C-14 translocation in soybean. In Kinetics in the stem. Plant Physiol. 45(1970):107-113.

- 6. Frey, N.H. and D.N. Moss of Variation in RuDP Case activity in barley an Crop Sci. 16(1976): 209-213 poil assisted in inserviced sub rai
- McKenzie, D.R., et al. Response of munghean and soybean to increasing plant density. J. Am. Soc. Hort. Sci. 100(1975):579-583.
- (8): Ojehomon, 0.0. Fruit abscission in cowpea, Vigna unguiculata (L.) Walp. J. Exp. Bot. 23(1972):751-761.
- 9. Wallace, D.H. et al. Studies of CO<sub>2</sub> metabolism in *Phaseolus vulgaris* L. and applications in breeding. <u>In</u> R.H. Burris and C.C. Black (eds.) CO<sub>2</sub> Metabolism and Plant Productivity. Maryland: University Park Place publishers, 1976. p 43-58.
- 10. Wareing, et al. Rate-limiting processes in photosynthesis at saturating light intensity. Nature 220(1968):453-457.

and the second

er is street



S. RAMANUJAM is Project Coordinator, All India Coordinated Research Project for the Improvement of Pulses, India Agricultural Research Institute, New Delhi. India.

# Biometrical Basis for Yield Improvement

S. Ramanujam

Mungbean is likely to play an increasingly important role in protein nutrition within developing countries, expecially where the diet is cereal-based. Because of the great flexibility in terms of adaptation to seasons and farming patterns, mungbean is likely to contribute significantly to the grain legume production and consumption in these areas. Such characters as adaptability and yield are the results of several complex interactions. It is unlikely that such complex traits could be attributable to a small number of genes and, consequently, their analysis calls for biometrical methods. This report examines the extent of genetic diversity, the nature of the attributes resulting in higher yield, and the genetic control of such characters in mungbean grown in India.

# ANALYSIS OF DIVERGENCE

We examined the variability existing in 10 elite mungbean varieties and their  $F_1$ 's using principal components and generalized distance analyses to assess the divergence between populations when a complex of quantitative attributes are considered simultanously. Our study comprised yield components, developmental (phenological) characters, and quality characters.

A scatter diagram for the 35 populations used the first and second canonical vectors as coordinates. The clusterings obtained from the generalized distance analysis were superimposed on this. Such analyses can be used to classify biological populations and to identify factors influencing their divergence. The 10 parents fell into 8 well-separated clusters, the intercluster distance being appereciable in most cases. The 25 hybrids fell into 14 different clusters, many of which contained 2 or only one hybrid, often considerably separated from the clusters containing the parents. The extent of divergence found in this limited genotype sample contrasts with the findings in other material. In wheat, for instance, a much larger number of genotypes, including products of extensive hybridization, fall into only 4 or 5 clusters (6). It thus appears that variability is not lacking in mungbean, and it should be possible, by appropriate intercrossing, to generate a gene pool possessing immense genetic variability.

# PLANT TYPE NEEDED FOR HIGHER YIELDS

The lack of a concept of the morphological-physiological framework which would lead to high grain yield, rather than genetic variability per se, might be the major reason for the limited progress made earlier in breeding high yielding mungbean varieties. One way to obtain relevant information for grain legumes would be to compare genotypes with differing yield levels. The availability of heterotic crosses provides such a comparison. Among the 25 hybrids studied in the 1971 monsoon season, some outyielded the top-yielding elite parent by 50-82%. In the 1974 monsoon season, 4 hybrids along with the parents were grown under 2 different environments, Khandwa in M.P. (black cotton soil) and New Delhi (sandy loam soil). Heterosis over the respective better parent ranged from 12-40%; the magnitude was similar at both locations (3).

• • • • • • •	a and the second se	· · · · · · · · · · · · · · · · · · ·	Hybrid		•	Best
Character	K.11 x BR 2	K.11 x T.44	K.11 x J.781	BR 2 x J.781	BR 2 x T	.44 parent
Yield/plant (g)	10.3	9.3	8.5	9.4	9.3	5.7
50% flowering (days)	43.0	39.0	43.0	51.0	44.0	48:0
50% maturity (days)	81.0	67.0	68.0	81.0	74.0	70.0
Pods/pl.	27.0	26.0	20.0	19.0	28.0	14.0
Protein (%)	26.7	26.1	26.3	26.3	27.0	26.7
Branches/pl.	2.1	1.4	1.8	2.5	1.7	2.0
Leaves/pl.	17.0	15.0	14.0	16.0	14.0	17.0
Inflor/pl.	4.6	4.0	2.2	3.7	3.8	4.3

Table 1. Comparison of heterotic mungbean hybrids with best parent grown in the monsoon season, India.

In Table 1, the  $F_1$ 's of the first set are compared with the top parent in respect to yield and yield components, while the data for the second set is in Table 2. Such comparisons suggest that the heterotic hybrids:

- 1. flower earlier;
- 2. show no consistent trend in maturity;
- 3. possess larger numbers of pods/plant;
- have slightly larger numbers of seeds, which may be smaller in size;
- 5. possess equal numbers of branches/plant;
- 6. have greater numbers of leaves and inflore-
- sences; and,
- 7. show no particular pattern in respect to

protein content.

The analyses, as well as a correlation analysis of an  $F_2$  population of 1500 individuals (4), clearly pinpoint the relationship between larger numbers of pods/plant with larger numbers of slightly smaller seeds/pod and increased yield. Increasing the number of leaf axils, especially inflorescence subtending axils, and looking for shorter internodes and for flowering at an earlier internode may achieve the desired increase in pod number. Another approach would be to look for better pod set, combined, if possible, with a larger inflorescence.

Table 2. Comparative performance for yield and 8 yield components of 5 heterotic F1's and the respective better parents at Khandwa in M.P. and New Delhi; India.<sup>4</sup>

,,,,,,,,,,	T.44 x J.45		P.B. x R.1		B.1 x J.45		B.1 x T.44	
	. <u> </u>	<u>8</u>	A	B	A	8	٨	8
Yield/plant (g)	10.2(10.4)	9.2(9.3)	8.3(8.92)	6.1(6.2)	11.7(11.1)	9.5(9.0)	7.2(7.7)	5.3(6.0)
50% flowering (days)	40(40)	56(56)	- ( - )	- ( - )	46(45)	56(56)	39(39)	44(44)
50% maturity (days)	57(57)	86(86)	62( - )	- ( - )	72(71)	86(85)	62(62)	69(69)
Pods/pl.	27(26)	23(23)	20.4(21.9)	17.8(18.4)	28(26)	22(23)	22(23)	19(19)
Protein (%)	28(27)	26(26)	25.5(25.8)	25.3(25.4)	25.5(26.4)	25.0(25.1)	24.5(26.4)	26.5(27.2)
Branches/pl.	2.6(1.8)	2.3(1.9)	1.8(1.6)	1.5(1.7)	2.3( - )	• • • <b>2.1(• - •)</b> •	" <b>1.9("-")</b>	1.7( - )
Leaves/pl.	11.7(11.2)	10.8(10.7)	9.9(9.8)	8.5(8.8)	12.3(11.2)	10.9(10.6)	10.9(11)	9.9(10)
Inflor./pl.	6.2(5.6)	5.2(5.1)	5.3(5.2)	3.9(4.2)	6.7(5.6)	5.6(5.0)	5.3(5.4)	4.6(4.6)
Seed weight (g)	3.2(3.3)	3.3(3.4)	3.4(3.3)	2.9(2.8)	3.5( - )	3.3( - )	2.7(2.8)	2.6(2.6)

<sup>a</sup>Figures in parentheses are for New Delhi; (-) indicates difference between F1 and better parent not significant; A = hybrid:

B = better parent.

[23]¥	na dagi udaka da Salah kata ya Kata kata sa Salah kata ya Kata sa Salah kata ya Kata ya Kata ya	antanan kangangan kangangan kangangan kangangan kangangan kangan kangangan kangangan kangangan kangangan kanga Kangangan kanganganganganganganganganganganganganga	<u>Etablica</u>	2.6. <u>1</u> 1 1 1 1 1	5 NR 8 11		机动机机
Yield/pl.	Days to flower		Branches/pl.	Leaves/p1.	Inflor/pl.	Pods/pl.	Seed weight
, ĉ	÷.	1 K. X	T.44 x J.45 (E	arly x Late)	<b>F</b>		ey) tarlqh
de(-1.60)	( <sup>-8.25*</sup> (-8.31)	(=10.09* (=10.07)	-0.46* (-0.14*)	-1.10* (-1.06)*	-0.59*; (-0.64)*	-3.21* (-2.34)*	(-0.27)*
h <sup>210</sup> 3.16* (1.36*)	-0.71	(-3.26* (-3.53)	0.15 (0.06)	0.54 (0.32)	0.49 (0.39)	2.74*% (1.41)	(0.26)*
0.16 (1.31)*	-7.72* (-9.25)*	-7.97 <b>*</b> (-3.19)*	-0.57* (-0.27)	-1.43 (-1.21)*	-1.10* (-0.69)*	-4.61* (-4.28)*	0.14 (0.11)
e -2.37* (2.42)*	-2.06* (-1.01)	-11.28* (-12.05)*	0.29* (0.24)*	0.05 (0.47)	0.05 (0.45)	0.72 (0.45)	0.05 (0.26)
••••••••••••••••••••••••••••••••••••••	••••••••••••••••••••••••••••••••••••••	1. A <u>1</u>	P.B. x R.1 (E	arly x Early)			
d: 1.37 (0.91)*	0.16 (0.02)	4.33* (4.47)*	0.27* (0.31)*	0.45 (0.55)	0.16 (0.29)*	3.72* (3.02)*	-0;44*; (-0.51)*
0.58 (1.06)*	-1.46 (-1.20)*	4.44* (-3:82)*	0.16 (0.06)	1.04 (0.38)*	1.02* (0.01)	4.00* (0.96)	0.48** (0.07)
-0.58 (-2.50)*	-1.76 (-0.66)	-4.14* (4.03)*	-0.35 (-0.20)*	-0.81 (-1.14)*	-0.50* (-0.87)	(-4.60)*	
c -0.08 (2:80)*	0.32 (1.09) (1.09)	14.24* (13.30)*	0.34 (-0.24)	0.02 (0.58)	0.08 (0.58)	-0.45 (0.38)	0.10 (-0.18)
( <b>M</b> LE ENCLE) All ENCLES	oran og Calendrada fra elser Beton vingerska i stoletov		B.1 x J.45 (Ea	rly x Late )			, , s s <del>a</del> nt
-0:06* (-1:59)*	-6.24* (-6.21)*	-8.67* (-8.55)*	-0.22* (-0.07)*	-0.50* (-0.28)*	-0.36* (-0.28)*	-1.75* (-1.81)*	-0.35 (-0.01)
60 0:17 • (1.58)*	1.02	0.87 (3.68)	0.12 (-0.01)	0.68 (0.33)	0.57 (0.36)	2.42 (1.38)*	0.28cm
-0.06 (-2.42)*	5.40* (5:42)	6.39* (5.28)	-0.30 (-0.10)	-1.15* (-0.51)	-1.12* (-0.47)	-5.29* (-4.32)	-0.15 (-0.08)
0.21 (0.69)	11.62* (8.69)	16.93* (11.41)*	0.18 (-0.06)	0.34 (-0.10)	0.21 (-0.13)	1.04 (-0.50)	0.98* (0.001)
			B.1 x T.44				
d (0:28 (0.06)	2.09* (2.09)*	1.89* `(1.51)	0.08 (0.03)	0.71* (0.77)*	0.34* (0.27)*	,1.21* (0.85)*	-0.16 (-0.10)
h (1:58)*	5.00* (5.06)	7.22* (7.21)*	0.44* (0.11)	0.35 (0.42)*	0.28 (0.29)	1.14 (1.90)*	0.30*, (0.06)
i (-0.23)	10.17*	12.21* (12.65)*	0.19 (0.03)	-1.29* (-1.09)*	-0.76* (-0.73)*&	-3.20 (3:05)	0.30 0.30 0.02) 3
2 -4:42 (-5.46)*	-20.17* (-19.92)*	-27.28* (-27.73)*	-1.41 (-0.39)	-0.82 (-1.07)	-0.77%/0 (-0.90)	-3.28 (-5.68)	-0.01* (-0.21)

. Itsi . Table 4. - Estimates of genetic components for yield and yield components in different mungbean crosses; India.<sup>4</sup>.

"Figs. in parentheses relate to New Delhi; \* Significant 5% level:

# GENETIC BASIS OF YIELD AND YIELD COMPONENTS

A knowledge of the genetic control of the characters is of obvious importance in organizing a breeding program. Biometrical methods are now available, based on first order and second order statistics, for such analyses. We made a partial diallel analysis for the combining ability of 25 crosses between 10 elite parents using factorial design IV of Fyfe and Gilbert (1). We also used Hayman's (2) generation means approach utilizing 4 generations of 5 hybrids involving 5 different parents, 3 of which were early maturing and 2 medium late. Table 3 shows the results of the PDC analysis (5). The variance for general combining ability (GCA) (which can be equated with fixable genetic variance) was predominant for developmental characters such as number of leaves, days to flowering, and days to maturity. However, a significant specific combining ability (SCA) component was also present. Among yield components, seed number/pod and seed weight showed appreciable GCA variance, while for branches/ plant variances due to GCA and SCA were equally important. The harvest index showed only variance due to GCA; however, the general variabil-ity for this character was limited in material used.

Table 3. Analysis of partial diallel/involving 10 parents and 25 F1's for yield/plant and yield components.

GCA '

Mean square due to

SCA

1. 1. <sup>1</sup>. 1. 1. 1. 1.

crosses: d"-cajoint estimate of the fixable i additive effects and the additive x additive i epistatic effects; "h"- an estimate of the dominance effects; "i" - an estimate of the additive x dominance effects; and " $\mathcal{L}$ " - an estimate of the dominance x dominance effects. Of the two epistatic effects, " $\mathcal{L}$ " is inaccurately estimated while those of "i" are more reliable. The results are shown in Table 4. Yield/plant exhibits significant main effects ("d" and/or "h") as well as epistatic effects ("i" and/or " $\mathcal{L}$ ") at both locations. This is true also of the yield components, pods/plant and 100 seed weight, while seeds/pod showed no significant genetic effects. The morphological attributes, such as branches/plant, leaves/main stem, and inflorescences/main stem, also show a similar picture.

Both approaches broadly agree in showing a mix of genetic effects. Additive effects are appreciable for most of the characters while dominance effects and epistatic effects are present but not as consistent. Conventional methods of breeding high yielding genotypes of self-pollinated crops might, therefore, be profitable. It would, however, be essential to avoid too rapid a fixation of the genes. A policy of intermating in the F2, and possibly in the resulting generations, might avoid this and provide better selection. Another approach would be to synthesize a broad-based gene pool by a series of multiple crosses among the elite types. Selection in the resultant population may make possible the isolation of some desirable genotypes; avoidance of rapid fixation by suitable intermating would also be desirable.

		1 1 1 1 1 1 1 1 1 1 1 1 1 1 1 1 1 1 1		ne se bardige en else setteres else
1	6 77**	·· <u>/</u> 15**	2.56	231 DEFEDENCES CITED STORES
Days to flower	17.87**	4.38**	3.73	The second secon
Dave to mature	65.71**	20.79**	3.49	しきわした 一致性症 動作の手になった たいけい 作楽 ほけ 自然会行所知道地 取せた マガギルム
Branches/pl.	0.39**	0.24**		2. Hayman, B.I. The separation of epistatic from additive and dominance variation in get eration means. Heredity 12(1958):371-390.
Leaves/main ste	em 5.20**	1.73**	1.48	eration means. Heredity 12(1958):371-390. 3. Jain, S.K. Genetic analysis of yield and
Inflor/main ste	em 0,30**	0.20**	0.15	protein content in green gram (Phaseolus
Pods/pl.	31.15**	21.11**	23.42	aureus Roxb.). Unpublished Ph.D. thesis, I.A.R.I., New Delhi, 1975.
	n 16600505164436	1 /+1 DE 62**0	- / <b>1074</b> 978	A Damanujam S Genetic diversity, stability

error

Harvest index 0.003\*\* 0.001 0.002 hi ministry of the side of the

H.G. PARK and C.N. YANG are Associate Plant Breeder and Research Assistant, AVRDC: Taiwan, respectively.

> The Mungbean Breeding Program at The Asian Vegetable Research and Development Center

> > H.G. Park & C.N. Yang

INTRODUCTION

Mungbean, an ancient and well-known leguminous crop of Asia, is popular because of its nutritional quality and its suitability in multiple cropping systems. Mungbeans are often fed to babies, convalescents, and the elderly, or used when ending a long fast, owing to their digestibility, high protein (24%), and freedom from the flatuent effects commonly associated with other pulses. The importance of high plant protein in the predominantly starchy diets of developing countries cannot be over-emphasized. Because of its short growth duration (2-3 months), mungbean is a suitable crop in rotation with stable cereals such as rice, wheat, and corn, or intercropped with sugarcane, for example.

Mungbean is consumed in many forms, including boiled dry beans as dahl (a porridge eaten with rice), sprouts, bean cake, confectionaries, noodles, and green beans.

Mungbean is annually cultivated on about 2.5 million ha mostly in India, from where it originated. However, farmers' yields, ranging from 0.3-0.7 t/ha in India and Taiwan, respectively, clearly reflect the present state of tropical mungbean production. As a secondary or catch crop between major cereal plantings, mungbean has been traditionally grown under marginal environments, especially under water and temperature stresses. Like other leguminous crops, the mungbean is an undisciplined and erratic producer. Yields from the same variety will vary widely depending on season and environment. Such uncertainty makes it difficult for a subsistance farmer to risk his limited resources on mungbean production, resulting in very low input management. Without receiving proper management and protection, it is even harder to expect the crop to fully express its genetic yield potential. Furthermore, the native varieties in use are characteristically low-yielding, shattering, prone to lodging, and do not uniformly mature, but they do possess a few resistant characters against damaging diseases, pests, and unfavorable environmental conditions.

The mungbean has never received the kind of research attention that has been given to most other important food crops. AVRDC, recognizing the potential for mungbean in the tropic: and the need for additional sources of protein, started an intensive improvement program in 1972 with a coordinated multidisciplinary approach.

As one of the international agricultural research centers, AVRDC's sub-tropic location i south-western Taiwan makes it possible to plant 3 crops a year under distinctly different sea sons ranging from hot, humid summers to cool winters, and from heavy monsoons to long periods without rainfall. A heavy incidence of seasonal diseases and pests allows breeders to screen and select breeding materials efficiently. Under these conditions, ranid and efficient

advances can be made in developing high yielding, uniform maturing, nutritionally balanced varieties with multi-resistances, and responsiveness to higher cultural inputs.

GERMPLASM COLLECTION, MAINTENANCE, EVALUATION AND DISTRIBUTION

During the last 5 years, AVRDC has obtained 4,151 mungbean accessions and 397 related *Vigna* species such as black gram, ricebean, and adzuki bean from 45 countries. To our knowledge this is the largest single collection of these particular species in existence.

This entire collection has been evaluated for yield, yield components, sensitivity to photoperiod, and other agronomic traits, and screened for resistance to major diseases and pests. Screening for environmental stresses such as low temperature and drought have not been done on a large scale yet.

From this large collection, some 400 promising accessions were more intensively evaluated under 2 different seasons. We observed large genetic variability for most traits under study. For example, yields ranged from 0.1-2.2 t/ha the weight of 1000 seeds varied from 20-94, the number of seeds/pod from 6-16, and number of pods/plant from 6-49. Maturity and plant height also showed wide variations. Seasonal effects were clearly evident.

From replicated yield trials of 20 elite cultivars over 6 different seasons during 1975 and 1976, 3 cultivars produced an average of 1.7 t/ha with a maximum yield of 2.7 t/ha at 62 days after sowing. This was recorded in a summer season, and it was clear that mungbean flourishes under hot summer weather when moisture is adequate. The average yield of these cultivars is about triple that obtained by farmers.

One of the increasingly serious problems in mungbean farming is the laborious harvest. From 3-5 hand-pickings are necessary because of uneven maturity and shattering. We observed that several lines from the Philippines and Korea, like PHLV #18, matured fairly uniformly, and one can expect to harvest 80% of its yield at one picking about 60 days after sowing. The maturity is delayed a week or so under cool spring or fail seasons.

In a series of screenings for photoperiod, about 40% of the 2,844 accessions tested were insensitive to daylength differences of 12 vs 16 hrs of light, which indicates that development of a widely adapted variety is possible.

Among many diseases, *Cercospora* leaf spot (*Cercospora canescens*) and powdery mildew (Erysiphe polygoni) are the most common diseases in all mungbean growing areas. These can cause yield losses as high as 50%. However, there are more devastating diseases, but they are localized: mungbean yellow mosaic virus in India, mungbean scab in Indonesia, and anthracnose in the southern Philippines.

Our pathologists have identified 4 highly resistant lines to powdery mildew out of 3,435 accessions tested and 14 lines resistant to *Carcospora* leaf spot from 2,742 accessions. Resistant sources to root rot (*Rhizoctonia solani*) and mungbean mottle virus were also found.

In the case of insect pests, we are still looking for stable resistant sources for beanflies (*Melanagromyza* spp.) and cowpea weevil (*Callosobruchus chinensis*) which are very serious pests on seedlings and beans in storage, re spectively. We screened 2,640 accessions for beanily resistance. Entomologists have found 13 lines highly resistant to cowpea aphids (*Aphis craccivora*).

Most of the desirable agronomic traits were found among collections from the Philippines and Korea, while all disease resistant sources can be traced to Indian lines except cowpea aphid resistance. Therefore, our hybridization has emphasized the recombination of these traits between Philippine and Indian lines.

Even though mungbean is a self-pollinated crop, we found that natural out-crossing could be as high as 13% in certain genotypes, which suggests that some care is needed to maintain germplasm.

As the end of 1976, 8,700 munchean seed packages, both germplasm and breeding lines, were distributed to cooperators in more than 30 countries. AVRDC offers full access to its germplasm, breeding lines, and populations to every scientist who is interested in mungbean research.

# HYBRIDICATION AND SELECTION

Crossing blocks composed of 60-100 F1's are carefully selected following evaluation and screening of the world collection, and are planted each season. By August, 1977, we had made 2,109 sucessful crosses. The introduction of resistant sources from Indian lines to high yielding and uniformly maturing Philippine and Korean lines is our major concern in this hybrid program. About 60% of the pollinations are successful with an average production of 6 seeds/ pod. We did not notice any difficulty in making crossings among different groups of mungbean.

More than a half million segregating plants are annually planted in 3 distinctively different seasons as mentioned earlier. About 5,000-5,000 single plants are selected from these annually. No fungicide is applied for all segregating materials but, rather, pathologists help us to artificially inoculate the fields. Besides artifical inoculation, the most susceptible variety is planted as a source of inoculum in every seventh row in order to increase the incidence of disease, so problems of escape will be minimized. Minimum insecticide is applied.

Selection for resistance to powdery mildew is emphasized in the spring and fall crop during which the disease occurs most severely, while we select against *Ceroospora* leaf spot in the wet summer season.

Data from the first advanced yield trial for summer; 1977 are not analysed yet. We are confident that a significant breakthrough in mungbean yield will be realized in the near future.

ROLE: OF: AVRDC: IN: MUNGBEAN, IMPROVEMENT

AVRDC is fully aware that the improvement of mungbean production in farmers'fields cannot be realized without active and sincere cooperation between our program and national and regional programs. AVRDC has solicited interest from any scientist wishing to cooperate in this endeavor. For our part, all germplasm and breeding materials will be available upon request. Besides these plant materials, we are anxious to exchange and disseminate research information. Our library has collected 1,451 reprints on mungbean research, which is definitely the largest collection of references on this crop, and these are available at minimum charge.

In August, 1977, AVRDC co-sponsored the First International Symposium on Mungbean. More than 100 delegates from 45 institutions in 16 countries participated.

We also coordinate the International Mungbean Nursery which was initiated by Dr. Poehlman, University of Missouri, in 1972.

The training of 6 young mungbean scientists from several Asian countries has been completed at AVRDC, and the importance of such training for successful regional cooperation cannot be over-emphasized.

I would like to finish this presentation by introducing a remark made by Dr. Chandler, first director of AVRDC. He said, "AVRDC has initiated a high-level research program directed toward bringing the mungbean out of it semi-wild state into that of a truely domesticated crop, capable of responding to modern crop management." Thank you.



F.B. BALLON, B.M. LEGASPI, and E.M. CATIPON are Chief, Vegetable and Legume Crops Section, Research Division, Manila; Senior Plant Pathologist; and Horticulturalist III, Bureau of Plant Industry, Economic Garden, Los Baños, Laguna, Philippines, respectively.

# Mungbean Varietal Improvement Program of The Bureau of PlantaIndustry

F.B. Ballon, B.M. Legaspi, and E.M. Catipon

# INTRODUCTION

1.1

The Philippines is one of the Asian countries having malnutrition problems, and mungbeand is one of the legume crops being recommended as a supplemental food to overcome them. Mungbean is accepted by Filipinos as a vegetable when cooked either as dry, sprouted, or fresh beans, or as processed products such as noodles and confectionaries. It is regarded as the poor man's meat because of its protein content. (Table 1).

Although commonly grown by Filipino farmers, the national average production of mungbean is very low despite improved varieties and available technology. As a result, the country must import mungbeans (Table 2). í

The general objective of this paper is to present the mungbean varietal improvement program of the Bureau of Plant Industry (BPI).

VARIETAL IMPROVEMENT PROGRAM OF THE BPING

In 1956, the Department of Agriculture, through the BPI, launched a varietal improvement. program under a bilateral agreement between the defunct National Economic Council (now National Economic Development Authority) and the International Cooperation Assistance (now U.S. Agency for International Development). The objectives of the program are:

1. to develop high yielding, semi-dwarf varieties with uniform maturity, bigger glossy non-shattering seeds suitable for mechanized harvesting, and a wider range of regional BURNELSERVERTER, CERER FALL TERMON adaptibility; and,

2. to develop varieties with higher nutritional value (carbohydrate and protein content). the second state of the state of the second state base ages and building assessment and could not a

When the program started, most of the available local varieties were badly mixed. Isolation and purification was conducted on the basis of outstanding characteristics essential for breeding. The promising selections were further purified, evaluated, and named after, the region or town of origin. Eventually the nomenclature was simplified and the following select tions resulted:

	dry mun	ngbeans in the Philippines.				
Crop year		Production	Average yield			
	ha	mt	kg/ha			
1956	48,300	28,488.2	590			
1957	11149,600	11 29,506.0 <sup>11</sup>	mi isternov			
1958	(U. 52,620)	32,051.9	609 <sup>11</sup>			
1959	53,900 53,900	33,797.0	627			
1960 1960	54,770	30,016.2	548			
1961	49,120	24,957.0	509			
1962	51,330	24,344.3	474			
1963	47,630	18,991.7	399			
1964	47,710	19.986.1	419			
1965	43,610	18,337.3				
1966	esalt nesit sit nesit2,340	16,780.2				
1967	55,540	14,099.4	397			
1968-	38,060	16,274.3	428			
	36 <b>;</b> 500	15,301.6	419			
1970	38,130		419			
1971		16,252.3	440			
1972	37,850	17,438.7	461			
1973	39,980	19,121.9	473			
1974	37,480	16,064.0	428			
1975		21,617.8	550			

Area planted and average yield of

Table 1.

yn dig an soet y de neet oar de brandelik wat

1 18 JE 1

11.11.2

- <u>Glossy Green S-1</u> large glossy green seed, 52-54% carbohydrate, stable yield throughout the year, and 50-70 cm tall.
- 2. <u>Glabrous Green</u> small glossy green seed, small pods devoid of pubescence, very prolific with most of the pods borne on the upper part of the plant, 40-45 cm tall, resistant to lodging, non-shattering and uniform maturing, very susceptible to *Corcospora* leaf spot, 54-58% carbohydrate, 22-26% protein, and small oval leaves.

- 3. <u>Dull green 28-1</u> highest number of seeds/pod (16-21) and the longest pod among the purified strains (16-20 cms), medium dull green seed, 54-56% carbohydrate, 20-24% protein, 90-105 cm tall, and broad leaves.
- 4. <u>Ilag S-6A</u> glossy yellow, medium to large seed with 54-55% carbohydrate, and 22-25% and protein.
- 5. <u>Iloilo yellow</u> small glossy yellow seed 56-Carobene, small pods, highly shattering, 80-90 cm tall, susceptible to leaf spot disease, and broad leaves.
  - San Pablo yellow identical to Iloilo yellow except the seed is mixed glossy and dull yellow.

Table 2.	Importation (	of	mungbean	in	the
	Philippines.				

Year	Quantity	Value
••••••••••••••••••••••••••••••••••••••	mt	US\$
1965	2.5	88.00
1966	187.7	6,086.00
1967	1853.7	39,439.00
1968	2608.7	5,470.00
1969	n/a <sup>a</sup>	n/a
1970	104.1	3,255.00
1971	1333.4	27,229.00
1972	3494.1	102,273.00
1973	n/a	n/a
1974	48.0	15,543.00
1975	310.0	n/a

<sup>a</sup>Data not available.

The breeding program yielded the improved varieties discussed below. For systematic indexing of the improved lines, initials were assigned to each: MG-mungbean glossy, MD-mungbean dull, and MY-mungbean yellow. The color describes the phenotype of the seeds. These improved varieties yielded an average of 1.2 t/ha. The parents yielded only a maximum of .6 t/ha.

- MG 50-10A, a cross between Glossy Green S-1 and Glabrous Green, yields an average of 1.2-1.5 t/ha in high density plantings during the dry season in soil high in P and K. About 55-60 cm tall during the dry season, it is resistant to shattering, with uniform maturity in 60 days. In the wet season, it grows about 70-75 cm tall and matures in 60-70 days. Pods are developed on the upper-most part of the plants. Seeds are medium large (8-10 grams/ 100 seeds), glossy green, and 60-68% carbohydrate and 21-26% protein.
- 2. MD 15-2, a cross between S-1 and 28-1 is locally called "Super Mungo" because it possesses 16-20 cm pods and 16-21 seeds/pod. Ranging between 75-100 cm tall and maturing in 67-70 days, the yield is 0.9 and 1.2 t/ha during the wet and dry seasons, respectively. Weighing 100 g/100 seeds, this variety is resistant to shattering and suitable for planting in rotation with rainfed lowland rice.
- 3. Glabrous No. 3 and MY-17 are sister lines from the cross between MG 50-10A and Ilag S-6A. Glabrous No. 3 has pods devoid of pubesence. The plant averages 55-65 cm tall and produces glossy green seeds (11-12 g/100 seeds) which are non-shattering and contain 58-68% carbohydrate and 24-26% protein. Glabrous No. 3 has attained average yields of 1.5 t/ha in Cotabato in soil rich in P and K, and 1.2 t/ha with medium soil fertility.

MY-17 produces the biggest seeds among the yellow seeded improved varieties, and the largest pods devoid of pubescence. Averaging 75 cm tall and maturing in 60-70 days, this variety is resistant to shattering and contains 60% carbohydrate and 24-26% protein. Both varieties are popular among farmers for their suitability as a green vegetable. Manual threshing of the dry pods is convenient. These improved varieties were preferred by the common insect pests such as Prodenia litura, Heliothis armigera, Nephotettix viriduala, bean fly (Melanagromyza phaseoli), Aphids (Aphis sp.), spotted lady bird (Epilachna philippinensis), and the bean pod borer (Eliella sinckenella). Both are susceptible to powdery mildew and Cercospora leaf spot diseases.

FUTURE PROGRAM OF THE BPITON MUNGBEAN VARIETAL

Sec. 2

- 1. Increase the germplasm collection of indigenous wild cultivars and exotic varieties from the leading mungbean research institutions to provide a wider genetic base.
- 2. Incorporate genes for pest and disease resistance.
- 3. Intensify crossing to build a diverse gene pool.
  - 4. Speed up development of varieties to attain homozygosity.
  - Grow segregating populations in different re gions under different agro-climates exposed to various prevalent major pests and disease
  - Develop high yielding varieties resistant to lodging with uniform maturity, a certain degree of dormancy, stable yield, and better nutritive value.
  - Utilize an inter-disciplinary approach between plant breeders, bio-chemists, and nutritionists to identify outstanding lines for nutritional value.

For confirmation of the data obtained from the station, farmer's fields trials will be carried out on both the use of improved varieties and development of good cultural methods. Technology will be immediately transferred to the farmers.

Once new high yielding mungbean varieties are available, good cultural technology has been transferred to the farmers, and crop protection has been developed, a national action program will be spearheaded by the NFAC to increase production rapidly. A realistic policy of grain pricing will be established and guaranteed by the government to stimulate farmers, and to assure them an acceptable return on their investment.



B.M. LEGASPI, E.M. CATIPON, and J.N. HUBBELL are Senior Plant Pathologist and Horticulturist III, BPI Economic Garden, Los Baños, Laguna, Philippines; and Horticulturalist and former AVRDC-POP Resident Scientist, AVRDC. Taiwan. respectively.

## AVRDC Philippine Outreach Program Mungbean Studies

B.M. Legaspi, E.M. Catipon, and J.N. Hubbell

Because mungbean is an important agricultural and industrial crop in the Philippines, the development of early, uniform maturing, stable, and high yielding cultivars with disease resistance and improved nutritional quality is a top priority research concern. Mungbean research was bolstered by the establishment, with Asian Development Band funds, of the AVRDC Philippine Outreach Program (POP) in May, 1975. Administered by the Department of Agriculture through the Bureau of Plant Industry (BPI), and supported by the Philippine Council for Agriculture and Resources Research (PCARR) and the Southeast Asian Regional Center for Graduate Study and Research in Agriculture (SEARCA), the AVRDC/POP is located at the BPI Economic Garden in Los Baños, 62 km south of Manila at 121°15'E longtitude and 14°10'N latitude. The soil at the station is fairly fertile clay loam with an elevation of about 15 m above sea level. Temperatures range from  $21^{\circ}$ C in January to  $33^{\circ}$ C in May. Precipitation averages 39 mm in the drv season (Jan-Apr) and 230 mm during the rest of the year.

The objectives of the AVRDC/POP mungbean project are:

1. To identify promising AVRDC mungbean materials under various environments,

Berth Charles and the second and the second

2. to screen mungbean materials for major diseases and pests under field conditions, and and the second state of th

3: to increase mungbean materials for future additional evaluation: of the restored creiter is to an aver and and and are because bounder a water of

"The AVRDC/POP has now conducted 10 mungbean studies covering various aspects of the evaluation and selection of cultivars and segregating lines. Seven of these studies have been completed.

#### SEGREGATING MUNGBEAN LINES

Ten F<sub>2</sub> segregating mungbean lines from AVRDC were screened for yield and resistance to Cercospora leaf spot. Each line was planted on June 4, 1976 on average  $52.2 \text{ m}^2$  plots. In-dividual plants were selected by: (a) desirable plant type, (b) high bean yield, (c) high number of pods/plant, (d) relative resistance to Cercospora leaf spot, and (e) uniform and early maturity.

The selections will be planted in progeny rows for further evaluation and purification.

	And the second state of the second states and the second s
AVODO	neve SEST-EII no ENOA CALL-SEST to seriev novistuo aseñame statu (Country Official never (Country Seriev) (Country Isen never (Country Seriev) (Country Isen never (Country Seriev)
573(F <sub>4</sub> )	
1066	Phil.;Colve#tle gameric_RPa peterses
1133 p. s.	1948. M. 194. M. Correct Market Market
1380	EG-MG-6D
1387	CES 55
1399	CES: 28 sector result reset of RPs sector
1829	M 857
1854	M 882 MG 50-10A (Y)
1944	MG 50-10A (Y)
1948	CES 87-17 RP
1954	S+8
2010	S-8. V 2010 (M-317) China
2013	and Tainan #1 and Taiwan
2027	Barsati 1-23
2016	Barsati 1=23 Q 10601
2184	Phil. #18
2210	PI 286298 HE REPAREMENT PROVIDE THE POLY AND A REPAREMENT OF THE POLY AND A REPAREMENT. THE POLY AND A REPAREMENT OF THE POLY AND A REPAREMENT OF THE POLY AND A REPAREMENT OF THE POLY AND A REPAREMENT. THE POLY AND A REPAREMENT OF THE POLY AND A REPAREMENT OF THE POLY AND A REPAREMENT. THE POLY AND A REPAREMENT OF THE POLY AND A REPAREMENT. THE POLY AND A REPAREMENT OF THE POLY AND A REPAREMENT. THE POLY AND A REPAREMENT OF THE POLY AND A REPAREMENT. THE POLY AND A REPAREMENT OF THE POLY AND A REPAREMENT. THE POLY AND A REPAREMENT OF THE POLY AND A REPAREMENT. THE POLY AND A REPAREMENT OF THE POLY AND A REPAREMENT. THE POLY AND A REPAREMENT OF THE POLY AND A REPAREMENT. THE POLY AND A REPAREMENT OF THE POLY AND A REPAREMENT. THE POLY AND A REPAREMENT OF THE POLY AND A REPAREMENT. THE POLY AND A REPAREMENT OF THE POLY AND A REPAREMENT. THE POLY AND A REPAREMENT OF THE POLY AND A REPAREMENT. THE POLY AND A REPAREMENT OF THE POLY AND A REPAREMENT. THE POLY AND A REPAREMENT. THE POLY AND A REPAREMENT. THE POLY AND A REPAREMENT A REPAREMENT. THE POLY AND A REPAREMENT. THE POLY
2272	ML-5
2273 <sub>8 3</sub>	ML-6, estation contraction and
2367	Kiish-na 11 LM-689 (ML-3) LM-687
2773	LM-689 (ML-3)
2779	RP astarting the second s
2000	Incal CV-1
2984	Kyungkhaerae 5 (M-350) Korea
3156	Aungender der einen seinen einen volle alle aussesses eine seine s
3179	Mahr ( $\Delta R_{-0.71-10807}$ ) Iran
3197	EXAL AL ASSALTS OF THE PRIMARY SHIT
3372	( han tree off the log not start india subled

Table 1. ... Munchean accessions index # 2 edit

3404	Garden constructed in the crisis.	Simonosi Thailand
3405 <sup>erf</sup>	7 Vd V 050 M-967-71-17	AN USA TO A TO
3476	CES ID-21	Jorphans Romeas

## UNIFORM YIELD TRIAL

141 8 34

alaTen mungbean accessions selected at AVRDC with potential for good performance in the process Philippines were planted during the 1976 wet season. biln spite of the uneven stand produced by early heavy rains, the yields were satisfactory. The highest yielding accessions were 2273 (2461 kg/ha) and 2773 (2415 kg/ha) which yielded 174% and 171%, respectively, of the local check, 1381 (see Table 1 for accessions index). The componenthat contributed to the high bean yield was the number of pods/plant. The seed sizes, however, were smallest (32-25 gms/1000 seeds) among the entries. Maturity was uneven due to the large percentage of bean yields on the third and fourth harvests. Accessions 1380, 2013, and 2184 showed; more uniform maturity through high yield during ac the first and second harvests. Accession 2013 ranked third in bean yield with 1953, kg/ha or page Count for 4 off they 138% over the check. THE STREET STREET

## YIELD TRIAL OF ELITE SELECTIONS That water out A

Twenty mungbean cultivars and AVRDC hybrids selected for yield were evaluated in 1975. The field performances of the entries were greatly affected by the unusually heavy precipitation during the crop's vegetative and pod development stages. Bean yields ranged from 30-240 kg/ha with a grand mean of 107 kg/ha. Significant yield differences existed between high yielding entries 2210, 1948, 1399, 2773, and 2984 (143-240 kg/ha) and the local check, 1387 (113 kg/ha). The pods/ plant, seeds/pod, and pod length, however, were not significant. Frequent rain favored the occurrence of *Cercospora* leaf spot. Only accessions 2773 and 2272 from India were not sevenly in fected.

anaviding housed and for the standard for plants and the constants of the sent house of a INTERNATIONAL MUNGBEAN: NURSERY. and the International Mungbean Nursery: (IMN). Other International Mungbean Nursery: (IMN). Cather International Mungbean species and basis trials almotors (a) provide information on the specific cultivars, (b) provide information on the characteristics of the mungbean plant influencing adaptation; and (c) serve as a means of disseminating superior cultivars, to mungbean research of workers. Third (1974) and fourth (1975) IMN trials. The Fifth IMN (1976) was conducted jointly by the Base AVRDC/POP and the BPI Economic Garden Legume Research Project.

The Fifth IMN trial, with 30 mungbean cultivars, was planted on June 3 in a randomized complete block replicated 3 times. Each entry was sown in a single row 4 m long and 60 cm apart. Complete fertilizer (14-14-14) at 400 kg/ha was applied at planting and the crop was raised in an intended population of 250,000 plants/ha.

There was a significant difference in yield among the entries which ranged from 987-2218 kg/ha with a grand mean of 1520 kg/ha. The 5 highest yielding entries (3372, 2773, 3179, 2010, and 3405) had yields from 1848-2218 kg/ha or 119-143% over the local check, 1381 (1550 kg/ha). Of these entries, 3197 (from Iran) and 3372 (from India) showed relative uniformity in maturity. Both entries had high bean yields in the first and second harvests.

Although there were significant differences among the entries on all characters measured, these characters did not seem to contribute directly to bean yields. Thus, 3156 with the highest average of 57 pods/plant ranked 18th in bean yield, and 1944, which ranked 24th in yield, showed the biggest bean size of 80 g/1000 seeds. However, this entry had the least average number of pods/plant among the 30 cultivars.

A severe unidentified disease during the rainy season was observed on some of the mungbean entries. This disease manifests itself as numerous small chocolate-brown lesions with irregular margins, usually on the under surface of older leaves. With age, the lesions coalesce forming big brown blotches which become visible on the upper leaf surface. At this stage, the lesions become brittle, causing affected leaf tissues to break. The disease also affects the leaf petiole. Of the mungbean cultivars studied, 13 were immune to infection. All the cultivars from the Philippines were affected; the most susceptible was 1381.

(65)656 S

Thirty-six high yielding mungbean cultivars selected from elite selections, uniform trials, and IMN studies conducted in 1975-1976 were evaluated in one yield trial on November 18, 1976. Complete fertilizer (14-14-14) was applied at 400 kg/ha at planting and the crop, at about 250,0001 plant density/ha, was raised under rainfed conditions.

Except for the number of pods/plant, significant differences in bean yield and other yield components among the 36 mungbean cultivars were of noted. The 5 highest yielding entries 3404, 2808, 2013, 1954, and 1387 gave computed bean yields of 1232-1343 kg/ha or 113-123% over the local check, 1381. Most of these cultivars matured in 60 days. Variety 1954, however, was small-seeded. Accessions 2272, 2773, and 3476 were most resistant to powdery mildew.

#### SCREENING FOR DISEASE RESISTANCE

Some of the most serious foliar diseases of mungbean are *Cercospora* leaf spot (*Cercospora canescens*) and powdery mildew (*Erysiphe polygoni*). The mungbean mottled virus (MMV) and the mungbean yellow mottled virus (MYMV) have so far been observed on introduced cultivars.

<u>Cercospora leaf spot</u>. In the Philippines, Cercospora leaf spot (CLS) is most severe during the wet season months of June-August. The disease can reduce yields of unprotected mungbeans by 47% during the warm wet season. The 1975 wet season screening of 27 mungbean accessions and hybrids previously selected in Taiwan for resistance to CLS showed 6 resistant entries.

In a uniform yield trial during the 1976 wet season, 2273 and 2773 were very resistant to CLS, and they showed the highest bean yield of 174% and 171%, respectively, over the check.

<u>Powdery Mildew</u>. Powdery mildew is a severe mungbean disease during the cool dry months. It occurs commonly from November through April in Taiwan, Thailand, and the Philippines. Yield reduction could range from 20-40%. However, when infection occurs at the seedling stage, the whole crop may be lost. A 1976 evaluation of 20 elite selections to powdery mildew, produced the 3 most resistant accessions, 2106, 2773, and 2013. Moreover, 2773 showed a bean yield 176% over the local check, 1387.

<u>Virus diseases</u>. Incidence of MYMV and MM. was very severe in the June, 1975 evaluation of AVRDC accessions and breeding lines grown under wet season and no-pesticide conditions. The spread of the virus disease appeared closely associated with the severity of the bean aphid infestation. Two screening studies for disease resistance were conducted on 127 mungbean entries. All plants with virus symptoms, whether infected with MYMV or MMV, were recorded as virus infected.

In the first screening, involving 27 selected accessions and breeding lines, 1066, 2779, and 0.000 573 F, were resistant.


The screening of 100 cultivars in 1975 identified 20 entries as most resistant to virus infection. Accession 1854, 1829, 2027, and 1133, besides being resistant to the virus disease, showed the highest computed bean yield (547-659 kg/ha) despite the no-pesticide treatments.

#### DISCUSSION

From the series of trials conducted on the AVRDC accessions and breeding lines, a number of entries with promising specific characters under the local agroclimatic conditions have so far been identified.

<u>Yield</u>. Accessions 2273 and 2773 both from India, consistently outyielded most entries including the local checks. However, their plant type is semi-prostrate and their late and uneven maturity may be unsuited for production under wet tropical conditions. Accession 2013 is a relatively stable, uniform maturing, and high yielding cultivar. However, it is susceptible to CLS and powdery mildew. The other cultivars that have shown promising bean yields are 2984, 3372, 3179, 2010, 3404, and 2808. Accessions 3372 and 3129 are relatively uniform maturing. Reaction to diseases. Accessions 2773 and 2273 are highly resistant to CLS and powdery mildew. They are moderately resistant to the virus diseases. Breeding line 573 F. is resistant to both CLS and virus diseases, while 2367 is highly resistant but susceptible to virus infections. On the other hand, 1066 and 2779, while resistant to virus infections are susceptible to moderately resistant to CLS. Accession 2106 is highly resistant to powdery mildew.

In the past, the mungbean breeding programs in the Philippines have been centered on the development of high yielding cultivars under conditions of good cultural management. Under these programs, 7 cultivars have so far been developed. Their high bean yields can be attributed to increased number of pods, increased seed size, resistance to pod shattering, up-right growth habit, and early and relative uniform maturity. Most of these cultivars, however, are susceptible to insects and diseases. Our breeding objectives, therefore, have been modified to incorporate such qualities as the genetic resistance and tolerance to major pests and diseases of the AVRDC accessions.



DOUGLAS LIANG, KENNETH O RACHIE, and GUILLERMO GIRALDO are from CIAT. Cali, Colombia.

# Preliminary Evaluation of Mungbean Material at CIAT

D. Liang, K.O. Rachie, and G. Giraldo

With only scattered small areas such for limited local markets, munybean production in Latin America is not of great importance. However, some national programs have shown interest in improved material. The International Center for Tropical Agriculture (CIAT) has collaborated with AVRDC in the evaluation of 69 germplasm collections at the CIAT station (latitude  $3^{0}$ N, altitude 1000 m, mean temperature  $24^{\circ}$ C). Seven outstanding lines from the first cycle were grown in replicated yield plots in 1977. Yields ranged from 1.63-2.27 t/ha with first flowering in 42-50 days, and first pod maturity in 67-70 days. Four varieties in the latter group have been reported in AVRDC trials (Elite evaluations in the 1975 AVRDC Progress Report), namely 2184 PHLV-18 (2.21 t/ha at CIAT),1380 MG 50-10 A (2.27 t/ha), 2273 ML-3 (1.83 t/ha), namely 2184 PHLV-18 (2.21 t/ha at CIAT),1380 MG 50-10 A (2.27 t/ha), 2273 ML-3 (1.83 t/ha), from solving on field grown plants from the trials. Fixation rates varied from 2.4-8.1  $\mu$  moles N/plant/hour with 2184 PHLV-18 having the highest rate in the group. Disease development was generally low with mildew and a virus complex predominanting. 2184 PHLV-18 showed low mildew resistance but excellent resistance to lodging. The results tend to support AVRDC's concentrated breeding program on varieties such as 2184 PHLV-18.



I.G. CATEDRAL and R.M. LANTICAN are as Research Associate, Institute of Plan Breeding, and Professor of Agronomy, College of Agriculture, UPLB, respectively, Laguna, Philippines

## Mungbean Breeding Program of UPLB, Philippines

I.G. Catedral, & R.M. Lantican

#### INTRODUCTION

Mungbean, an important pulse crop in the Philippines and other Asian countries, is utilized as food in the form of dry beans, snap beans, sprouts, or manufactured products. In the Philippines, mungbean is planted as a dry land crop and, commonly, after lowland paddy rice. To some extent, it is intercropped with sugarcane and other slow growing crops. The total area planted in 1975 was 39,320 ha, with a total production of 21,617.8 t, or an average yield 550 kg/ha.

The low national average yields could be due to the traditional low management input given the crop, as welless to a host of biological factors associated with the use of low yielding . varieties, impure seeds, and the occurrence of insect pests and diseases.

#### OBJECTIVES OF THE BREEDING PROGRAM

Breeding objectives include the enlargement of our germplasm collection, and the identification from this collection of specific gene sources for resistance to major insect pests and diseases, improvement to plant morphology and plant type, and the adaptive potential for high yield under various cropping conditions. From this gene pool, our interdisciplinary team, through hybridization and selection, breeds varieties with desired traits. The specific objectives are discussed below.

High seed yield. The development of mungbean hybrid varieties with yield potentials of about 2 t/ha (about twice that of traditional varieties) can be accomplished primarily by increasing seed size and number of seeds/pod, improving standability and reducing seed losses at harvest due to pod shattering; and increasing uniformity in pod maturation and disease resistance. The cape de electronic and increasing uniformity in pod maturation and disease

One outstanding line selection, Pag-asa (CES 1D-21), was isolated from a cross between CES 87 and ML-5: Pag-asa is noted for its high seed yield, short stature, uprightness and non-lodging habits, earliness, uniform maturity of pods, and non-shattering tendency at marturity.

2. Resistance to disease, and insect pests ... Cercospora leaf spot (Cercospora canescens) and

powdery mildew (Erysiphs polygouni) are the most destructive mungbean diseases in the Philippines. Sources of resistance have been identified in Pag-asa for use in the breeding program.

We have identified 63 accessions immune to anthracnose, a highly destructive disease in Mindanao.

Our entomologists are now evaluating the germplasm collection to identify sources of resistance to: beanfly (Ophiomyia phaseoli tyron), bean aphid (Aphis oraccivora Koch), southern green stink bug (Nezara viridula Lin.), and bean weevil (Callosobruchus chinensis, Linn).

3. Earliness and greater uniformity in pod maturity. Maturity of less than 65 days is desirable. This provides greater flexibility in planting, increased cropping intensity, and fewer risks from environmental extremes. Uniformity in pod maturity will reduce labor costs by allowing one harvest and early removal of the crop.

Table 1.	(Mungbean) accessions at the Institute of
9 <b>5</b> 77	Plant Breeding; Philippines, 1976.

		antening and a 19 Source (19, 19	
		Ivery Coast	
Australia	95	Guatemala	4
Indonesia	89	Brazil	4
- <b>Taiwan</b> os ( - 5)	11 <b>186</b> 5 - Merc.	i de Madagascárare	6 -30 to te

the electric contraction of and then not short of short of the upland generally h

#### U.S.A. 70 Burma

#### Cevlon. France 26

Vietnam eeria 15 mond balfcondo asw. (12-61 830) or bus desurging enurate inde , blary base were cally induced epiphytotic conditions. Hong Kongomebre13 (miniationUnknowmens), sti132) o view

TOTAL 2057 Turkey -11 bab (nauncourse producerial) Joye Tayl emotioned

- 4. High seedling vigor and medium plant stature. To compete better with weeds during the early growth stages, varieties with high seedling the vigor enable rapid crop establishment. Such varieties also take advantage of residual moisture in the lowland paddy and withstand lodging.
- 5. Seedcoat color and seed quality. Although yellow varieties are preferred by most Filipinos, we have observed an association between yellow seedcoat color, reduced seed size, and susceptibility to leaf diseases. This relationship is now under investigation.
- 6. Adaptation to intensive cropping. We are identifying agronomic traits associated with adaptation to specific growing conditions for use in multiple cropping systems.

#### Germplasm Collection

At present we have accumulated 2057 mungbean accessions from local and international germplasm collections (Table 1).

Accessions of related species - Vigna mungo (39), V. umbellata (40), and V. angularis (21) are maintained in the collection not only for possible commerical production in the Philippines but also for interspecific crosses with mungbean. 94. J. 1 

#### SCREENING APPROACHES

where the second of the second st mono-cropping systems in upland and rice paddy; is conditions as well as mixed or intercropping with tall, slow growing crops, we have screened our germplasm collections and breeding materials as follows: ....

#### .... Upland monoculture

2

Iran a net for Strate over Korea at ber and the follows the traditional practice of land prepara-Thailand theory 73 st Peru state data and the Furrows are 0.50-0.75 m apart. Seeds are drilled in the furrow, covered lightly with soil, and later thinned to the desired population. Basal

Afganistan 66 States of the second states of the se are conducted. In the past, disease screening and selection were done under natural epiphytotic conditions. Lately, screening is under artifi-

1. 1.97

#### Lowland paddy cultivation

About 48% of the total rice areas in the Philippines is rainfed. Under this condition, only one crop of rice can be planted each year.

We screened our germplasm collection for types that would adapt to lowland paddy conditions after rice is harvested and before the next year's rice crop is transplanted.

Mungbean planted after rice harvest, usually at the end of the rainy season, is characterized by excess moisture at the seedling stage and drought towards flower-initiation stage. Our experimental cultivation is based on zero tillage and complete reliance on residual moisture. Seeds are dibbled into the ground at the base of the rice stubble.

walkaff to madanak Fertilizer is applied and the area is mulched with rice straw in order to conserve soil moisture and prevent volatilization of fertilizer during hot days. Bean yield among varieties rang-ed from 25-2525 kg/ha with an average of 808 kg/ ha. We indentified 27 high yielding accessions. The agronomic characters that were found to be essential in postrice cropping are:

- 1. rapid seedling establishment to take advantage of the residual moisture and improve competitiveness with weeds;
- 2. early maturity:
- 3. drought tolerance (varieties with deep, widespreading, and well-branched root systems have an advantage); and,

resistance to powdery mildew. 1.15 ۰, ۰

Conditions for mungbean planted before rice are characterized by excess water during the set of flowering to maturity period. The same cultural practices.are.followed.as.in.post-rice.screening except that mulching is dispensed with and spacing and population are modified. No tillage is practiced. Bean yield among varieties ranged from 30-3400 kg/ha with a mean of 833 kg/ha. Agronomic traits suited under this condition include:

- 1. early maturity;
- 2. moderate vegetative development and a sturdy stem (during the monsoonal rains to vegetate highly);

"4." to react to water-logging, and pornoes 5. resistance to Cercospora leaf spot 242

#### Mixed cropping

In mixed cropping or intercropping, mungbeans may be planted commerically in the space under coconut, rubber, oil palm trees, or between rows of sugarcane and other slow-growing crops. Under this condition, light is limiting and potential varieties are screened for shade-tolerance: We constructed an 8 ft high bamboo structure that reduces sunlight to the ground by about 40%. Mungbean planted under partial shade gave only 368 kg/ha compared to 1149 kg/ha in the open, or a reduction of 68%. The number of pods/ plant and seed size were greatly affected by shading. Powdery mildew was observed to be particularly bad under shade.

When grown as an intercrop with sugarcane, the average yield among accessions was about 455 kg/ha. We observed that shading was not a problem when mungbean was planted at the same time as sugarcane. However, competition for nutrients, water, and space may be important. Under this condition, shallow-rooted varieties may be advantageous and minimize competition with the main cropha Medium plant height, moderate vegetative } growth, and erect habit are likewise essential.

The high yields shown by a number of accessions in each growing condition offer possibilities for isolating varieties that are condition a specific. A strong interaction between varieties and conditions strengthens our position to select varieties for specific adaptation.

#### YIELD TESTING

All promising lines selected from the germplasm collection and those isolated from the breeding program are entered into preliminary yield trials. Selections from the preliminary and low solar radiation, mungbean tends trials conducted in 25-representative locations in the country. Evaluation of varietal perfor-3. High percentage of pod and seed setting mance in these advanced trials serve as the basis since flower abortion is excessive during a for recommendation to the Philippine Seed Board a structure of the rainy season; VMVP to order of the structure of or official release. SOONTORN DUANGPLOY is from the Department of Agronomy, Kasetsart University, Bangkok, Thailand

Breeding Mungbean for Thailand Conditions

1.11

Soontorn Duangploy

#### INTRODUCTION

answhil hit yen

In Thailand, mungbeans are grown in upland areas, as a main crop, intercrop, or in rotation with other crops; and in lowland paddies, right after the rice harvest in order to utilize all possible soil moisturered above bac , dsworp

With a rapid increase in domestic and export demand the price of mungbean has risen in recent years. Mungbean now produces greater economic returns than most main crops. This will bring about an incentive for the farmer to grow more mungbean as how craits a contract start a

forudited ones after configence of contest of othermal Recent mungbean adaptability trials, conducted in different parts of Thailand with introduced varieties and lines from AVRDC, have revealed the production problems discussed in this paper.

#### BREEDING FOR DISEASE RESISTANCE

season, and reduces yield up to 47%. The most severe disease during the hot, wet

Powdery mildew (Erysiphe polygoni) is another severe disease, expecially in the cold, dry season. It can also cause considerable damage during the hot, wet season.

Mungbean yellow mottle and mungbean yellow mosaic virus (MYMV) have not been reported. However, a yellow leaf disease (as the farmers call it) has occurred during the past 2 years in Rajaburi province. The disease symptoms are similar to those of MYMV. Dr. H.C. Phatak at the Department of Plant Pathology, Kasetsart University, used the grafting technique for retransmission, but could not produce any symptoms.

AVRDC sent a number of lines and segregating populations with resistance to these diseases to the Department of Agriculture, Ministry of Agriculture, and to the Agronomy Department, Kasetsart University. They are now being tested and screened for resistance at U-Thong Experiment Station and Suwan Farm.

228;

#### BREEDING FOR INSECT RESISTANCE

There are a number of insects attacking mungbean, but those causing noticeable damage are beanfly, pod borer, and pea weevil.

Beanfly (Ophiomyia phaseoli Tryon or Melanagromyzy sojae Zehntner) can kill up to 85% of the seedlings. Beanfly tolerance lines from AVRDC are now being tested at U-Thong Experiment Station and Suwan Farm.

Pod borer (*Heliothis sp.*) can also severely damage mungbean, but a source of resistance has not been reported.

Pea weevil (*Callosbruchus chinensis*) attacks mungbean in storage. A resistant variety to this pest has not been found in our mungbean collection. It is known among farmers that, when mungbean and black gram are kept in storage together, only the black gram avoids weevil damage. So, it would be worthwhile if we could transfer this character into mungbean. BREEDING FOR DESIRABLE AGRONOMIC//CHARACTERS #10A2 bos back are MADDATU2. T Uniformimaturity is cone (of the most/desire) able agronomic characters. Since most mungbean pods doinot ripen at the same time, 5-6 pickings are required during harvests with This means in-his creased production costs and labor problems. Now mungbean breeders are aiming at varieties which mature uniformly.

With the high demand and high price incentive, mungbean growing areas are increasing rapidly. Nationwide, mungbeans occupy land all year round in different cropping systems: intercropping, relaycropping, and crop rotation. Farmers plant mungbeans in various cropping systems not only to get the highest return, but also to maintain soil fertility, exploit the total environment effectively, stabilize the ecosystem, and increase biological control of pests. Breeders must develop mungbean varieties to fit into these cropping systems. Thus, early maturity is important to permit planting between 2 main season crops or to escape the shading effect of the taller and longer duration intercropped plants.



SADIKIN SOMAATMADJA and T. SUTARMAN are Head and Legume Breeder, and Assistant Mungbean Breeder, respectively, Central Research Institute for Agriculture (CRIA) Sukamandi, West Java, Indonesia

## Present Status of Mungbean Breeding in Indonesia

Sadikin Somaatmadja 8 T. Sutarman

Since the first PELITA (5-year development plan), the area planted annually to mungbeans averages 122,238 ha and ranks third among Indonesian food legumes. Mungbean production averages 58,727 tons annually, or 488 kg/ha - a very low yield (Table 1).

At the present time, the use of mungbean for food is better known than before World War II. Taste and lack of knowledge regarding preparation and use are among the causes of mungbean's slow expansion in Indonesia.

Area expansion for mungbean faces further difficulties. Harvesting procedures are impractical and tedious. The uneven maturation and shattering of the pods forces farmers to hand-pick the mature crop 3-5 times per harvest. Thus, in addition to high yield potential, even pod maturation and non-shattering characteristics should get priority in the breeding program in order to make mungbean more attractive to farmers.

#### VARIETAL DEVELOPMENT

£-1

Activities related to varietal development started in 1935 with the collection of local varieties, followed by yield comparison. Two varieties, Siwalik and Antaido were considered good yielders and recommended to farmers.

In 1964, 3 varieties were introduced from Sri Lanka, one of which, MI (I) Jala, gave high er yield with even pod maturation. This variety was registered as 116 and recommended to the farmers in 1965. A BPI mungbean, MG 50-10A, introduced from the Philippines in 1969, is also a high yielder with even pod maturation.

Varietal development was slow because breeding was not coordinated with that of other pulses and, up to 1972, the germplasm collection did not have enough varieties to serve as the base for a breeding and selection program.

#### GERMPLASM COLLECTION

Our germplasm collection now contains a total of 2327 accessions, of which 39 are *Vigna* mango. Most of these originated in India and the Philippines, and were received through AVRDC.

Year	Area	Production	Avg. yleld
	ha	-tons-	kg/ha
1969	87,962 <sup>00</sup>	40,518	101
1970	68,692	40,214	585
1971	104,431	52,900	507
1972	129,653	65,944	509
1973	155,721	70,762	454
1974	150,238	69,875	465
1975	134,762	60,632	458
1976	147,449	68,971	468
	CONTRACTOR OF		A

Table 1. Total mungbean area and production in Indonesia, 1969-1976 action to prove and

6. J. J.

indicated a negative correlation between yield dat and number of days to first flower (1):0

Research results from 19 elite cultivars at AVRDC

By grouping the accessions according to their first flowering, it appeared that most gave the first flowers between 28 and 33 d.a.s. It was observed that the time needed from the first flower to the first ripe pod not only differed among the accessions but also between the seasons.

Cultivar 129 showed its first flower at 31 d.a.s., and its first ripe pod at 49 and 52 d.a.s. in the wet and dry seasons, respectively It generally matures within 65 days in the wet season and within 60 days in the dry season. Taking this variety as standard, accessions should be selected which mature within this time period. This is very important in the existing cropping patterns which generally require short 5 duration cultivars of legumes crops. 191 **,** 171 **8**6

Besides the objectives of early uniform matu rity and high yield potential, crosses have been made to achieve new cultivars which are resistant to scab.

Crosses between Vigna radiata and Vigna mingo exhibited a total flower drop in the F1 generation The flower drop could only be prevented when the F<sub>1</sub> was back-crossed to Vigna radiata. These crosses were especially made in order to transfer the resistance to scab from Vigna mungo to Vigna radiata. 1934 - I

YIELD TRIALS

en 419 europa (61

algoodIn.the-wet season 1975-1976, selected lineso from 6 series of crosses were judged for yield/st plant.2. Eromothese, 4. series of crosses were (3195 selected having higher mean yields/plant (13.32 -14.99 (g) (; Lines having yields higher than the 20% mean yield/plant of the cross concerned were multiplied to provide seeds for preliminary yield trials. 198

HE Yield trials were conducted with promising cultivars from the germplasm collection and also with cultivars received from the International Mungbean Nursery. These cultivars were compared with 116.

The 1975 and 1976 dry season yield trials, conducted in Cikeumeuh, Citayam, Muneng, and Mojosari substations indicated the presence of promising cultivars. Table 3 shows results from these trials with TM (Thailand mungbean) and Philippine cultivars in Muneng and Mojosari substations.

#### SCREENING AND HYBRIDIZATION

Same are

A CONTRACT Street 1. 191 Accessions Sents to CRIA Sukamandi in 1974 and were screened for yield components and maturation (Table 2).

1.01 1 Table 2. Summary of yield components and maturity for 876 mungbean varieties at CRIA Sukamandi (wet season 1975-76, and dry season 1976); Indonesia.

Characters	Mark, stonall rokun • Wet:season range M. 2001Y - Fallow	Drysseason range
	errandy (birther of)	A We want to
Seeds/pod (no.)	sofs 4/- 17 ber 1	6: - 17:
1000 seed weight (g)	17.7- 72.0 105	√6 692060 16:5-993.0
Plant height (cm)		14:
First flower (d.a.s.	iev (secondaria) )y <b>22</b> c+>50,d1 of s & Jee4 %e toesterr	25 43.
First ripe pod (d.a.		

<sup>*a*</sup>CRIA Sukamandi: Longitude: 107<sup>0</sup>19'E; Latitude: 6'20'S. Elevation: 15.96 m a.s.l.

In most mungbean cultivars, the excessive abscission of flower buds and premature pods is inherent, suggesting that a high number of flowers and pods/plant are important characters in the development of high yielding lines.

2	ng dry season; Indonesia,
্ৰেন্দ্ৰ হাজনিয় হৈ জিলা হয়। নামত Cultivar এলাই জিলালে জেলা পাৰিল কলা কলা কলা জালা	Yield <u>Mungeng</u> <u>Mojosari</u>
7794420 F Stor 11 6 B A	kg/ha
TM:R: 725 Nev Str. Jackets	937** 1407**
55-589 92 34 589 593000 1 15 5000 5000 €	887* 1215
) - <b>建筑业内部</b> 上内1 - 2013年 月日 -	erne (* 1975) som en
distriction weath	1.5. 1948 (1.5. 1996) 0 (1.5. 1997) 0 (1.5. 1997) 1275 (1.5. 1994)
423 (RP, local var. 178),	911** 1622**
A20 (NF) IDEAL VAL. 1707	1007 (***********************************
438 (RP, Dan HO KTEN PH	
467 (RP, CES 78; 366)	1382* 1. 1982* 1. 1982* 1. 1982* 1. 1982* 1. 1982* 1. 1982* 1. 1982* 1. 1982* 1. 1982* 1. 1982* 1. 1982* 1. 198
468 (RP, CES 87; 367	908* 1354
129 (RP, MG 50-10A)	
116 (RP, MI (I) Jala	600

#### HEAT OF GROOM AN

#### PESTS AND DISEASES

The most important pest is beanfly (Agromyza phaseoli), which attacks the seedlings, often causing yield reduction ranging from 10-90% (1).

In screening tests carried out in Bogor in September, 1975 and November, 1976, the percentage of dead plants/cultivar ranged from 8-93%, whereas the infestation ranged from 78-100% (4). Sixteen cultivars had average numbers of dead plants action lower than 20%. Among them, cultivars 24, 116, 436, and 475 showed less than 10% dead plants.

commonly found in the farmers' crop as well as in the substation fields. Scab caused by *Elsinoe iwatas* Kajiwara and Mukelar, was first found in Cikeumeuh experiment station in 1955 and called by the "leafcurl" disease of Until 1974, it was considered to be caused by a virus; however, the casual organism is now known to be the *Elsinos* (3) The rust disease, *Uromyces apendiculatus*, usually occurs in the wet season crop. The mungbean mosai virus is also found in Indonesia (2).

During 3 consecutive seasons beginning with the wet season 1974-1975, 100 mungbean cultivars were screened for resistance to scab and *Cercospora* leafspot in Muara, Cikeumeuh, Muneng, and Genteng substations.

For comparison, Vigna mungo 67 was used as resistant and 129 as susceptible checks. Among the cultivars tested, 18 consistently showed resistance to scab, and 23 to Ceroospora leaf spot. Out of the these, 15 cultivars were consistently resistant to both diseases.

#### NUTRITIONAL VALUE

The nutritional value of mungbean for supplementing a rice diet is in supplying protein, iron, vitamins  $B_1$  and  $B_2$ , and niacin (1). The average protein content of mungbean is 22.7%. The protein content of 129 is 21.66%. The protein analysis of 59 breeding lines and cultivars carried out by the Department of Physiology, CRIA, Bogor, indicated that crude protein varied from 21-30% with the mean of 25.30%. Thirty-three exceded this figure, and 24 exceeded 26%.

#### **REFERENCES CITED**

- 1. AVRDC Mungbean Report, AVRDC Shanhua, Taiwan, Republic of China, 1975.
- 2. Hamid, A., et. al. Virus Mosaic Kacang hijau di Indonesia. Kongres nasional ke IV PFJ. Gambung Bandung. Dec 20-21,9:1976.
- Kajiwara, T. and A. Mukelar. MungbeansScabe caused by *Elsinos* in Indonesia. Contr. CRIA, Bogor P. No. 23, 1977. Science of Applemented Col
- Tengkano, W. and D. Sukarna. Screening of mungbean (*Ph. radiatus*) varieties for resistance to the beanfly (*Agromyza phaseoli* coq). Department of Pest and Disease. CRIA, Bogor, Indonesia, 1976.

M.C. Amirshahi is from the College of Agriculture, University of Teheran, Karaj, Iran

## mungbean Breeding, Production, and Utilization in Iran

M. C. Amirshahi

Mungbean ranks fifth among the important pulses produced in Iran. From over 200,000 ha of land under food legumes (excluding soybean), between 25,000 and 30,000 ha is under mungbean production.

The average yield varies between 300-800 kg/ha in different regions and in different years The yield of some of the selected and newly released cultivars in experimental fields in some

Mungbean in Iran is cultivated on the central plateau, and in the southeast and southwest parts of the country, usually as a side crop. Seldom does one find a very large field, except on cooperative farms or at the newly established agro-industrial farms.

Mungbean with high protein content is used in the daily diet of many people, particularly the low-income people who use mungbean mixed with green vegetables or rice.

Mungbean breeding and development started with the pulse project in 1964. The first step was to collect different varieties and populations of the domestic cultivated types. Now we have a the germplasm collection of over 850 accessions selected from domestic and foreign sources.

The collected materials have been carefully studied and evaluated, and selection of promising accessions has so far produced 3 varieties for release to farmers. The progenies of the hybrid material received from AVRDC, and the progenies of crosses made between domestic varieties, are tested and selected in preliminary yield trials conducted on the Agricultural College experimental farm at Karaj. In these trials, yields ranged between 84-1146, 533-1342, and 939-1665 kg/ha for 1971, 1972, and 1973, respectively. The mean yields for these years were 553, 987, and 1225 kg/ha, with accessions 11089 and 10257 from Iran, and 10307 from the USA, ranking highest for each respective year. . at star

The best yielding lines from the preliminary trials are tested and selected in advanced yield trials conducted on experimental and college farms in all of Iran's important mungbean growing regions (Table 1). Following these trials, seeds produced by the pulse project will be increased and distributed to farmers by agencies of the Ministry of Agriculture. In 1973, we joined the International Mungbean Nursery and received seeds from Columbia,

Missouri ; and later from AVRDCape, The results of these yield trials are shown in Table 2. sou

233 \$

Table	1.
·, ·	

Advanced uniform yield trial; Iran, 1976.

Surveyable is from the Callege of Window T. B. & rober warned half - ranges & in

		1				A-96-110-2401	<u>4 46 1/44 2</u>		non) -
Source	Karaj	<u>1974</u> Gorgan	Tabriz	Karaj	1975 Dezful	Zarghan	Karaj	1976 Dezful	Meshed
- Y				k	g/ha			*******	
U.S.A.	766	1810	550	1105	999	531	816 (Partow)	1542	2168
China	γ <sup>C1</sup> 733	11111111	3 560.	dp1302	1016	512	1146	1601	2545
India	652	2908	600	<sup>*</sup> 1324	1042	638	1450	1421	2310
11 Iran (110)	633	3052	×590	1738					0005
Iran	533	3052	590	1738	1053	378		1533	2825
<sup>al</sup> India <sup>M</sup>	441	3148	450	1579	1134	412	948 (Gohar)	1421	2200
U.S.A.							1110	2425	
India							1005	3123	
India							881	1065	
India							574	1763	
							1112	2195	
	U.S.A. China Julia Julia Julia Iran Windia U.S.A. India	U.S.A. 766 China India India Iran S33 Tran Tran S33 Tran S33 Tran Tran S33 Tran Tran Tran S33 Tran Tran Tran Tran Tran Tran Tran Tran	Source         1974 Karaj           U.S.A.         766         1810           China         733         2832           India         652         2908           Iran         633         3052           Jondia         441         3148           U.S.A.         India         141           India         110         110	Source         1974 Karaj         Gorgan         Tabriz           U.S.A.         766         1810         550           China         733         2832         560           Olive         652         2908         600           Iran         652         2908         600           Iran         633         3052         590           Iran         533         3052         590           Jona         633         3052         590           Jran         633         3052         590           Jran         533         3052         590           Jona         533         3052         590           Jona         533         3052         590           Jona         441         3148         450           U.S.A.         India         India           India         India         India	Source         1974 Karaj         Gorgan         Tabriz         Karaj           U.S.A.         766         1810         550         1105           China         733         2832         560         1302           IOUSULO         733         2832         560         1302           IOUSULO         652         2908         600         1324           India         652         2908         600         1324           Iran         633         3052         590         1738           Iran         533         3052         590         1738           'India         441         3148         450         1579           U.S.A.         India         India         India           India         1         3148         450         1579	Source         1974         1975           Karaj         Gorgan         Tabriz         Karaj         Dezful           Karaj         Gorgan         Tabriz         Karaj         Dezful           U.S.A.         766         1810         550         1105         999           China         733         2832         560         1302         1016           India         652         2908         600         1324         1042           India         652         2908         600         1324         1042           Iran         633         3052         590         1738         1053           India         441         3148         450         1579         1134           U.S.A.         India         India         India         India         India	Source         1974 Karaj         1974 Gorgan         Tabriz         Karaj         Dezful         Zarghan           U.S.A.         766         1810         550         1105         999         531           China         733         2832         560         1302         1016         512           India         652         2908         600         1324         1042         638           Iran         633         3052         590         1738         1053         378           Iran         633         3052         590         1738         1053         378           Jandia         441         3148         450         1579         1134         412           U.S.A.         India         India         India         India         India	Source         1974         1975           Karaj         Gorgan         Tabriz         Karaj         Dezful         Zarghan         Karaj           U.S.A.         766         1810         550         1105         999         531         816 (Partow)           China         733         2832         560         1302         1016         512         1146           India         652         2908         600         1324         1042         638         1450           Iran         653         3052         590         1738         1053         378         614           Mehr)         633         3052         590         1738         1053         378         614           Mehr)         11134         412         948         (Gohar)         948         (Gohar)           U.S.A.         1110         1110         11005         1110         1110         1005           India         441         3148         450         1579         1134         412         948           (Gohar)         1110         1005         1110         1005         1110           India         881         574         574	Source         1974         1975         1976           Karaj         Gorgan         Tabriz         Karaj         Dezful         Zarghan         Karaj         Dezful           U.S.A.         766         1810         550         1105         999         531         816 (Partow)         1542 (Partow)           China         733         2832         560         1302         1016         512         1146         1601           India         652         2908         600         1324         1042         638         1450         1421           Iran         633         3052         590         1738         1053         378         614         1533           Iran         633         3052         590         1738         1053         378         614         1533           Iran         633         3052         590         1738         1053         378         614         1533           Man         441         3148         450         1579         1134         412         948         1421           U.S.A.         1100         2425         1005         3123         1005         3123           India

desirable characteristics as well as yield.

to diseases caused by nematodes, fungi, and viruses are also carried out at the College of Agriculture. Different varieties have shown different degrees of tolerance to the nematode Veloidogyne. In certain parts of the country this nematode is an important cause of yield preduction in mungbean and in other food legumes. Application of nematoxides is very effective for a contract of

reducing the number of nematodes in mungbean a strain the doctor ie esti strand as a state of the 6 Second to 19 an airte s) Monarch group stating a space like scale of inservations as found at the state of the state o

the seedling blight caused by Rhizoatonia solani. Mungbean varieties react differently toward this agent have not 10 disease. On the college farm, infestation varies between 4-57%. To test the effects of Simultaneously with the breeding program fungicides, an experiment with 16 different studies, experiments for finding the best chemicals was carried out. The mungbean planting time, density, and fertilizer applica varieties were planted in artificially infested tions were also conducted. The best planting soil and the seeds were treated with the chemi-cals. The results showed that fungicides like example, for the Karai region where the col terracion this bendarodo terraclor, thiabendazede, and pexon were very effective in controling the disease compared to the first week of June, and the best plant the check. States and Jacob and Alary 2000 density is 250,000 plants/ha. The fertilizeration

The main problem in these trials is the Mungbean in Iran is very seriously infected. fluctuation of yield in different years and in different locations. This makes the final is very closely related to Bean Common Mosaic Virus selection of varieties from the yield standpoint (BCMV) and tests are conducted with isolates of very difficult and we must consider other desirable characteristics as well as yield. Studies for finding sources of resistance diseases caused by nematodes, fungi, and mungbean breeding program. A few of these lines are:

<u>Variety</u>	Source
10005	USA
10707 BARD 1	in die Iran <sup>a</sup> ette
1990 10757. C. D.S. and	in Iran i
apprei10783 6ab ., 1459	
10827, restance -	
(e.e. 10855)	
10925	
10914	Iran

Simultaneously with the breeding program example, for the Karaj region where the colleg farm is located, the best planting date is about

Variety	1973	1974	1975	1976	Variety	1973 · · ·	1974 1974	1975	1976 (1980) 1976 (1976) 1976 (1976) 1976 (1976) 1976 (1976)
4	97	1350	1617	307	409	157	1623	1295	-
11	111	1217	1053	251	411	165	1022	1368	-
15	94	750	1308	-	416	77	742	-	-
76	84	617	675	259	467 Ye	068-	-	1078	264
90	(1 <b>114</b> 0)	15 958US	1405	eter <b>S</b> alah	475	-	1090	1620	-
118	104	1200	1833	-	531	143	1217	1083	-
174	78	1275	-	-	533	98	642	1487	234
174	118	1218	-	-	543	52	812		-
194	113	1442	-	-	530	215	1778	1287	580
232	-	-	1450	248	1132	-	1552	1407	405
304	65	1433	1367	493	1133	-	1327	1540	603
317	-	1050	972	345	1134	-	1113	1397	-
333	-	833	1332	390	1135	-	1068	1528	山子 転行
350	64	862	995	298	1136	-	393	1060	
325	-	ligi santas i jina Internat <del>≣i</del> g	1603	367	1845	an sy taise. An sy taise	-	947	310
374	128	767	1540	402	2069	n n H <u>a</u> lais Stait	i kan sin Panggori kan	633	197 <sup>1</sup>
394	-	-	923	90	2070			1150	314
408	85	1055	200 <u>5</u> - 4		1956	na san	to the s	1033	2011 4 <b>111</b> 12 100 - 177 (14

Performance of 2nd, 3rd, and 4th IMN's; Iran, 1976.

Table 2.

experiments show that all the released varieties are producing high yielding, disease resistant, good a respond to phosphate, using 150-225 kg/hatriple and varieties has raised the yield an average 9%. The total protein content of all the promising varieties in the yield trials was measured and varies from 18.40-21.81%.

in our future program

To summarize, the work for breeding and



SHOSHIN KONNO and TOMOAKI NARIKAWA are from the National Institute of Agricultural Sciences, Kitamoto, Saitomo, Japan; and the Hokkaido Prefectural Tokachi Agricultural Experiment Station, Memuro, (asai. Japan. respectively.

## RecentorStudies and Problems on Breeding and Cultivation of Adzuki bean in Japan

Shoshin Konno & Tomoaki Narikawa

#### PRODUCTION AND CONSUMPTION

Mungbean production in Japan is very small. In 1957, 277 ha in cultivated area produced 260 t in total production (950 kg/ha average yield). After that, it decreased year by year to about 130 ha and 130 t in 1965. We have no recent statistical data because the small production does not warrant a survey. Presumably, current planting is about 100 ha yielding 100 t or less. Almost all the mungbean consumed in Japan is imported from Thailand and Burma. This currently amounts to 40,000 t/yr, and is mostly consumed as bean sprouts (Table 1).

On the other hand, adzuki bean, an important legume in Hokkaido district of northern Japan, is similar to mungbean in growth habits, plant shape, ripening process, as well as in the seed components. The planted area and production of adzuki bean is very unstable from year to year depending on cool weather damage and fluctuations of the market price. It is cultivated on about 100,000 ha producing 140,000 t with 1.4 t/ha average yield in a normal year. About 20,000 - 30,000 t of adzuki beans are imported/yr, mostly from mainland China (Table 2). They are used mainly for making "ann" (bean paste for confection) (85%) and as boiled beans (5.8%).

## BREEDING

Breeging of adzuki beans in Japan was started in 1894 with varietal yield trials at the Imperial and the Hokkaido Prefectural Agricultural Experiment Stations. Since 1935, breeding has also been conducted at branches of the Akita (Odate), Ibaraki (Ishioka), and Kumamoto (Aso) Prefectural Agricultural Experiment Stations with a government subsidy for breeding varieties having early maturity, high yield, good quality, and resistance to virus. But this breeding program was discontinued about 15 years later.

In 1973, Hokkaido Prefectural Tokachi Agricultural Experiment Station was designated as the adzuki bean breeding center by the government to breed varieties with early maturity, high yield, and resistance to cool weather damage and brown stem rot.

236;

## Table 1. Mungbean imports; Japan, 1965-1975.<sup>a</sup>

Year	Quantity	Value <sup>b</sup>	<b>.</b>	
	(t)	(qg)	(US\$)	
1965	33,083	21	6.45	° (.)
1966	28,954		4.81	
1967 <sup>:</sup>	37,215	11	5.54	۲
1968	35,350		6.55	
1969	33,510	. :-	7.11	
1970	36,770		7.30	
1971	39,651		6.67	
1972	37,994		6.21	
1973	51,419		10.30	
1974	39,474		10.98	
1975	40,185		12.81	

<sup>a</sup>Ministry of Agriculture and Forestry, Japan. <sup>b</sup>In million US\$ calculated at 308=US\$1.00 (1975).

#### Cool weather resistance

Cool weather at the early growth stages, retards vegetative growth, which in turn, delays flowering and reduces the number of flowers. The flowering stage is most susceptible to cool weather damage, which reduces pod number 11-20% and the average number of seeds/pod, 40-85%. If adzuki bean is subjected to cool weather at the ripening stage, maturity is delayed and the cropcannot mature before the first frost in autumn (5,6,8).

A test method for cool weather resistance subjects the progeny in early generation to a day temperature of  $15^{\circ}$  and  $12^{\circ}$ C at night, during 10 days after the first flowering (3).

#### Brown stem rot

Brown stem rot (*Cephalosporium gregatum* Allington and Chamberlain), a soil-born disease, has increased at Hokkaido in recent years. The fungus invades the vascular bundles in the roots and then climbs up to the stems and petioles turning the vascular bundles brown. The plant begins to wilt from about the end of flowering (middle-late Aug), followed by drying and defoliation resulting in serious yield losses (1,3).

#### Viruses and nematodes

Virus diseases and cyst nematodes are also important pests for adzuki bean cultivation in Japan. But we have found no resistant varieties. Crossing adzuki bean with mungbean which is resistant to nematodes has been tested (9,10).

#### GERMPLASM COLLECTION

varieties are preserved in Japan (Table 3).

237

Table 2. Production and imports of adzuki beans in Japan, 1965-1975.<sup>a</sup>

Year	Plant area	Average yield	Production	Imports
	N. N. ERE-Fohave-First is ma	www.ce t/ha pybe	war is the termore the first	िऽ्वश <b>त्त्व</b> र्ण्ड <b>र</b> ेषच्
	exempter nn ( απ) τα`π+ετ καλβ	3、10~17~19月1日。 19月1日:19月1日	in the less less partiants	23.833
1965 GORU - E	108 <b>,400</b> (44, 1)		92,800	13 10 <b>13571</b> 4
1966	122,400	0;76	92,800 ***********************************	1 101714 1 10171
1967	v al. 36 <b>112,600</b> at ac. 54	1.28	143,600	35,3/1
1000	101 000	5	114,300	27 <b>,318</b>
1968		131 244 24 24 20 <u>-</u>	95,500	26,781
1969	<b></b>	(g) (d) C'C (s) <b>1 + V</b> ™		
1970		Serves av 1 <b>121</b> Serves av 1895	Bister 6000 (00 red te or in 1 from the anddle of	AT DEPARTS
1071	99,600	N. 11 10.78 VI	rapeds perand/////uursoc/ol	)
1.571	100 100		S ban awa <b>1553300</b> 14 ar s sentes s angladana Dia s	40,776
1972	108,100 Wight to 199-9768 Dec 6		orean National 1999 ( 1988) (ngs <b>144,100</b> (no. 1	30,816
1973	The Shiw 101,800 Cl. 1985.	이는 영업은 (제품방법은	129,400 Ver 1	CE 601 10 693
1974	troutes 1 93,500 and the start	- 16.2001 49 <b>1938</b>	— program astrict ()] 1966—1	36年,1863(6)月15日
1075 AND A 201	1. Jangor 76,300 Supresio i		ADB 88,400 1 . 11	302863 G <b>1,9 4 6</b>
анан аралан 1919 - Аран Саран Саран (тр. 1917) 1919 - Алан Саран (тр. 1917)	s that does and the reader	is million habor habor	northeast and anti-	

"Ministry of Agriculture and Forestry, Japan 200

Table 3.	Major azuki	bean varieti	es in	Japan, 1977.
3924 A 44.6 6	البالية بهدفان الأفات فيتمع ففقيا	12-1 - V20 0 0 0 0 0 0 0 0 0 0 0	(4) 4 - 192	(1992) - 1 (1985) 1 (1993)
	One Same Sugar			en an an in a second and a second

Variety	tit edit broten truten t Origin (oct to) bodton test /	<u>year</u>	lease Subay place (224)	Plant heigh (cm)	Alexan Maturity to at Tokachi	Seedistze .g/100 seed
Chagara wase	Selected from a local var.	1914	Nat'l Hokkáido Agr. Exp. <u>Sta</u> .	28	Mid-Sept.	<b>128</b>
Wasetairyu 1 Masagang January I.	Pure line select. from Wasedairyu	1930	Tokachi Agr. Exp. Sta. age	35	M-L-Sept.	177
Takara shozu	Local var.	1959	II A	42	· •	130
Hirkari, shozu	Chagara wase x Wasetairyu 1	1964	H	45	L-Sept.	129
Iwate Dainagon	Pure line select. from local var.	1965	Iwate Pref. Agr. Expt. Sta.	64	L-Sept. (at Iwate)	170
Akatsuki dainagon	Noto shozu x Wasetairyu 1	1970	Tokachi Agr. Exp. Sta.	40	L-Sept.	189
Kotobuki shozu	and the second	1971	Hokkaido Centr. Agr. Expt. Sta.	39	M-L-Sept.	149
Sakae' shozu	(Chagara wase x Wasetairvu 1)Fe x	1973	Tokachi Agr. Exp. Sta.	48	и	132
Akane dainagon	Noto shozu x Wasetairyu 1	1974	11 11	41	n	184
Hayate shozu	Takara shozu x Buchi shoryu key 1	1976	u <u>1</u>	38	M-Sept.	114

Active germplasm collection is urgently needed to find parents for breeding pest resistant varieties and improving agronomical characteristics (number of pods, seed size, plant type, leaflet shape, and photosynthetic capacity).

#### CULTIVATION

DES. #3

Adzuki bean is planted in middle or late May and is harvested from the middle of September to early October. Planting density is normally about 60 cm between rows and 20 cm between hills. Each hill contains 2 plants (160,000 plants/ha). Fertilizer application is 20-30 kg/ha N, 80-120 kg/ha  $P_{2}O_{5}$ , 70-100 kg/ha K<sub>2</sub>O, 30-40 kg/ha MgO, and 10 t/ha compost. Herbicides are common. Intertillage is conducted 3-4 times, and fields are hand-weeded twice. Behavior at flowering and ripening are very important characteristics for adzuki bean cultivation. Tasaki (11) classified about 100 varieties in Japan into summer type  $(S_1, S_2)$ , middle type  $(M_3, M_4)$ , and autumn type  $(A_5, A_6, A_7)$ , depending on their time of first flowering. Kawahara (2) classified 190 varieties into 19 ecotypes based on their number of days to first flowering and the ripening period (also see 4). Varieties with early maturity were shown to be less photosensitive to daylength than varieties with late maturity (7,12).

Absorption and movement of major inorganic nutrient elements in the growing processes of adzuki bean were studied by Yamauchi (14). The development of leaves at definite stages and the seasonal changes of nitrogen, phosphorus, and potassium content within each leaf were also examined in detail (15). The average adzuki bean yield in Japan is about 1.4 t/ha, but skillful farmers are yielding more than 3 t/ha in normal years, and no less than 2 t/ha even in years with cool summers. From observation, these farmers: (a) use a rational crop rotation system, (b) apply organic matter or compost, (c) understanding the characteristics of the variety, (d) make sure of good seeds and a reasonable stand, and (e) carry out thorough pest control.

To increase adzuki bean yield, further fundamental studies on resistance to cool weather damage, and location-specific growth analysis of promising varieties is desired. Additional problems are associated with weeding, harvesting, and drying. Because every field crop, including adzuki bean, is always cultivated in a crop rotation system, experiments designed to solve these problems must take crop management into account.

REFERENCES CITED (all references are in Japanese)

- 1. Akai, J., et al. On the damage of brown stem rot of adzuki bean in the Tokachi area. Ann. Phytopath. Soc. Japan, 37(1971):168.
- Kawahara, E. Studies on the adzuki bean varieties in Japan. I. On the ecotypes of varieties (English). Bull. Natl. Tohoku Agr. Exp. Sta. 15(1959):53-66.
- Narikawa, T., et al. Studies on the test method for cool weather resistance in legumes. Hoku No. 37(1970)12:41-45.
- 4. Varietal ecology of adzuki bean. <u>In</u> Legume F59-69. Nosan Gyoson Bunka Kyokai, Tokyo, 1976.
- 5. Nomura, N. Effect of low temperature on the

growth, flowering and ripening of adzuki bean (preliminary report), Hoku 31(1964)4:1-3.

- 6. Effect of low temperatures on adzuki bean. I. Proc. Crop Sci. Soc. Japan. 34(1965):350.
- 7. Varietal differences on responses to short day on adzuki bean, kidney bean, and pea. Hoku 32(1966)7:7-11.
- Effect of low temperatures on adzuki bean. II. Proc. Crop Sci. Soc. Japan. 38(1969):192.
- Sawa, M. Interspecific crossing of adzuki bean and mungbean I. Jap. J. Breeding, 23(1973):61-66.
- Interspecific crossing of adzuki bean and mungbean. II. Jap. J. Breeding, 24(1974):282-286.
- 11. Tasaki, J. On the ecological classification of the varieties of adzuki beans. Proc. Crop Sci. Soc. Japan, 25(1957):244.
- 12. Studies of varietal differences on response to photoperiod use for the classification of varieties in adzuki beans. (*Phaseolus angularis*, W. F. Wight). Proc. Crop Sci. Soc. Japan, 34(1965):14-19.
- Tsuchiya, T., et al. Progress of browing in vascular bundle of adzuki bean plants infected with brown stem rot. Ann. Phytopath. Soc. Japan. 37(1971):409.
- 14. Yamauchi, M. Studies on the inorganic nutrients of the adzuki bean plant. I., Bull., Hokkaido Prefect. Agr. Exp. Sta. 13(1964a): 91-98.
- 15. Studies on the inorganic so on utrients of the adzuki bean plant. II., Bull. Hokkaido Prefect. Agr. Exp. Sta. 14(1964b): 68-79.

CHANG-SOON AHN and RICHARD W. HARTMANN are from the Department of Horticulture. College of Agriculture, Chonnam National University, Kwangju, Korea; and, the Department of Horticulture, University of Hawaii, Honolulu, Hawait, USA, respectively.

## interspecific mybrialization Among Four Species of The Genus Vigna Savi

Chang-Soon Ahn & Richard W. Hartmann

1 Acres 1

#### INTRODUCTION

polit;

gase Interspecific hybridization has played an important role in the evolution of flowering plants in nature (1, 10,16,18). Experimental hybridization is used to study the nature of isolating mechanisms operating between species and to study phylogenetic relationships. In plant breeding, interspecific hybridization has been used when desired characters are not found in the range of variation already present in the species. Other advantages of interspecific hybridization could be the possibility of producing hybrids with higher mutation rates or increased environmental adaptiveness (17), or combinations of new characters not present in either parental species (9,12). Therefore, interspecific hybridization is a promising tool by which a plant breeder can create genetic diversity.

The 4 species of oriental beans, Vigna radiata (L.) Wilzcek (mungbean), V. mungo (L.) Hepper (urd or black gram), *V. umbellata* (Thunb.) Ohwi and Ohashi (rice bean), and *V. angu-laris* (Willd.) Ohwi and Ohashi (adzuki bean), are major pulse crops in a large part of Asia and eastern Africa.

The purpose of this study is to determine the nature of reproductive barriers existing between these 4 species, and to assess the possibility of overcoming the barriers, which would allow the exploitation of germplasm resources beyond individual species boundaries in breeding this group of valuable beans. 

#### MATERIALS AND METHODS

Three mungbean lines (U.S.P.I. 200840, 207504, 377231) and 2 lines each of adzuki bean (175240, 237689), black gram (174907, 208462), and rice bean (176369, 322571) were used as parents. Controlled pollinations of 20-50 flowers in all possible combinations with these 9 lines were made.

All crosses were made in the greenhouse from 9-11 a.m. during winter. We used a modification of Boling's mungbean hybridization technique (4).

Pollen fertility was estimated from the percentage of pollen grains that were stained uniformly by 0.5% cotton blue in lactophenol.

For cytological observations, flower buds were collected from 5-7 p.m., and fixed in a

modified Carno-'s fixative of 6 parts chloroform<sub>6</sub>3 3 parts absolute ethanol, and 1 part glacial acetic acid (5). Anthers from the buds kept in the fixative for more than one week were squashed in 1% acetocarmine and mounted with Hoyer's mounting medium following the Beek's Permanent Squash Method (2).

An attempt to induce amphidiploidy was made by treating the cuttings with colchicine (15).

#### RESULTS AND DISCUSSION

#### Interspecific pollinatio

In controlled selfings and inter-line crosses within species, there was a highly significant difference in pod set among species, but the differences between lines as receptor or pollinator were not significant except for the rice bean. The average pod set was 23.0% in adzuki bean, 31.8% in black gram, 61.4% in mungbean, and 44.7% in rice bean. As pistillate parent, 322517 had a higher percentage of pod set (68.8%) than 276369 (26.7%), but there was no difference between these 2 lines as pollinators. Pods that set also reached maturity.

The results imply that female and male reproductive systems function normally and that there are no post-fertilization obstacles to normal seed development in these 4 species.

#### Crosses between adzuki and black gram

In crosses of adzuki bean X black gram, 7.5% of the flowers crossed set pods. There was a significant difference in pod set on 2 lines of adzuki bean, but no significant differences between the 2 black gram pollinators. Much slower growing than in open-pollinated crosses, pods barely reached 2.5 cm before shedding 12 days after pollination. From 6 embryos cultured, only 2 etiolated seedlings developed which then died, and another formed only roots and callus.

The crosses of black gram X adzuki bean, with an average of 18.2% pod set, showed no difference bet een the 2 black gram lines or between the 2 adzuki bean pollinators. Pod growth was slightly retarded, and abortion usually occurred between 2-4 wks after pollination. Out of 19 embryos cultured at various ages between 13-26 days, only 7 grew into normal-appearing seedlings, 2 showed poor embryonic growth with callus, and 2 formed black callus only. The green normal-appearing seedlings started to show signs of wilting 1-3 wks after transplanting, and eventually died. Poor root system development was suspected as the primary cause of seedling mortality. Because of the failure of hybrids to grow, the these 2% species are assumed to be the most distantly related of the 4. Crosses between black gram and rice bean

When the rice bean was used as female only, 4 pods out of 175 (2.3%) set. Pods grew very slowly and wilted 3 wks after pollination. From this cross, one embryo from an 8-day old green pod and 5 embryos from a 16-day wilting pod were cultured. Of these, only 3 formed callus without embryonic development.

internation and

This cross is not likely to be successful, because of a strong barrier to fertilization as well as complete embryo abortion.

When black gram was used as the female, 69, pods (43.1%) set from 160 flowers pollinated. No difference in pod set on 2 lines of black gram was noticed, but the differential effect of rice bean pollinators was clearly shown. The hybrid pods developed normally, reached maturity, and contained some full-sized seeds which were slightly crinkled. When these seeds were soaked in water, they appeared normal but the cotyledons were highly distorted and the embryonic axes were poorly developed. Fourteen embryos taken from 10-14-day old green pods, and 20 embryos from mature pods were cultured. Nine apparently good seedlings were obtained; 3 from young pods and 6 from mature pods. Of the 9 apparently good seedlings, 7 died during early seedling stages and only 2 very weak dwarf plants from the 208462 (black gram) X 276369 (rice bean) cross survived with arrested growth for more than 3 months. They died before flowering. . . . . . . .

Biswas and Dana (3) reported that they produced sterile hybrids by culturing embryonic axes of mature seeds from a certain black gram X rice bean cross. The hybrid plants, which were weak and stunted in growth during the winter became vigorous in the summer. Therefore, encouraging vegetative growth and trying other parental lines might effectively secure the hybrid plants up to flowering stage.

#### Crosses between adzuki bean and mungbean

When adzuki bean was used as the female parent, there was a significant difference in pod set between adzuki bean lines: 175240 set 33 out of 105 (31.4%), and 237659 set only 7 pods of 106 (6.7%). The difference between the mungbean pollen parents was not significant. Pod growth ceased in approximately 10 days when pod length reached 1.5-2.0 cm. Pods remained green for as long as 3 wks without further growth. Embryos barely reached the heart shape stage before degeneration. Eleven embryos or whole ovules 7-21 days old were cultured. Of these, only one embryo developed into an etiolated seedling which soon died; another embryo formed on 1 yas callus. Embryos or ovules older than 10 days did not show any growth. Therefore, embryo abortion must precede the suspension of pod growth which usually occurs around 10 days after a pollination.

李词编制的 考虑的 and books only only only and

When mungbean was used as the pistillate that parent, pod set was significantly low on line 200840 (11.3%) compared to approximately 30% on the other 2 lines. Differences between the adzuki bean pollen parents did not appear. Pods grew slowly and usually shed in 1-3 wks after pollination. Embryos older than 1 wk were fairly large and appeared normal. Cultures of 26 embryos 9-19 days old produced 12 seedlings, of which 2 were etiolated and soon died, and the rest were apparently normal. During the early seedling stage 8 seedlings with poor roots died, but 2 hybrid plants reached flowering stage. These 2 hybrid plants were cultured from 19-day old embryos taken from a wilting pod from 377231 (mungbean) X 175240 (adzuki bean). Thus, embryo abortion in the mungbean x adzuki bean cross is apparently delayed until the pod collapses, and hybrids can be secured by culturing the young embryos from some parental line combinations. 12.214

In the F1 hybrids, all pods set from openpollinated flowers. Controlled selfings were shed in 10 days. Backcrosses of all 4 combinations were unsuccessful. 2404

4110

e pressió

されんじ Hybrid sterility, which is complete, is considered another absolute barrier to hybridization between these 2 species, at least the diploid level. The second of the second seco

State Print Later

Chromosome pairing at metaphase I in the hybrids was extremely low. The pairing ranged from 0-6 with a mean of 2.3911 + 17.221. Chromosomes in metaphase II were scattered randomly throughout the P.M.C. rather than in orderly arrangement on the 2 equatorial plates. In telophase, adjacent chromosomes congregated to form microspores at random. Examination of 54 sporads showed 36 (66.7%) were diads and 3 (5.6%) diads with 1 or 2 micronuclei. Only 4 (7.1%) were tetrads while 11 (19.6%) were monads or monads with 1 or 2 micronuclei.

Extremely low chromosome pairing due to lack of homology, followed by abnormal successive sets divisions, is considered responsible for hybrid sterility. Because of the sporadic arrangement of the chromosomes spores which form from diads do not seem to be restitution gametes, which would contain whole sets of chromosomes of both genomes of the 2 species.

### Crosses between mungbean and rice bean

1413618 2789 1 506 1000000 Stulo

\*\* Thist cross had a much higher success rate when mungbean was used as the female. Pod set wa 53.1% on mungbean but only 5.6% on rice bean ....

fanað að trusid. on on Shan also When rice bean was used as the female, pod set differences between the 2 rice bean lines were not significant, but the differences effected by the 3 mungbean pollinators were significant. Pods on rice bean usually shed within 3 wks after pollination. Embryos older than 10 days were highly disorganized sponge-like bodies. Out of twenty 11-23-day old embryos cultured, none developed into a normal seedling. One seedling formed a shoot without root. Deformed primary leaves developed in 2 embryos. The extremely rare and abnormal development of embryos in culture is additional evidence of reciprocal differences in the strength of barriers to hybridization.

No differences in pod set between mungbean parental combinations was found. Pods developed normally for 3 wks, then dried prematurely. The dried pods contained 2 kinds of seeds, empty and partially-filled. The empty seeds did not germinate, but an average of two-thirds of the partially-filled seeds germinated. Viable seed production differed between combinations of parental lines.

A characteristic feature of hybrids from mungbean X rice bean was seedling weakness. Hybrid seedlings were very weak and grew very slowly at first. Abnormal seedlings with 3 or 4 primary leaves often appeared. The hybrid plants, however, passed this weak seedling stage and vigorously grew thicker stems and larger leaves than the parental species.

About 150 hybrid plants, grown in both winter and summer, flowered profusely and set a few pods. The young pods, however, dropped in a week. Pistils of opened flowers had very few or no pollen grains on them. Stainable pollen ranged from 0.8-5.8%, compared to over 90% for the parental species. Pollen grain size was highly variable. Numerous controlled self-pollinations and backcrosses to the parental species in every possible direction failed to produce seeds. Complete sterility of the hybrids operates as an absolute reproductive barrier between these 2 species at the diploid level.

Meiosis in the F1 plants was highly irregular. In metaphase I, the mean chromosome pairing was 0.091v + 4.6911 +12.26. Maximum pairing was 711 + 81 or 11V + 511 + 81 and modal pairing was 511 + 121, which is much lower than the maximum 1111 and modal 811 + 61 (7). The quadrivalent observed during meiosis (7) indicates that at least one reciprocal translocation

has occurred during chromosmal differentiation of these 2 species.

The lack of normal congregation of the bivalents and random distribution of the univalents resulted in unequal separation of chromosomes at anaphase I. The second division was also abnormal. Chromosomes in metaphase II failed to orient properly, which resulted in random distribution of the second anaphasic chromosomes.

Polyspory was another peculiarity in microsporogenesis in these hybrids (14). The number of microspores formed from a microsporocyte was highly variable. Monads, diads, triads, and tetrads alone or together with up to 6 extra micronuclei were observed at varying frequencies.

Considering the extremely irregular chromosome associations in both meiotic divisions and the polyspory observed, the production of a gamete with a complete chromosome set of one genome would hardly be expected. Therefore, the complete sterility of the hybrids is apparently due to the lack of chromosomal homology and resultant meiotic irregularities. (7)

Thirty vigorous cuttings were taken from the completely sterile  $F_1$  plants and treated with colchicine. Of these, 17 produced fertile branches which yielded ripe pods with crinkled but viable seeds. The C<sub>2</sub> plants had gigas effect of polyploidy in the vegetative and floral characters. Pollen stainability increased to as much as 75.5-83.6% and, seed number/pod averaged 4.2. Pod set was very low at first, but increased later. The seeds were crinkled like those of the colchicine-treated plants (C<sub>1</sub>). Numerous crosses with the parental species and  $F_1$  hybrids failed to yield any pods.

Meiosis in the amphidiploids showed 22 bivalents and orderly disjunction in both anaphases (14). Amphidiploid progenies up to C4 generation were grown. Plants with plump seeds or increased pod set were not observed.

经济资料资料 化合理合理器 法财产的现在分词

The complete sterility of the hybrids of mungbean X rice bean can be effectively overcome by chromosome doubling, indicating that hybrid sterility is due largely to chromosomal factors. The crinkled seeds and low pod set may mean that some adverse genic interactions exist and, thus, these amphidiploids are unlikely to become an economic crop without further extensive breeding work. However, their exceptionally vigorous vegetative growth with strong perennialism and substantial seed production may be useful for a soil-building or forage crop. Crosses between black gram and mungbean

"This cross was successful only when mungbean was used as the female parent. Pod set was 29.4% on black gram and 58.6% on mungbean.

On black gram, pod set varied according to the combinations of parental lines used. Pods seemed to develop normally but dried prematurely. Dried pods contained 2 kinds of seeds; empty and slightly-filled seeds. Neither kind germinated. Some embryos appeared fairly normal, but the radicle and growing point were poorly developed and the cotyledons were distorted and fluffy. We cultured 14 hybrid embryos of black gram. None developed into a normal seedling. Three formed callus only, and the others did not show any sign of growth. Thus, incompatibility between the degenerating embryos and the developing endosperm does not seem to cause the failure of this cross.

Differences in mungbean pod and seed set were highly significant. No differential effect of black gram pollen on pod set was noticed. The pods developed normally up to maturity. Ripe pods contained partially-filled seeds, which appeared normal when soaked in water and germinated well.

There were differences in the vitality of hybrids from different mungbean lines. The hybrids displayed hybrid vigor in their early seedling growth. Vigorous plant growth extended throughout the growing season, except that hybrids from crosses with 377261 (mungbean) as females suddenly lost vigor upon forming flower buds and barely grew.

The hybrids were partially fertile and flowered profusely, but pod set was very low. A few ripe pods harvested from open-pollinated flowers contained usually one or rarely 2 seeds. These seeds ranged from empty to fully developed Some had burst seed coats. Pollen stainability ranged from 24.0-26.6%. The stained pollen grains were comparatively uniform, but the unstained grains were much smaller and highly variable in size. Viable seeds were produced when the hybrids were used as both male and female parents in backcrosses to the parental species.

Many kinds of irregularities were observed during microsporogenesis in the hybrids. Complete bivalent formation occurred in 28.6% of 147 cells examined. The other cells contained one quadrivalent and/or 2 or 4 univalents. The mean chromosom configuration was 0.371v + 9.5911 + 1.341. Often the bivalents failed to orient poorly on the equatorial plate. Heteromorphic pairing was noticed in diakinesis. Chromosome bridges occurred in 3 cells and 1, 5 laggards were observed in 5 out of 29 cells examined at an aphase I. Chromosome distribution at anaphase 1 was 11-11 in 11 cells, 10-12 in 9 cells, and 13-9 in 1 cell. Polyspory was observed in many tetrads.

The results show that these 2 species are closely related with chromosome differentiation having occurred through one major reciprocal translocation (6.8). The low pod set compared with the fairly high frequency of bivalent formation indicates that the cause of the sterility may be partly due to either chromosomal heterozygosity or genic interaction. From pachytene analysis, De and Krishnan (8) reported that a terminal deletion and an interstitial duplication are also involved.

Germination of well-developed  $F_2$  seeds was highly irregular. Seeds germinated sporadically over an extended period. Some seeds remained hard and germinated late and others failed to germinate at all. Out of 74  $F_2$  seeds, 47 (64%) germinated in 10 days. Germination in 3 days was quite uniform in mungbean, black gram, and the  $F_1$ .

Seedling lethality and weakness were other characteristics found in the  $F_2$  generation. Fifteen seedlings died during early or late seedling stages, among which 3 were complete albinos, 4 were sectorial albinos, and the rest died after forming clusters of curly leaves or when flower buds formed. The hybrid vigor shown in the  $F_1$  was completely lost in the  $F_2$  generation. No individual  $F_2$  plant grew as vigorously as an  $F_1$ . Wide variability in fertility was observed in the  $F_2$  generation. Pollen stainability ranged from 9.26-71.63%. Eighteen out of 32 plants which flowered produced pods with well-developed seeds.

Seedling lethality was much lower in the backcross progenies (BC1) than in the F2. Out of 38 BC1 seeds, 27 (70%) seedlings were obtained, of which 3 died during seedling stages, 3 did not flower, and 21 flowered. All of the BC1 plants showed a mixture of mungbean and black gram characters. Plant growth was highly diverse, from dwart to normal growth, and from bush to vine. Pollen stainability ranged from 4.0-75.1%. Three plants with less than 20% stainable pollen did not produce any mature pods. Pod set was very high in some plants. Germplasm exchange between mungbean and black gram is considered to be highly possible through backcross of the F1 to either parent.

Crosses between adzuki bean and rice bean

244

When adzuki bean was used as the pistillate parent, 75 pods (55.6%) set out of 135 flowers pollinated. There was no significant difference in pod set between the parental combinations. Pods developed normally and reached their maximum size in 3 wks, when they suddenly discolored, lost turgidity, and collapsed. Pods older than one week contained only highly distorted, sponge-like embryos. Of 17 embryos 8-11 days old cultured, none developed into normal viable seedlings. Only one embryo developed abnormal primary leaves with callus, and 3 others callused only.

When rice bean was used as the female, significant differences were found between the parental lines of both species. Rice bean (322571) set more pods (31.3%) than 276369 (10.0%), and adzuki bean (237689) was a better pollinator (27.3%) than 175240(12.7%). The highest pod set (36.0%) was from the cross 322571 x 237689. Pods grew slowly and shed 2-3 wks after pollination. Embryos from pods 11 days old or more appeared normal and healthy. Shrivelled seeds obtained from the dried pods appeared normal when soaked in water but failed to germinate. We made cultures of 47 embryos 11-24 days old. Viable seedlings were only obtained from the cross 322571 X 237689. Twelve pale green and 12 healthy seedlings developed out of 33 embryos cultured. All the pale green seedlings and 5 of the healthy seedlings died during the seec ling stages while the other 7 healthy seedlings reached maturity.

The exact cause of the seedling etiolation is uncertain, but it is evident that normal, viable hybrids can be secured in certain rice bean X adzuki bean crosses by embryo culture.

The reciprocal differences in hybrid embryo development suggests that cytoplasmic differentiation is a principal factor involved in the evolution of isolating mechanisms between these 2 species.

The hybrids produced 76% stainable pollen as compared to 94.4% in rice bean and 91.0% in adzuki bean. The number of seeds/pod was 3.2 which is 52.5% of the midparent value (6.0). Viable seeds were produced in backcrosses to both parental species in all combinations.

The hybrids regularly formed 11 bivalents at first metaphase in 26 cells examined. As in the parental species, precocious separation of a few bivalents was observed. Otherwise the separation and movement of the chromosomes in both anaphases was normal.

et de l'entre entre

In 23  $F_2$  plants, plant growth was normal except for 2 dwarfs, and segregation for morphological characters was observed. Stainable Pollen ranged from 48.5-93.3% in 5 plants observed. Plants with a high percentage of stainable pollen also had good pod set. Backcross progenies from the 4 possible combinations were produced. Plant characters of the BC<sub>1</sub> were more similar to the parental species used in the backcross, but plants with all the characters of one species did not appear.

This species hybridization indicates that embryo abortion can be overcome only by culturing developing embryos from the cross with rice bean as the pistillate parent. Success also seems to depend upon the particular combination of genotypes of the 2 species.

The high fertility of the  $F_1$ ,  $F_2$ , and backcross generations indicates that no barrier other than embryo acc.tion completely blocks the exchange of genes between these 2 species. Therefore, it appears that these 2 species are very closely related and that an isolation mechanism has evolved primarily through embryo abortion due to cytoplasmic differentiation or possibly embryo-endosperm incompatibility. Accordingly, once embryo abortion is circumvented, it would be possible to exchange germplasm between these 2 species and, thus, improve either adzuki bean or rice bean.

#### CONCLUSIONS

A variety of isolating mechanisms were found to operate between these 4 species. The results of the hybridizations are summarized in Table 1. Normal pod set means pod set in at least one cross was equal to that found in interspecific pollinations. After pods had set, in most cases the embryo aborted before reaching maturity. Only in the pollinations of mungbean by black gram and rice bean was there not complete embryo abortion.

In some cases, successful embryo culture and a some culture culture and a some culture culture

was followed by loss of all seedlings in the seedling stage. Some seedlings which survived remained weak, while others grew well. Finally, some hybrids were completely sterile, while others were only partially sterile.

The variability in crossability shown by different lines of the same species suggests that the use of more than one genotype as well as intraspecific hybrids is desirable when making interspecific crosses.

Reciprocal differences in crossability were found in all interspecific crosses. The differences were observed in pod set, embryo abortion, embryo culture, and seedling lethality. No interspecific crosses were successful in both directions.

Since unidirectional success is a common, phenomenon in all crosses between any 2 species, cytoplasmic differentiation is assumed to have played the primary role in speciation of these 4 species.

Cytoplasm which prevents the development of a hybrid embryo can be considered to be an evolved cytoplasm, while cytoplasm which permits the development of a hybrid embryo can be considered to be the original type. By this reasoning, mungbean would have more nearly the original cytoplasm, since this cytoplasm had by far the least inhibitory effect on hybrid embryos On the basis of this assumption and crossability relationships of these 4 species can be postulated as in Figure 1.

Mungbean and rice bean might have been derived independently from a common progenitor.

Table 1.	Summary (	of h	ybridization	among	the 4	Vigna	species
----------	-----------	------	--------------	-------	-------	-------	---------

Cro			Pod set	Embryo abortion	Embryo culture	Seedling lethality	Hybrid weakness	Hybrid sterility	Hybrid <sup>(1)31</sup> meiosis
'emale	M	ale						·	
AB	x	BG	normal	complete	partial	complete			
BG	0	AB	partial	complete	partial	complete			1997 - 1997 - 1997 - 1997 - 1997 - 1997 - 1997 - 1997 - 1997 - 1997 - 1997 - 1997 - 1997 - 1997 - 1997 - 1997 -
	<u>.</u>	RB	normal	complete	partial	partial	complete		
	X	BG	partial	complete	none	•			
	X	MB	normal	complete	partial	complete		<b>_</b> .	
	X	AB	partial	complete	partial	partial	none	complete	2.39 + 17.22
MB	X	RB :	normal	partial	<b>F-</b> , -, -, -,	partial	none	complete	$0.09^{II} + 4.69^{I}_{I} + 12.26^{IV}_{I}$
MB	X	KD 1	norma i	parorai		· · · · · · · · ·			+12.26
RB	x	MB	partial	complete	none		1. A		
BG	x	MB	normal	complete	none				
MB	x	BG	normal	none		none	partial	partial	0.37 + 0.59 +1.34
FID	~	bu	HOT MAT			· · ·			+1.34 <sup>-</sup>
AB	x	RB	normal	complete	none				
RB	x	AB	normal	complete	partial	partial	partial	partial	11
RD	~		1011101			•			

but the rice bean was likely first. Black gram and adzuki bean seem to be the later derivatives from mungbean and rice bean, respectively. Thus these 4 species can be divided into 2 subgroups, mungbean with black gram and rice bean with adzuki bean, in which the 2 species of each group still retain enough chromosomal homology to allow germplasm exchange within the group.

This postulation is supported by the grouping of these 4 species into 2 taxa by Piper and Morse (11) on the basis of morphological similarities.

REFERENCES CITED

- 1. Barber, H.N. Hybridization and evolution of plants. Taxon 19(1970):154-160.
- 2. Beeks, R.M. Improvement in the squash techniques for plant chromosomes. El Aliso 3(1955):131-134.
- 3. Biswas, M.R. and S. Dana. Black gram x rice bean cross. *Cytologia* 40(1975):787-795.
- Boling, M., et al. Mungbean hybridization technique. Agron. J. 53(1961):54-55.
- 5. Carr, G.D. Chromosome evolution and aneuploid reduction in Calycadenia pauciflora (Asteraceae). Evolution 29(1976):681-699.
- 6. Dana, S. Cross between *Phassolus aureus* Roxb. and *P. mungo* L. Genetics 37(1966a):259-274.
- Cross between Phaseolus aureus Roxb.
   and P. ricoiardianus Ten. Genet. Iberica.
   18(1966):141-156.

- 8. De, D.N. and R. Krishnan. Cytological studies of the hybrid, *Phaseolus aureus X P. mungo*. Genetica 37(1966):588-600.
- 9. Harlan, J.R. Genetic resources in wild relatives of crops. Crop Sci. 16(1976):329-333.
- 10. Knoblock, I.W. Intergeneric hybridization in flowering plants. Taxon 21(1972):97-103.
- 11. Piper, C.W. and W.J. Morse. Five oriental species of beans. USDA Bull. 119(1914):1-32.
- Rick, L.M. Exploiting species hybrids for vegetable improvement. Proc. XVIII Int. Hort. Congr. 3(1967):217-229.
- Sagawa, Y. and H.L. Valmayor. Embryo culture of orchids. 5th World Orchid Conf. Proc., 1966. pp 99-101.
- 14. Sawa, M. On the interspecific hybridization between the adzuki bean, *Phaseolus angularis* (Willd.) W.F. Wight and the green gram, *Phaseolus radiatus* L. II. On the characteristics of amphidiploid in C<sub>1</sub> generation from the cross green gram X rice bean, *Phaseolus* calcaratus Roxb. Jap. J. Breed. 24(1975):22-25.
- 15. Smartt, J. and N. Haq. Fertility and segregation of the amphidiploid *Phaseoluq vulgaris* L. X P. coccineus L. and its behavior in backcrosses. Euphytica 21(1972):496-501.
- Stebbins, G.L. Variation and Evolution in Plants. New York and London: Columbia Univ. Press, 1950.
- 17. The significance of hybridization for plant taxonomy and evolution. Taxon 18(1969):26-35.
- 18. 2nd ed. Englewood Cliffs, N.J.:Prentice-Hall, 1971:

N.C. CHEN is from AVRDC; Shanhua, Taiwan; and, J.F. PARROT T. JACOBS, L.R. BAKER, and P.S. CARLSON are from Michigan State University, Ann Arbor, Michigan, USA

## Interspecific Hybridization of Food Legumes by Unconventional Methods of Plant Breeding

N.C. Chen, J.F. Parrot, T. Jacobs, L.R. Baker, and P.S. Carlson

#### INTRODUCTION

Food legumes are essential in providing the amino-acid balance for people living on vegetarian diets. They can be helpful in alleviating the world protein-deficiency problem, especially in the developing nations. Their ability to fix atmospheric nitrogen and produce seeds with high protein and oil content are invaluable traits to mankind. However, their relatively narrow gene base has limited varietal improvement. During the past 25 years, yielu increases in the food legumes have not been as dramatic as with other crops (9). Furthermore, a need exists to broaden the genetic base of food legumes because of their genetic vulnerability to pests and pathogens (15). Interspecific hybridization within the extensive gene pool represented by the *Leguminosae* family would greatly enlarge the genetic base of the individual agricultural species. A broader genetic base may permit significant increases in food legume productivity. Thus, enlarging the gene pool and enhancing recombination of desired, but divergent, genotypes would be of great economic importance.

Interest in "wide" hybridization has gained impetus as improved hybridization techniques have increased the possibilities of successful crosses. The recent advent of unconventional plant breeding methods for variety improvement (4,7) suggested "radical" plant breeding might play an important role in the improvement of economic species. These methods include genetic manipulation of the somatic cell, including hybridization, and the use of immunosuppressive chemicals to overcome crossability barriers. We have proposed to develop and use these methods to facilitate the exchange of genetic material (gene, chromosome, genome, etc) between species of food legumes.

#### **RESEARCH PROCEDURES**

Immunosuppressive chemical treatments. New techniques in the employment of immunosuppressants for interspecific hybridization are still being tested and refined. Bates (3,4) used a microsyringe to inject the chemical into the culm of the floral spike for intergeneric hybridization of cereals. Using another technique, and aqueous solution of  $\Sigma$ -amino-caproic-acid (EACA) was dropped into the leaf axils of the maternal plant on the cross of Zea maye x Sorghum vulgare (2). However, we found that neither of these techniques were successful with Vigna radiata.

In searching for better techniques, we applied an aqueous solution of EACA to the maternal plant as a foliar spray to the stage of run-off. Treatments were initiated at the pre-meiotic stage of floral development or earlier of For mungbean, meiosis occurs when the floral enveloped of the bud is 2-3 mm in size: Daily treatments of 100-10,000 mg/L EACA were made over a 14-day.

period before attempting interspecific hybridization. Flowers were emasculated the day before anthesis and either pollinated immediately after emasculation or the following morning (under controlled greenhouse conditions). The methods of hybridization adopted in our research were a modification of those described by Buishand (6) and Boling et al. (5). After cross-pollinating for 5-7 days, all subsequent flowers were removed to eliminate competition between hybrid and naturally self-pollinated pods. Each pod was harvested at maturity and the number of shriveled and normal seeds noted. Hybrid seeds were then germinated to confirm their hybridity. These E plants were then used in attempts to advance the hybrid through natural self-pollination and/or backcrosses to both parents. 1243

To determine the most effective plant stage for chemical treatment, we designed an experiment using various pre- and post-pollination EACA treatments and several combinations of both. Plants of the maternal parent, V. radiata, were subjected to daily treatments of 3 EACA concentrations (100, 500, and 100 mg/ $\ell$ ) at various stages.

Several supplemental techniques were explored to facilitate the interspecific hybridization of V. radiata with V. umbellata (rice bean):

- 1. White's nutrient solution was applied to V. radiata's stigmatic surface with a camel hair brush prior to pollination with V. umbellata. · · . 11.43 A. 1.
- 2. Pods with hybrid seeds, 10 days after pollination, were either partially broken at the pedicel or completely removed and

aced an #Ziploc #plastic bags # and then , scultured in the air-conditioned laboratory

- ACE THE REAL CONTRACT OF THE REAL ACE AND A THE AND A THE REAL ACE AND cross-pollination.
- 4. Pollen of V. umbellata was mixed with that of a third species, V. angularis (adzuki bean), to pollinate V. radiata with the third apecies' pollen acting as "recognition" pollen to increase pod.and seed set.

All treatments were split into 2 groups, one with 1000 mg/ $\ell$  EACA and the other without any EACA treatment.

Cultural conditions. All plants were grown under existing greenhouse conditions with control of temperatures and light by means of vents and shading. As indicated in the tables, experiments were conducted at the Asian Vegetable Research and Development Center (AVRDC) in Taiwan and at Michi-gan State University (MSU) in East Lansing, Michigan, USA. The varieties used were: V. radiata: Tainan #1, PHLV 18, ML-3; and, V. umbellata: HK.

#### RESULTS AND DISCUSSION

Effect of EACA on interspecific hybridization of V. radiata x V. umbellata. Foliar treatments with a concentration series of EACA (10° to 10" mg/l) were compared to the control. A relatively large number of viable F1 seeds were obtained (Table 1). The treatment of 100 mg/L EACA was superior to other treatments including the control, which did yield several seeds.

Table 1: Effect of an immunosuppressant, EACA,	on the success of the	interspecific cross of Vian	a
radiata x V. umbellata; 1975, AVRDC. <sup>a</sup>	i telefor, e tel Distance, produc		
内筋 ちかきぬないない ひかかい ボカネ うちか シュラン・シャパイト ちょう シンオート・	and the part of the second		

Concentration	e plac berefords of particle [5]Overallesuccess ( (pods with seed)	(x no.)	total no.	Efficiency as seeds/ day/100 attempts
mg/L	%		····	no.
0 	15 + 4 Mai 10 Januare 2005 ed.c. r	6.5 <u>+</u> 2.7	<b>39</b>	25 <u>+</u> 9
010th s boro t	4.8) 29319 <u>+</u> 4/8% Mar 154/	5 16 <b>3.0 († 11:4</b> st. 1	9728 18:6 61 115	10 + 4
210° (ADAS) (Bro	শ∌ক≋র্মার্টের। তিন্ত এনির্বাচির ১০সগিয়ের30র±গ7∞ - ১৪ ৬৪	2.11.3 <u>+</u> 4.2 a. 5	as .168,6345,et s	980 0 <b>+ 66</b> + 19
103 Martin 1	(1) K weight install the application starting (10) ±(3) applications	97 ng 745°c 124 ng 3 <b>.74+</b> 1.3 nust	anna an	- 48 - 1996 Tang 11 - 1997 <b>- 13 - +</b> - <b>4</b> -

Tentyion with of which to collecte subscript matter by Piper and Stop Window testing with grips Tenty and the second statements of the second se

"Datas represent the mean and its standard deviation for 6 single-plant replications as Plants were grown under greenhouse conditions in May to June 1975. TA total pof 695 pollination attempts were made in this experiment.

In subsequent experiments, attempts do determine the optimal concentration were made with no consistent findings with regards to the "best" concentration of EACA. However, concentrations of EACA less than 100 mg/ $\ell$  seemed ineffective; whereas, concentrations over 2500 mg/ $\ell$  appeared phytotoxic. Concentrations of 100-1000 mg/ $\ell$  seemed most effective, although the exact optimal concentration could not be determined.

There were no significant differences in the number of viable  $F_1$  seeds/attempt among treatments with 100, 509, and 1000 mg/ $\ell$  EACA when the chemical was applied daily at different stages of plant development and durations (Table 2).

A significant increase in embryo formation of an intergeneric cross of cereals had been reported as affected by post-pollination EACA treatment (12). The EACA treatment was effective on embryos up to 4 days after pollination, but without a significant effect of the endosperm. However, in this experiment, the pre-pollination treatments (Table 2, B, and D) were superior to that during post-pollination.

Two varieties of V. radiata were used to determine their crossability with V. umbellata and the effects of EACA on this cross. They were treated with a series of EACA concentrations (100-4000 mg/ $\ell$ ) for 14 days before anthesis. Maternal plants were crossed with the same variety (HK) of

V. umbellata. The degree of crossability was found to be higher in Tainan #1, which yielded higher numbers of viable seeds than PHLV 18 regardless of the chemical treatment (Table 3).

Treatments with EACA were effective on both varieties as the number of viable F<sub>1</sub> seed was increased. However, the varieties responded differently to the EACA concentrations. The treatment of 100 mg/L EACA resulted in relatively large numbers of viable F<sub>1</sub> seeds in Tainan #1; whereas, the highest number of viable seeds in PHLV 18 was obtained from the treatment of 500 mg/L EACA. These data indicate that the effective concentrations of EACA to facilitate the interspecific cross of V. radiata x V. umbellata ranged from 100 mg/L-1000 mg/L, although variety responses of the maternal species to the chemical are not the same.

Verification of hybridity and the characteristics of the hybrid. The interspecific  $F_1$  seedlings from the cross of V. radiata x V. umbellata can be verified by a genetic marker for cotyledon position (epigeal vs. hypogeal). Cotyledons of the  $F_1$  seedlings were in an intermediate position, which indicate that they were, in fact, hybrid (Table 4).

A second genetic marker for petiole length of the primary leaf served to substantiate this.

nya ayo bayaa a

Treatment <sup>b</sup>	EACA 100 mg/2	concentration 4 500 mg/L	1000 mg/L	Mean	
Α	0 (0) <sup><i>c</i></sup>	0.023 (2)	0.091 (8)	0.038 (3.3)	
B	0.023 (2)	0.044 (4)	0.148 (14)	0.072 (6.7)	
Ċ	0.033 (3)	0 012 (1)	0.054 (5)	0.033 (3.0)	
, D	0.046 (4)	0.023 (2) (a. (b. (b. (b. (b. (b. (b. (b. (b. (b. (b	0.088 (8)	0.052 (4.7)	
agente El Contractoria	0 (0)	0 (0)	0.012 (1)	0.004 (0.3)	
Contro'.	and the second	- 1997年1月1日 - 1987年1月1日 - 1997年1月1日 - 1987年1月1日 - 日本日本日本日本日本日本日本日本日本日本日本日本日本日本日本日本日本日本日本	and there are an and and and and and and and and and	0.011 (1.0)	

Table 2. Effect of EACA treatments on the number of viable seeds/attempt and total viable seeds obtained from the interspecific cross of *V. radiata* x *V. umbellata*; 1976, MSU.<sup>a</sup>

<sup>a</sup>Data represent the mean of 4 replications. Plants were grown in April-July, 1976. A total of the state and the state of the state of

....

249,5

			/ariety	ti na bangar saka	al agricada de la	
EACA concentration	Tainan #1 viable seeds viable seeds/ obtained attempt		PHLV 18 viable_seeds obtained		viable_seeds/ attempt	
etentorien no sation	<b>34</b>	0.405	المعادي من المعاد المعاد والحال المعاد المعاد	22	0.262	
100 toostaldaby	1. A State &	1.583	ta serati de la composición de la compo	43	0.512	
	The State of Contract of Contract	0.548		63	0.750	
1000	52	0.619		46	0.512	
4000	43	0.512	a da esta esta esta esta esta esta esta est	19	0.226	
L.S.D05		0.544			0.293	
960-2000 (1990-1997) 1995-20 <b>1</b> 1995-200 <b>2</b>		0.742	•		0.399	

Table 3. Response of 2 variaties of V. radiata to the immunosuppressant, EACA, in interspecific hybridication with V. umbellata; 1977, MSU.

<sup>a</sup>Data represent the total viable F<sub>1</sub> seeds obtained and the mean number of viable seeds per attempt; 6 replications. Experiments were conducted May-July, 1977 under greenhouse conditions. A total of 84 pollination attempts per treatment were made.

daganat ghaistea, ngis naisean taonnan, canon i garat an disanod parang parang buda budach na

Table 4. Germination habit, hypocotyl and petiole lengths of Vigna radiata, V. umbellata and its interspecific hybrid; 1975, AVRDC.<sup>a</sup>

Pedigree	Ge	rminat	ion constants.	Germination habit	Hypocoty] length (mm)	Petiole lenth
V. radiata	25.021	Ρ1		epigeal	71.8 <u>+</u> 1.8	short
V. umbella	ta	P <sub>2</sub>		hypogeal	-	long
$P_1 \times P_2$	ter	F1	Ning <del>t</del> ike (	intermediate	24.1 $\pm$ 6.7 <sup>b</sup>	short

<sup>a</sup>A total of 43 F<sub>1</sub> and 5 P<sub>1</sub> seedlings were measured in the same experiment. <sup>b</sup>Range: 10-44 mm. 6.83 6.85.0 (f) 215 0 AL SEC.0

 $\{4_{i}\}$ 

The short petiole for the V. radiata parent was barriers at different steps in the sexual hybrididominant to the long petiole of V. umbellata.

Growth of the interspecific hybrid, V. radiata x V. umbellata, was vigorous once the seedling stage was past. The hybrid plant was intermediate between the 2 parental species in Generally, pod set from the interspecific male sterile. All attempts to backcross the second areas in to be relatively fight but with embryo abortion hybrid to both parents failed. As expected, by many areas fill and the pollination of the hybrid was nillative about an fill and a subscreek subscreek and a subscreek subscreek and a subscreek a

Overcoming crossability barriers of interspecific on sof V. radiata x V. umbellata. Application of during speciation which act as crossability

zation process. These crossability barriers may be generally termed as gametic incompatibility, hybrid breakdown (or embryo abortion), and steril-

most morphological characteristics. Flowering cross of V. radiata x V. umbellata was observed was profuse, but the hybrid was both female and to be relatively high but with embryo abortion to be relatively high but with embryo abortion

was not the second prevent embryo abortion in the interspecific cross hybridization. Several mechanisms developed and white's solution to P. cocoineus prior to pollination with P. vuglaris resulted in pollen germina-

**250** S

		th 1000 mg/ <i>L</i> E	ACA	Without EACA			
Treatment	pod set. (%)	viable-seeds obtained	viable seeds/ attempt	<pre>pod set: viable/seeds viable/see (%) a strable/seeds viable/see (%) a strable/seeds viable/seeds (%) a strable/seeds viable/seeds</pre>			
White's solution	48.8	7	0.088	41.3	1		
Partial broken pedicels <sup>2</sup>	<b>70.0</b>	9	0.113	67.5	6 (2000) • 0.075-		
Detached pods <sup>b</sup>	71.3	2	0.025	<b>58.8</b>	1 0.013		
Defoliation <sup>c</sup>	73.8	15	0.188	71.3	38 9.475		
Mixed pollen <sup>d</sup>	62.5	17	0.213	62.5	8 0.100		
Control	72.5	6	0.075	55.0	1 0.013		
L.S.D05			0.050		0.050		
.01		,	0.067		0.067		

Table 5. Effect s of EACA treatment with supplemental techniques on the success of the interspecific we cross of Vigna radiata x V. umbellata; 1976, MSU.a

<sup>a</sup>Split plot design was employed with 4 replications. Plants were grown in June-August, 1976. Total 80 pollination attempts per treatment were made. <sup>b</sup>Partial broken pedicels and detached pods in Ziploc plastic bags were done at 10 days after cross-pollination. <sup>c</sup>Leaves were removed completely from the plants 4-6 days after cross-pollination. <sup>d</sup>A mixed pollen of V. *umbellata* with a third species, V. *angularis* (adzuki bean) was used.

tion and fertilization, but it did not prevent embryo abortion (8). We found that this technique did not increase the pod and seed set in the wide cross of V. radiata x V. umbellata (Table 5). This indicated that the crossability barriers of the interspecific cross of V. radiata X V. umbellata were not likely nutritional, as was the cause of embryo abortion in other bean-wide crosses (10,13). Ibrahim and Coyne (8) reported that viable mature seeds from the cross of P. coccineus x P. vulgaris were obtained by partially detaching the pod pedicels and by keeping detached pods in Žiploc plastic bags. These techniques were applied to overcome embryo abortion based on the assumption that inhibiting substances translocated from the leaves of the maternal plant to the pods may have caused late embryo abortion. Using these techniques with the interspecific cross of V. radiata x V. umbellata, we found that the treatment of partially broken pedicels increased markedly the number of viable F1 seeds compared to the control (Table 5). The relatively poor results obtained from the treatment was mainly due to poor pod sterilization before placing into Ziploc plastic bags. Most pods rotted before attaining maturity.

Defoliation at 4 to 6 days after pollination was the most effective treatment to prevent embryo abortion (Table 5 ). We have speculated that an active principle may be synthesized in the leaves which causes or controls hybrid embryo abortion. This incompatibility reaction may be analogous to an "immune-response". Treatment with immunosuppressive chemicals would suppress this reaction and thereby overcome this crossability barrier of hybrid embryo breakdown. Removing all the leaves from the plant eliminated the synthesis and translocation of such possible substance(s) from the leaves to the pods and seeds. Furthermore, defoliation altered the relationship between the "sink and source" that also changes many physiological processes in the plant. Whether or not these supplemental techniques facilitated the development of wide cross hybrid embryos requires more study. Further experiments on the effect of defoliation on the success of interspecific and intergeneric hybridication of food legumes are in progress.

Use of mixed pollen and pollen mixes combining a compatible "mentor" pollen with a foreign species pollen to facilitiate interspecific hybridization have been reported (11,14). A mixed pollen of a third species, V. angularis, which was partially compatible with V. radiata (1), and with V. umbellata was explored. The V. angularis pollen served as "recognition pollen", but significantly increased the number of viable F1 seeds as compared to the control (Table 5). These

hybrid seeds will be verified as to their source of hybridity, although the "control" cross of V. radiata  $\times$  V. angularis yielded no viable mature F<sub>1</sub> seed (1).

Moreover, all treatments with 1000 mg/ $\ell$  EACA supplemented with these techniques were superior to those without EACA creatment, except defoliation. This suggests that the use of EACA with appropriate supplemental techniques would greatly increase the success of the interspecific cross of V. radiata x V. umbellata.

#### **REFERENCES CITED**

- Ahn, C.S. Interspecific hybridization among four species of the genus *Vigna* savi. Ph.D. thesis. University of Hawaii, Honolulu, Hawaii, 1976.
- Bates, L.S. Wide crosses. <u>In</u> Proceedings: World Wide Maize Improvement in the 70's and the Role for CIMMYT, El Batan, Mexico, 1974. 5-1B to 5-7B.
- 3. Chemical manipulation of crossability barriers. Barley Genetics 3(1976):271-273.
- 4. Bates, L.S., et al. Progress toward novel cereal grains. Cereal Sci. Today 19(1974): 283-285.
- 5. Boling, M., et al. Mungbean hybridization techniques. Agron. J. 53(1961):54-55.
- 6. Buishand, T.J. The crossing of beans (Phaseolus spp.). Euphytica 5(1976):41-50.

- 7. Carlson, P.S. and J.C. Polacco. Plant cell culture: genetic aspects of crop improvement. Science 188(1975):622-625.
- Ibrahim, A.M. and D.P. Coyne. Genetic of stigma shape, cotyledon position, and flower color in reciprocal crosses between *Phaseolus vulgaris* L. and *Phaseolus coccineus* (Lam.) and implications in breeding. J. Am. Soc. Hort. Sci. 100(1975)6:622-626.
- Lerner, W. Statistical Abstracts of the United States (93rd edition). Bureau of the Census. Washington, D.C., 1972.
- Smartt, J. Some thoughts on interspecific hybridization in *Phaseolus*. Ann. Rept. Bean Improv. Coop. 14(1971):109-111.
- Stettler, R.F. and R.P. Guries. The mentor pollen phenomenon in black cottonwood. Can. Bot. 54(1976):820-830.
- Taira, T. Chemical manipulation of genetic processes in economic crops. Wide Hybridization Workshop. Feb. 7-8, 1977. Kansas State University.
- Thomas, H. Investigations into the interrelationship of *Phaseolus vulgaris* L. and *P. coccineus* Lam. Genetica, 35(1964):59-74.
- 14. Tsitsin, N.V. (ed.). Wide hybridiation of plants. Israel Progr. Sci. Transl., Jerusalem 1962.
- Zaumeyer, W.J. Snapbeans. <u>In</u> Genetic Vulnerability of Major Crops. Nat. Acad. Sci., Washington, D.C. 1972. pp 234-244.

B.S. DAHIYA is an Assistant Pulses Breeder, Department of Plant Breeding, PAU, Ludhiana, India

## Mutation Breeding in Mungbean

B.S. Dahiya

The food legumes or pulses, constitute an integral part of Indian agriculture because of their contribution to the human diet and soil fertility. They become more important for their relatively low requirements of water and costly inputs compared to cereals. The recent advances in the production of cereals in India has resulted in a reduction of total acreage under pulses. The per day productivity of pulses is very low compared to the high yielding varieties of wheat, rice, and maize, partly due to the limited genetic variability of important yield components. Pulses have always grown on marginal lands which resulted in natural selection of genotypes for vegetative growth and long growing season, but poor grain yields. Genetic variability forms the primary basis of a successful plant breeding program and mutation provides a source of this variability.

The implications of mutations in plant breeding have been reviewed extensively by Gaul (10). The successful production of various morphological and economic mutants in mungbean has been reported by Bahtt <u>et al</u> (1). After Y-irradiation a mutant was produced which bred true in several successive generations and was superior to parental cultivars in earliness, dwarfness, and yield and its components. Pokle (15) observed a spontaneous mutation which was under the control of a single dominate gene and produced trifoliate leaves with incised leaflets. Dahiya (6) indicated that in mungbean, mutation breeding resulted in an increase in variation of all quantitatively inherited characters. Similar observations were also recorded by Rajput (16).

The study reported here was conducted to assess the effectiveness of mutation breeding for creating more genetic variability for a number of economic traits which are important in improving mungbean production.

#### MATERIALS AND METHODS

Two commerical varieties of mungbean, Pusa Baisakhi and Hybrid-45, were treated with 30 and 70 kilorads of gamma rays. The radiation treatment was given to 1000 seeds of each variety. The mutation analysis was mainly done in the  $M_2$  generation and for this purpose 30 seeds from each of the  $M_1$  plants were grown in single row plots. The plants in the different  $M_2$  progenies were scored for chlorophyll mutations at the seedling stage. An equal number of randomly selected plants in the  $M_2$  progenies were studied for grain yield/plant in grams, days to flower, number of days from seeding to first open flower, number of pods/plant, and protein content.

The protein content was determined by the rapid colorimetric method (19). The plants which appeared promising in view of their protein content and other seed characters were fur-ther analyzed for tryptophan and methionine (12, 18). The significane of the increase in genetic variation attributable to irradication was determined by:

$$F = \frac{V_1}{V_2}$$

1125V - Variation between treatments 1111

#### $V_2$ = Variation within treatments

midie

#### RESULTS

The different radiation treatments reduced germination of the treated seeds. In general, it was clear that mungbean is relatively resistant to radiation treatments and a dose as high as 70 kilorads can be given without drastic effects on seed viability. Hybrid-45 was found to be more radio-resistant than Pusa Baisakhi.

#### Protein content in seeds set on M<sub>1</sub> plants

Seeds of randomly selected M<sub>1</sub> plants were analyzed for their protein content. We observed that the treatments induced significant variation in respect to protein content only in Pusa Baisakhi (Table 1).

#### Induced variability for yield and its components

We noticed that moderate exposure (30 kr) has a stimulative effect on plant growth which was associated with some decrease in seed yield because of increased vegetative growth and poor seed setting. The analysis of variance for various yield and yield component quantitative char-acters are presented in Tables 2 and 3. Radiation treatments have been quite effective in inducing variability for yield/plant. The 70 kr. dose of radiation induced more significant variation over controls than a moderate dose of 30 kr.

The number of pods/plant in the irradiated material was generally higher but pod size was reduced. Treatments were found to be effective as indicated by highly significant "F" values. The variation between treatments was also of a higher magnitude, and 70 kr. was found to be more effective in inducing variability. The general mean of the treated population was higher than that of the control population. This does not confirm the findings of Brock (5) that radiation leads to a reduction in the general mean.

The protein content of the seeds was more significantly changed by 70 kr. radiation treat-ments. Changes induced for earliness (days to flower) in the M<sub>2</sub> progenies of both varieties were significant with a 30 kr. treatment (Table 3). The objective of selective analysis of early maturing mutants was to indicate that to obtain early mutants, late maturing varieties should be

्रा ग्राहर जन्म विकास के समझ के	ang tagan a Alfu an su taming tu	Source.	র্টটেটেরেডে বর্জ বর র্টটিরি: উট্টেলের্₩.S: উট্টেল্ট সকলোচরলের	tradición de la como d Entrado de la como de la Entrado de la como de la	<u>30 kr</u>	Range 70 kr	control
Pusa   Batsakhi	ģn ģµ∔ itas ire ļ£a, krist <sub>ija</sub> j	t betfuend om Ri <mark>Vi</mark> gtmut och	2	)7 4.50*	19.5-29.7	20.5-31.8	27.6-28.5
a n satura	d ona' takan 1939 - Angel A	1922 1922 - 1923 1934 - 1934 - 1934 1934 - 1934 - 1934 - 1934	298 .019	jo al bistoria Agento 101 y	23.91	<u>Mean</u> 25.7	27.9
			· · · · · · · · · · · · · · · · · · ·	· · · · · · · · · ·	C.D. (.0		*****
S OF DIAN	sto sboas 6 00 asocri	an sca-birdys 0001 of navig og sidt og sr	100: 83534khi 4rd 83534khi 4rd 198045101-48 1904-754828	spean, Pasa eadlation tr s in the Na	กมต ใช้ 28135 - 567 - 2269 - 668 - 6162645	18:1-28:8	anoring? anoris at kas andraatus sart
norit 2650. Satualic o el Construction: Construction:	Hifferent / Kine of car Ans , days	min-frans-ad ip at sublated	Points no the Laty Manp rot 1 To todaya	hailute on	atterned by	daarafds ool	tinsla basset

Table 1. Analysis of variance for protein content (%) in M1 generation.

(a) a state of the second s	Source	d.f.	M.S.	F	30 kr	Range 70 kr	control ante
	V1	2	.4651	6.79*	2.0-25.1	Mean	16 <b>3:4-16:1</b> % n 8-9(daT) nangi
	V2	1057	.0684		7.5	10.2	8.6
						5) = .54	ten to sport a ni tos (chia dates birtan
Pods/plant	V 1	2	1.3394	53.79**	7-91	6-153	9-40
	V2	1057	0.0498		23	<u>Mean</u> 29	21
					C.D. (.0	5) = .39	
Percent protein	 V 1	2	0.2007	5.90**	19.8-27.5	18.5-27.8	22.0-24.5
						Mean	
	V2	688	0.0340		23.1	22.6	23.3

Table 3. Analysis of variance for number of days to flower in  $\ensuremath{\text{M}}_2$  progenies.

		Source	d.f.	M.S.	F	30 kr	Range 70 kr	control
Pusa Baisakhi		V 1	2	.01655	22.06**	31-42	31-42	43-46
		V2	415	.00075		41		600 610 <b>45</b>
						. (.05) = .1	24	501 - 68. F
 Hybrid-45			2	.1341	33.52**	33-65	48-65 <u>Mean</u>	66-70
88.75 (4-3)	41) X8)	V2		.0040		48	59	68
evil	3£.1		05.05	68,11	c.D	. (.05) = .	031	8

subjected to irradiation treatments. Results indicate that the difference instreated and control was so populations was of a higher magnitude in Hybrid-45

#### Amino Acid analysis

The more promising M<sub>2</sub> plants were analyzed for 2 essential amino acids, methionine and tryptophan (Table 4).

The radiation treatments were not effective in inducing significant variability for protein quality. This can be seen from the variation in the range of methionine and tryptophan in the control and in the irradiated plants. Mutants with bold seeds are poor in protein content as compared to the control and to the other mutants. However, some of the mutant plants seemed superior in their protein quality.

#### DISCUSSION

In the present investigation 2 types of induced variations have been observed and both have practical significance. We noticed that a 30 kr.

exposure has a stimulative effect on plant grow which was associated with some decrease in seed yield because of increased vegetative growth and poor seed-setting. Although the occurance of stimulation due to irradiation has been observed in a wide variety of higher plants, the mechanic involved in such a reaction is not understood ( Sparrow and Gunkel (17) observed an increase in plant height and stem and leaf thickness in Ant rhinum majus; they also noticed similar increase in plant height and early blooming in Nicotiana species.

The increase in the average number of pods/ plant in mungbean in the present studies at the exposure of 30 and 70 kr. was obviously due to an increase in the number of flowers. The numbe of pods varied from 6-153 in one of the treated populations, while the range was 9-40 in the con trols. Similar observations have been recorded in mungbean by Bahtt  $\underline{et al} \cdot (1)$  and, Rajput (16) in Phaseolus vulgaris by Mujeeb and Graig (13), in cowpeas by Ojomo and Chheda (14), and in flax by Bari (2). Gunkel and Sparrow (11) noticed a decreasing trend in the total number of seeds/po with a simultaneous increase in the number of po

Table 4. Observations on protein quality and content of  $M_2$  mutants (Pusa Baisakhi). B. Brown M. Sty

	M2 mutant (2) plant number	Mutant characters	Yield/ plant	Protein	Methionine	Tryptophan
		·····	- gm	(%)	on pro	tein basis
	55-7 <sup>čš –</sup>	Bold seeds	17.20	23.25	1.30	0.48
	120-9	Mosaic grain color	14.50	24.60	1.60	0.37
	139-1	Uniform maturity & high protein content	11.6	27.25	1.11	0.44
1012110	168-3 10 11	Dullestögreen grain colo	or # 11.70 🕤	24.20	1.35	0.67
30 kr		High yield	25.10	25.25	1.24	0.45
34-4B	<sup>₩</sup> 54-2 <sup>34-26</sup>	Shining grain color	<sup>2011</sup> 22.75	21.50	1.54	0.54
	102-1 ····	Bold seeds	15.30	21.50	1.27	0.52
24 	102-4	Bold and shining seeds	<sup>• M.J.</sup> 16.00	22.50	1.27	0.44
70 kr	104-18	High yield	30.50	25.00	1.25	0.38
And the second	*117-9	-Highest-yield		24.30		0.46
Control	1 20-94	88-81 **18. <u>()</u>	12.70	24.00	1.36	0.46
	2	2 2	16.10	23.62	1.35	0.46
AH A	3 3	46	13.00	23.75 S	1.37	0.41
	4	89. A (89.) . 0.5 (8	11.80	23.80	1.36	0.46

The results also show that random mutation results in an increase in variation for all quantitatively inherited characters; however, there was decrease in the general mean of the irradiated populations with some exceptions. Thus, the results confirm studies by Rajput (16) who found that in the  $M_{\rm 2}$  generation of mungbean, positive or negative shifts occurred in the mean values for all the polygenic traits except mean pod length. Also the coefficient of variability increased in all treatments for all the traits. Similar results were reported by Brock (4) on Arabidopoie thaliana, Gardner (9) on maize, and Bartlett et al. (3) on Tribolium which also showed that mutation increased the variation for quantitative traits but smaller selection responses were achieved than with the unmutated control population.

The irradiation treatments also induced variability with regard to protein content and quality. Plants with high protein content in the  $M_1$ generation did not maintain this increase in the  $M_2$ . This is partly due to low heritability and environmental effects. This may be only an effect of irradiation, the result of lower yield, etc, and not a genetic change. The observations on protein content in M2 pregenies did not confirm those of Mujeeb and Greig (13), who found that in Phaseolus vulgaris (L.), the protein content of all the mutants was similar to that of the control. Some of the  $M_2$  progenies showed a small range of variation in methionine and trytophan. The maximum tryptophan content in the control was 0.46 (on protein basis), whereas some M<sub>2</sub> progenies showed a content of 0.67. 411.

We conclude that the variability in most of the characters studied in the progenies of the irradiated material was higher than that in the control plants. Thus, we suggest that mutation, breeding can be an effective tool in bringing about an improvement in the production potentials of mungbean. Thus, we suggest that mutation of mungbean. Thus, we suggest that mutation for the provement in the production potentials of mungbean. Thus, we suggest that mutation for the provide the production potentials of mungbean. Thus, we suggest that mutation for the provide the production potentials of mungbean. Thus, we suggest that mutation for the provide the production potentials for the production potentials potentials the production potentials for the production potentials potentials potentials potentials for the production potentials potentials potentials potentials potentials for the production potentials potentials potentials potentials potentials potentials potentials potentials potentials for the potential potentials pot

- 1. Bahtt, B.N., et al. A giant variant in green gram (*Phaseolus aureus* Roxb.) (Curr.) Sci 0(41) (1972)23:854-855. Sk and built done for about the past word date for any dra assets smorthly and the form
- 2. Bari, G. Effect of chronic and acute irradiation on morphological characters and seed yield in flax. Rad. Bot. 11(1971):292-302.

3. Bantlett, A.C. M.Changes in quantitative & Alexandre

- - radiations. Rad Bot. 7(1967):193-203.
  - 5. The role of induced mutations in plant improvement. Rad. Bot. 11(1971):181-196.
- Dahiya, B.S. Improvement of mungbean through induced mutations. Indian J. Genet. 33(1973) 3:460-468.
- Davies, C.R. Effects of gamma irradiation on growth and yield of agricultural crops. 1. spring sown wheat. Rad. Bot. 8(1968):17-30.
- 8. Effects of gamma irradiation on growth and yield of agriculture crops.-II. Spring sown barley and other cereals. Rad. Bot. 10(1970):19-27.
- 9. Gardner, C.O. Genetic variation in irradiated and control inoculation of corn after ten cycles of mass selection for high grain yield. Induced Mutations in Plants, IAEA, Vienna, 1969. pp 469-476.
- 10. Gaul, H. Mutations in plant breeding. Rad. Bot. 4(1964):155-232.
- 11. Gunkel, J.E. and A.H. Sparrow. Aborrant growth in plants induced by ionizing radiation in abnormal and pathological plant growth. Brookhaven. Symp. Biol 56 (1954): 252-279.
- 12. Gupta, Y.P. and N.B. Das. Estimation of methionine in wheat. Sci. & Cult. 20(1954): 90-91. oru 16 21250 diadee and at bluence tank isobalak
- 13. Mujeeb, K.A. and J.K. Greig. Camma irradiation induced variability in Phaseolus vul-man garts L. CV. Blue Lake. Bot. 13(1973): 15900 121-126. Heating stations of the box set reduced
- 14. Ojomo, O.A. and H.R. Chheda. The variation sa for some characters in cowpeas. *Vigna un- vi* guigulata: (L.) Walp. folowing ionizing radia tion. Rad. Bot. 12(1972):373-380.
  - Realization for monthaned southood and constraints. The Divide soundpean production, Dr. Park. Specifi
- Rajput, M.A.: Increased variability in the M<sub>2</sub> of gamma irradiated mungbeans (*Phaseolus* aureaus Roxb.). Rad. Bot. 14(1974)2:85-89.

17. Sparrow, A.H. and J.E. Gunkel. The effects as (son plants of chronic exposure to gama radiareacetul uses to Atomic Energy. Geneva 12 (1956):52-59. South through G.N., Scott Stratton of proteins in wheat brinderlour by ionbinding. Cereal Chem. 18. Spices, T.R. and R.C. Chambers. Chemical of Stratton of Proteins in Stratton 19. Udy? D.C. Estimation of proteins in wheat 33(1956):190-197:

determination of trytophan (10) proteins? Anal: - Det Chem. 21(1949):1249 1 ond 10 ends . Studs at Other 1999 1249 1 ond 10 ends . Studs at

## Discussion

Dolores: What should be the genetic basis of producing smaller seeds in mungbean hybrids?

Ramanujam: The genetic basis appears to be the negative correlation between seed size the seed number per pod. Path analysis indicates that the appreciable direct positive contribution of seed isize to seed yield is often cancelled out by the negative contribution through the indirect paths such as seed number/pod and pods/plant.

the star (star) and the start Quebral: You mentioned socioeconomic constraints that limit mungbean production, Dr. Park. Specifically, what are these appearing a low states . Bt

Park: The first problem is marketing. (The farmers do not get enough profit from their produce. Perhaps, the middle-men earn, profits but not the sal cheap

Dolores: Mr. Ballon, you indicated that one of Will your, breeding objectives.sisetos build a diverse and attain homozygosity. 3 How do you intendato do Face this as at merner as contained an environment to be to Ballon: We intend to produce improved varieties with a wide genetic base in pest and disease resistance, and nutritional, quality. As, soon as these genetic sources are wrapped up in one variety, we intend to advance generations to

attain homozygosity to facilitate the release of approved varieties to the farmers. Cowell: Dr. Konno, you indicate inputs of 30-40 kg/ha of MgO for adzuki bean production. This

seems quite high. Do you have a magnesium deficiency in many areas used for adzuki bean pro-duction, or does the bean require unusually large amounts of magnesium for growth?

ausoprat farings dasts A. The der, B.d., theod Konno: We apply magnesium as recommended by previous research findings. We have observed Mg de-ficiency in some areas. And, we also know that Mg is important for pod formation and root nodule formation.

258;

- 322

<u>Cagampang</u>: In your various interspecific crosses, is mainly due to the increase of new nodes with Dr. Ahn, you failed to mention which desirables the leaves; however, there is also a slight increase properties you wish to transfer to the progeny. What do you wish to attain in your interspecific hybridization work?

Ahn: To widen the scope of genetic resources mobilization, and to clarify the evolutionary relationships of these four species.

Cagampang: Have you done cytogenetic and biochemical studies to support you hybridization?

Ahn: Only the observation of chromosomal association at meiosis in both parents and their hybrids.

Arwooth: Has the name Phaseolus aureus been changed to Vigna radiata only on the basis of floral morphology?

Ahn: Not only on floral morphology but also sereological reaction, isozyme banding pattern, and reticulation pattern of pollen grains.

Arwooth: Could the botanical name of mungbean be changed back to Phaseolus spp?

Ahn: Absolutely not.

Dolores: Which of the parents in that cross where complete sterile progenies were obtained are resposible for the transfer of sterile genes to the offspring? Is there anything you can do to make them fertile?"  $y \in [1, 2]$  is a set

W. Sector

97113 (133)

Ahn: The sterility of the interspecific hybrids are not due to sterile genes or to plasmic factors that are found within a species. The hybrid sterility is due largely to chromosomal heterology and/or adverse genic interactions of differentespecies 1.1

Dolores: If mungbean, blackgram, rice bean, and adzuki bean are closely related, do they come from repaincrease your source of photosynthate? the same species?

Ahn: No. The barriers were broken down artificially; they are still reproductively isolated under natural conditions.

Dolores: How did you apply colchicine to double the number of chromosomes in the hybrid mungbean?

Ahn: I applied colchicine by dipping the cut branches into a 0.01% agueous solution for six hours in the shade which is patterned after the technique used by Smart and Black, and then rooting them under a mist propagator.

Laing: In varieties which show increased LAI after flowering, does the new leaf area occur on new branches, on new nodes?

of new branches at lower population densities -Tabout 100,000 to 200,000 plants/ha.

Palis: Did you observe any mungbean leaf photorespiration in your gas exchange studies?-

Kuo: No. But we would like to pursue this area of study in the future. BOOM BLE STOP

Ballon: Results obtained from the growth regula-11.10 tor are very encouraging. Would these chemicals have the same effect in the Philippines? What is the name of the chemical company distributing kinetin and BNOA?

Kuo: With the suitable choice of variety, stage \ of plant growth, and method of application, these chemicals should produce the same effect in the Philippines. Both kinetin and BNOA can be obtained from Sigma Chemical Company.

Wang: Do you think that sucrose synthase in seed results primarily from screening high yielding varieties? It seems from Figure 7 that high sucrose is found in the seed of high yielding varieties.

Kuo: Soluble sugar content in the seed shown in Figure 7 was obtained from the total seeds harvested at the specifc sampling date. On the other hand, unpublished results of studies with sucrose synthese activity at specific stages of individual seed development from varieties with contrasting yield potential showed no major\_differences in this enzyme activity although there was a difference in pod number.

Laing: RoThe new leaf area is probably more aff 200 (b) ( Group efficient: at photosynthetic fixation, why do you spaseem to have large competitive effects between seeds and leaves since the new leaf area should

> Kuo: Ideally, new leaf area should be already produced when the photosynthate is most needed for seed development but not at the stage when seed development is initiated and plant still has to provide photosynthate for making new leaves.

Dolores: Mr. Chen, how does defoliation affect pod setting and seed viability?

Chen: We have speculated that an active component in the leaves may be synthesized which causes Sr. embryo abortion. Immunusuppressive chemicals could suppress this reaction. WWWe still don't know the function of defoliation on pod and seed set. 88 国动行行 推进工程

Dolores: Which scientific name is more acceptable for mungbean, Phaseolus aureus or Vigna radiata?

Kuo: The increase of LAI after the first flowering so Chen: Vigna radiata.

# List of Participants

	DELEGATES TRUT (55, 70, 40)	และหม่องร้องรัสมีส์รัฐระ CSIPO	(戸内):木. (ノナ長)半	and and and	
2. Dr. 3. Mr.	D.F. Beech R.J. Lawn I.M. Wood	o esta de Concentra y esta de la concentra de Concentra de la concentra de la		<b>0</b>	1 / - 1 - 10 <b>-1</b> 1
4 Mr.	Ashraful Islam	Pabna Reseau	rch Station	Bangla	desh
5.00 Dr.	D.R. Lainghan teaters	ade to the second s	an an tariga San an San tariga San ang san a	Colomb	ia ya y
6. Dr.	S. Ramanujam	IARI	5 4 m - 11		
8. Dr.	J.S. Grewals addition of B.S. Dahiya of the form	en reason g <b>PAU</b> re de Marque	· · · · · ·		
9. o.Dr. 10. s.Dr.	TIS: Sandhu and salara Chokey Singhas a salara	UAS TO A		n an tha an	at in t
11. Mr.	Mukelar Amir Rasyid Marzuki: 1940 M	이 말을 가지 않는 것이 같아요. 이 집에 있는 것이 없는 것이 없다.		Indone	
12:50 Mr. 13. (Mr.	Rasyid Marzuki Sadikin Somaatmadia	agaanta gaga Uta gaanga ayaanga Araga ayaan ayaanga ayaanga		an An an	
14. Mr.	Rasyid Marzuki Sadikin Somaatmadja Tomi Somawidjaja M. Amirshahi	±2017, <b>137</b> 757969. - 2017, 1000, 1000, 1000, 1000, 1000, 1000, 1000, 1000, 1000, 1000, 1000, 1000, 1000, 1000, 1000, 1000, 1000, 1		ана стана стана При стана с	•
15. Dr.	M. Amirshahi	University (	of Teheran	Iran	
16. Dr. 17. Dr.	M. Iwaki S. Konno C.S. Ahn	Inst. for P Nat'l. Inst	lant Virus Res. . of Agr. Sci.	Japan "	
18. Dr.	C.S. Ahn M.S. Ko	Chonnam Nat Kyungsang U	'l University niversity	Korea	
20 10	b not an an horner an ter	gene beserv gestbeget. Historia	at parts de la sur a	Malavs	la
01 0	HITE OLIVAN			· · · · · · · · · · · · · · · · · · ·	
22 Mm	abu Kacim bi Abu Rakan	MADITARY AND A MADITARY A			1 · ·
24. Mr. 25. Mr.	D.D. Cobberts Midauto es ale sens rest anti-internet	Dept. of Agi	riculture	Sarawai	(; Malays
26. Mr.	M.P. Bharati	Dept. of Agi	riculture	Nepa I	
07 1444	J.R. Lockman	Tech. Servio	ces Assoc.	Pakist	ar
27. mr.	(a) A set of the se	HTALE - STATE T	an Ilniversity	Taiwan	
27. mr. 28. Dr.	D. Chang	Hat I . I a I We		i a i maii	
	J.R. Lockman D. Chang H.H. Wang P.H. Calkins			in the second	d.
31. Mr.	H.S. Chiang	2011 10 10 10 10 10 10 10 10 10 10 10 10	।। - ভারিদেশ- রা ভালজানার ইপর্বনালনাল- ইপের্বার	이 가슴 가슴 이 가슴 가슴 옷 가슴 🔐 👘 👘	ð.
31. Mr. 32. Mr. 33. Mr.	"H.S.; Chiang M.Y. Chiang R.L.: Cowell	as pas di Mas poi	ารระบาท บริษณ์มาร 2 กัญหายายสุขิ 2 กระบาท (กระบาท)	al a an castro ∰ no association tou a castro automation	Q.
31. Mr. 32. Mr. 33. Mr. 34. Dr. 35. Dr.	H.S.; Chiang M.Y. Chiang R.L. Cowell C.G.; Kuong toda bergstar G.G.; Kuong toda bergstar G.G.; Kuong toda bergstar J.C. Moomaw research group	รษณี เสีย <mark>่ง (25 (2) (25)</mark> 28 (263 (21) <mark>(25 (2) (25)</mark> 942 (276(156) (25)) 1 765 (27) (26)	জন্ম দেশ মন কলা চাল প্ৰকৃষ্ণ ক্ষেত্ৰ নিৰ্দেশ নিৰ্দ্য কলা কৃষ্ণ ক প্ৰায় প্ৰায় ফল্যমন্ত্ৰ কলা প্ৰায়াৰ ক্ষেত্ৰ ক্ষেত্ৰ	and an order of the system and on order of the system and on order of the system of the system of the system of the system of the system of the system of the system of the system of th	a.
31. Mr. 32. Mr. 33. Mr. 34. Dr. 35. Dr. 36. Dr. 37. Dr.	H.S.; Chiang State Market M.Y. Chiang State Learn For R.L.: Cowell C.G.; Kuosa Bada Bada State J.C.: Moomaw states for set SH.G.: Parkstered bada States S.C.S.: Tsou Lage Today St	5640 . 4 <sup>8</sup> . <mark>2930209</mark> 98 583 993 998 569 942 9866 58 . 1894 <u>0</u> 966 99853 946 1894 <u>0</u> . 4673 9053 946 1895 . 4673 9054 946 . 43 8299668 8466	, tota to an arai , byinid annana , , , , , , , , , , , , , , , , ,	tour an contractions in μ Marcon Resolutions in Solid menors active Solid menors active Solid menors in anti-set Solid menors in anti-set Solid menors in anti-set	α·
31. Mr. 32. Mr. 33. Mr. 34. Dr. 35. Dr. 36. Dr. 36. Dr. 38. JeDr.	H.S.; Chiang M.Y. Chiang R.L.: Cowell C.G.; Kuong to do the star U.C.: Moomaw restartion of th.G.: Parkster of the starting S.C.S.: Tsou und the starting c.Yen Yang no sold 6660	5640 . 4 <sup>8</sup> . <mark>2930209</mark> 98 583 993 998 569 942 9866 58 . 1894 <u>0</u> 966 99853 946 1894 <u>0</u> . 4673 9053 946 1895 . 4673 9054 946 . 43 8299668 8466	in une un en un en un Sabadomus binigi Sus en petios sis sol ense add reft beaus aut tes sis sol tes	tra antina may an Alian Alexandra Elian Estrador Elianes Estato Elianes Estato Elianes Estato Elianes Estato Elianes Estato Elianes Estato	α·
31. Mr. 32. Mr. 33. Mr. 34. Mr. 35. Dr. 36. Dr. 36. Dr. 37. M Dr. 38. JeDr. 39. Mr.	H.S.; Chiang State and J M.Y. Chiang State and A R.L.: Cowell 2C.G.; Kuora and Bassies gJ.C.: Moomaw states and rH.G.: Parkster groups and the S.C.S.: Tsou und to be C.Yang and add to be C.N. Yang basement at state at heads!	Second Strates and the second	in constants and and and tables for and alucion for als canad after the gater. gater.	รรม มารารณากราชมูก กรารรายสายสายสาย อาสารสายสายสาย อาสารสายสาย อาสารสายสาย อาสารสายสาย อาสารสายสาย พระสายสายสายสาย กราชอารี พรศาสายสาย จาก โรงชา พรศาสาย	
31. Mr. 32. Mr. 33. Mr. 34. dr. 5. Dr. 35. Dr. 36. Dr. 36. Dr. 37. Dr. 38. deDr. 39. Mr. 91 desteop 40. Dr.	H.S. Chiang M.Y. Chiang R.L. Cowell C.G. Kuona bada backing J.C. Moomaw a catar good H.G. Parksengeodes are S.C.S. Tsou wastroop C.Y. Yang D. Ston Science of the C.N. Yang D. Ston Science of the N.S.Vignarajahasa select	Enteres In Drees In Cher and setting and so provide the Leaver may cash shortson the fullian of de patares: Match so	in constants and and and tables for and alucion for als canad after the gater. gater.	An rest and and a second to the second to the second to the second to the second to the second to the mode methy second to the second to faste Schelar	nka 🖓

42. Dr. Terd Charoenwatana 43. Dr. Soontorn Duangploy 44. Dr. Arwooth Nalampang	Khon Kaen University Kasetsart <sup>U</sup> University Dept. of Agriculture	<b>- Tha i 1 and</b> 
45. Mr. Phrek Gympmantasiri 46. Mr. Manas Titayawan	Chiang Mai University	X.8 94Q
47. Mr. N.C. Chen	Michigan State University	1.V.2M VU.S.AN
48. Dr. J.M. Poehlman	University of Missouri	
49. Dr. R.E. Smith	College of Agriculture	Puerto Rico
50. Dr. H.G. Zandstra	IRRI	Philippines
51. Dr. V.R. Carangal	4	17 II
52. Dr. R.A. Morris	44	
53. Mr. S.P. Liboon		1
54. Mr. A.M. Nadal		- 3 <sup>84</sup>
55. Mr. E.C. Godilano		1. 1. 1. 1. 1. 1. 1. 1. 1. 1. 1. 1. 1. 1
56. Dr. J.A. Litsinger		2 <b>1</b>
57. Mr. J.P. Bandong		211
58. Mr. M.D. Lumaban		
59. Dr. K. Moody	44	្ត ÷ព័
60. Dr. L.D. Haws	11	, *ú <sup>1</sup>
61. Mr. W.T. Herrera	Dept. of Agriculture	. hit
62. Ms. Rosalinda Tejam		ារ
63. Mr. H.A. Custodio	BPI	*(ii
64. Mr. F.B. Ballon	11	- T ( <b>)</b>
65. Ms. E.M. Catipon	11	* (č
66. Mr. I. Domingo		• <b>; ú</b> :
67. Mr. B.M. Legaspi		· II
68. Mr. L.P. Petrache	0	: 11 <sup>4</sup>
69. Ms. D. Concepcion	11	Ť <b>i</b> ľ
70. Ms. R. Almediente 71. Mr. S. Ocampo	U .	лŬ
71. Mr. S. Ocampo 72. Mr. D. Altamarino	11	-2 11 <sup>6</sup>
72. Mr. D. Altamartio 73. Dr. A. Palo	11	î U.
	13	÷ 10
74. Ms. A. Fernandez 75. Ms. E.H. Aspe	II	្លល់
76. Dr. D.A. Benigno	UPLB	10 <sup>7</sup>
77. Dr. M.B. Castillo		1°60'
78. Dr. L.L. Ilag	, u	s_68
79. Dr. F.C. Quebral	u .	÷ 11.
80. Dr. E.P. Cadapan	. 0	£00
81. Dr. R.S. Rejesus	11	<b>2.0</b>
82. Dr. I.C. Cagampang	<b>II</b>	2.10 <sup>3</sup>
83. Mr. I.G. Catedral	11	្រហ
84. Dr. R.M. Lantican	10	- <u></u>
85. Dr. D.A. Ramirez	11	Ĩų
86. Ms. D.A. Menancio	11	••
87. Ms. A.C. Dolores	() ()	11
88. Dr. R.C. Barba	SEARCA	Ш.,
89. Dr. A.O. Gagni	16	88 
90. Dr. R. Valmayor	PCARR	W
91. Dr. P. Batugal	<b>10</b>	<u>H</u>
92. Dr. R.W. Engel	USAID	
93. Mr. F. Mercado	Phil. Sugar Com.	ii Vitt <sup>y te</sup>
94. Ms. E.M. Payumo	Food & Nutrition Res. Inst.	, 1 <sup>44</sup> ,
95. Dr. J.A. Soria	MIT	
96. Mr. A.L. Abellanosa	CMU	
97. Mr. L.J. Curayang	μ. ·	10 <sup>3-1</sup> 5 - <sup>3</sup> / <sub>2-1-2</sub>

98. Mn. LaZ. Margate 99. Mr. J. Rabe	fa <b>CMU</b> hau, pash nod? FaBjcoThUniversity	Philippines
100. Mr. Mondragon	asBRI man to . top	v. II
101. Mr. F.A. Moog	mBAIn.	· · · · ·
102. Dr. R.K. Palis	UPLB	- <sub>4</sub> 20
103. Ms. V.P. Banasihan	N	н
104 Ms. C.W. Coffman		****
OBSERVERS		رؤد
105. Mr. L. Villegas	IRRI	Philippines
106 Mr. R.T. Dilag 107. Mr. R.B. Alocilja	11	11 II I
LO7. Mr. R.B. Alocilja	u 11	
108. Mr. M.B. Obusan		ала с с с с с с с с с с с с с с с с с с
109. Mr. R. Aseron	0 0	
110. Mr. N. Roxas	44	. An
111. Ms. R. Serrano	17 14	- 14 <sup>1</sup>
112. Ms. C. Bantilan		• • • • • • • • • • • • • • • • • • •
113. Ms. A. Frio	и И	••• ••• ••
14. Ms. L. Lavapiez	4	
115. Mr. L. Estorninos		
116. Mr. R.F. Apostol		
17. Mr. A. Barrion	11	
118. Mr. Ruhendi	No. 2 Take 2 The	
119. Dr. Chelliah	"	
20. Mr. R. Furoc		
21. Mr. A. Syarifuddin		
122. Mr. G. Gines	14	
123. Mr. R. Magbanua		
124. Dr. M. Raymundo	14	
125. Ms. A. Villegas		
126. Ms. E. Antonio		
127. Ms. Z. Larrosa	BPI	•••, 11,
128. Wendell Dancel		,"^ 11
129. Libertito Feliciano	а И	
130. Roberto H. Virtuocio	11	
131. Agapito Reyes		
132. Octavio Malabanan	н Н	
133. Miguel J. Catipon	11	88 * : : **
134. Delia M. Gabucan	*	
135. Pedro Tobias	11	
136. Eddi Maape	14	90 201
137. Carmelita Garcia	11 14	
138. Ruperto T. Donato	er H	
139. Maximino Aglibut	11	,
140. Estela N. Alqueza		60 1 1
141. Iluminada G. Mendoza	N	ų

:262