the #1 magazine for Tandy users

MARCH 1987 USA \$4.00 CANADA \$4.50 UK £2,50 ALSO INSIDE:

The Art of Programming

The Next Step

Public Works

New Products

CRASH!

BOMICCO

3/87


How to Fix A Blown MS-DOS Disk

THE RS-232 REVEALED
How to Make
Custom Cables

DAVE'S MS-DOS COLUMN Books for Programmers: Dave's Fave Raves

MAXTHINK An Outliner With a Difference






"Frankly, online computing costs were real ugly..."

"With GEnie" I found friends online, for less."





\$10.00+ per hour

Most online information networks can zap your computing budget faster than you can say "lightning." Not so with GEnie, the General Electric Network for Information Exchange. As part of the world's largest commercially available teleprocessing network of General Electric Information Services Company, GEnie lets you experiment with all of the fun and excitement that online computing has to offer.

Evenings, weekends, holidays. Just \$5 per hour.

With GEnie, you can make friends, set up travel reservations, get the news, be entertained, even shop for a fraction of what other information services charge.

And you get a lot for your money.

With GEnie's Tandy† RoundTable TM Special Interest Group you can discuss the latest in Tandy products and accessories; download hundreds of public domain software programs, and participate in exciting and informative online conferences. And, UPLOADS ARE FREE on GEnie!

There's more!

Meet friends old and new with GEnie's LiveWire TM CB Simulator or exchange messages with GEnie's electronic mail service. Schedule a trip with American Airlines travel service. Fun and learning for the whole family with Grolier's electronic encyclopedia. Play classic and multiplayer games. Track stock market

quotes, check market indicators and maintain an automatically updated personal portfolio online with GEnie's *Financial Services*. All this and there's more to come. New services are being added each and every month!

\$5 per hour

Only \$18 to register! Save up to 60%!

Check out the chart. Compare the savings for yourself. You'll find GEnie delivers all of your favorite services for an incomparable price, at incomparable savings.

| Compare | Services | | | | | Pricing | | | | |
|------------|----------|-----------|------|-----------|------|---------|--------------|--------------------|---------------------|-----------|
| . 6 | Travel & | SIGs/User | CB & | Financial | | | Registration | Montbly Minimum | Non-prime time rate | |
| Save* | Shopping | Groups | Mail | Services | News | Games | Fee | | 300 band | 1200 band |
| The Source | X | X | X | X | X | X | \$49.95 | \$10.00 | \$8,40 | \$10.80 |
| CompuServe | X | X | X | X | X | X | \$39.95 | none | \$6.00 | \$12.50 |
| GEnic† | х | X | X | X | X | X | \$18.00 | none | \$5.00 | \$5.00 |

*Basic rates and services shown in effect 11/86. †Non-prime time applies Mon.—Fri., 6pm—Bam local time, all day Sat., Sun., and nat'l boildays: Subject t service availability. Additional charges apply for 2400 baud and financial services.

With services and savings like these, now you can discover the friendliness of online computing without the high costs that can turn you into a downright monster. Get a happy ending going with GEnie. Sign up today!

Sign up from your keyboard today. 4 Easy Steps:

- Have your Visa, MasterCard or checking account number ready.
- Set your modem for local echo (half duplex)—300 or 1200 baud.
- Dial 1-800-638-8369. When connected, enter HHH
- At the U#= prompt enter XJM11898,GEnie then RETURN.

Need help or more information? No modem yet? We can help. In U.S. or Canada call 1-800-638-9636.

† Tandy is a registered trademark of Tandy Corporation.

GEnic[™]
Stay online longer, for less.



General Electric Information Services Company, USA

GEnie rates and services subject to change. Uploads are free during nonprime hours at 300 or 1200 baud. Some services offered on GEnie may include additional charges. FRANKENSTEIN ™ © 1931, renewed 1959 Universal Pictures Company, Inc. All rights reserved. Licensed by Merchandising Corporation of America, Inc.



Instant Spelling Checker and Thesaurus

CHECKS YOUR SPELLING AS YOU TYPE...and much more!

The Choice Is Clear!

Spelling Checker Instant Proofing

Screen Proofing Disk File Proofing Word Count Add. Word Limit Correction Feature Displays Dictionary Displ. Hyphenation Safe Exit One Step Installation Copy Protected

Thesaurus

No. Lookup words Min. Disk Space

Price

Circle 245 on Reader Service card.

IBM PC @ IBM, Whoops @ Cornucopia

Whoops Lightning

| Full | Partial |
|------------|------------|
| Dictionary | Dictionary |
| V | ~ |
| - | No |
| 50,000 | 80,000 |
| 15,000 | 300 |
| ~ | - |
| ~ | No |
| - | No |
| - | No |
| - | No |
| No | No |

| 10,000 | 5,000 |
|---------|---------|
| 39K | 98 K |
| \$49.95 | \$99.95 |

Wordstar ® MicroPro, DeskMate ® Tandy, PFS: Write ® Software Publishing Corp., PC-Write ™ Quicksoft,

Makes proofing easy.

In addition to an on-line thesaurus, Whoops offers you all the benefits of a traditional spelling checker, plus the added convenience of an instant spelling checker. Whoops can work from within your word processing program, proofing each word as you type so you can always be confident that your text is correct. Whether you use Wordstar®, DeskMate®, PFS:®Write, LeScript™, PC-Write™, Microsoft® Word, or just about any other word processing, or spread sheet program, you'll find that Whoops makes your work a pleasure.

Acclaimed

"Given the sophistication of this program, it is surprisingly easy to use. Especially impressive is the operating speed." Software Reports 4/23/86

Guarantee

If you aren't completely satisfied with Whoops, return it within 30 days for a full refund of the purchase price. Computer must be IBM PC compatible with at least 256K of RAM.

More Low Prices

| Lescript (MS/DOS) -\$199.95 | 139.99 |
|------------------------------|--------|
| Lescript (TRS-DOS) -\$129.95 | 83.99 |
| Whoops (MS/DOS) -\$ 69.95 | 49.95 |

Prices good thru 3/87, so order now!

CALL NOW TOLL FREE

1-800-343-2432

(In CA, call 415-528-7002) Software Sales, P.O.Box 5028 Walnut Creek, CA 94596

- INTEGRATES into 11 different word processing programs incl. Wordstgr. Allwrite. Lescript. Superscripsit. Scripsii, Deskmate, Lazy Writer, and Electric Pencil (specify), Begins proofing at the stroke of a key, where possible returns you to word processing of corrected text on screen.
- DISPLAYS CORRECT SPELLINGS If you don't know the correct spelling, EW will look it up for you, and display the dictionary.
- VERIFIES CORRECTIONS: If you think you know the correct spelling of a word. EW will check it for you before making the corrections.
- HYPHENATES AUTOMATICALLY: (Optional). Inserts discretionary byphens throughout text.
- GRAMMAR & STYLE CHECKER: (Optional). Identifies 22 types of common errors. Makes suggested corrections with the stroke of a key. Runs within EW
- 50,000 WORD DICTIONARY: Uses only 2% bytes per word, add as many words as you wish.
- FAST CORRECTING: In as little as 30 seconds, Electric Webster can return you to your Word Processing program. with your text fully corrected and on your screen.

Still #1

Electric Webster, a fantastic spelling and grammar checker!" 80 Micro 4/85



"The Cadillac"

of spelling checkers 80 Microcomputing, 9/82

VOTED #1: For the second straight year. Electric Webster was voted the #1 spel ling checker in the 30 Micro Reader's This dictionary not published by the original publishers of Choice Awards. (1/83, 1/84).

Electric Webster is the best. Just read any review in any magazine and I don't believe that you will find even one disagreement to that statement." CINTUG Cincinnati's Users Group Mag. 4/83

"Now there's a program called Electric Webster that would let me write to Presidents and Kings and never feel embarrassed. Miss Mulberry would give Electric Webster an A+ and so will you." Computer User, 1/84

"The most helpful program I've found is Electric Webster. After looking at nine proofreading programs. I've settled on Creative Computing, 11/83

Special New Year Prices!

TRS-80 Electric Websier 3 89 95 - 59 95 w/Correcting Feature \$149.95-119.95 S-40-05- 30-05 Hyphenation 5-49-95-39-95 Grammar & Style THE WORKS \$340.05-170.95 MS/DOS or CP/M Electric Webster w/Correcting, Hyph. G.&S. \$129.95 DEMO for any of Above

Prices good thru 2:87, so, order now? Gircle 45 on Reader Service card-

Cornucopia Software, Inc. (415) 524-8098 Box 6111, Albany, CA 94706

Webster's Dictionary or their associators.



2701-C W. 15th • SUITE 612 • PLANO, TX 75075 • (214) 680-8268

HI RESOLUTION GRAPHICS

THE GRAPHICS SOLUTION by mm.

Labs \$189.96

Fin the best H-Res board on your Mod II or 44P. Far superior to Radio Shack's board, the gen will open up a new world of graphics applications. Graphics basic is included along with 39 other H-Res demor & Supplications and a detailed user manual. All major operating systems are supported and the H-Res stones can be privated not 20 opposity pristers. Installation is simple with a cition internal board H-Res, too & Low-Res graphics can at the displayed simulations. Use the state of the termination on the market and additional H-Res solvens is available. Call for further details. Specify Mod II, Mod 4, 4P or 4D when ordering. WAS \$299.95 REDUCED TO \$199.95 SALE \$189.96

| 30 PLOT | 39.90 |
|----------------------------|--------|
| MATHPLOT | 39.95 |
| BASICE | 39.95 |
| SLIDESHOW | 19.95 |
| PCHAR | 14.95 |
| DRAW | 39.95 |
| BIZGRAPH was 98.00 now | 75.00 |
| ADVANCED LET'S WRITE MUSIC | 49.95 |
| xT.CAD was 449.95 now | 245.00 |
| SURFACE PLOT | 39.95 |
| G BASIC 3.0 FOR R/S BOARD | 49.95 |
| TOURNAMENT CHESS | 49.95 |
| TOURNAMENT REVERS! now | 29.95 |
| 3-D TIC TAC TOEnow | 19.95 |
| LIFE & SPIROGRAPH | |
| FRACTALS | |
| | |

The TRS-80 **GRAB BAG**

If you own a TRS-80 (Mod I/III/4), and you are a chance taker, or a gambler and LOVE surprises, ou GRAB BAG may just be for you. Send us just 39.95 along with our standard \$3.00 shipping, and we will comb the far reaches of our warehouse. We will ship you a surprise package worth more than \$200.00. It may be computer books, disk programs, tape programs, other goodies or assortments of all. Pro-grams will be guaranteed to run and replaced if they don't. Some items may be old, some current.

Refunds or exchanges are not allowed but we know that you won't be disappointed.

SCHOOL UTILITY AND EDUCATIONAL

| Power Reading (Speed Reading) | 64.5 |
|-----------------------------------|------|
| Addtl courseware disk for above . | 16.5 |
| Test Question Data Bank III/MS | 49.9 |
| Test Generator/Drill III | 34.5 |
| Football Scouting III | 49.9 |
| Basketball Statistics III | 39.8 |
| Baseball Statistics III | 39.9 |
| Student Schedule Data Base III | 49.9 |
| Teacher Evaluation III | 39.9 |
| HBJ Computer SAT Mod III/MSDOS . | 79.9 |
| Teacher Evaluation III | 39.9 |
| MACRO Typing Tutor I/III/4 | 39.9 |

SUPERDIRECTORY

Index all of your diskettes and disk files with SUPERDIRECTORY. This unique with SUPERDIRECTORY. This unique program will read all of your disk files, generate a master library sorted by file name or extension along with the ap-propriate disk number. Your master in-dex can be sent to the printer or brought to the screen. We even include an editor to the screen. We even include an editor so you can add one line of comments to each file in the library. While SU-PERDIRECTORY runs on the Model I or III (4/4P/4D in the MOD III mode), it will read and index Model 4 diskettes while in the Model III mode. When or while in the Model III mode. When or-dering, Model I or Model III must be specified. Also, please inform us if you are going to run it on the Model 4P as an additional file is needed. Retail \$49.95 SAVE 20% NOW \$39.95

GRAPHICS AND GAMES

| Powerdraw I/III | 34.95 |
|-------------------------------------|-------|
| PowerDot II Mod I/III Spec. Prntr | 39.95 |
| Meltdown (Nuclear Powerplant) I/III | 19.95 |
| Gamepak-3 (Funnyface, Match, etc.). | 29.95 |
| Mask Maker Model 4 | 39.95 |
| Datagraph I/III/4 | 74.95 |
| Datagraph w/Pie Chart Option 1 | |

OPERATING SYSTEMS

| DosPlus | 4A with M ZAL | 129.9 |
|----------|-------------------------------|-------|
| | 3.5 I/III Specify | 79.9 |
| Multidos | Version 2 Mod I/III Specify . | 79.9 |
| Multidos | 80/64 Ver 2 Mod 4 | 89.9 |

MOD 4 BY JACK

A complete re-write of the Mod 4 manual in English! .. Only \$9.95

| Fast/CMD run TRSDOS 1.3 in 4 @ 4 | |
|--|-------|
| | 29.95 |
| J&M Memory Minder Mod I | 84.95 |
| J&M Memory Minder Mod III/4 | 74.95 |
| The Toolbox for LDOS I/III | |
| The Toolbelt for TRSDOS 6 | |
| ALCOR C Complete System | |
| ALCOR Multi-Basic Compiler | |
| ALCOR Pascal | |
| Superkeys (Keyboard Macros) Mod II | |
| | |
| AND THE PROPERTY OF THE PARTY O | 19.95 |
| AOS Utils (Varkeep & Screenpacker) | |
| Pascai-80 I/III | 59.95 |
| AS Public Domain Disks | 9.95 |
| Zuess Editor/Assembler I/III/4 | 74.95 |
| System Diagnostic VIII/4 Specify | 69.95 |
| Trashman I/III | |
| Faster I/III | |
| RPM Disk Drive Timer | |
| DSMBLR III I/III | |
| Pro-Duce Mod 4 Disassembler | |
| | |
| Accel 3/4 Basic Compiler I/III | |
| Dostamer Mod 4 or MSDOS | |
| Pro-Wam (Mod 4 Window Mgr) | |
| Z-Basic Compiler 3.0 | |
| Monitor 5 I/III/IV | 19.95 |
| | |

ELECTRONIC **BULLETIN BOARDS**

RUN YOUR OWN BULLETIN BOARD

You too can be a sysop. Run your own BBS and open up your computer to the outside world.....Imagine a real time electronic message center in your own

COMPLETE SYSTEMS

| COMPLETE SISTEMS | , |
|--|-------|
| INFOEX-80 I or III (will run on hard | disk) |
| | |
| FAST-80 for the Model 4/P/D | 74.95 |
| BBS-PC IBM or Compatibles | |
| Call for additional details | |
| Decrease of the Automotive Automo | |

BOOKS, WALL CHARTS & MISC

| Using SuperUtility | . 17.95 |
|---|---------|
| Super Utility Tech Manual | . 13.95 |
| Rom Routines Documented I/III/4 | . 19.95 |
| TRSDOS 6 Programmers Guide | 19.95 |
| Green Screens I, III, 4/4P | |
| Diskettes DSDD 10 in Plastic Bx | 9.95 |
| Sentinel Color Disks in " " | . 14.95 |
| Wall Charts, specify Profile, Visicalc, | Super- |
| Scripsit, Mod III or Mod 4 BASIC | . 4.00 |
| TRS-80 For Kids 8 to 80 Vol 1 | . 7.95 |
| TRS-80 For Kids 8 to 80 Vol II | 7.95 |
| Maintain & Service your Computer . | 11.95 |
| Comp. Communications Tech | 10.95 |
| Electronically Speaking | |
| Practice Problems in Numbers/Logic. | 7.95 |
| Inside your Computer | |
| TRS-80 Data Files (Disk Not Incl) | . 3.00 |
| The World Connection | 6.95 |
| IBM PC for Kids 8 to 80 | 10.95 |
| Annotated Basic Vol I or II | 3.00 |
| The Compaq Users Handbook | 10.95 |
| ABPC a Kids Guide to the IBM PC . | 7.95 |
| | |

Send for Our New Catalog **TRS-80 MSDOS**

DOSTAMER

By the Babbage Patch

Reduced NOW

Just

ner for 1000, PC/MS-49.95 \$49.95

You have heard of DOS manager type programs in the MS-DOS world. Now the Mod 4 has one too. Rated 4½ stars by 80 MI-CRO, it has 10 full user menu screens to customize your DOS. Help menus are in-cluded and now, for a first, you can comment all your directory entries. Tag/Untag all files for mass copy/kill etc. Over 200 user defined keys. We highly recommend this outstanding software package.

APPLICATIONS

| ENBASE (Data Base) I/III | |
|------------------------------|-------|
| | 60.05 |
| | 40.00 |
| SuperDirectory I/III specify | 39.95 |
| Ultraterm VIII | 44.95 |
| Ultraterm 2.0 w/auto log-on | 59.95 |
| Modern 80 I/III | |
| Modern 80 Mod 4 | 79.95 |

The Programmer's Guide To LDOS/TRSDOS6

Five star rated by 80 MICRO, The Programmers Guide is a must have book. 200 Pages-Sale 19.95 Retail 24.95

WORD PROCESSORS AND PRINTER DRIVERS

| Lazy Writer I/III/4 Specify | 119.95 |
|--|--------|
| Lazy Font I/III/4+3 Specify | 44.95 |
| M-Script I/III/4 | |
| LeScript I/III/4 | |
| LeScript MSDOS 1000/1200, etc | 169.95 |
| PowerDrivers for SuperScripsit and E | p- |
| sons, C. Itoh Prowriter, Starwriter an | d Oki- |
| data 92 for I/III/4 specify Printer | 29.95 |

SUPER UTILITY PLUS

By POWERSOFT

VOTED AS THE OUTSTANDING UTILITY BY 80-MICRO READERS

PROTECTED MEDIA

BUY SUPERUTILITY PLUS

3.2 FOR MOD I/III OR 4/4P FOR MOD 4/4P AT \$74.99 AND RECEIVE THE NEW BOOK USING SUPERUTILITY PLUS

FREE A \$100.00 VALUE FOR ONLY \$74.99

SUPERUTILITY/PC NOW \$84.95

BUSINESS SOFTWARE

| FBN General Ledger Mod III | 150.00 |
|-------------------------------------|---------|
| Powermail Plus I/III/4 Specify | 79.9 |
| Powermail Plus w/Text Merge | . 99.9 |
| The Basic Checkbook I/III | . 64.9 |
| Loan Amortization Mod III | . 29.9 |
| Inventory Control ICS Pro Mod I/III | . 89.98 |
| SPS Statistical Analysis (Call) | 150.00 |
| The Home Accountant | 69.9 |
| Lynn's Payroll System III or 4 | . 49.9 |
| Lynn's Accounts Receivable Mod III | . 29.9 |
| Lynn's Easy Mail Mod III | 29.9 |
| | |

TRSDOS-MSDOS Conversion Utilities TRSCROSS only 89.95

This program is a must for converting TRS-DOS type files to the PC/XT/AT and all true IBM compatibles. TRSCROSS runs on the PC's and Clone's and converts basic programs on the fly. All Model III and IV disk ormats are supported. NEWDOS 80, LDOS. MULTIDOS and TRSDOS. Model I diskettes must be in double density to be converted. TRSCROSS will also move files from IBM types back to the TRS-80's.

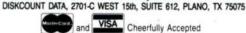
MSDOS SOFTWARE

| Libotopt | 1/9.9 |
|--|----------|
| Microsoft Word | . 299.9 |
| PFS Write | 99.9 |
| Typing Tutor III (Simon & Schuster) | 34.9 |
| Volkswriter Delux | 149.9 |
| Websters New World Spelling Chec | |
| AND DESCRIPTIONS OF THE PARTY O | . , 54.9 |
| Websters New World Thesaurus | 59.9 |
| Word Perfect 4.1 | |
| Multiplan | 149.9 |
| SuperCalc 3 | . 299.9 |
| The Twin (1-2-3 Clone) | 79.9 |
| Cornerstone (Infocom) | 94.9 |
| PFS File | 99.9 |
| PFS Report | 89.9 |
| RBase 5000 | . 389.9 |
| Reflex | . 129.9 |
| Copy II PC | 29.9 |
| DosTamer | 49.9 |
| Fast Back 5.1 | 149.9 |
| Microsoft Windows | . 79.9 |
| DosTamer Fast Back 5.1 Microsoft Windows Norton Commander Norton I Billities 3.1 | 56.9 |
| MONION CHILDREN S.T | / 0.0. |
| 1 Dir | . 79.9 |
| PC Tools | . 49.95 |
| Printworks | . 59.98 |
| SideKick (non-protected) | 59.96 |
| Sideways | 54.95 |
| Superkey | 59.95 |
| Traveling SideKick | 59.98 |
| Dollars & Sense 2.0 | 139.98 |
| The Home Accountant Plus | 79.96 |
| Managing the Market | 129.96 |
| Managing Your Money | 149.96 |
| Better Basic | 149.90 |
| Microsoft Quick Basic Comp | 79.95 |
| Microsoft C Compiler | 349.95 |
| Microsoft Macro Assembler Certificate Maker | 129.90 |
| Certificate Maker | 149.95 |
| | |
| Draw (Windows version by Microgra | |
| | 169.96 |
| Prodesign II | |
| PFS Graph | . 99.95 |
| The Print Shop | 49.90 |
| The Print Shop Graphics Library | 29.90 |
| BPI General Accounting | 349.95 |
| DAC Easy | 54.95 |
| Alge Blaster | . 44.95 |
| Loderunner | . 29.96 |
| Infocom 4-in-one Sampler Evelyn Wood's Dynamic Reader | 7.95 |
| Everyn Wood's Dynamic Header | . 64,95 |
| F-15 Strike Eagle | . 29.95 |
| Flight Simulator | |
| GATO Computer S.A.T. (H.B.J.) | . 34.95 |
| Computer S.A.T. (H.B.J.) | 79.95 |
| Jet | . 44,95 |
| Math Blaster | 39.95 |
| Mind Prober | . 39.95 |
| NewsRoom Pro (New) | . 99.95 |
| Sargon III | . 34.95 |
| | |

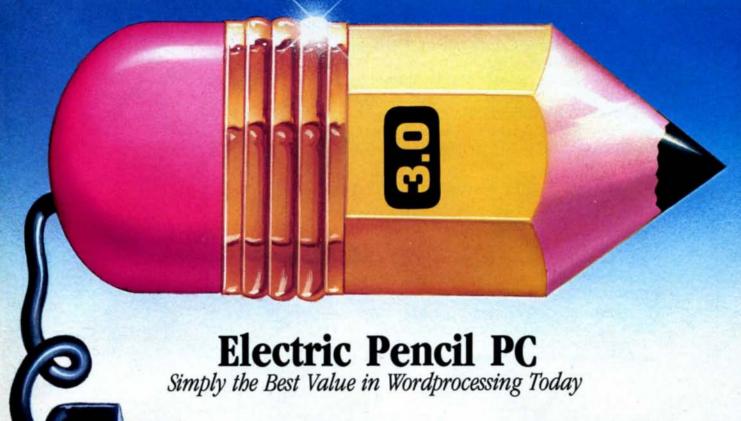
214-680-8268 OPEN MON.-FRI. 10-7 CST

Send Cash, Check or Money Order. Please add \$3.00 for UPS Shipping or \$5.00 For US Postage & Insurance. COD's send an additional \$3.00 COD fee. All COD's will require cash or certified upon delivery. Foreign orders are welcome. All shipping charges assumed by purchaser.

When ordering by mail, please specify computer and model number.
Phone Your Order In Today Or Mail To:



and VISA Cheerfully Accepted Encyclopedia sets require \$5 for UPS shipping.



With as many features as wordprocessors selling for 10

times the price, Electric Pencil PC was designed to be sophisticated enough for the professional user yet simple enough for the beginner. Our "Quick Start Guide" will have you writing, editing, and printing in less than 20 minutes. Once you have the basics, any of 500 functions are available with a simple key-stroke. The on-screen help and extensive tutorial windows are like having a manual on disk.

There may be only two methods left for writing: a no. 2 pencil or the power of Electric Pencil PC. You'll be impressed with this full-featured wordprocessing system at a revolutionary price . . . we guarantee it!

• Set screen, text, underlined, bold & marker colors • All prompts in English (no codes or numbers) • Recover last delete from cut and paste buffer ● Built in disk file recovery ● Definable function keys ● All "wordprocessing keys" are used ● Designed especially for the IBM PC & compatibles ● Definable screen width . Embedded printer control commands Automatic character translation • Repeat function • Chain disk files when printing . Append files in memory . include files from disk within text . Verify option with load & exit . Centering . Conditional paging and page numbering . exit • Centering • Conditional paging and page numbering •
Remark command in text • Print any part of text or range of pages • Over 80 individual on line help screens • DOS or expanded keyboard buffer • Toggle between main/alternate text files • Optional ASCII file save/load • Parallel & serial drivers (RS-232) • "Pause" command in text • On screen print preview . Single word spell check . Customize dictionary . Auto-learn & correct misspellings • Build "specific" dictionaries • Auto hyphenation, user defined • Dvorak, French, German & Spanish keyboard drivers • Automatic file backup • Runs on floppy or hard disk • Keyboard macros • Automatic key entry files . Simple 1 or 2 key command structure . Multiple search & replace functions . User timed auto-file save . 270 page 2 color manual • split screens (up to 6) •

FULLY MENU DRIVEN

EXTENSIVE ON SCREEN TUTORIALS

NOT COPY PROTECTED

WORKS WITH ANY PRINTER

MULTI-LINE HEADERS & FOOTERS

P RE-DEFINE ENTIRE KEYBOARD

WINNER OF THE GOLD MEDAL & PROGRAM OF THE YEAR AWARD, CREATIVE COMPUTING MAGAZINE

MONEY BACK GUARANTEE

Electric Pencil PC is unconditionally guaranteed for 30 days (less shipping). There is a \$10.00 restocking fee if the disk envelope seal is broken.

For Texas Orders or Additional Information Call (214) 234-8466. Mail in your order today or, for immediate shipment,

CALL TOLL FREE

Introductory Offer



Offer will expire 3/1/87

COD's welcome. Please add an additional \$3.00 COD fee. On all foreign orders, shipping cost is assumed by the buyer







Circle 361 on Reader Service card.



ELECTRIC SOFTWARE CORPORATION

9230 MARKVILLE DR. DALLAS, TEXAS 75243

MINIMUM HARDWARE REQUIREMENTS:

IBM-PC/XT/AT or compatibles and Tandy 1000, 128K memory, one disk drive, PC-DOS, MS-DOS 2.0 or higher. Color or monochrome monitor

MS-DOS is a trademark of MicroSoft Corp. IBM and PC-DOS 2.0 are registered trademarks of International Business Machine Corp. Tandy is a registered trademark of The Tandy Corp.

Do you have a new Tandy MS-DOS computer or PC compatible? And do you have a LOT of data (word processing, spreadsheet, etc.) from your TRS-80™ that you'd like to keep using with MS-DOS, without having to re-type? How about BASIC programs you've written that you'd like to keep using? Or DeskMate™ files?

Pssst. Over here. We can help you. TRSCROSSTM is what you need.

TRSCROSS™ runs in your PC or compatible, yet directly reads your double-density TRS-80™ diskettes, so that you may simply copy them over to MS-DOS. Converts while copying. Everything is done in ONE STEP! Easy and fast.

Exclusive! TRSCROSS converts SuperSCRIPSITTM files to ASCII, while copying. This is a tremendous time-saver, as other transfer programs will force you to go back and convert your files before transferring to MS-DOS is even possible.



See the FOUR STAR review in the Feb. '87 issue of 80-MICRO, as well as the glowing review in the Jan. '87 issue of COMPUTER SHOPPER!

Also see our FULL PAGE AD in THIS issue for more details. If you have any questions, please write or call. - Only \$89.95.

We have hundreds of letters/comments on-file complimenting us on the ease of use in transferring files with TRSCROSS. Save yourself LOTS of time and trouble. We are the UTILITY SPECIALISTS. Trust us. We will not steer you wrong.

SUPER UTILITY/PCTM is another of our products that you might like to have for your MS-DOS computer (combo-special with TRSCROSS at only \$49.95*). It allows you to restore deleted files, modify files or sectors, search for data, change file/directory/volume names and attributes, and more. This powerful utility is not protected, and runs from floppy or hard disk. Supports most PC's and compatibles, including the TANDY 2000. Normally SU/PCTM sells for \$89.95, but if you buy it at the SAME TIME as TRSCROSS*, it's only \$49.95!

Other PC/MS-DOS software we endorse, use, and sell:

Microsoft Word \$325, WordPerfect \$369, MultiMate \$359, Smartcom II \$99, Lotus 1-2-3 \$369, Symphony \$519, Framework II \$519, Multiplan \$139, R:BASE System V \$519, dBASE III + \$519, Reflex \$99, PFS:Prof. File \$179, Turbo Pascal \$69, Microsoft C \$329, QuickBASIC \$69, MS-Windows \$69, COPY II PC \$29, Fastback \$139, SideKick (NCP) \$59, SuperKey \$49, Crosstalk \$139, Managing/Money \$139, DoubleDOS \$39, Disk Optimizer \$39.

Prices subject to change. Call for latest info. Support is by the manufacturer only. Some programs require more than 128KB and more than one drive. Most programs require DOS 2.0 or later, and many products do not support the TANDY 2000. Opened packages cannot be returned. Most orders shipped within 24 working hours. Tex. residents must add sales tax. Orders must be prepaid. Visa/MC is OK.

Save 25% on most items! FREE UPS ground shipping on orders over \$100! (Otherwise add \$5 ground / \$10 air.)



PowerSoft Products

17060 Dallas Parkway, Suite 114 Dallas, TX 75248 • (214) 733-4475 PUBLISHER Peter Hutchinson

EDITOR-IN-CHIEF Eric Malonev

EXECUTIVE EDITOR

Michael E. Nadeau MANAGING EDITOR

Karen E. Pope REVIEW EDITOR Jeffrey Frentzen COPY EDITORS David E. Essex Anne Freed

John Kraichnan TECHNICAL WRITERS Dave Rowell Ryan Davis-Wright

TECHNICAL EDITORS Mare-Anne Jarvela Beverly Woodbury

LOAD 80 TECHNICAL EDITOR Keith Johnson

EDITORIAL ADMINISTRATION Whitney Karr

ASSOCIATE EDITORS
Hardin Brothers
David Engelhardt
John B. Harrell III
Terry Kepner
Thomas L. Quindry

ADVERTISING SALES DIRECTOR OF SALES William J. Smith

ACCOUNT MANAGERS Gary Clocci Michael Wozmak 1-800-441-4403

WEST COAST OFFICE 1060 Marsh Road Menlo Park, CA 94025 415-328-3470 SALES MANAGER

Peter KJ Montross ADVERTISING COORDINATOR Judy Walker

ADVERTISING SECRETARY Georgianna Forest

BUSINESS MANAGER Bradford N. Dixon

MARKETING/PROMOTION DIRECTOR Jane Butterfield





Article submissions from our readers are welcomed and encouraged. Inquires should be addressed to: Submissions Edtior, 80 Pine Street, Peterborough, NH 03458. Include an SASE for a copy of "How to Write for 80 Micro." Payment for accepted articles is made at a rate of approximately \$50 per printed page; all rights are purchased. "TRS-80, Scripait, and TRSDO2 are trademarks of Radio Shack, a division of Tandy Corp.

80 Micro (ISSN-0744-7868) is published monthly by CW Communications/Peterborough Inc., 80 Pine St., Peterborough, NH, 03456. Phone: 603-924-9471. Second class postage paid at Peterborough, NH, and additional mailing offices. (Canadian second class mail registration number 9563.) Subscription rates in U.S. are \$24.97 for one year, \$38 for two years, and \$35 for three years. In Canada and Mexico \$27.97—one year only, U.S. funds drawn on a U.S. bank. Nationally distributed by International Circulation Distributors. Foreign subscriptions (surface mail), \$44.97—one year only, U.S. funds drawn on a U.S. bank. Foreign subscriptions (air mail) please inquire. In South Africa contact 80 Micro P.O. Box 782815, Sandton, South Africa 2146. All subscription correspondence should be addressed to 80 Micro, Subscription Department, P.O. Box 981, Farmingdale, NY 11737. Please include your address label with any correspondence. Postmaster: Send address to Anages to 80 Micro, Subscription Services, P.O. Box 981, Farmingdale, NY 11737. Send Canadian changes of address to 80 Micro, P.O. Box 1051, Fort Eric, Ontario L24 SNR, Canada. Return postage quaranted.

Entire contents ©copyright 1987 by CW Communications/ Peterborough inc. No part of this publication may be reprinted, or reproduced by any means, without prior written permission from the publisher. All programs are published for personal use only. All rights reserved.

March 1987

80 micro



page 27





page 54

Features

- 27. Think It Up by Hardin Brothers Maxthink: an outline processor that kind of grows on you.
- 42. Disk Repair 101 by John B. Harrell III Learn the basics of fixing crashed MS-DOS disks.
- 54. So, You Want to Buy a House? by John Edward Crew Determine how much house you can buy using your Tandy 1000 or Model 4. (Load 80)
- 62. The Custom Cable Connection by Jack Feldman Make your own cables to connect serial devices to your computer.
- KSM Helper by James L. Hawes 66. Take greater advantage of the Model 4's keystroke-multiply filter. (Load 80)
- 70. Deep-Six Your Directories by Debbte Cooper Eliminate unwanted Tandy 1000 subdirectories quickly.
- 72. Easy Interpolation by Roberto Refinetti Determine the relationship between variables on your Model I/III/4 or Tandy 1000. (Load 80)
- 78. Routine Plays by Loyd Bulmur Two utilities that find errors and make corrections on TRSDOS or MS-DOS data-base files. (Load 80)
- Timely Tomes, Fond Farewells by Dave Rowell 81. Dave reviews two great MS-DOS books.


Departments

- Load 80
- Side Tracks by Eric Maloney
- 10. Input
- 12. Feedback Loop
- 19. Pulse Train by David Essex
- 24. Reader Forum
- 27. Reviews edited by Jeffrey Frentzen Maxthink 286 Express Speedpac 286 Racecard-286 Webster's New World Writer Webster's New World On-Line Thesaurus Webster's New World Spelling Checker

Pro-Hartforth

Enhcomp Basic Compiler

- 39. **Express Checkouts**
 - On-Line Help Printrix 2.0 Q-DOS 1.21 **Business Analyst ROM**
- 79. Debug
- 81. Dave's MS-DOS Column by Dave Rowell
- 87. The Art Of Programming by Bruce Tonkin
- 90. **Public Works** by Thomas L. Quindry
- 95. The Next Step by Hardin Brothers
- 116. How to Use 80 Micro **Program Listings**
- **New Products** 117. edited by Jeffrey Frentzen
- **Fine Lines** 132. by Harry Bee



oad 80 gathers together selected programs from this issue of 80 Micro and puts them on a magnetic medium for your convenience. It is available on disk and runs on the Models I, III, and 4.

Load 80 programs are ready to run, and can save you hours of time typing in and debugging listings. Load 80 also gives you access to assembly-language programs if you don't have an editor/assembler. And, it helps you build a substantial software library.

Using Load 80 is simple. If you own a Model I or III disk system, you boot the

Load 80 disk and transfer the files to a TRSDOS system disk according to simple on-screen directions. If you own a Model 4, copy the Model 4 programs from the Load 80 disk to your TRSDOS 6.x disk using the COPY command.

Not all programs will run on your system. Some Model III programs, for instance, will run on the Model 4 in the Model III mode, but not in the Model 4 mode. You should check the system requirements box that accompanies the article to find out what system configuration individual programs require.

If you have any questions about the programs, call Keith Johnson at 603-924-9471. Yearly disk subscriptions to Load 80 are \$199.97. Individual loaders are available on disk for \$21.47, including postage. To place a subscription order, or to ask questions about your subscription, please call us toll free at 1-800-343-0728 between 9 a.m. and 5 p.m. Or, you can write to Load 80, 80 Elm St., Peterborough, NH 03458.

Directory

Financial Planning

Article: So You Want to Buy a House (p. 54).

System: Model 4, 64K RAM.

House can help you assess your financial situation and enable you to determine the cost of the home you can afford.

Language: Basic. Filespec: HOUSE/BAS.

Expand Files

Article: KSM Helper (p. 66). System: Models III, 4, 48K RAM.

Add Strip with the proper patch will enable you to expand and edit keystroke-multiply files quickly and easily.

Language: Basic.

Filespecs: ADDSTRIP/BAS. JLH6/FIX, JLH51/FIX.

Best Solution

Article: Easy Interpolation (p. 72). System: Model 4, 64K RAM: Model III, 48K RAM.

Interpolate computes random, linear, exponential, logarithmic and normal functions for pairs of data points (x,y) and determines which function best interpolates the data on a graph.

Language: Basic.

Filespecs: INTERP4/BAS,

INTERP3/BAS.

Correcting Input Errors

Article: Routine Plays (p. 78).

System: Models I, III, and 4, 32K RAM.

These three programs help you find and correct errors in your data-base files.

Language: Basic. Filespecs: TALLY/BAS, SWEEP/

BAS, LOOKUP/BAS.

Screen Effects

Article: The Next Step (p. 95). System: Model 4, 64K RAM. See screen effects in your Model 4 programs that you've never seen before. Language: Basic.

Filespecs: SETUP/BAS, DEMO/BAS.

Checksum

Article: How to Use 80 Micro Program Listings (p. 116). System: Models I, III, and 4,

Use our checksum program to check the accuracy of the Basic listings you type in. Language: Basic.

Filespec: CHECKSUM/BAS.

Loc-Editor

System: Models I and III, 32K RAM.

A program that finds errors for you.

Language: Basic.

Filespec: LOCEDITR/BAS.

BAS = Basic, FIX = Patch file

ART DIRECTOR Anne Fleming ASSISTANT ART DIRECTOR Robert T. Stave PRODUCTION MANAGER Lynn Lagasse AD/GRAPHICS PRODUCTION Laurie MacMillan

DIRECTOR OF CORPORATE PRODUCTION Dennis Christensen MANUFACTURING MANAGER Susan Gros TYPESETTING MANAGER Linda P. Canale

PRESIDENT James S. Povec VICE PRESIDENT/FINANCE Roger Murphy DIRECTOR OF OPERATIONS Matt Smith DIRECTOR OF CREDIT SALES AND COLLECTION William M. Boyer EXECUTIVE CREATIVE DIRECTOR Christine Destrempes

CIRCULATION DIRECTOR Frank Smith DIRECT MARKETING MANAGER Bonnie Welsh SINGLE COPY SALES MANAGER Linda Ruth 1-800-343-0728 AUDITS AND STATISTICS MANAGER

SPECIAL PRODUCTS DIRECTOR
Jeff DeTray SPECIAL PRODUCTS MANAGER Craig Pierce

> FOUNDER Wayne Green

Cover photograph by Edward Judice

80 Micro is a publication of CW Communications/inc. (CWCI), an international Data Group (IDG) company. CWCI is the world's largest publisher of computer-related periodicals, with more than 70 computer publications in 28 countries. 12 million people read one or more of CWCI's tries. 12 million people read one or more of CWCl's publications each month. Members of the CWCl group are connected by and contribute to the CW International News Service, offering the latest domestic and international computer news. Members of the group include: ARGENTINA'S Computerworld Argentina, PC Mundo; ASIA'S Asian Computerworld, Communications World, AUSTRAIA'S Computerworld Australia, Communications World, AUSTRAIA'S Computerworld Australian Macworld; AUSTRAIA'S Computerwelt Oeserreich; BRAZIL'S DataNews, PC Mundo; CHILE'S Informatica, Computacion Personal; DENMARK'S Computerworld Danmark, PC World Danmark, PL World Danmark, PL World Danmark, PC World Danmark, Danmark, PC World Danmark, RIUN; FINLAND'S Tietovilikko, Mikro; FRANCE'S Le Monde Informatique, Distributique, Golden, InfoPC, Theoreme, Le Monde des Telecoms; GREECE'S Micro & Computer Age; HUNGARY'S SZT Com-puterworld, Mikrovilag; INDIA'S Detaquest; ISRAEL'S People & Computers Monthly, People & Computers Weekly; ITALY'S Computerworld Italia, PC World Magazine; JAPAN'S Compu-Computerworld Italia, PC World Magazine, JAPAN'S Computerworld Mexico; THE NETHERLANDS' Computerworld Mexico; THE NETHERLANDS' Computerworld Netherlands, PC World Netherlands, NEW ZEALAND'S Computerworld New Zeeland, NORWAY'S PC Mikrodata, Computerworld New ZeelEd, NORWAY'S PC Mikrodata, Computerworld New ZeelEd Republic OF CHINA'S China Computerworld; SAUDI ARABIA'S Arabian Computer News; SOUTH KOREA'S The Electronic Times; SPAIN'S Computerworld Espana, Commo dore World, PC World Espana; SWEDEN'S Co dore World, PC World Espans; SWEDEN'S Computer Sweden, Mikrodatorn, Svensk PC World, SWITZERLAND'S
Computerworld Schweiz; UNITED KINGDOM'S Computer
News, DEC Today, ICL Today, PC Business World; UNITED
STATES' Amiga World, Boston Computer News, Computer
world, Digital News, 80 Micro, FOCUS Publications, InCider
Computer Sweden Computer News (News, 80 Micro, FOCUS Publications, InCider
Computer News, 80 Micro, FOCUS Publications, InCider
Computer News InfoWorld, MacWorld, Micro Marketworld, Network World, PC World, Publish!, RUN; VENEZUELA'S Computerworld Venezuela, PC World Venezuela; WEST GERMANY'S Computerwoche, PC Welt, Computer Business, Run, InfoWelt

Problems with Subscriptions: Send a description of the problem and your current and/or most recent address to: 80 Micro, Subscription Department, P.O. Box 981, Farmingdale, NY 11737.

NY 11737.

Problems with Load 80 Circulation: Address correspondence to Load 80, 80 Eim St., Peterborough, NH 03458.

Problems with Advertisers: Send a description of the problem and your current address to: 80 Micro, Rt. 101 & Eim Street, Peterborough, NH 03458. If urgent, call 1-800-441-4403.

4403.

Change of Address: Send old label or copy of old address and new address to: 80 Micro, P.O. Box 991, Farmingdale, NY 11373. Please give eight weeks advance notice.

Microfilm: This publication is available in microform from University Microfilms International. United States address: 300 North Zeeb Road, Dept. P.R., Ann Arbor, MI 48106. Foreign address: 18 Bedford Row, Dept. P.R., London, WC174EJ, England.

WC174EJ, England.

Deslers: Contact Kathy Boghoslan, Retail Sales Manager, 80 Micro, Elm St., Peterborough, NH 03458. (800) 343-0728.

Choice in Word Processors!

80 MICRO Review, November 1985

Your Need

Your writing is important to you, and it should be. It is an expression of who you are. And how your documents look when they are read is as important as what you have to say.

When you need a word processor that can help you achieve the professional and sophisticated look that you want in your writing, two things are most important: 1.) The ability to present your ideas on paper in a sharp, crisp, and attractive manner, and 2.) The ability to accomplish this quickly.

The #1 Solution

LeScript has the power to handle all your most complex writing assignments with the ease and simplicity you never dreamed possible in an advanced word processing product.

Advanced Features

LeScript's features include Automatic Page Makeup, Automatic Multiple Columns, Automatic Form-Letter Mail-Merge, Automatic Footnotes, Automatic Outline Indenting, Automatic Key-Word Search Disk File Directories, Programmable Macro Keys, Proportional Printing, ability to change Font Styles and Sizes, Foreign Language Character support, over 250 Printers supported, Tandy 1000/2000 Keyboard support, and ability to handle files as large as 1 megabyte (with optional memory expansion).

The Professional Look Is Easy

Unlike other advanced software packages, LeScript is one of the easiest you'll ever use. One reason is, LeScript displays your text on the screen the way it is going to look printed · with headers, footers, indents, columns, footnotes, page numbers, line spacing, the works. LeScript even has the incredible ability to show you right on the screen the words that are italic, boldface, underlined.

subscripted. A feature that is so necessary, yet unheard of among the competition.

Also, LeScript's commands are intuitive. They work the way you think, not the way a programmer thinks. There is no faster, more efficient way to generate text files.

Learning Is Easy

The LeScript users manual is written in plain English to help you acquire advanced word processing skills quickly. With LeScript's on-line help screens, self-paced tutorial, quick reference cards, and the many sample files you will have no trouble learning and using LeScript the very first day you have it.

Ordering Is Easy

Call (305) 259-9397, if you are ready to make the move to the #1 rated word processor. We will be happy to answer your technical questions and assist you in placing your order. We take VISA, MasterCard, and C.O.D. orders right over the phone, and ship most orders the same day. Personal and company check orders are shipped after check clears.

| | March 1 1 1 1 1 1 1 1 1 1 1 1 1 1 1 1 1 1 1 |
|---|--|
| ame | 710 |
| ddress State | Zip — |
| City — | |
| Telephone — | |
| Type of computer | |
| PLEASE RUSH ME: | FREE |
| LeScript Demo Disk and Training Guide LeScript IBM-PC/XT/AT compatible LeScript IBM-PC/XT/AT compatible | . (\$199.95) |
| | |
| includes Tandy 1000 and includes Tandy 1000 and includes Tandy 1000 and included 1/3/4/4P/4D LeScript TRS-80 Model 1/3/4/4P/4D 768K RAM Expansion Board Models 1,3 requires 256K chips, not included 1 Meg RAM Expansion Board Models 4, 4F | . (\$159.00) |
| 1 Meg RAM Expansion board requires 256K chips, not included | |
| | |
| 5% sales tax if Flo \$2 S/H for each Expa | nsion Board, |
| \$2 S/H for each Expa LeScript or Demo; or \$ | otal Enclosed |
| | VIII ST |
| | |
| Visa/MasterCard #Signature | THE PARTY OF THE P |
| Exp. Date | 15 aurno FL 32936 |
| P.O. Box 361136 • M | elbourne |
| (305) 259-9397 | |

Find out why Le Scriff was named no. 1, mail this coupon today.

80 Micro Gives Birth

Por most of 1986 the better minds at 80 Micro debated how to reconcile our coverage of Tandy's TRSDOS and MSDOS systems. One, the other, or both?

I can't say that we're closer to a solution than we were a year ago. But the time and energy we spent flailing around for some answers did have one result: an idea for a new magazine. It's called *PC Resource (PCR)*, and you'll want to know about it if you're an MS-DOS user.

Before I launch into a brazen and unabashed advertisement for PCR, though, I want to tell you about how the new magazine is going to affect 80 Micro.


First, 80 Micro's editorial staff is moving over to PCR, with a few exceptions. Michael Nadeau will be staying at 80 as executive editor. Also, technical editors Beve Woodbury and Mare-Anne Jarvela will split their time between the two magazines. Finally, Anne Fleming and I will be handling art director and editorin-chief duties, respectively, for both.

This shift means that starting this and next month you'll see several columns with new bylines. In April Dave's MS-DOS Column will become John's MS-DOS Column, John being MS-DOS expert and long-time 80 Micro contributor John B. Harrell III. (John couldn't change his name to Dave, so we had to change the name of the column.)

To give you an idea of how far back John goes with 80 Micro, his first article, in the January 1981 issue, was an assembly-language monitor for the 16K cassette Model I. He's written everything from a cover story on I/III/4 DOSes to our ill-fated Model 2000 column, 2000 Plus.

CP/M Plus haters remember him for his laudatory review of that product when everyone else was using the disks for skeet-shooting. We remember him for his vigorous rebuttal of the many readers' letters asking for his head on a platter. He's not afraid to speak his mind, even at the risk of antagonizing a lot of people who think they know more, so expect his column to be lively and occasionally irreverent.

Public Works, which had been written by Technical Writer Ryan Davis-Wright, falls to Tom Quindry. Tom is another longtime 80 Micro contributor (is anyone out there still using NODOS 80, his Model I cassette operating system?), with experience in the TRSDOS and MS-DOS are-



nas. The column will continue to cover important public-domain software for users of Z80 and 8088 computers.

Pulse Train, also written by Ryan Davis-Wright, will now be handled by David Essex. David, one of the 80 staffers moving to PCR, was an award-winning newspaper reporter before he came to 80.

In addition to the above changes, Bruce Tonkin's The Art of Programming will be moving to *PC Resource*. For the time being we're not going to replace the column, instead using the space for more articles and programs. We'd be happy to entertain readers' suggestions, though.

And what about 80 Micro's coverage? PC Resource's arrival will not change the machines we cover. We will continue to address the needs of the ever-increasing number of Tandy MS-DOS users. If you own a 1000, look forward to a number of important articles and tutorials on your machine, as well as more reviews of Tandy 1000-related products.

On the other hand, while the Model 4 has ceased to sell in significant quantities (10,000 for 1986 is the last figure we've heard), we recognize that we're the only source of information for that machine and will continue to write about it.

If response to past Side Tracks is any indication, I'm sure now to get a bunch of letters encouraging us to drop coverage of one system or the other, depending on which computer the writer owns. If one side had a significant advantage in numbers over the other, we'd consider it. But as long as 80 Micro's readers are

split down the middle between TRSDOS and MS-DOS machines, 80 Micro will include material for both groups.

Now, a Word from Our Sponsor

If you're as skeptical as I am, you've already asked whether the world needs another MS-DOS magazine. The important question, though, is whether the current periodicals satisfy the needs of all MS-DOS users. We don't think so.

The major PC magazines address the corporate user. This person is interested in high-end computing and expensive products (after all, it's somebody else's money he's spending). He tends to use his computer for a handful of major applications but has no significant interest in computing itself.

PC Resource is for the home and small-business user who is using a PC or compatible for home management, personal finance, telecommunications, and entertainment. It's for the person who is interested in computer technology and who isn't afraid to write his own programs and modify or upgrade his computer. And finally, it's for the user who is spending his own money and is interested in finding inexpensive, high-quality products.

PC Resource includes tutorials on programming in Basic, C, Pascal, and assembly: articles on hardware maintenance, modification, and repair; utility and applications programs; and reviews of budget-priced software, peripherals, and add-ons.

PCR's columnists are familiar to longtime 80 Micro readers. Hardin Brothers writes a column similar to The Next Step called PC Techniques. Roger Alford, former author of the Project 80 series, writes about hardware modification and repair in Hardware Helper. Charlie Bowen, who coauthored BBS Express, covers telecommunications in Connect Time. And, as mentioned above, Bruce Tonkin continues his column The Art of Programming.

In addition, PCR features a column called Make It Compatible, which offers solutions to incompatibility problems among various hardware and software configurations. And the magazine gives extensive reviews to low- and medium-priced PC compatibles.

Well, enough of the hard-sell. Look for PC Resource to debut in April. ■

Your family will love your new secretary

You'll love your Allwrite Word Processor from Prosoft. It's like having a personal secretary at home and in your growing business, and it saves time, too.

- Reads 10 printed pages from a disk in SIX SECONDS.
- Does a global search-and-replace in under FOUR SECONDS.

Allwrite makes it easy for you to produce top-quality, professional letters and reports. Teachers can use it to generate multiple choice exams and answer keys. (Ask us for free instructions when ordering.) Your kids will write better term papers and reports because Allwrite easily handles footnotes, table of contents, and indexes. That's why your whole family will love Allwrite!

It's the premier word processor for the TRS-80

"Allwrite is a professional system that sets a new standard in word processing. It's powerful and easy to learn and use. . .4-1/2 star rating."—80 Micro, November, 1984.

"With its speed, power, and comprehensive features, Allwrite makes an impressive argument for keeping your TRS-80 instead of buying into the 16-bit marketplace. . .check-rated Best Buy."—Consumer Guide, 1986 Computer Buying Guide.

ALLWRITE helps reduce errors

ALLWRITE quickly flags formatting errors. Its Preview feature shows page breaks and where you forgot to turn off underlining, boldface, etc. It gives you more time to improve the quality of what you want to say.

Superb State-of-the-Art File Handling

- No upper limit on document size chain chapters and disks together.
- Switch between chained files in six seconds, safely!
- Include stock paragraphs when printing.
- Never lose a file! Skips bad sectors, reads the rest, shows you where lost text belongs.

Comprehensive Index (over 1,000 references).

 Works with all major DOS's on Models I, III, 4, 4P, and 4D.

Unmatched customer support

Perhaps the best reason for using Allwrite is the friendly, expert support available from Prosoft. We've supported the TRS-80 since 1980 and have worked with computers since 1962.

HALF-PRICE SALE!

\$199.95 \$99.95

(818)764-3131

Circle 30 on Reader Service card.

Easy to learn, reduces typing time

- Store up to 22 phrases/commands at a time.
- Cue Card templates fits on keyboard.
- Natural English commands: "CE" for "Center", "Search" for "Search".
- 50 on-line HELP screens.
- Includes beginner's tutorials, hundreds of examples.
- Learn Advanced topics only when you need them.

PROSOFT

P.O. Box 560 N. Hollywood, CA 91603



How to Order:

Please specify computer (TRS-80 Model I, III, or 4, 48K, at least two disk drives), and your printer(s). The sooner you order, the sooner you will begin to benefit from the ALL-WRITE! Word Processor.

Terms: VISA, MC, checks, C.O.D. Please add \$3.00 shipping in U.S. or Canada. Sales tax in CA. Most orders filled within one day.

Language Barrier

Surely Cobol deserves more than a brief and largely misleading paragraph at the end of John Harrell's "A Language of Choice" (November 1986, p. 40).

The author should know that Radio Shack has offered Cobol for all its machines except for Color Computers and laptops. The major business packages listed in the Tandy catalog are all written in Cobol, and many consultants who write programs for small-business users of Tandy computers do all their work in that language. Under these circumstances, it is inappropriate to dismiss Cobol as being "verbose" and "used mostly by programmers who have access to a minicomputer or mainframe system."

Cobol offers many unique features to micro users. Among these are a complete indexed-sequential (ISAM) file system not normally included with either C or Basic, and the ability to perform calculations of 18-digit precision without special accommodation.

Cobol will never be everyone's favorite language. There is a persistent tendency, however, among those trained in Fortran-derived languages to understate the importance of Cobol or ignore its unique advantages for business applications. Your author manages to do both. The many readers who use micros for business deserve a more complete and balanced presentation of the premier business language.

John Culleton President, Culleton Group Inc. Sykesville, MD

I hope John Harrell knows more about other languages than he does about Fortran, which was developed in the late 1950s, not the late 1960s. It has been a mainstay of scientific computing for three decades, not two.

I first encountered the language in 1965 or so, when it was already Fortran II. The original version of Daniel D. McCracken's classic text, A Guide to Fortran Programming, bears a 1961 date. Perhaps Harrell was thinking of Fortran IV, which was the popular name for the language described by the 1966 ANSI standard.

Whether or not the Do statement executes once really depends on whether you have the 1977 ANSI version (also called Fortran 77), which won't allow the Do loop to execute properly if the initial



value is greater than the limit.

Fortran 77 also allows the structured If. . . Then. . . Else form of the If statement, each branch of which may contain as many statements as the situation requires. The three-way switch variety that Harrell mentions is an original feature retained to accommodate a huge body of software. It is one of the worst features of the language.

The author's sample program is illegal in either the 1966 ANSI version or Fortran 77 and will fail with a subscriptrange error on systems that do subscript-range checking. The program uses zero in the subscript—also illegal in 1966 Fortran. Fortran 77 does allow a zero or negative subscript, but the Flags declaration must read INTEGER FLAGS(0:8190).

Using the Common statement is tricky coding that makes programs difficult or impossible to maintain. It serves to force storage allocation so that FlagO immediately precedes Flags, effectively becoming Flags(0). This provides an array element that the illegal zero subscript can address.

While I found the article interesting in spite of its flaws, I think it could have been more carefully researched.

> Richard B. Gilbert Trenton, NJ

80 Micro's BBS is open 24 hours a day. It offers programs you can download, special-interest groups, and a classified section. You can reach the board at 603-924-6985; UART settings are 300/1,200 baud, 8-bit words, 1 stop bit, no parity.

Something to Emulate

After reading Eric Maloney's comments about the need for a Model 4 emulator board for MS-DOS machines (Side Tracks, November 1986, p. 8) I was prompted to write. I am one of the people who would move to a newer machine if a Model 4 board were available. I have too much software that can't be moved to MS-DOS for me to give it up.

What would I like to see in a Model 4 emulator board? Obviously, it must emulate the Model III (as the 4 does) and the 4's native mode, and run CP/M to be considered truly compatible. Enhancements should include selectable higher clock speed possibly teamed with the HD64180 chip (which is to the Z80 chip what the V20 is to the 8088), 256K of bank-switched expandable RAM, and high-resolution graphics.

It might be asking too much to have all this on one board, but I think one with the faster clock speed and more bankswitched RAM could be done for a reasonable price.

> George Madison Claremont, CA

This Is Progress?

It is unfortunate Tandy didn't stay with the Z80 microprocessor. I recently placed binary-coded decimal routines on both the Z80 and 8086 chips and found the former to be slightly more efficient in a speed comparison.

The Z80-based Model 4 can be expanded to 1 megabyte (MB). I also find accessing the optional banks on my 128K Model 4 to be more efficient than selecting memory on the 8086. Certainly, assembly-language programming is far less tedious on the Z80 than the 8086.

Edward S. Fraser Cape Coral, FL

Correction

In January 1987 Reviews (p. 27) we neglected to include a five-star, superior rating for Mace + . We apologize for the omission.

—Eds.

Send your correspondence to Input, 80 Micro, 80 Pine St., Peterborough, NH 03458. We reserve the right to edit letters.

PRICE BREAKTHROUGH



Complete IBM* Compatible System

53900


YOU Assemble—YOU Save!

INCLUDES:

150 Watt Power Supply 5050 IBM* Type Keyboard Mother Board expandable to 640K

XT TURBO SYSTEM W/256K 569.00

Any of these components may be purchased separately



ADD ON **BOARDS** IBM* COMPATIBLE

TURBO MAIN BOARD

• 16-BIT BOBB-2, 8 MH* CPU • Clock speed 1.7
times, faster than normal XT • Memory expandable to 640K

#MG-B128 125.00

XT MOTHER BOARD

super-XT compatible expansion slots • 8K BIOS ROM • Memory expandable to 640K

#MG-B101 102.00

MONOCHROME GRAPHIC

PRINTER BOARD

* Built-in Parallel Printer Port * Text: 25 line x 80 column, Graphics: 720 x 348 resolution * TTL High Resolution Output

#MGPB10369.00

POWER SUPPLY

• 150 watt output • Input: 110/120v ± 5%, 50/60 Hz, 220/240 ± 5% optional

#MG-P15060.00

COLOR GRAPHICS BOARD

• RGB and Composite Port • Light Pen Interfat

• Graphics 320 × 200 (cotor); 640 × 200 (BW)

• Text 25 × 80

#CGB104 59.00

COLOR GRAPHIC/PRINTER

• Klub color part, light pen interface • Graphic
mode: 320 dots × 200 lines color, 640 × 200

• Text mode: 40 × 25, 80 × 25, with printer pol

#MGB-111 69.00

FLOPPY DISK CONTROLLER

Urives two internal
 IBM PC* Compatible

#FDCB105 29.00

MULTI I/O CARD

• Built-in Floppy Controller that can drive two floppy drives • One RS232 Serial Adapter—One Optional • Timer Port • Parallel Printer Port • Joystick Adapter

CASE FOR IBM XT*
• For IBM XT* Boards and \$1/4" Disk Drive •

#CSEC60027.00

SLIDE-OUT CASE FOR IBM

• Same as CSEC600 except slide-out

#CSEC600-1 27.00

5050 IBM+ TYPE KEYBOARD

#KBD150L 49.00

5150 XT* KEYBOARD

• Looks like At-large return, shift and control keys

#KBD150M59.00

DRIVES

• TEAC • ½ height DSDD

#M55BV 95.00

20 MB HARD DISK

* Seagate with Everex Controller Card * Includes manual, software and mounting hardware

#ST225425.00

SAMSUNG TE

#1252G 90.00

MAGNAVOX X-RGB80

#CM8562 295.00

Operates at 300 Baud and 1200 Baud • Bell 103 and 212A Compatible • Hayes Compatible • Auto answer, dial and redial • External Speaker for monitoring calls • AC adapter

#STMB120 110.00

IBM* COMPUTER TO

PRINTER CABLE

• [DB 25 pin male to 36 pin Centronics male]

#CB85106.99

COMPUTER TO MODEM

CABLE
• (DB 25 pin male to DB 25 pin female) • Pins
1-B. 12, 20, 22 wired, 6 ft.

6-OUTLET POWER STRIP

• With 15 amp surge protector, & ft. cord • U.L.

#SP103 9.00

ULTRA-COMP

2600 N. Broadway, St. Louis, MO 63102 Dealer Inquiries Welcome 1-314-436-0396

*IBM, IBM PC, IBM PC, XT, IBM XT are Trademarks of International Business Machines

1-800-435-2266

Personal and Company Checks Accepted (on mall orders) Customer freight and handling F.O.B. St. Louis, MO Non Credit Card orders shipped U.P.S. C.O.D.





Prices Subject to Change

Send your questions or problems dealing with any area of Tandy/Radio Shack microcomputing to Feedback Loop, 80 Micro, 80 Pine St., Peterborough, NH 03458. Please include a selfaddressed, stamped envelope and daytime phone number.

Multiplan to Scripsit

Q: How do I include a Multiplan spreadsheet in a Scripsit document? (Ann Miller, Houston, TX)

A: While using Multiplan, save your worksheet in the symbolic (SYLK) format. Press "T" for transfer, "O" for options, "S" for symbolic, and save the file. Multiplan puts the SL extension at the end of the file name.

Boot up Scripsit and load the file (don't forget to type the new extension). It should load, but you will have to edit out the Multiplan control codes.

Model 4 Locksmith

Q: We use a Basic program to create invoices on a Model 4 running under TRSDOS 6.01 and store the details on a data disk in a random-access file. After writing a random number of records, we get a "File access denied" message when trying to enter the next record. The DIR command produces a directory showing the locked files with a question mark (?) instead of a plus sign (+).

Does this mean the file was somehow left open? The Close command won't close the files or permit access to them. Is there any way to get into these locked-out files? (E.R. Needham, Mansfield, GA)

A: The question mark indicates the file was left open. Use the TRSDOS Reset command to reset the file (see p. 1-123 in the TRSDOS Version 6 Disk Operating System and Basic Interpreter manual).

Losing the Picture

Q: I've had trouble with one of the techniques suggested in *The Fully Powered PC*, a book from the *PC World* people.

When I go from DOS to Basic, use the BLoad command to produce a binary menu screen, return to DOS via a System call, and use batch files and macros to control the computer, my Tandy 1000 clears the screen when it returns to DOS. The IBM doesn't do this. The screen clear doesn't occur when I load Borland International's Sidekick; it does, however, if I subsequently load public-domain or commercial software. It's



obvious that I can prevent the screen clear, but how? (Richard J. Butterer, Sussex, NJ)

A: Whether or not GW-Basic clears the screen on returning to DOS depends on the video mode that MS-DOS is in when you load Basic—80-column black and white or 80-column color. To stop the screen from clearing, change the video mode to black and white before loading Basic and leave Basic in text mode (screen zero).

MS-DOS boots in black-and-white mode, but other programs might change the mode to color. You can use the MS-DOS Mode command to put the screen in black and white (MODE BW80) before loading Basic, but this adds six seconds to a batch file running from a floppy drive.

I wrote a small subroutine (B&W.COM) that does the same thing quicker because it's smaller than Mode. Use Debug to create B&W.COM. Type Debug at the DOS prompt, then enter the following commands after the Debug prompt (your screen should look like this):

C>debug -n b&w.com -a 3D1B:0100 mov ax,2 3D1B:0103 int 10 3D1B:0105 mov ax,4c00 3D1B:0108 int 21 3D1B:010A -rcx CX 0000 :0a -w Writing 000A bytes

The first four hexadecimal (hex) numbers in the eight-number sequences on five of the lines will be different on your computer, but the second set of four numbers (after the colons) should be the same. Press the enter key after the fifth set of hex numbers to end assembly mode. You must also enter the Oa after the colon on the fourth line from the end.

A Peek into the Cursor

Q: I purchased my Model 4 at a hot discount for what is now twice the price of the Tandy 1000. I turn to your expertise for the documentation I cannot find for my "older," heavily used machine.

I am helping a friend convert a Model III program to an IBM, and I need to know the purpose of the Peek(16418) command. I know that the two lower locations are the least-significant and most-significant bytes of the cursor location and that the higher location holds the cursor's ASCII code, but I can't find reference material on how to use 16418. (Michael H. Oxley, Au Gres, MI)

A: Location 16418 contains the cursor's on/off flag. When it contains a zero, the cursor is off. A non-zero number is the ASCII code of the character under the cursor.

Excuse the Delay

Q: The last paragraph in the sample session on p. 9 of the Deskmate manual states that if there is no activity for 10 minutes, the contents of the screen disappear and a scrolling message appears. On my Model 4P, the function takes 64 minutes to activate. What's wrong? (John B. Hemminger, Sturgeon, MO)

A: The Model 4 has the same problem. Patch the DMRES2/CMD file with the following patches:

DOA,24 = 14:FOA,24 = 50 DOA,35 = 0D 20 ED 05:FOA,35 = 1D 20 ED 0D DOA,39 = 20 EA 1D 20 E4:FOA,39 = 20 EA 05 20 E7

Overwrite Protection

Q: I have a two-drive, 64K Model 4. When I try to save a program having the same name as one already on the disk, the old file is gone, of course. How can I make my computer warn me about the existence of a program with the same name as the one I'm about to copy? (Vassilis Piniatoros, Cephalonia, Greece)

A: You need a fairly involved patch, which I do not have, to actually warn you of impending disaster. Use the directory command (DIR) to list existing files before you save a program to see if it already exists. In Model 4 Basic, use SYSTEM "DIR:0"; if you have TRSDOS 6.2

FANTASTIC!

The ALPHA SPEECH SYNTHESIZER Outstanding performance and value for only:

This is your chance to experience the power and pleasure that speech adds to your TRS-80. If you could read the thousands of testimonials we have received you would be convinced. Instead, our unconditional 15-day money back guarantee fully protects you. Watch your friends faces when your TRS-80 starts talking

Thousands sold at \$75.90

*When purchased with Talker 4.0 text to speech software.



Small Print: Power supply, speaker and manual included. Model I unit plugs into keyboard or expansion interface 40 pin bus. Model III, 4, 4D, 4P unit plugs into 50 pin I/O bus. Model 4P needs short 50 pin extension cable \$14.95. Use our X2-50 Cable (\$34) if your bus is already used.

TALKER 4.0

Unlimited vocabulary Text-to-Speech Software.

Powerful, yet easy to use; even non-programmers can enjoy it. Features:

- Automatic video and/or keyboard echo (if you want it).

 Pitch control
- Voice-speed control . Spelling mode . Says numbers to 999 trillion
- Simple BASIC commands Much more!

Works with all DOSes (not CPM), is 6.2K long, and relocates itself to the top of available memory

TALKING SOFTWARE FOR THE ALPHA SPEECH SYNTHESIZER Dr. SIGMUND PERSONALITY TEST **TALKING WORD PROCESSOR**

Artificial Intelligence at work! If you want to show off your computer, run "Dr. SIGMUND" and see their expressions as your TRS-80 has an intelligent conversation with you. Even you will be impressed! \$24.95

By Dr. James E. Hurd, Jr. for your ultimate entertainment. This elaborate personality test will amaze you, and puzzle your friends. Besides talking to you, it will print a painfully accurate report.

By George McCoy of Rehab Research. The Alpha Speech Synthesizer was chosen for this functional word processor with full speech capability. A perfect example of computer speech.

SPECIAL: ALL THREE FOR ONLY \$49.95

On disk only. 48K required. Alpha synthesizer required for speech.

INCREDIBLE! **Motion Control Becomes** Simple and Fun.

From school to advanced industrial applications, the SC-149 is the answer.

Here are a few key features; please call or send for the SC-149 flyer.

- Simultaneous control of four stepper motors.
- Use plain English commands, e.g.: "Move hand 2.5 inches"
- Low cost (Less than \$75 per axis).
- Built in 8 bit multitasking processor and large memory.
- Artificial intelligence allows user definable names for motors and motions, and allows a very loose syntax.
- Fully built in Robotic language includes: Pause, Wait for, Move, Move to, Max-Speed, Brake, Single-step, Repeat, etc.
- Individual control of acceleration, speed, etc. for each motor.
- Select half step, full step, or wave drive for each motor.
- Works with full floating point absolute or relative coordinates.
- Pushbuttons for start/stop, single move, home and reset.
- Powerful floating point scaling factor for each axis.
- Programmable holding power.
- Five status LED's show what's happening.
- On board inputs for eight limit switches.

Smart Quad Motor Controller

- · Built in Panic Button input
- Can use any units: in., cm, mm, degrees, etc.
- Optional "Teach Pendant" with direct control (RC-121).
- Switch inputs for "Wait Until" or "Do While" operations.
- Powerful Macro capability: complex sequences of motions can be taught from your computer, (or directly, with the optional "Teach Pendant"). These macros can then be executed with a single word.
- On the fly reporting of position, speed, status, mode, etc.
- Works immediately with BASIC, Pascal, etc.
- On board drivers for small stepper motors (350mA per phase).
- Optional power driver board (PD-123) for up to 5A per phase.
- Works with IBM, Apple, and most Radio Shack computers, via the A-BUS system (see next page).
- Works with any combination of A-BUS cards (use 2 cards to control 8 motors, etc.) Pricing: see next page.

Applications include: robot arms, manipulators, tracking mechanisms, machine tool control, automation, animation, etc.

The SC-149 is part of the A-BUS system. See next page for pricing and options.



242-E West Avenue, Darien, CT 06820

(203) 656-1806 Orders only 800 221-0916 New York orders: (718) 296-5916

FEEDBACK LOOP

or higher, use SYSTEM "CAT :0" for a wide listing of file names only. In Model III Basic, use CMD"D:0". You can use these commands as program lines to display a directory before you input a file name to a program.

Busy Signals

Q: When I use TRSDOS 6.x to print a long document and the printer falls behind, my Model 4 gets a printer-busy signal, waits 10 seconds, and aborts the operation. In the December 1984 80 Micro, you printed an article by David A. Williams (p. 118) giving a TRSDOS 6.1 patch to replace the delay with code that freezes the computer and then allows printing to resume when the printer buffer is free.

Do you know of a patch that will do the same thing for TRSDOS 6.2.1? (Paul Cleu, Fremont, CA)

A: Set up a boot/fix file with the BUILD BOOT/FIX command, then enter the following code:

DOC,21 = 3E 08 EF FE 80 FOC,21 = C5 01 08 00 CD DOC,26 = 00 00 00 00 00 00 FOC,26 = 82 03 C1 1B 7A B3

Press control-shift-@ ("at" sign) to end the file, then enter the following line:

PATCH BOOT/SYS.LSIDOS USING BOOT/FIX
Reset the computer to install the fix.

Fine-Tuning Deskmate

- Q: I have two questions about using Tandy's Deskmate 01.00.00 on a Model 4P.
- 1. In the Telcom program, can I enlarge the terminal RAM buffer?
- The Alarm function produces three rapid tones that are difficult to hear because they are so close together. Can I separate them more? (John Hemminger, Sturgeon, MO)
- A: 1. The buffer for the Telcom program is limited to addresses BD7F hex through high memory. The Telcom program resides immediately below that. You can try replacing the buffer-capture feature with the send and receive commands to transmit data directly to and from the disk.

If you require a larger buffer, try down-

loading XTERM4 from the Model I, III, and 4 special-interest group (SIG) on the 80 Micro BBS (603-924-6985; settings are 8bit words, 1 stop bit, no parity). This terminal program has a larger buffer and uses the extra 64K if you have 128K.

2. It's true that the three beeps of the alarm are so close they sound like one beep. Normal patching won't work because the file must be extended. The Program Listing installs a patch that makes the tones distinctly separate, spacing them about a half-second apart.

Decision Science

Q: I have owned a Model 4P since it first came on the market and write all my own Basic programs, which has taught me how to read manuals and to understand the abilities and limitations of the computer.

I am considering buying a new Tandy 1000 SX to expand my programming into color graphics. My plan is to get the manuals first to determine if the computer is what I want. I especially need to know about Basic commands, RAM-disk availability and memory, Basic memory, and so on. Which of the manuals listed in the Tandy Computer Catalog provides such information? (Paul R. Hunter, Jensen Beach, FL)

A: The MS-DOS/GW-Basic Reference Guide (catalog no. 25-1508; \$29.95) has the information you need to evaluate the abilities of the 1000 SX. Regarding the particulars you mentioned: MS-DOS 3.2 comes with a RAM disk (VDisk), but Basic provides only 60K of program space.

Abandoning Ship

Q: I've stuck with Tandy since I bought a Level I Model I in 1977. I later upgraded to a Model III and converted most of my software.

I am now thinking of going to a Model 1000, but I have a lot of Model III software. Tandy reluctantly tells me there is a non-Tandy program to convert Model III software for Model 1000 use. Can you tell me what the program is and where I can obtain it? (William B. Mahaffey, Norfolk, VA)

A: Educational Micro Systems' Con-

vert 3 to PC converts Model III Basic programs to GW-Basic. (The company also sells programs that convert from the Model III to the 4, and from the 4 to the PC.) Convert 3 to PC was reviewed in our May 1985 issue (p. 114) under the name Convert 3 to 2000. It's the same product and runs on Tandy 1000s.

One Convert 3 to PC program transfers Basic files in ASCII to a 1000-formatted disk on your Model III. On the 1000 and other PC compatibles, another program automatically translates the Model III code to equivalent GW-Basic. What can't be easily translated is flagged as a potential trouble area. The manual contains all you need to know about translating Model III Basic to GW-Basic.

DMP 200 Graphics

Q: I purchased my Tandy 1000 more than a year ago and got a "bargain" close-out on a DMP 200 dot-matrix printer. Both the 1000 and the printer work fine until I try to print out a graphics screen, at which time the DMP 200 begins to suck paper at an astonishing rate, leaving a few mysterious characters on each page. Neither the shift-print keys nor the Graphics command get my image on paper. Can you help? (Dan Flasar, Clayton, MO)

A: The Graphics command that comes with MS-DOS 2.11.22 does support the DMP 200. If you're still using the now unsupported MS-DOS 2.11.00, stop by a Tandy dealer with your original DOS disk and have the free upgrade copied onto it. The newer Graphics command provides a menu from which you select printer type. You should now be able to dump graphics screens to your DMP 200.

Colorful 4

Q: Is it possible to add a color monitor and light pen to my Model 4? (Carl Obermeter, Gartbaldi, OR)

A: While it might be possible, it isn't practical. Check out the May 1983 80 Micro article on adding a color monitor to the Model III ("The 80 Goes Color," by James W. Cole, p. 90). As far as adding a light pen is concerned, Micro-Labs Inc. (902 Pinecrest, Richardson, TX 75080, 214-235-0915) can help you. The company sells an interface box that lets you use a mouse with the Models III and 4. You might be able to attach a light pen to it.

Printer Problems


Q: How do I keep my Epson FX-80 printer from skipping two lines at the top of every page when I run Microsoft Word on my Tandy 1000? I have no problem printing from Deskmate on the 1000 or using Superscripsit and the Epson Power Driver with the FX-80 from a Model III. The Microsoft Word program

Program Listing. Program that separates alarm beeps on Model 4 Deskmate.

| 8 CLS:PRINT*FIX MODEL 4 DESKMATE 1.88.88 TO ALLOW SLOWER BEEPS DURING ALARM* | | 4984 |
|---|-----|------|
| | 0.0 | |
| 5 PRINT:PRINT*ALTERING DMRES2/CMD* | | 2372 |
| 0 OPEN"I",1,"DMRES2/CMD":CLOSE | ** | 1982 |
| 5 OPEN"R",1,"DMRES2/CMD":FIELD 1,1 AS A\$ | ** | 2385 |
| <pre>B A=(PEEK(VARPTR(A\$)+1)+256*PEEK(VARPTR(A\$)+2))-655361</pre> | ** | 3178 |
| 5 GET 1,6:FOR X=8 TO 18:READ B:POKE A+X,B:NEXT:PUT 1,6 | ** | 3383 |
| # GET 1,49:FOR X=56 TO 76:READ B:POKE A+X,B:NEXT:PUT 1,49 | | 3568 |
| 5 CLOSE:PRINT*ALTERATION COMPLETE* | ** | 2568 |
| Ø DATA 14,0,229,38,3,205,240,47,225,0,0 | ** | 2008 |
| 5 DATA 1,15,240,47,65,62,104,239,6,96,62 | ** | 2887 |
| Ø DATA 16,239,37,32,244,201,2,2,0,48 | | 1869 |

End

The Amazing A-BUS



An A-BUS system with two Motherboards

A-BUS adapter (IBM) in foreground

Plug into the future

With the A-BUS you can plug your PC (IBM, Apple, TRS-80) into a future of exciting new applications in the fields of control, monitoring, automation, sensing, robotics, etc.

Alpha's modular A-BUS offers a proven method to build your "custom" system today. Tomorrow, when you are ready to take another step, you will be able to add more functions. This is ideal for first time experimenting and teaching.

A-BUS control can be entirely done in simple BASIC or Pascal, and no knowledge of electronics is required!

An A-BUS system consists of the A-BUS adapter plugged into your computer and a cable to connect the Adapter to 1 or 2 A-BUS cards. The same cable will also fit an A-BUS Motherboard for expansion up to 25 cards in any combination.

The A-BUS is backed by Alpha's continuing support (our 11th year, 50000 customers in over 60 countries).

The complete set of A-BUS User's Manuals is available for \$10.

About the A-BUS:

- All the A-BUS cards are very easy to use with any language that can read or write to a Port or Memory. In BASIC, use INP and OUT (or PEEK and POKE with Apples and Tandy Color Computers)
- They are all compatible with each other. You can mix and match up to 25 cards to fit your application. Card addresses are easily set with jumpers.
- A-BUS cards are shipped with power supplies (except PD-123) and detailed manuals (including schematics and programming examples).

Relay Card RE-140: \$129

Includes eight industrial relays, (3 amp contacts, SPST) individually controlled and latched. 8 LED's show status. Easy to use (OUT or POKE in BASIC). Card address is jumper selectable.

Reed Relay Card

RE-156: \$99
Same features as above, but uses 8 Reed Relays to switch low level signals (20mA max). Use as a channel selector, solid state relay driver, etc.

Analog Input Card AD-142: \$129
Eight analog inputs. 0 to +5V range can be expanded to 100V by adding a resistor. 8 bit resolution (20mV). Conversion time 120us. Perfect to measure voltage, temperature, light levels, pressure, etc. Very easy to use.

12 Bit A/D Converter AN-146: \$139
This analog to digital converter is accurate to .025%. Input range is -4V to +4V. Resolution: 1 millivolt. The on board amplifier boosts signals up to 50 times to read microvolts. Conversion time is 130ms. Ideal for thermocouple, strain gauge, etc. 1 channel. (Expand to 8 channels using the RE-156 card).

Digital Input Card IN-141: \$59
The eight inputs are optically isolated, so it's safe and easy to connect any "on/off" devices, such as switches, thermostats, alarm loops, etc. to your computer. To read the eight inputs, simply use BASIC INP (or PEEK).

24 Line TTL I/O DG-148: \$65
Connect 24 input or output signals (switches or any TTL device) to your computer. The card can be set for: input, latched output, strobed output,

strobed input, and/or bidirectional strobed I/O. Uses the 8255A chip.

Clock with Alarm CL-144: \$89

Powerful clock/calendar with: battery backup for Time, Date and Alarm setting (time and date); built in alarm relay, led and buzzer, timing to 1/100 second. Easy to use decimal format. Lithium battery included.

Touch Tone® Decoder PH-145: \$79
Each tone is converted into a number which is stored on the board. Simply read the number with INP or POKE. Use for remote control projects, etc.

A-BUS Prototyping Card PR-152: \$15 3½ by 4½ in. with power and ground bus. Fits up to 10 LCs








RE-140



IN-141



AD-142

Smart Stepper Controller sc-149: \$299

World's finest stepper controller. On board microprocessor controls 4 motors simultaneously, Incredibly, it accepts plain English commands like "Move arm 10.2 inches left". Many complex sequences can be defined as "macros" and stored in the on board memory. For each axis, you can control coordinate (relative or absolute), ramping, speed, step type (half, full, wave), scale factor, units, holding power, etc. Many inputs: 8 limit 8 "wait until" switches, panic button, etc. On the fly reporting of position, speed, etc. On board drivers (350mA) for small steppers (MO-103). Send for SC-149 flyer. Remote Control Keypad Option RC-121: \$49

Power Driver Board Option PD-123: \$89

Boost controller drive to 5 amps per phase. For two motors (eight drivers).

Breakout Board Option

BB-122: \$19

For easy connection of 2 motors. 3 ft. cable ends with screw terminal board.

Stepper Motor Driver ST-143: \$79
Stepper motors are the ultimate in motion control. The special package (below) includes everything you need to get familiar with them. Each card drives two stepper motors (12V, bidirectional, 4 phase, 350mA per phase).

Special Package: 2 motors (M0-103) + ST-143: PA-181: \$99

Stepper Motors Mo-103: \$15 or 4 for \$39 Pancake type, 2¼" dia, ¼" shaft, 7.5"/step, 4 phase bidirectional, 300 step/sec, 12V, 36 ohm, bipolar, 5 oz-in torque, same as Airpax K82701-P2.

Current Developments

Intelligent Voice Synthesizer, 14 Bit Analog to Digital converter, 4 Channel Digital to Analog converter, Counter Timer, Voice Recognition.

A-BUS Adapters for:

| 10th 1.0, 211, 211 und compatibles, costs one and and | THE LOUISING |
|---|--------------|
| Tandy 1000, 1000 EX & SX, 1200, 3000. Uses one short slot. | AR-133_\$69 |
| Apple II, II+, IIe. Uses any slot | AR-134_\$49 |
| TRS-80 Model 102, 200 Plugs into 40 pin "system bus". | AR-136_\$69 |
| Model 100. Uses 40 pin socket. (Socket is duplicated on adapter). | AR-135_\$69 |
| TRS-80 Mod 3,4,4 D. Fits 50 pin bus. (With hard disk. use Y-cable). | AR-132_\$49 |
| TRS-80 Model 4P. Includes extra cable. (50 pin bus is recessed). | AR-137_\$62 |
| TRS-80 Model I. Plugs into 40 pin I/O bus on KB or E/I. | AR-131\$39 |
| Color Computers (Tandy) Site DOM day Mullionk or Vicable | AR-138 \$40 |

A-BUS Cable (3 ft, 50 cond.) CA-163: \$24
Connects the A-BUS adapter to one A-BUS card or to first Motherboard.
Special cable for two A-BUS cards: CA-162: \$34

A-BUS Motherboard MB-120: \$99
Each Motherboard holds five A-BUS cards. A sixth connector allows a second Motherboard to be added to the first (with connecting cable CA-161: \$12). Up to five Motherboards can be joined this way to a single A-BUS adapter. Sturdy aluminum frame and card guides included.

Add \$3.00 per order for shipping. Visa, MC, checks, M.O. welcome. NY and CT: add sales tax. C.O.D. add \$3.00 extra. Canada: shipping is \$5 Overseas add 10%



ALPHA Products

a division of Sigma Industries. Inc.

242-E West Avenue, Darien, CT 06820

Technical info: (203) 656-1806 Orders only 800 221-0916 Except in NY (718) 296-5916 All lines open weekdays 9 to 5 Eastern time

FEEDBACK LOOP

(purchased from Tandy) doesn't have an Epson Power Driver, so I had to modify TTY.PRD to drive the printer.

When loading MS-DOS on the Tandy 1000, I have to issue the LPINST command to institute Autoexec.BAT to keep the printer from double spacing, but then I also have to call for the date and time to update MS-DOS. This is extra effort not required in normal loading of MS-DOS when the date and time are automatically called up. Can you help? (Will M. Heiser, Pittsboro, NC)

A: Your printer problem sounds like the old Tandy-Epson line 14 problem (see Dave's MS-DOS Column, September 1985, p. 82 for more details). After you disable line 14 of your printer cable with a small piece of tape at the printer end, your 1000 will print just like an IBM PC. You'll no longer need that Autoexec batch file with the LF and Mode LFOFF statements in it.

To answer your second question anyway: Running an Autoexec batch file disables the date and time prompts unless you add the DOS Date and Time commands to Autoexec.BAT. If you still need an Autoexec batch file that configures the 1000 to prevent a Tandy printer from double spacing, you can use the following lines and still get date and time prompts:

LF MODE LFOFF DATE TIME

Discounting Economics

Q: Why do Nocona Electronics and Perry Computers sell Tandy/Radio Shack equipment for prices sometimes as much as \$1,000 less than Tandy's? Does the price difference represent just a portion of the markup and profit? Is it the same hardware you would buy from Tandy? (H.E. Lamb, Camp Hill, PA)

A: Nocona and Perry, like other mailorder firms selling Tandy/Radio Shack equipment, hold Radio Shack franchises and sell the equipment however they want. It is 100-percent Tandy/Radio Shack equipment if it is labeled as such. The difference in pricing between the mail-order companies and your local Radio Shack does reflect the difference in markup and profit between them.

The Integration Question

Q: I am looking for a good integrated program (word processing, spreadsheet, data base) for the Model 4. Deskmate won't do. Are there any programs available for TRSDOS 6.x or CP/M? (Nancy McKown, Allegan, MI)

A: The only integrated program for the Model 4 is T/Maker, which runs under TRSDOS 6.x, CP/M, and MS-DOS. It combines a word processor, data base.

spreadsheet, and graphics, all operating in a like manner. It comes with complete documentation and four disks. Data files are the same for the TRSDOS and MSDOS versions, so you can upgrade to MSDOS later. The program is available for \$295 directly from T/Maker Research Co. (1973 Landings Drive, Mountain View, CA 94043, 415-962-0195) or for \$275 by mail order from Diskcount Data (2701-C W. 15th, Suite 612, Plano, TX 75075, 214-680-8268).

4P Printer's Apprentice

Q: I have been using The Printshop from Broderbund Software on an Apple IIe. The possibilities for making cards, banners, letters, and so on seem endless. Is there a comparable program I can use on my Model 4P with TRSDOS 6.2? The people at the local Radio Shack store said they didn't have any such program. (D.E. Shepard, Muscatine, IA)

A: The only comparable program is Prosoft's Dotwriter (P.O. Box 560, North Hollywood, CA 91603, 800-824-7888; \$99.95). It can do many types of lettering, banners, catalogs, and letterheads. You can also buy additional fonts. As long as your printer is Epson compatible, you can use Dotwriter.

Faster and Faster

Q: I have seen advertisements in your magazine for microprocessor speed-up boards. Seatronics offers an 8MHz speedup, while Compu-Clinic offers a 6MHz speedup. Which is better? Seatronics says its product is software or hardware controlled. What does that mean? Also, can I use either board with Montezuma Micro's CP/M? (Taylor Goss, Dayton, TX)

A: Both companies use Z80 chips for their speedups: The 6MHz chip is a Z80B, while the 8MHz is a Z80H. The Seatronics speedup requires installation, while the Compu-Clinic product is simply a plug-in replacement for your Z80. One isn't necessarily better than the other, just different in price and implementation. You can control the Seatronics either by changing the DIP switches on the board or by issuing commands from TRSDOS Ready. As far as I know, both boards are compatible with Montezuma Micro's CP/M.

Piecemeal Memory

Q: I have heard there is a motherboard that takes both 64K and 256K memory chips, making it possible to have a full 640K RAM without using expansion cards. I own a Tandy 1000A with an 8087 slot. Can I install 256K chips in place of the 64K chips on either the motherboard or expansion board?

Also, where can I find a schematic for

the 1000A? Although Radio Shack sells a repair manual for the 1000 that has such information, there is no equivalent manual for the 1000A.

Finally, I have a solution for those who have tried to run a program on a color monitor from the composite video jack and can't get color support. Press the F12 key after boot-up when the computer first accesses the disk. The computer then adjusts for composite color on a TV monitor. I have found this method to work on King's Quest versions 1 and 2 and on Tandy's Deskmate with 80 columns. (Adam Borin, Cheyenne, WY)

A: You can't put 256K RAM chips on the motherboard of the Tandy 1000 and 1000A. (You can on the 1200 and the new 1000 SX.) You must use an expansion board containing a DMA (directmemory access) chip and room to bring memory up to 640K.

You can order schematics for the 1000A from Radio Shack's National Parts department by calling 817-870-5600 (the 1000A supplement has stock number NS-250-1000A). In addition, you'll probably want the Tandy 1000 Technical Reference Manual (catalog no. 25-1504; \$29.95 from Tandy Computer Centers) or the Tandy 1000 Service Manual (catalog no. NS-250-1000 from National Parts) both of which still have the original 1000 schematics.

Thanks for the tip on composite color monitors.

SEEKING HELP

▶ Russell Gladstone (2200 Avenue Road #801, Toronto, Ontario, Canada M5M 4B9) is looking for a chess game and an RS-232 serial interface to use with his terminal software on a Model I with a 10-megabyte hard disk and Dosplus.

► Lance K. Mertz (Snohomish Publishing Co., Box 499, 114 Avenue C, Snohomish, WA 98290) is running Accounting Partner II on a Tandy 1200 HD and needs help speeding up part of the program. The accounts-receivable software works except for one major flaw: It takes too long (up to three minutes) to find an account when you are entering invoices or searching for a customer record for any other reason. Mr. Mertz has tried Disk Optimizer and the system's own restore utility, but neither has increased the speed.

► Jeff Saylor (5421 S.W. 31st St., Ocala, FL 32674) wants to hear from anyone with experience interfacing a US Robotics 300/1,200 Baud Core Modem (sold by Jameco Electronics, inventory no. USM1) to a Model I, III, or 4.

►E.R. Engdahl (P.O. Box 394, Waynesville, NC 28786) is interested in selling a set of 80 Micro back issues (January 1981 through December 1984).

TRSCROS

The SECOND Generation of Disk/File Transfer Utilities

is here from PowerSoft!









Creators of

TRSCROSS™

Copyright 1986 by Breeze/QSD, Inc. All rights reserved

- 1 Copy from TRS-80™ diskette
- 2 Copy to TRS-80™ diskette
- 3 Format TRS-80™ diskette
- 4 Purge TRS-80™ diskette
- 5 Display directory (PC or TRS-80™)
- 6 Exit

Shown above is the Main Menu displayed when running TRSCROSS on your PC or compatible.

TRSCROSS runs on your PC, yet reads your TRS-80 diskettes! Copy files in either direction! • Written completely in-house by our programmers and 100% supported by PowerSoft •

TRSCROSS is as easy to use as it looks to be! The program is very straightforward, well thought out, and simple to operate. TRSCROSS has several "help" features built into the program to keep operation as easy as possible. Just pop in your TRS-80 disk to your PC and copy the files right to your PC data disk or hard disk. It couldn't be any faster or easier! Packed in the PowerSoft binder is a typeset instruction manual with Index. All steps are detailed. Advanced features, for those that desire to use them, include executing menu options right from DOS or from a .BAT file or macro. This can really speed up transfers when similar operations are performed frequently.

TRSCROSS allows you to "TAG" all files to be moved in ONE pass!

INCLUDES BUILT-IN BASIC CONVERSION!

Other features include converting BASIC programs or Superscripsit "files on-the-fly"! Forget about having to save your programs or files in ASCII first, or running a separate conversion program before transferring! TRSCROSS reads your tokenized BASIC program or Super-scripsit file directly off your TRS-80 disk and performs the conversion all in ONE pass while being transferred directly to your PC or compatible

TRSCROSS will even FORMAT a TRS-80 disk right on your PC!

computer!. (Does not cover PEEKs, POKEs, graphics, or machine language calls or subroutines.)

(Handy for those who use both machines!) Former TRS-80 users who no longer have their TRS-80, but still have diskettes with valuable data. . .this is exactly what you've been waiting for! Similar in concept to our SuperCROSS, but runs on the PC rather than the TRS-80.

TRSCROSS will READ FROM and COPY TO the following TRS-80 double-density formats: TRSDOS 1.2/1.3, TRSDOS 6.2*, LDOS 5.1.4*, DOSPLUS 3.5, NEWDOS/80*, & MultiDOS.

DOS formats listed above flagged with * signify that earlier versions of these DOS's are readable as well, but one or more sectors may be skipped due to a format problem in that version of the DOS. One or more sectors may also be skipped on NewDOS/80 formats. (Disks that were formatted with SUPER UTILITY + or SU4/4P do not, and have never had this problem.) TRSDOS 6.02.01, or higher should not have this problem. Disks formatted in any 80 track format, any single density or mixed density (Model I "boot" disks) are not supported.

TRSCROSS requires: PC or compatible computer, 128K and a normal 360KB (40 track drive) PC drive. Double-sided operation is fully supported. If you have more than one disk drive, fixed drive, or RAM disk, operation will be much smoother. TANDY 1000 requires extra memory card because of the required DMA chip that resides there. TANDY 3000 is supported as long as you have a 360KB drive to use for transferring, rather than the hi-density drive. TANDY 2000 is not supported at this

time due to a difference in disk controller and floppy drives. TANDY 1200 is OK. "Special" data files like PROFILE + " would need to be converted to ASCII on a TRS-80 first before they would be of any use on a PC or compatible.

If you plan to retire your TRS-80, or use both machines, TRSCROSS is for you! TRSCROSS will allow access to your TRS-80 diskettes for years after your TRS-80 is gone!

TRSCROSS is now shipping! Place your order TODAY!

\$89.95
Available only

| ☐ Yes! Send me TRSCROSS™ | |
|--------------------------|---------------|
| Name: | |
| Address: | |
| City: | |
| State: | Zip: |
| Chg. Card (circle one): | VISA Expires: |
| Card #: | |
| Signature: | Marin Co. |

COMPUTER SUPPLY




THE SAVING PLACE FOR ALL TANDY® COMPUTERS **& PRINTERS**

Full Warranty-Nationwide

FOR LATEST PRICES & CREDIT CARD ORDERS





SAMPLE PRICES — CALL FOR LATEST

(All prices include freight and insurance, contiguous USA)


| EPSON | FX 85 | | | 398.00 |
|----------------|--------------------------|-------------|---|---------|
| Printers | FX 286 | | | 578.00 |
| | LX 86 | | | 258.00 |
| TANDY | 1000 SX | (25-1051) . | | 828.00 |
| Computers | 3000 HD | (25-4010) . | 2 | 2528.00 |
|) . | 3000 HL | | | 178.00 |
| TANDY | DMP 130 | (26-1280) . | | 258.00 |
| Printers | DMP 430 | (26-1277) . | | 528.00 |
| | DWP 230 | | | |
| | DWP 510 | (26-1270) . | | 598.00 |
| MINUTEMAN | Uninterruptable Power | (500 Watts) | | 578.00 |

(Prices: Subject to change without notice/freight paid)

TERMS: Payment with Order

IN TEXAS / CUSTOMER SERVICE / ORDER INQUIRIES

NATIONAL COMPUTER SUPPLY, DEPT M, 377 PLAZA, GRANBURY, TX 76048.



Going for the Business Market

Tandyland

Wooing the business user away from IBM is perhaps Tandy's most fervent mission. By last November's Comdex/Fall, it looked as if the company was increasingly willing to shed oldstyle thinking to become more competitive in an increasingly crowded market. Tandy agreed to distribute the new version of Open Systems Inc.'s Harmony accounting and productivity software under the Minneapolis firm's name. Micro Marketworld reported that the deal marked the first time Radio Shack Computer Centers will stock non-Tandy software that

doesn't carry the Tandy label. The people in Fort Worth, however, don't agree with that interpretation.

Open Systems President Peter Davis describes Harmony as an integrated "work processor" for automating most functions of small- and medium-sized businesses. Version 2.0 adds five new modules to the original seven; now available are modules for system installation, purchasing, inventory, ordering, and a "super" general ledger for professional accountants. The package might be available in Computer Centers by May, according to Open Systems spokesperson Neal Kielar, who added that most modules will probably be priced in the \$599-\$799 range.

Tandy refused to talk about its pricing plans, although a spokesperson did say the company decided to carry Harmony because of its strong brand-name recognition. Kielar said Tandy contacted 29 companies last summer about marketing an integrated business program and got responses from 23. Tandy apparently agreed with Open Systems' belief that accounting software is the key to capturing the growing small- and medium-size business market, Kielar said.

Tandy has long been criticized for




Photo 1. Armles amassed at Novell's LAN shootout.

making TRS-80 and IBM-compatible owners look elsewhere for third-party software. A notable exception has been the 3-year-old Express Order Software (EOS) service, which lets customers order hundreds of non-Tandy programs—including the first version of Harmony—through Radio Shack stores.

Does the Open Systems deal represent a change in policy for the 7,000-plus Radio Shack stores? Tandy Marketing Director Ed Juge says no; if anything, the turning point came more than two years ago when Tandy first authorized Radio Shack Computer Center managers to stock a select number of EOS programs if local demand warranted it. Third-party products appeared in Radio Shack stores long before the Harmony deal, according to Juge, contrary to the Micro Marketworld report.

Open Systems will teach Radio Shack salespeople how to steer customers toward the implementation that best suits their needs. The training program does represent the first time Tandy has committed its sales force to fully supporting another company's software, Kielar said.

Further proof of Tandy's eagerness to serve the business user also came out of Comdex/Fall, when 3Com Corp. announced that 500 Computer Centers will carry its Ethernet adapter products and 3+ software for local-area networks (LAN). Tandy hopes the 3Com products will complement Vianet, its own low-level networking system, by providing access to token-ring technology and the widely used Ethernet standard. Tandy will not market 3Com's file servers and token-ring card-key products, however.

The Tandy deal comes none too soon for 3Com, which is ending a distribution agreement with Microage Computer Stores of Tempe, AZ. The word is

that both parties were disappointed by sales and that 3Com has been losing distributors by requiring them to carry 3Com products exclusively.

The ten-gallon-hat folks in Fort Worth might have had second thoughts about their new networking partner when 3Com lost a "shootout" Dec. 2 in Santa Clara, CA, to Novell, a LAN software maker out of Orem, UT (see Photo 1). Novell challenged 3Com to a series of independently run benchmark tests. "The law of the west is clear," Novell bellowed in ads announcing the event. "When there's a disagreement to be settled, the only honorable method is a showdown. Face to face. Where actions do the talking."

When the smoke cleared, Novell proclaimed itself the winner, saying that only its system showed no "speed degradation" in configurations of up to 10 IBM computers. Novell's "victory" was tainted, however, by the refusal of 3Com and IBM to attend. Both claimed the benchmarks were chosen to make Novell look good, and even representatives from the two consulting groups that ran the tests admitted speed isn't the only factor affecting a LAN's performance. As of last fall, Tandy's bottom line looked good despite the shipping delay that resulted when the Federal Communications Commission temporarily withheld certification of the new 1000 SX and 1000 EX.

Net income for the first quarter that ended Sept. 30 was \$43.7 million, up from \$41.7 million for the same period in 1985. Sales and revenues rose 14 percent to \$742.6 million.

A comparison of the year ending Sept. 30 with the previous year revealed steady sales growth for Tandy but somewhat meager profits. Sales of \$3.1 billion were up more than 16 percent, while income rose 3 percent to about \$200 million. Tandy President John Roach explained that investment and operating losses associated with Intertan, Tandy's new spin-off company for overseas operations, and the FCC approval delay held down profit gains.

Business kept chugging along well into the start of the holiday rush, when Tandy reported that sales for October and November rose more than 14 percent above those in the same period of the previous year.

Update

A quiet confrontation took place in Littleton, CO, where Richard Bilancia, owner of a consulting firm called Computer Guidance & Support, performed benchmark tests on the Tandy 3000 HD and Model 6000 to see which one ran Xenix operations the fastest. Xenix is Microsoft's version of AT&T's Unix operating system.

Not surprisingly, the 3000 HD came out on top every time. But when Bilancia ran the tests several times simultaneously to simulate a multiuser environment, he concluded that "neither machine is more of a multiuser computer than the other."

Bilancia ran the following benchmark:

- \$ cd/usr/dict
- \$ time grep fast words

The commands display the time it takes to load a program containing Xenix's grep command (which searches for patterns in files), sequentially read a long



Photo 2. PC Life's readable graphics displays.

file, compare expressions, and display the output. The 3000 HD did the job in an average of 9.12 seconds while the 6000 took 15.5 seconds.

The Table shows comparative average times for running the same benchmarks three and five times simultaneously; "real" is the elapsed time between initiation and completion, "user" is the time the CPU takes to execute the command, and "system" is CPU time spent setting up the command.

Both machines lost time in the fiveuser simulation, but the 3000 HD was still faster than the 6000.

Writing in his newsletter Filters, Pipes, and Shells, Bilancia noted that he'd have a tough time choosing between the 6000 and the 3000 HD because the former is more affordable, while the latter offers more features and greater expandability.

Tandy's holiday catalog showed a multiuser system built around the 6000 for \$6,199 (including Xenix/68000) and a similar 3000 HD-based configuration (including Xenix V/286) for \$7,999.

MicroTrends

come so routine in the computer industry that it is easy to forget how amazing it is that a fingernail-size chip can perform complex calculations, and that all of America's phone directories might someday be squeezed onto a set of com-

Marvels of miniaturization have be-

of America's phone directories might someday be squeezed onto a set of compact discs. I was impressed, though, by news of a 7,000-word spelling checker in a chip for Tandy laptops.

| | Model 6000 | | Ťa | ndy 300 | 00 HD | |
|-------------------|------------|------|------|---------|-------|------|
| Simultaneous runs | 1 | 3 | 5 | 1 | 3 | 5 |
| Real | 15.50 | 40.4 | 68.7 | 9.12 | 24.6 | 42.5 |
| User | 11.95 | 11.5 | 12.1 | 7.06 | 7.2 | 7.2 |
| System | 2.79 | 2.1 | 2.6 | 1.59 | 0.9 | 0.9 |

Table. Xenix benchmark results, Tandy 3000 HD versus Model 6000.

Traveling Software's Sardine is a plugin ROM chip that lets you check word-processor files against a list of the 7,000 most frequently misspelled words in business correspondence named in a study by Wang Laboratories Inc. The package also includes a 3½-inch disk version of the 33,000-word Random House American Dictionary and a copy of the original. Traveling Software's T-word word-processing program is also included on the ROM chip.

The company claims the spelling checker will go through a 25K file in less than three minutes and automatically insert corrections. The first version was released in early December for the Tandy 100, 102, 200, and NEC PC-8201; a new version for MS- and PC-DOS-based laptops should be available by the time you read this. The ROM-chip package retails for \$169.95 and the disk-only version goes for \$99.95.

Traveling Software has been a leader in overcoming the memory limitations of laptops by placing software on chips. Besides marketing its own software, the company will convert any Basic or machine-language program into a ROM chip for \$500.

It seems nary a hamlet or mall in America doesn't have a Radio Shack outlet. The giant distribution network has always given Tandy's computer division an advantage in getting new machines to the marketplace (Commodore, of course, is no slouch in that respect). However, Sears, Roebuck & Co. may help little-known Franklin Computer steal part of the pie away from Fort Worth.

Sears now sells a line of four Franklin personal computers, including two Apple II clones and two IBM compatibles, in 500 stores and through its catalog. Franklin's PC-8000 has 512K RAM, two floppy-disk drives, and sells for \$949.99. The newer PC-6000 has one less drive and a suggested retail price of \$899. The monitor costs extra.

Is Tandy shaking in its boots? Not according to Juge. "We've got 7,000 stores," Juge noted. "Sure, they're going to get their share of the business, but the customer who would buy from them is not the guy who would buy from us."

"Printing presses are being thrown into the rivers nightly in South Jersey and being replaced by sleek, silent disk drives..." So noted an editor of a new disk-based magazine for IBM compatibles. While I have yet to see an issue of this latest incarnation of "the future of publishing"—a monthly called *Uptime* published by Viking Technologies in Newport, RI—I have enjoyed paging through Microstar Graphics Ltd.'s PC Life (see

PULSE TRAIN

You can compose letters on screen and transmit them to the magazine's office.

Photo 2). It's an eye-pleasing, well-edited package that takes good advantage of the computer's graphics features.

The first issue (July/August 1986) featured a profile of Philip D. Estridge, the late IBM vice president who headed the team that developed the PC; an interview with Stan Feingold, founder of the Visual Horizons computer-graphics company; reviews of Microsoft Windows and the Epson Equity I; a feature explaining networks; a field-goal-kicking game; and standard departments that include an editor's column and letters section. If you have a modem, you can compose letters on screen and transmit them to the magazine's Syracuse, NY, office.

The standard keys (page up, page down, arrows, and so on) let you move through the text, and you can go directly to articles from the table of contents. The screens mix red, white, and blue graphics with oversized white characters on a black background. It isn't hard to imagine bleary-eyed programmers browsing through *PC Life* at the end of the day.

Some of the images move. Stan Feingold blinks at you, a mouse clicks as a Windows screen changes, and a racing car whizzes by in the networking feature.

Folio, the magazine about magazines, reported last November ("PC Magazines Walk and Talk," p. 60) that most of the 13 or so existing disk magazines aren't advertiser supported. The first issue of PC Life had only one outside ad, but the editorial quality is good. A single copy costs \$7.95; a one-year subscription (six issues) is \$29.95. Contact PC Life, University Building, Suite 413, Syracuse, NY 13202, or ask for it at your local software dealer.

Editor and publisher Mike Sullivan seems to know he's on to a good thing. In his column, Sullivan writes that "for users of personal computers, the need for information about PCs often exceeds the limits of what a print magazine can do. The recent shakeout in the computer magazine market has made it painfully clear that PC users had many needs not adequately addressed by the scores of magazines that have perished."

Perhaps, but can you kill a fly with it?■



(Normally next business day. . .)

Do You Want A Real Warranty. . .

or will you settle for a vague promise?

Since 1977, we have sold Radio Shack merchandise in the city of Grapevine, Texas. This will be significant for you only if (a) you want a warranty which you can exercise easily, if necessary and (b) the reassurance of our long term stability and business ethics.

When you buy a Tandy/Radio Shack product from us the Tandy/Radio Shack limited warranty will accompany it and the warranty and service will be available to you, in any Radio Shack owned store in the U.S.

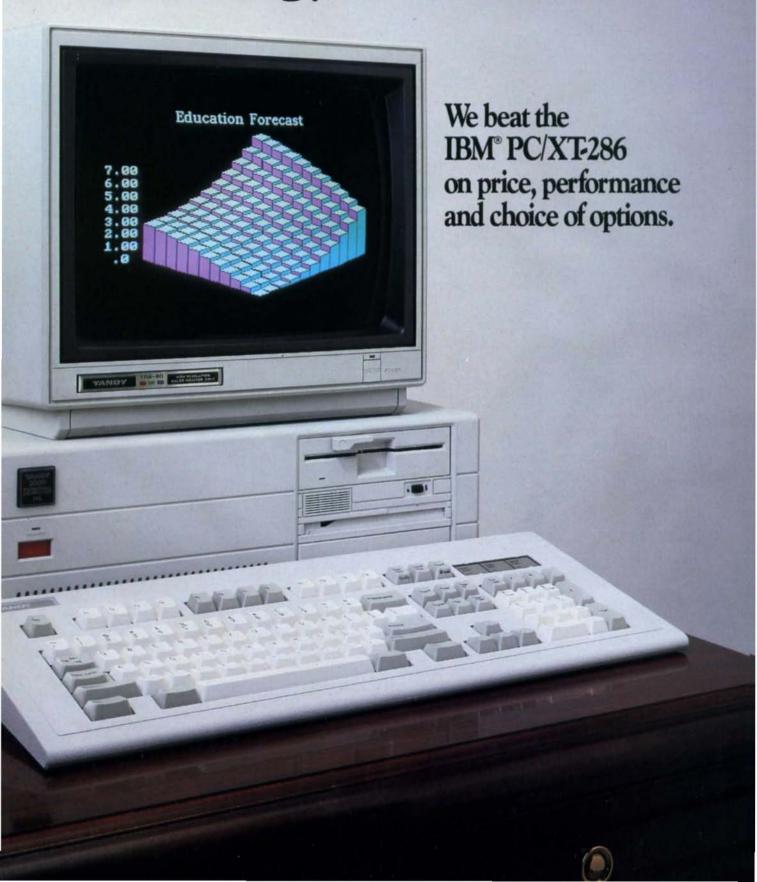
We will NOT install any foreign parts which might, and probably will, have an adverse affect upon your warranty. We will assist you in obtaining local support, should you experience difficulty, and will make an offer to buyour-product-back* (hardware) if it dissatisfies you, within 30 days.

"We ship fast," has always been our motto and if anyone is offering you a lower price, we suggest you ask about the foreign parts (and warranty) before closing the deal. We will "NOT meet-or-beat" a lower price so you can be sure you have our best quote the first time, and our toll-free phone lines (outside Texas) make the quote easy for you to get, from 9 a.m.-5 p.m. central time, Monday thru Friday.

(*For a small handling charge)



The Tandy 3000 HL makes 286 technology more affordable.



We edged out the competition...

If you're using MS-DOS® based computers and want to expand, take a good look at the Tandy 3000 HL. It beats out the IBM PC/XT-286 in price, performance and choice of options.

on performance...

Operating at 8 MHz (vs. 6 MHz for IBM's 286), the 3000 HL's advanced, 16-bit microprocessor delivers up to seven times the speed of a standard PC's microprocessor. Run the MS-DOS software you've grown accustomed to faster than ever before.

on flexibility...

We let you choose your options. Expand with more memory, hard disk drives, communications and more. And you can connect the 3000 HL with other MS-DOS based computers with the ViaNet™ Local Area Network to share resources.

and on price!

The floppy-based Tandy 3000 HL starts at only \$1699. The IBM PC/XT-286 costs \$3995*. And a comparably equipped Tandy 3000 HL with a 20-megabyte hard disk and other options still costs less than IBM's 286.

So if you've been looking at the IBM PC/XT-286, compare it to the Tandy 3000 HL. We deliver advanced technology for less.



Get versatile storage power with an internal 20-megabyte Disk Cartridge System.

The Tandy 3000 HL is designed to house a 51/4" Disk Cartridge System (25-4064, \$1799.00) that provides the high storage and fast access of a hard-disk system with the convenience of floppy disk drives.

With the Disk Cartridge System, your programs and data are stored on removable 20-meg disk cartridges. This means you can build up your own low-cost library with an unlimited capacity to grow. And you can take your data with you—or keep it safely locked up.

Plus, the system's "Bernoulli" design dramatically reduces the possibility of head crashes.

Best of all, you can outfit the Tandy 3000 HL with a 20 MB Disk Cartridge System for *less* than you'd pay for the IBM PC/ XT-286 with its conventional 20 MB hard disk.

And to expand the IBM with 20 MB additional storage, you're looking at a sizable investment. With the 3000 HL/Disk Cartridge System, you're looking at an \$89.95 cartridge!

Come in today. We'll custom tailor a system to fit your company's needs . . . perfectly.

| 300 One Tar | Radio Shack, Dept. 87-A-401 ndy Center, Fort Worth, TX 76102 |
|-------------|---|
| | |
| Name | |
| Company | |
| Address | |
| 200 | State |
| City | Oldio |

TANDY COMPUTERS: In Business . . . for Business™

Radio Shaek

Got a hot tip you'd like to share with our readers? Write Reader Forum, c/o 80 Micro, 80 Pine St., Peterborough, NH 03458. We pay \$10 for each tip we use, but cannot return or acknowledge submissions.

Color Keeper 2.0

In the December 1986 Reader Forum, Robert L. Smith provided Patch.IO. which sets the screen colors under MS-DOS 2.11.00 after using the CLS command (see "Color Keeper," p. 25). Unfortunately, Tandy no longer supports MS-DOS 2.11.00.

To use this patch under MS-DOS 2.11.22, which Tandy supports, change line 12 in Mr. Smith's patch from A 251 to A 264. Figure 1 shows the changed Debug script for Patch.IO.

> Ed Garcia Youngsville, LA

01 E 81 'IO.SYS' 0 02 A 03 MOV AX,4301 04 MOV CX.20 05 MOV DX,81 06 INT 21 07 INT 20 08 09 G 10 N IO.SYS 11 L 12 A 264 13 MOV BH.1F 14 15 W 16 E 81 'IO.SYS' 0 17 A 100 18 MOV AX,4301 19 MOV CX,27 20 MOV DX.81 21 INT 21 22 INT 20 23 24 G 25 Q

Print@s to Locates

Program Listing 1, 80-Column Converter, changes all Model 4 Basic Print@ locations to their Locate equivalents for use on the Tandy 1000, and vice versa. It converts from 80-column format to 80-column format only. The program prompts you for the appropriate input.

Alex Roosakos Millbrae, CA



Program Listing 1. 80-Column Converter.

```
18 'Convert LOCATE to PRINT® -- by Alex Roosakos, 1986
28 CLS:PRINT "This conversion is for 88-column screens!"
38 PRINT "Convert FROM (L)ccate or FROM (P)rint® ?";CHR$(95);
48 I$=INKEY$:IF I$="" THEN 48
50 IF I$="L" THEN I=1 ELSE IF I$="P" THEN I=2 ELSE 48
68 PRINT CHR$(8);I$:ON I GOTO 78,98
78 INPUT "Enter values for Locate (Row,Col)";R,C
80 PRINT "Print® value is";(R-1)*80)+(C-1):END
98 INPUT "Enter value for Print®;P
188 P=INT(P/R0)+1
180 R=INT(P/88)+1
118 PRINT "Locate (Row, Col) values are: "R; ", "; P-((R-1)*88)+1
                                                                                                                                                                                                                                              End
```

1000 Key Simulation

Tandy failed to include scroll-lock, minus, or plus keys on the Tandy 1000 keypad. But you can use the following keys to simulate them with the following programs:

For Framework II, use the hold key for the scroll lock to shuttle, F11 for the minus key to go up a level, and F12 for the plus key to go down a level.

For Microsoft Word 3.0. use alternate-break for scroll lock and F11 for the minus key to collapse headings.

Use F12 for the plus key to expand headings, the print key for the keypad asterisk (*), shift-F11 for shift-minus to collapse body text, and shift-F12 for shift-plus to expand body text.

> Henry C. Yau Winnipeg, Manitoba

Assembling Multiple Source Files with ALDS

I have a tip for Radio Shack's Assembly Language Development System (ALDS) users creating assembly programs that consist of more than one source file. The ALDS manual says that you must leave the PSECT directives blank to create REL files, which you can bind together later with Allink/CMD to form a single program module. But to get a base loading address other than the default (3000 hexadecimal [hex] on the Model 4, 5200 hex on the Model III). the manual says to use the \$ = ADDRESS option during the linking operation.

You can, however, tell the linker from within the assembly code where you want the data loaded. On the line after the first (and maybe only) PSECT directive in the first source-code module, enter the line ORG START-3000H (Model 4) or ORG START-5200H (Model III). For example, if you want your program to load at address 7AA5 hex on the Model 4, you could use the code in Fig. 2.

This method works even if the load address is below the default load address. The reason it works is simple: When ALDS creates REL files (PSECTs left blank), the ORG op-code is used differently than it is in absolute-address

files (PSECTs not blank). Instead of creating a new absolute-origin address, it creates an offset value that is applied to the base loading address relative to the last PSECT set.

Therefore, in Fig. 2, the ORG offset is set to 7AA5 -3000 hex, which equals 4AA5 hex. When this value is added to the default base address, 3000 hex on the Model 4, the actual address value becomes 7AA5 hex, the desired loading address.

> David Goben Mansfield Center, CT

START PSECT ORG START-3000H

;set initial loading address ;begin code segment ;set loading offset value

Fig. 2. Sample code to load data at a specific location.

7AA5H

Fig. 1. Patch.IO.

The Bidirectional Ripple Sort

When sorting a data file, the type of sort routine you use depends on the degree of misordering expected, the quantity of data, and the kind of misordering.

For example, say you have a file that you update regularly—perhaps a membership roster maintained in alphabetical order. Updates consist of additions, deletions, corrections, and reordering.

Added records take the first available slot. If the file is growing, new records are added at its end, badly out of order. Despite placing some records badly, updating leaves the file generally well-ordered.

In this situation. I use a bi-

directional ripple sort (Program Listing 2). It is slow and somewhat crude, but appropriate for the job. My version runs on the Models III and 4, and on the Tandy 1000, 1200, and 3000.

The ripple sort works as follows: Assume that the membership file has n number of records and that you've updated it by adding one record, with the name "Brown," at the end. A forward-only ripple sort needs the better part of n passes to complete the sort. The bidirectional ripple sort places "Brown" correctly on the first reverse pass.

Robert M. Doerr Rolla, MO



Mod 4 Drive Data

When installing doublesided drives in the Model 4, you must use the normal 34pin connectors (Radio Shack part no. 276-1564, \$3.95), not connectors with a pin removed for single-sided drives.

If you plan to install four half-height drives, make sure you get the later-model, lowpower Tandon TM-65 drives. The older, high-power TM-50 drives require more power than the Model 4 can deliver, and installing them would possibly result in overheating. You must also redrill the mounting bracket to accommodate the extra drives and trim part of the plastic housing to allow the drive doors to operate. You need a custom made Y-cable to connect the drives to the power supply, as well.

> Hal Decker Avon, CT

Password Bypass

While writing assembly-language programs under TRSDOS 6.x, you might need to bypass password checking. You can do this by executing @FLAGS SVC (101) and setting bit 7 of IY + 13, the network flag bit. The Model 4 Technical Reference Manual says that this bit is reserved for system use, but actually SYS2/SYS uses it to see if password checking should be bypassed.

If this bit is set, then the DE register pair is set equal to the HL register pair. This produces a Z state during a subtract operation, causing a success result even if you omitted the password or used the wrong one.

You can eliminate password checking completely by entering at TRSDOS Ready: PATCH SYS2/SYS.LSIDOS (D02,33 = 18:F02,33 = 28) to alter the password-check routine. Entering PATCH SYS0/SYS.LSIDOS (D00,83 = 80:F00,83 = 00) sets the password-check flag within @FLAGS on boot-up.

David Goben Mansfield Center, CT

Program Listing 2. Bi-directional ripple sort.

```
99 'Bi-Directional Rippelsort subroutine, R.M. Doerr
186 M = 1:K = NRECORDS -1
118 POR I = 1 TO NRECORDS 'Sort the NRECORDS records
of vector TABLE(); L is the JOB DONE indicator
128 L = -1:FOR J = M TO K: IF TABLE$(J) <=TABLE$(J+1)
THEN 138 ELSE L = 8: SWAP TABLE$(J), TABLE$(J+1)
'Forward
138 NEXT J
148 POR J = K-1 TO M STEP-1: IF TABLE$(J) <= TABLE$(
J+1) THEN 158 ELSE L = 8:SWAP TABLE$(J), TABLE$(J+1)
'Reverse
158 NEXT J
168 IF L THEN I = NRECORDS ELSE K = K -1:M = M +1
178 NEXT I: RETURN
```

Entry Loops

Program Listing 3 shows a somewhat standard Basic keyboard-entry routine for the Model III. It works well for many applications, especially if you put it in a subroutine at the beginning of the program, so that Basic doesn't have to search through too many line numbers to execute the Goto.

But Program Listing 4 is a faster keyboard-entry routine, appropriate for applications such as word processing. The technique involved puts the Inkey\$ routine into one or more For. . Next loops. It also makes little difference to Basic as to where you place this routine in the program.

Listing 4 uses a standard loop followed by a Goto. Program Listing 5 is less conventional: It uses an "infinite" loop. The key to this technique is to always close the loop at the same point in time. You can do this at any time prior to using another loop that uses a different variable. Failure to close the loop causes a For. . . Next error at some unexpected part of the program.

There are two ways you can close a finite or infinite loop prematurely. You can set the loop variable to its ending value and then execute the Next statement. However, I prefer the method used in line 30 of Listing 5—executing a dummy loop. This has the desired effect of removing the loop variable from Basic's stack.

Daniel Baright Lebanon, MO Program Listing 3. Common keyboard-entry routine for the Model III.

18 A\$=INKEY\$: IF A\$="" THEN 18 ELSE PRINT A\$ 28 GOTO 18

End

Program Listing 4. Model III keyboard-entry routine that puts Inkey\$ in a For. . .Next loop.

10 FOR N=0 TO 999:A\$=INKEY\$:IF A\$="" THEN 20 ELSE PR INT A\$ 20 NEXT

38 GOTO 18 'This is seldom executed.

End

Program Listing 5. Model III keyboard-entry routine that uses Inkey\$ in an infinite loop.

18 FOR N=8 TO 1:STEP 8: A\$=INKEY\$: IF A\$="" THEN NEX T ELSE PRINT A\$

20 IN AS=CHR\$(13) THEN 30 ELSE NEXT 30 FOR N=0 TO 0:NEXT

10 ' Program continues here.

End

READ, WRITE, FORMAT
READ, WRITE, FORMAT
READ, WRITE, FORMAT
READ, WRITE, FORMAT

TRANSFER ANY MOD I/III/4 FILE CONVERT BASIC PROGRAMS for use on the IBM PC, XT, AT and TANDY PC's

Conv3toPC V2.0 "Convert Mod I/III to PC package." \$139.95 Includes Hypercross Mod I/III to TRANSFER any Mod I/III file or BASIC program to a PC/MS-DOS Diskette, and Cnv3toPC.BAS to CONVERT 95% or more of each transferred BASIC program to PC BASIC syntax. Mod I's need a "disk doubler" to run

Conv4toPC V1.0 "Convert Mod 4 to PC package." \$139.95 Includes Hypercross Mod 4 to TRANSFER any Mod 4 file or DC/MS-DOS Diskette, and Cnv4toPC.BAS to CONVERT 95% or more of each transferred BASIC program to PC BASIC syntax.

> ".. Conv3toPC has saved me months of work!" "... Conv4toPC is the best conversion package I ever used."

AVAILABLE WORLDWIDE through Radio Shack's Express Order Software

Conv4toPC V1.0 Catalog #90-3100 Conv3toPC V2.0 Catalog #90-0345

Important note: Every converted BASIC program will require some user editing (the 5% or less) before it will run on a PC. To facilitate such revisions, every keyword that may need manual attention is flagged and our user guides explain why and what needs to be done. For most programs, a casual knowledge of BASIC is sufficient to make the changes. However, if a BASIC program contains machine language, it will be extremely difficult for the average user to handle some of the necessary manual revisions!

Please feel free to call us if you have any questions or doubts about whether these packages are right for you. We will candidly answer all your questions and send you our free demo disk (\$2.00 for S/H). Or, order either package; read through the entire user guide for complete details; then, if you decide it doesn't suit your needs, return it for a full refund—less a \$10.00 restocking fee. Refunds will NOT be granted if the sealed bag containing the program diskettes has been opened!

OTHER EMSI SOFTWARE

PCXZ 1.0 Cross-Zap Utility for PC/MS-DOS

Now, from The Author that brought you Hypercross, HyperZap and SuperCross comes an amazing new program for owners of Tandy 1000, 1200, 3000 and true PC compatibles. PC Cross-Zap allows you to read all double density TRS-80 type disks on your PC. Not only that, PCXZ offers many of the features that TRS-80 owners have long enjoyed with Hypercross and Hyperzap.

PC Cross-Zap is a utility program that runs on your PC or PC-compatible. With it you can copy files to or from TRS-80 disks at will. You can also format a disk, copy disks, explore, read and write sector data, repair bad directories and much more. Long after your TRS-80 is gone you will still be able to read your old disks. Even when your TRS-80 disks are gone you can continue to use PCXZ to read, fix and modify MS-DOS and other disks so your investment will never be lost.

\$39.95

With PCXZ you can format a TRS-80 disk (not the mixed density Model I types). You can copy files from a TRS-80 disk error free, without losing any data. Just like HyperCross.

Formats Supported Model I mixed density DOS+ 3.4, DoubleDOS, LDOS (SOLE), MultiDOS, NEWDOS 80 V2, TRSDOS 2.7/8, Model I/III Double Density, DOS + 3.5, LDOS 5.1 Model III: DOS+ 3.4, MultiDOS, NewDOS 80, TRSDOS 1.3 Model 4/4P; MultiDOS, DOS + 4, TRSDOS 6, Max-80: LDOS 5.1, All formats also supported in double sided, 35, 40 and 80 tracks were appropriate. For 80 track formats you must have an 80 track drive

Systems Requirements PC,XT,AT or compatible, Tandy 1000 or 1000Ex (needs DMA), 1000 SX, 1200, 3000 with at least one 40 track drive and 256K minimum memory.

| Conv3toPC V2.0 (Complete) | \$139.95 |
|----------------------------------|--------------|
| Cnv3toPC.BAS (No Hypercross) | \$99.95 |
| Conv4toPC V1.0 (Complete) | \$139.95 |
| Cnv4toPC.BAS (No Hypercross) | \$99.95 |
| HYPERCROSS MOD I/III | \$49.95 |
| HYPERCROSS MOD 4 | \$49.95 |
| CROSS REFERENCE | \$24.95 |
| For PC BASIC programs. Reference | d variables, |
| line #s, keywords. | |

Machine language SORT callable from PC BA-SIC. Excellent replacement for Mod III CMD

"O" command. PEEKs 'N POKES

Utilities for PC BASIC programmers. Call for details, or see Oct. 86 review in 80 Micro.

Write your own memory resident pop up pro- Industry standard for directory & file recovery. grams (ala Side Kick) in PC-BASIC. Requires Also, modify file attributes, search/sort direc-

9.95 QuickBasic 1.1, 2.0. 9.95

INSIDE TRACK More utilities for PC BASIC programmers. Call for details, or see Oct. 86 review in 80 Micro.

NEW!! MACH2 A tool chest of routines that do for PC BASIC LOGIC and DEDUCTION what Rosenfelder's fantastic BASIC FASTER AND BETTER did for Mod III BASIC.

QuickBASIC V2.0 Compile PC BASIC programs for speed and en-

hanced functions.

800-922-0786 (NJ residents 201-879-5982)

New!! \$89.95 Demo \$5.00 NORTON UTILITIES V3.1

tories etc, etc.

\$59.95 FRACTION CALCULATOR

Solve mixed number arithmetic problems on your PC. Exact common fraction answers without dec-\$69.95 imals. Instruction mode great for children.

Full color Mastermind game for the PC to challenge any age. Play 1-9 columns, 2-5 colors, direct or indirect hints. Have fun while improving your powers of deductive reasoning. Requires color monitor/adapter.

Prices subject to change without notice.

EDUCATIONAL MICRO SYSTEMS, INC.

PO Box 471, Chester, New Jersey 07930



EMSI direct order terms: VISA, Mastercard, MO, check or COD. Add \$3.00 shipping/handling. Add \$1.90 for COD. Foreign or first class, add first class postage (package wt. 2½ lbs.). NJ residents add 6% sales tax.



Think It Up by Hardin Brothers

Maxthink runs on the Tandy 1000/1200/3000 and requires two disk drives. Maxthink, 230 Crocker Ave., Piedmont, CA 94610. 415-428-0104, \$89.

axthink didn't impress me at first. A large piece of foam took up most of the space inside its box. The soft-cover manual has a cartoon drawing on the front, and the blurbs on the package cover seem to be pure hype. Things didn't improve much as I read through the manual, which

seemed simplistic and wordy. It devoted too many pages to pointers about writing and thinking, and none of it seemed fresh or exciting.

However, as I started to use Maxthink, my attitude improved. By the time I had worked through the tutorials and read the reference section, I was won over.

As an outline processor, Maxthink is similar to other programs of its type. It lets you define a structure of topics into an outline form, move topics from one level or location in the outline to another, view the outline in a number of ways, and print or save the file in a variety of formats. Maxthink's opening menu lets you copy or move an outline section, use cut-and-paste commands, jump to a specific location in an outline, and insert a new topic or subtopic. No matter where you are in Maxthink, pressing F1 invokes a help screen that lists all key commands presently available. The list is usually quite extensive, partly because Maxthink supports much of the Wordstar control-key command set along with cursor- and function-key commands.

You have a choice of resetting a number of options controlling how you work with an outline and its final printed appearance. You have 14 sets of predefined options, and you can add customized sets at your discretion. Once you define a set of options, you can invoke it by



pointing a cursor to its name and pressing the enter key.

Brainstorming

The most intriguing option is Brainstorm, a command subdirectory that distinguishes Maxthink from other outline processors. Maxthink's authors recognized that some people do not think in an organized manner. Using Brainstorm, you can define a number of "bins" and scroll through the current outline entries, tossing each item into one of the bins. If you have a number of ideas, seeing them printed on screen or paper makes structuring seem easier. The Binsort command lets you experiment with this structure, rearranging idea fragments until you have created a coherent outline.

Another Brainstorm command,

The Star Ratings

80 Micro's star ratings reflect our reviewer's impression of a product. The stars mean:

- **** Superior
 - ** * Excellent
 - * * Good
 - * Fair
 - Poor

Fence, works the way most people make notes on paper. Instead of working with the standard tree structure of an outline, you create a flat list of topics and emphasize the most important elements in a kind of linear fashion. This is helpful for preliminary organization of your ideas. Prioritize lets you select topics from any level of an outline and easily sort them by name. For example, you could create a list of things you need to do during the next day or week and, after the list is complete, rearrange them according to their relative importance.

The opposite of prioritizing a list is arranging it in random order. At first, I could see little reason for shuffling a list in this way. Later, however, I saw this as an important feature. It shakes up your mental processes, forcing you to see new relationships between ideas.

Data Base of Sorts

Maxthink is also handy as a small, freeform data base. It can sort all or part of the outline entries at any level, rearranging them in alphabetical or ASCII order. You can perform the sort on any part of each line in ascending or descending order. More interesting still, Maxthink has a reference facility that lets you keep track of all words in an outline. You can use this as part of a search-and-replace command, as a method for deriving a count of unique words in a document, or as a way of tracking free-form data that you have entered into the program.

By itself, Maxthink is not particularly geared for creating long, involved documents. I prefer using a regular word processor for large pieces of text, but Maxthink can save files in a format that almost any word processor will accept. It can link outline entries to specific files on disk and then read those files as you are writing. I use Wordstar extensively on my Tandy 1000 and had no trouble moving between it and Maxthink as I de-

REVIEWS

veloped long documents. Maxthink kept things organized and never misinterpreted Wordstar control codes.

Creating outlines and lists on the screen is fine, but you also need to print or output those files in a variety of ways. Maxthink lets you set up any number of output formats, move among them at will, and view the resulting text before it goes to a printer or disk file.

Some valuable utilities are included on the Maxthink disk. One of my favorites uses an outline to create a large wall chart. Another utility, Maxtoc, presumably changes a Maxthink outline into a form that a C compiler will accept. However, this utility has no documentation and I could not make it work successfully.

Small Bugs

Maxthink is easy to use but not completely idiot-proof. It can remind you to save a current outline every 1 to 999 minutes, will allow escapes from almost every command, and has an undo command that reverses the most recent delete, insert, or undo. On the other hand, I managed at one point to lock up Maxthink by accident and, after rebooting the computer, found that some of my files were lost.

One feature missing from Maxthink is a large type-ahead buffer. It holds only one type-ahead keystroke at a time while executing a command, although you can define one macro key if you are going to perform a repetitive operation. A tricky way around this problem is to save a log of keystrokes to disk and later repeat those keystrokes when Maxthink reads the file.

Maxthink seems designed for people who are writing short, highly structured documents, rather than for those who want an outline as a guide to a much longer document. I could not find any acceptable way to expand a Maxthink outline into a full document without doing a lot of the writing and editing with a word processor. This, however, is a complaint that I have about other outline processors as well.

Conclusion

Despite these reservations, I like Maxthink very much. I have yet to explore some areas of the program, but understanding the major functions takes little practice. Part of its genius is that it seems so simple on the surface but harbors so much power underneath. It is the kind of outline processing program you can begin using immediately and after repeated use, continue to find new options and commands. It admirably cleans up your writing and organizational skills, even if its manual does have a cartoon on the cover.

Speed Demon by David A. Williams



286 Express runs on the Tandy 1200 HD. PC Technologies Inc., 704 Airport Blvd., Ann Arbor, MI 48106. 313-996-9690. \$695.

Speedpac 286 runs on the Tandy 1200 HD. Victor Technology Inc., 380 El Pueblo Road, Scotts Valley, CA 95066. 408-438-6680. \$595.

Racecard-286 runs on the Tandy 1200 HD. Mountain Computer Inc., 360 El Pueblo Road, Scotts Valley, CA 95066. 408-438-6650. \$695.

ooner or later, most computer owners yearn for increased performance. The popularity of the AT and clones such as the Tandy 3000 has fanned the flames of desire in otherwise satisfied users. Accelerator (or turbo) boards use a number of methods to improve performance. Most of them use an 8088 processor running at an increased clock speed, but some use the 80186 or even the 80286. When using the 80286, an accelerator board might contain a full complement of memory chips, because these 16-bit microprocessors are not compatible with a PC's 8-bit memory bus. Consequently, most of these boards are expensive.

Today one class of accelerator board outperforms most older turbo boards and costs considerably less. The 286 Express, designed and built by PC Technologies and marketed by Victor Technologies as Speedpac 286 and by Mountain Computer as Racecard-286, is a member of this class. The three boards are essentially the same. This new board doesn't work with the Model 1000, but it can speed up your 1200 HD.

Here's the Cache


The board occupies one expansion slot and uses an 80286 coupled with an 8K cache memory. Its associated memory-management logic can use the processor's 16-bit memory bus while retaining your computer's normal memory. The cache lets a fast device (the processor) work effectively with your computer's main memory or disk drives, retaining the most recently accessed instructions and data. When the processor needs information, it checks the cache first. The board is compatible with the Intel expanded memory standard and has an extra chip socket for an 80287 math coprocessor.

A good accelerator board ought to run all your existing software without utility programs or switches to change speed modes. You should notice a substantial increase in processing speed to justify the considerable cost, and installation should not require the services of an electronic technician. Based on the unit I evaluated, the 286 Express/Speedpac 286/Racecard-286 passed these tests admirably.

I used the board in my Tandy 1200 HD with software standards like Microsoft Word, Multiplan, R-base 5000, 1-2-3, Reflex, and a variety of utility, telecommunications, and memory-resident programs. Except for the noticeably higher performance, I felt as if I were still running the standard configuration. Some copy-protection schemes might give you trouble when you use a turbo board, and I found one. Dow Jones Market Manager Plus, which uses a non-MS-DOS operating system, would not load. According to PC Technologies, an earlier version of the board was not compatible with EGAtype adapter boards, but this problem has been corrected.

Easy Installation

Installation is only slightly more difficult than hooking up a display adapter or



286 Express is versatile, easy to install, and fast.

REVIEWS

memory-expansion board. First you remove the existing 8088 chip (a handy tool is provided to help you do this). Then you set switches or jumpers on the accelerator board according to how much installed memory is in your computer. The speedup board comes with jumpers set for a computer running 256K of RAM, but the manual is clear on how to change the default setting to accommodate 640K. If you have compatible problems, you can disable locking and the board will run as an 8088. Plug the cable attached to the board into the 8088 socket and install the board in an open expansion slot. The cable is not long and you might have to move other boards to free a slot close to the 8088 socket.

My 1200 HD had one bent pin on the 8088, probably due to an error in the motherboard. If you find any bent pins on your 8088, bend the corresponding pins on the cable plug. You must also remove the 8087 coprocessor if you have one. Should you want to add an 80287 on the accelerator board, place the provided socket plug in the empty 8087 socket.

Life in the Fast Lane

I noticed the increased performance as soon as I turned on the computer. The improvement in scrolling speed and other screen operations is dramatic but difficult to measure. To quantify the board's performance, I ran several benchmarks using Multiplan; processing speeds clocked in at 2.5 to 3 times faster than normal. Every program I tried appeared to run faster than usual, but disk operations were not affected.

The accelerator board's 7.2MHz clock speed is 1.5 times that of a normal PC and 20 percent faster than an AT. The 80286 requires fewer cycles to execute some instructions than the 8088, and the wider memory data bus lets you access 2 bytes from the cache in each memory cycle.

To measure an accelerator board's value, vendors often quote the Norton Utilities performance index—roughly 6.6 compared to 1 for a standard PC. Don't expect to achieve an increase like this all the time, (it won't run Multiplan 6.6 times faster than a PC). My tests indicate that the actual performance index lies somewhere between 6.1 and 6.4, depending on your computer model.

Despite lowering retail prices, accelerator boards are still a heavy investment for those who want PC/AT-like processing speeds. On the other hand, the price of a board is right compared to what a new system would cost. Your best bet is to find a supply house that markets one of these brand names at a nominal discount.

Automatic DeskTop Publishing

with the

PowerText Formatter

With a Hewlett-Packard LaserJet and word processing software, all you need for DeskTop Publishing is the new PowerText Formatter.

For books, manuals, manuscripts, television scripts, screenplays, letters, memos, proposals, newsletters, contracts or ads like this, add the PowerText Formatter to your word processor for in-house printing. Write without concern for layout. Publish without typesetting. Everything is totally automatic.

Automatic Selection of up to 16 typestyles, Proportional justification, Text layout, Page layout, Hyphenation, Multi-column layout, Table of contents, Sorted bibliography, Two level index, Footnotes on same page,

Newsletter formats, Boxed text, Outline numbering, and much more.

PowerText Graphics integrator for including pictures, graphs, symbols from any graphics package available as add-on to Power-Text Formatter.

Works with all of the popular word processors and any ASCII Editor. For PC/MS-DOS computers.

Beaman Porter, Inc. 417 Halstead Avenue Harrison, NY 10528 (914) 835-3156 (800) 431-0007

Price: 89.95 each plus 5.00 shipping.

THE SMART WAY TO SAVE YOUR 80 Micro

You'll find all your favorite issues of **80 Micro** in minutes—and in great condition—with smart-looking binders or file cases from Jesse Jones.

Sturdy, protective file cases make for easy access to each issue, while rugged binders allow magazines to lay flat for easy reference. Both hold 12 issues, are custom-designed in green with gold spine lettering, and are **unconditionally quaranteed.**

File Cases: \$6.95 ea.; 3/\$20; 6/\$36.

Binders: \$8.50 ea.; 3/\$24.75; 6/\$48.

YES! Please send me protection for my 80 Micro:

_______ File Cases _______ Binders

I enclose my check or money order for \$_______

Name _______

Address _______ State _____ Zip

US currency only. Outside US, add \$2.50 per tem for postage and handling. Please allow 4-6 weeks for delivery.

MAIL TO:

Jesse Jones Box Corp.
PO Box 5120-Dept. 80 M
Philadelphia, PA 19141

Shows Promise, But by Ed Joyce



Webster's New World Writer runs on the Tandy 1000/1200/3000 (256K) and requires two disk drives. Computer Software Division, Simon & Schuster Inc., 1230 Avenue of the Americas, New York, NY 10020. 212-373-8000. \$150.

Webster's New World On-Line Thesaurus runs on the Tandy 1000/1200/ 3000 (256K) and requires two disk drives. Computer Software Division, Simon & Schuster Inc. \$69.95.

Webster's New World Spelling Checker runs on the Tandy 1000/1200/ 3000 (256K) and requires two disk drives. Computer Software Division, Simon & Schuster Inc. \$59.95.

n the fast-paced world of personal computers, you must periodically wonder if you're using the best available technology for the job at hand. I recently posed that question regarding my word processor and decided that, after five years of using Wordstar, I needed to take a fresh look at what the market had to offer. I picked up Webster's New World Writer package, which Simon & Schuster has touted as "the word processor you've been waiting for." This product comes with a 120,000-word thesaurus and 114,000word spelling checker, either of which you can purchase separately. Packaged together, the trio had the potential to be the ultimate writing system.

First Impressions

Since my expertise with Wordstar has grown to the point that I can compose letters with the screen monitor unplugged, I was apprehensive about retraining my fingers to whatever modus operandi New World Writer would require. Apparently, the program's authors contemplated this same problem and solved it in an ingenious manner. Rather than forcing you to pick up a new command structure, New World Writer recognizes popular Wordstar commands as well as its own. In Wordstar, for example, pressing control-F moves the cursor forward one word and control-T deletes a word. Under New World Writer, you accomplish these functions by shiftright-arrow and shift-backspace, respectively, but control-F and control-T have the same effect.

The net result is that New World Writer has a built-in bridge to an existing word-processing system. A Wordstar user can adapt to the new command philosophy at leisure without feeling handicapped at the onset.

Another borrowed Wordstar feature is the delayed display of help screens. When entering commands rapidly, you will seldom see a menu or help screen. On the other hand, when New World Writer senses a perplexed user, or if you appear to pause and think while choosing a command set, it will automatically pop up a window with help information explaining the commands. You can conceivably learn the whole system from the help screens (which you can enable and disable at will) and never refer to the user's guide.

Several Attractions

For calculating the size of a document, New World Writer includes a length command that displays the total number of words and pages. When you end an editing session, New World Writer internally marks the position of the cursor within the document. When you edit the document again, the program prompts you to press alternate-J to jump to where you left off. This slick function takes the place of the comparable Wordstar command, which involves typing "left off here" and then searching for that string at the start of the next edit. Another New World Writer command that will probably see daily action is the date command, which inserts the current month, day, and year into a document at the cursor position.

To allow easy access to foreign-alphabet letters, printer control codes, graphics symbols, and other special characters, New World Writer delivers the ASCII table upon request. You can insert any of the table's 256 characters directly into your document.

Three other New World Writer features stand out. Whoops (or the undo or undelete key as it is variously referred to) reinserts a block of deleted text. Automatic save, which you can toggle on or off, is a type of insurance against power-company faults, automatically saving a copy of your text every 1000 keystrokes. The box-drawing option lets you draw vertical and horizontal lines anywhere on the screen.

The documentation, in addition to explaining the intricacies of the software, strives to improve the writing skills of its audience through five appendices covering punctuation, wordiness, trite expressions, prepositions, and commonly misused words. The manual also provides instruction on preparing book-length manuscripts, drama scripts, poetry, speeches, press releases, business correspondence, proposals, resumes, and form documents. If you are new to word processing, this is valuable material.

Disenchantment

Initially, I was favorably impressed with New World Writer. Given its well-designed menus, robust set of commands, and other amenities, I expected to retire my old word processor. But the honeymoon didn't last long and, as I started probing the fine details, the tide turned.

Discounting the thesaurus and spelling checker, New World Writer commits three intolerable sins. First, it takes WY-SIWYG (what you see is what you get) to extremes, offering no way of viewing material on the screen in single-space format while having it print as doublespaced. In Wordstar, this display mode uses the line-height printing command: for example, putting ".lh16" at the top of a document tells Wordstar to print at three lines per inch or double-spaced. Wordstar calculates page breaks accordingly, but the text appears on the screen in condensed form as single-spaced. Thus, you can see 22 lines of information on a 24-line screen. In contrast to this method, New World Writer insists that blank lines appear on screen between displayed text that is to be printed in double-spaced format. Effectively, it cuts the information density to one-half that of a Wordstar screen.

The second flaw lies with background printing, another feature pioneered by Wordstar yet conspicuously absent in New World Writer. Background printing means that one file can print while you edit another one. New World Writer cannot handle two tasks at the same time. Another problem is the lack of a window for viewing a document other than the one you are editing. A few years ago this would not have been a serious omission, but today many systems offer this capability.

On-Line Thesaurus

You can select Webster's New World On-Line Thesaurus from a menu within the word processor. Position the cursor on a word in the text, press alternate-F10, and the thesaurus delves into a list of 120,000 synonyms and phrases, offering substitutes in a pop-up window. Choose the best one and the original word or phrase is replaced in your document. You can even flip through the thesaurus, branching from synonym to synonym, searching for a better way to express your idea.

For example, consider looking up the word "computer." The thesaurus shows seven synonyms: data processor, micro, microcomputer, personal computer, mini, minicomputer, and mainframe. It also lists "machine" as a related word with meanings of "instrument," "movement," "automation," and corresponding synonyms. At this point, you can

REVIEWS

select a word by positioning the cursor on it or browse through the thesaurus to reference "compute," "computation," and "computable," among others.

The thesaurus does its job with speed and grace, scanning through its collection of words without distracting delays. After it finds the root word which you are looking for, the program appears to stack the synonyms in memory for quick access. It is organized in dictionary style, rather than as a Roget-type thesaurus. A dictionary-style thesaurus lists only synonyms. A true thesaurus groups words according to related thoughts or concepts, in addition to listing synonyms, and readily shows different parts of speech and antonyms. The New World On-Line Thesaurus is also available as a stand-alone product and is compatible with Wordstar, Wordperfect, Sidekick, and other word processors and text editors.

Spelling Checker

Webster's New World Spelling Checker, like the New World Writer, seems to have been designed for vesterday's audience. The spelling checker, alas, does not work on line but only in batch mode. Suppose you type in a word and are not positive of the correct spelling. With an on-line spelling checker, you press a key and the correct spelling appears on the screen. With New World Spelling Checker's batch-mode system, you must first save your document, exit the word processor, and load the spelling checker to proofread your text file and reveal your misspelled words.

If proofreading is all you need, New World Spelling Checker might be the right way to go. It has a 114,000-word dictionary which is one of the largest available on disk, and is clever enough to detect phonetic misspellings (it recommends "phenomenal" for "fenomenal"), correct transpositions ("ohuse" becomes "house"), and point out contractions ("aren't" for "arent"). It also boasts compatibility with popular word processors.

Conclusion

In concept, at least, Simon & Schuster has dreamed up a large-scale integrated package that should have been the ultimate word processor. In reality, they missed an opportunity to take the lead from Wordstar and other heavyweight text editors. The New World On-Line Thesaurus is impressive but seems less so when flanked by its mediocre sidekicks. Although my Wordstar is eventually destined to be replaced by something more state-of-the-art, I'll have to pass for now on the New World package.





Moving Forth by William H. Potter

Pro-Hartforth runs on the Model 4/4P/4D (64K) running TRSDOS 6.x and requires two disk drives. Misosys Inc., P.O. Box 239, Sterling, VA 22170, 703-450-4181. \$74.95 (plus \$3 shipping).

Porth is unlike any of the standard computer languages such as Basic, Pascal, and C. The most important difference is that you don't really write programs in Forth. Instead, you add definitions to the operating system to perform specific tasks. These command extensions can be temporary, to be executed a few times and forgotten, or permanent and included in your version of the language.

A Forth system begins with a basic vocabulary of function words called the kernal. Each word invokes a machinelanguage subroutine-the building blocks of Forth. The kernal can read and compile Forth source code to add as many new words as you like, provided that you define new words in terms of the current vocabulary. Once you define a new word, you can use it as a Forth function. Pro-Hartforth implements a complete Forth-79 system together with several enhancements. It uses TRSDOS for all disk access and runs on a hard-disk system with no problems. It comes on one floppy without any copy-protection and has a 45-page manual. All the software functions that I tested worked well, but the manual is a bit difficult to follow and has some significant typographical errors.

Forth Fundamentals

The key to understanding Forth code is realizing that variable values are passed along on the stack unless you define a memory location to store them. To add two numbers, for example, you put the numbers on the stack by entering their values and typing the command "+". Their sum will be at the top of the stack, and you can print it with the "." command. To solve a problem in Forth, you build a system by defining as many additional words as you require until you have defined one word that solves the entire problem. With Forth, the bootstrap process underlying most computer usage becomes visible, and structured programming is natural.

Forth provides a standard method of accessing disks by organizing programs and data into screens of 1,024 bytes each. You can call up one or more screens by number to edit or execute, with Forth taking responsibility for finding the specified screen in RAM or on

disk. These screens form a kind of virtual memory. When you load a program screen, all word definitions on that screen are compiled (that is, added to the definitions that were already in the vocabulary). Forth is also interactive. You can do a quick check on a code fragment before it is incorporated into a larger piece of software, or you can sit at the keyboard and use your computer as a pocket calculator.

Getting Started

Since Pro-Hartforth comes in a standard TRSDOS file, back up the original disk to generate a working copy. The program uses the TRSDOS I/O drivers to access the disk, screen, keyboard, and printer. Put the TRSDOS system disk in drive zero and Pro-Hartforth in drive 1. Type FORTH at the prompt, and Pro-Hartforth asks you to enter the file name to be accessed. Until you have created some new files, use Forth/CMD. You can execute Forth from the keyboard or inspect, edit, and load screens. If you have only one disk drive, copy the Pro-Hartforth file to a TRSDOS disk with at least 80K of free space. Unfortunately, with one drive you can work with only one Forth file at a time.

The 80K Pro-Hartforth file would have room for 80 screens except that the kernal uses the first 20K. The screens reserved for your source code are screens 20–80, with screens 20–36 loaded automatically during bootup. If you need any of the others, you have to specifically load them. Screen 20 acts as a directory for the rest of the system.

One disk file is active at a time, but you can move around easily to create and change files from within Forth. You can also load source code from a file generated by other software, such as your favorite text editor. You can also run programs that you have downloaded from a bulletin board. The only requirement is that the file be in ASCII and end with a zero or null byte.

Pro-Hartforth Extensions

Standard Forth handles only integers, generally 16 bits long, and 8-bit characters. Most Forth systems provide some extensions to handle other types of data. Pro-Hartforth includes extensions to handle strings, double-length integers, floating-point variables, and arrays. These extensions are in the form of Forth source code, and you can load them from screens found in the Forth/CMD file. Pro-Hartforth also includes extensions that are specific to the Model 4, including provisions for driving a printer, using interrupts, moving the cursor on the screen, generating simple graphics on the screen, and accessing the I/O ports.

Several Forth utilities are provided, including a screen editor, an editor to inspect and change data in RAM or on disk, and a package of debugging aids for inspecting stack contents. One handy feature, decompile, reconstructs the source code for any defined word. Decompile does not completely reconstruct Forth source code, but it's close enough to be useful when you forget a word's definition. If the original definition is in machine language, Decompile shows you the code in hexadecimal. Another utility lets you enter machine-language code within a Forth definition. One of Pro-Hartforth's most valuable features, the native code generator, can create a machine-language version of Forth for use in sections of your programs where speed is essential.

Weak Link

The Pro-Hartforth manual suffers from a lack of examples and cross-referencing. It is organized to help you seek out what a specific command does. Unfortunately, most of the time you also want to know what command (or sequence of commands) performs a desired function. This means a lot of searching for answers that are often not there. I had to reread most of the manual for almost every new kind of file manipulation that I wanted to attempt. Some meaningful printed examples would be helpful.

In addition to being incomplete, the manual contains some unfortunate typographical errors. The characters # and @ have been consistently misprinted or omitted. These characters are vital to many Forth definitions. The @ character, for instance, is the Forth word for fetch, which puts the value of a named variable on the stack. At least the manual's author recommends that you buy one of the standard Forth tutorial books, such as Starting Forth, by Leo Brodie. Expect to add the price of a book or two to that of the Pro-Hartforth program.

Conclusion

Pro-Hartforth is a good system and a valuable programming aid once you overcome Forth's peculiarities. It ran without a hitch on my Model 4P using both a floppy- and hard-disk drive. The only time I crashed the system was when I overflowed the stack due to my own carelessness. Those crashes left all the disk files intact, and recovery was easy. You should expect to sweat a little before you master the many utilities and extra features. A Model III version, HartForth, is also available from Misosys, but it does not have as many features or utilities as the Model 4 version.

Upgrading to MS-DOS?

LET'S
GET
SERIOUS.

THE COMPUTE WITH A FUNNY NAME.

THE CLONE™

Frankly, this is the best computer value in America. Better than IBM. Better than Tandy. Complete MS-DOS™ compatibility. ..lightning fast processing. ..tons of RAM. This machine has everything the Boys in Blue promise, ..and more. All at a price you can afford.

WE DIDN'T NAME IT "CLONE" FOR NOTHING.

What we have here is a computer that is truly IBM PC/XT compatible. The Clone computer is completely MS-DOS compatible and it has all the hardware capability of the IBM PC/XT (except cassette) plus some and comes with MS-DOS 3.2 (the latest version), GW-BASIC and reference manuals (manuals are extra cost on the Tandy 1000l). With the Clone you get eight IBM compatible expansion slots, seven of them a full 13" long. You have six additional slots available; something a Tandy 1000 owner can only dream about.

IBM COMPATIBLE? YOU BET.


Flight Simulator, one of the classic tests of compatibility, runs perfectly. Lotus 1-2-3* can't tell it's not running on an IBM. In fact, we have not discovered an off-the-shelf MS-DOS software package that wouldn't run properly on the Clone. The ability to run standard, off-the-shelf, software is important because it allows you to obtain software from any number of sources.

STANDARD FEATURES:

The Clone computer comes complete, ready to run, with lots of standard features. Like the maximum 640K of system memory installed. Like an IBM standard parallel printer port, a clock/calendar with automatic battery backup, a speaker, two serial ports (one populated), a game adapter/joystick port, a light pen port, a 2-drive floppy disk controller, and the newest AT style keyboard. The video output is IBM standard color graphics with a special port that allows you to view color software on a monochrome monitor as well as 80 x 25 text. A 360K ultra-reliable floppy drive is included with space for three additional half-height floppy or hard disk drives. The 135 Watt power supply runs cool and assures you of adequate power for future expansion.

PC-DeskMates, a powerful multi-function memory resident utility, is included so you can start using the Clone when you receive it. You get an alarm, clock, calculator, calendar, notepad, phone dialer, type-writer, and access to DOS level commands. The Clone also comes with Qmodem, the famous modem program which enables you to access the world of telecommunications. PC-Write, probably the best shareware word processor available, is also furnished. Your Clone comes ready to work for you.

WHAT'S MISSING? The Big Blue price tag.



For serious users only.

OPTIONAL FEATURES:

The Turbo Clone is equipped to run at the standard 4.77mHz clock rate or at a blazing 8mHz. That's almost 70% faster processing than a standard IBM. Front panel lights indicate Turbo operation, power status and hard disk activity. A key-lock switch allows the keyboard to be electrically "locked out" for unattended security. Imagine a lengthy Lotus 1-2-3 spreadsheet recalculation with an 8mHz processor! It's awesome.

HOW TO BUY A COMPUTER WITHOUT LEAVING YOUR CHAIR.

Zero effort required. Just pick up your phone and call us toll-free.



Your American Express, MasterCard and Visa are welcome at no extra charge as well as your check, money order, or COD order. Your Clone ships right away. In just a few days the UPS man delivers it to your door.

Too long to wait? Ask for our Expedited Service. Our distribution experts will get you a Clone OVER-NIGHT, almost anywhere. (Some restrictions apply).

A WORD OF EXPLANATION.

We sell Clones exclusively by mail. And there's a good reason why. Supporting the expensive overhead of a chain of retail stores is not our idea of keeping costs down. You're buying the Clone computer at wholesale prices, directly from the manufacturer. Your Clone comes with an ironclad guarantee that exceeds most other manufacturers'. We guarantee your satisfaction or we'll refund your purchase price within thirty days, no questions asked. Our guarantee is backed by a reputation earned in years of experience in the mail order business. Think about it. Repeat orders come from satisfied customers. This makes us work very hard to get it right the first time.

US VS. THEM

| FEATURES Microprocessor: Intel 8088 @ 4.77mHz Power Supply Rating IBM Standard Bus: Operating System: Disk BASIC: MS-DOS and BASIC Ref. manuals: Standard System RAM: Cost to Expand RAM: Keyboard: Video Monitor: (composite) Video Outputs: Disk Drive Capacity: Max Number of Internal Drives: | CLONE YES 8mHz Optional 150 WATT YES MS-DOS 3.2 YES 640K -0- 'AT' STYLE INCLUDED BW/NTSC/RGB 1-360K | IBM PC/XT YES NO 63.5 WATT YES EXTRA IN ROM EXTRA 256K \$\$ STD EXTRA EXTRA 1-360K | TANDY 1000 EX (SX) YES 7.16mHz STD 54 WATT NO MS-DOS 2.11 (3.2) YES EXTRA 256K (384K) \$259 (\$129) NON-STD EXTRA NTSC, RGB 1-360K (2-360K) 1 (2) | Model D YES NO 130 WATT YES MS-DOS 3.1 YES YES 512K \$ STD INCLUDED B/W, RGB 2-360K 2 |
|--|---|--|--|---|
| Internal Expansion Slots: | 8 | 5 | 1 (5) | 4 |
| Accepts Standard IBM Cards: | YES | YES | NO (10" Only) | YES |
| 8087 Math Co-Processor Option: | YES | YES | NO (YES) | YES |
| Sturdy Steel Case: | YES | YES | PLASTIC | PLASTIC |
| Standard Parallel Ports: | 1 | 0 | 1 | 1 |
| Standard Joystick and Light Pen Ports: | YES | NO | J (J/LP) | NO |
| Standard Serial Ports: | 2 (1 Optional) | 0 | 0 | 1 |
| Warranty | 1 YEAR | 90 DAYS | 90 DAYS | 15 MONTHS |
| Clock/Calendar | YES | NO | NO | YES |
| Cost Ready-to-Run 8mHz Option | \$699 \$799 | \$3,063 | \$1,398+ (\$1,683+) | \$1,295 |

Add \$35 for ground delivery; \$70 for air.

IBM XT cost figures": Video Display Adapter \$250; Video Display \$275; IBM XT computer \$2,145; Additional Ports, serial port, game port, parallel port, 640K RAM \$308; DOS 3.2 and BASIC 385; Total \$3,063. Does not include the bettery back-up clock calendar. No light pen port.

Tandy 1000 cost figures': DOS 2.11 and BASIC reference manuals \$29 *; Memory Plus Expansion Board (to 384K) \$129 *; 256K Additional RAM \$129 *; One serial Port \$79 *; Battery Back-up Clock Calendar \$99 *; Composite Monochrome Monitor \$129 *; Model 1000 EX Computer \$799; Model 1000 SX Computer \$1799; We were not able to equip the Tandy 1000 to directly compare with the Clone because of the 1000's inherent design limitations.

*The above prices are list prices as best we could determine. Both the IBM and Tandy are

CLONE OPTIONAL EQUIPMENT AND FEATURES

| 2nd 360K TEAC Half-height Floppy Drive\$99 | HiRes RGB Color Monitor 640 x 200 \$299 |
|--|---|
| 20mb 65ms Seagate Internal HD | HiRes Mono Graphics Card 720 x 348129 |
| 30mb 40ms Seagate Internal HD699 | HiRes Mono Monitor 720 x 348 |
| 80286 SpeedKit. Makes XT faster than AT399 | 5339 Accounting Keyboard89 |
| 300-1200 Internal Modem & Software | |

Simply, if anything is wrong with your Clone or any of its peripherals, we'll fix it free for up to one

year after you've received your Clone. You have probably read other manufacturers' warranties, and gotten confused, suspicious or even mad. You're probably skeptical about anything as simple and straightforward as our warranty. So here's the fine print.

You can void your warranty by failing to exercise normal care when hooking up or operating your Clone. Or trashing the guts with a hammer. Or running it over with something. Or burning it up.

You have thirty days after receipt of your Clone to see if you and it are going to be compatible. If you are not satisfied with your Clone for any reason within that time you may return it to us for a full refund, less shipping charges. Just don't write in the manuals or lose anything that was in the original container as it all has to be intact.

The other guys only give a 90 day guarantee. Ever wonder why? Ever try to get a refund? Complete warranty details are available on request.

NO ORPHANED CUSTOMERS

We have been supplying serious customers with high quality hardware and software since 1980. Sound engineering, high performance, quality construction, outstanding warranties and a reputation for doing the right thing have been our way of doing business since Day One. As the manufacturer of Clone computers, we stand behind each computer sold with a 100% commitment to our customers' satisfaction. Price, Performance, Value. . . Clone is the clear choice for serious computer users. To order, call us today. REMEMBER. . . YOUR BEST FRIEND MAY BE A CLONE!

Clone Computers; 2544 W. Commerce St; Dallas, Texas 75212; 214-637-5400; Telex 882761; FAX 214-634-8303;

800-527-3582 U.S.A Clone 9nol)

© 1986 by Cone Computers 18M is a registered trademan of International Business Machines. MS-DOS is a trademan of Microsoft PC-Dest/Mates a trademan of Attenuative Decision Software. Omodem is a trademan of the Fortion Project. PC-Write is a trademan of Oucksoft. Lotus 1-23 is

Basic Expansion by John B. Harrell III

Enhcomp Basic Compiler 2.5 runs on the Model 4/4P/4D (64K) running TRSDOS 6.2. It is also available for the Model I/III running LDOS 5.14. Misosys Inc., P.O. Box 239, Sterling, VA 22710. 703-450-4181. \$125 (plus \$3 shipping).

Onsidering the current emphasis on MS-DOS computers, it is surprising to see a new compiler for the Model 4. The Enhcomp Basic Compiler is an innovative, full-fledged Basic compiler that maintains an air of friendliness similar to the standard Basic interpreter. This type of user interface is quite unique to Model 4 software, making this product a valuable addition to any programmer's library.

The Enhcomp system produces a standalone Z80 machine-language program; no other routines are required to support your programs. While Enhcomp bears a strong relationship to Basic, the word from Misosys is that there is no attempt to make a Basic-compatible compiler. Besides, differences among Basic interpreters for the Model I/III/4 would make the chances of compatibility practically nil.

The Enhcomp system contains a compiler (BC), line editor (CED), cross-reference facility (REF), and supervisor program (S). The supervisor program, an interface between BC and CED, provides a mechanism for easy entry into your programs and temporarily saves your source code during the transition from line editor to compiler. After a quick compilation and double-check, it runs your program. It then transfers control to your program after successful compilation. Control returns to the line editor when the newly compiled program has completed execution. You can use BC and CED separately without this interactive "run" feature.

The CED Editor

Your first contact with Enhcomp is the CED editor. It is not like the familiar Basic editor for the Model 4, but the differences are minimal and you quickly adapt. The most striking change is the lack of Basic line numbers for each Enhcomp statement. While you have the option of using line numbers, the editor maintains its own internal reference numbers. In fact, your source code can be devoid of line numbers, as Enhcomp lets you use symbolic labels as the targets of Gotos and Gosubs. Enhcomp's E edit command is similar to the Basic interpreter's capability, with one significant variation: It can apply the editing command to multiple lines. You have a choice of using either the Basic line numbers or CED's internal line numbers for making changes.

The edit function accepts commands for aborting, changing, deleting, hacking, inserting, killing, listing, searching, and inserting at the end of a line, just like the Basic interpreter. More important, you can supply a string on the command line that executes as if you typed it in while editing. For example, the command "e'irem ['15,20" tells CED to insert a remark token at the start of each line between lines 15 and 20. It interprets the open bracket ([) as a carriage return.

The Enhcomp system provides a stand-alone Z80 machinelanguage program.

The line editor's question-mark (?) command evaluates an expression, resembling the Print command from the Basic interpreter's direct command level. CED can also insert or remove a Basic line number on specified lines, copy or move a block of lines, and search and replace. A good selection of DOS commands lets you access frequently used functions while remaining in the editor.

Like the Basic interpreter, CED stores a program in an internal tokenized format that is nonetheless incompatible with the interpreter. To facilitate transfer of your programs, CED also reads and writes source code in ASCII character format compatible with other language translators. This feature makes CED an easy choice for writing Pascal or C programs, and the large text buffer is a welcome addition.

The Language and Compiler

One of Enhcomp's outstanding features lets you include Z80 assembly language at any point within a source program. This is a full Z80 assembler with access to all the data items within the Enhcomp data space. Although this is a powerful feature, Enhcomp does not support the USR or Call statements as the Microsoft interpreter does.

Enhcomp also implements multiline procedures and functions. Functions are declared using a flexible parameter structure. Unlike other compiler implementations, Enhcomp allows a completely recursive definition and maintains a local list of parameters for each function. Enhcomp also provides a convenient method of defining your commands or procedures. The Command-Endcom construction lets you define any sequence of numeric and string expressions as a simple command with an optional parameter list. These new commands can also employ recursive definitions similar to those used in functions.

Enhcomp gives you features not commonly found in Basic compilers. For instance, you can dynamically dimension arrays at any location within your program. Similarly, you can specify more than one statement that dimensions an array, as long as only one statement is executed. Attempting to do either of these with Microsoft's Basic Compiler (Bascom) immediately gets you a compilation error. Enhcomp includes double-precision math functions. Basic, even on MS-DOS computers, allows only single-precision functions, and you must go to elaborate extremes to formulate additional precision results.

Another welcome Enhcomp feature provides multiple Next statements to exit a For loop. Bascom requires that each For statement terminate with only one Next statement. This is a significant problem, making it nearly impossible to port some Basic programs from the interpreter to Bascom. A significant Enhcomp extension is the multiline implementation of the If. . .Then. . .Else. . .Endif statement. After having spent many hours trying to code the proper logic into the limitation of Basic's line length, I applaud this Enhcomp feature.

Enhcomp extends Basic's string-handling abilities by offering strings up to 32K in length, improved manipulation routines, and garbage collection that works. Basic originally imposed a prohibitive 255-byte limit on string length and had an awful garbage-collection routine that ate up lots of program execution time. The compiler also offers full handling of the break key (used as an all-purpose escape



The Enhcomp Basic Compiler runs under TRSDOS 6.2 or LDOS 5.14.

REVIEWS

key or for program control). Although most compilers do not generate code to recognize the break key, Enhcomp uses the BKOn and BKOff statements when checking is performed and provides the On. . .Break. . .Goto command for handling break exceptions.

One weakness of the Model 4 TRSDOS Basic interpreter is the omission of the graphics commands found in Model I/III Basic. Rudimentary as they are, you can put these commands to outstanding use to enhance Model I/III programs. While Bascom does not provide support for any Model 4 graphics, Enhcomp gives you the Set, Reset, and Point graphics commands. In addition, COMPL inverts the bit designated by the screen parameters. Invert reverses all graphics pixels on the screen, Paint fills in any graphics area, and Plot draws a line by specifying the end points. The Draw command provides limited turtle graphics. To provide parameters, you designate a starting point followed by a list of line segments and rotations. Draw then produces the figure on the video screen. The ROT command sets the initial rotation reference for Draw

Enhcomp should alleviate most of your sorting problems, as it contains an easy mechanism for sorting data arrays. This feature is not in either Bascom or the Basic interpreter. In Enhcomp, arrays must be single-dimensioned, and you can sort on up to 32 keys. The keys determine the order of the sort. You can also associate "tags" with the data to rapidly access your sorted data—the tag array is updated by the sort algorithm to reflect the positional value of associated data items.

Performance

The size of a finished, compiled program is important when gauging Enhcomp's success (see Tables 1-3). When testing Enhcomp against Bascom and the Basic interpreter, I used five benchmark programs. The minimal benchmark contained a simple End statement and is compiled to illustrate the size of the minimum run-time support required. Thousands of ways exist to measure a compiler's performance and I do not claim to provide the most accurate measure. The charts in Tables 1-3 provide a subjective measure of Enhcomp as compared to the Basic interpreter and Bascom. The testing is limited and does not include all aspects of compiler performance.

The Count benchmark tests integer arithmetic and looping controls using an empty For statement to count to 32,000. The Sieve of Eratosthenes prime-num-

Program Listing 1. Sieve of Eratosthenes prime-numbergenerator test.

```
10 PRINT TIMES
20 DEFINT A-2
   DIM FLAGS(8190)
PRINT "1 Iteration: ";
50 FOR I=1 TO 1
       COUNT = 0
FOR J = 0 TO 8190
70
         FLAGS(J) = -1
80
       NEXT J
FOR J = 0 TO 8190
100
           IF NOT FLAGS(J) THEN GOTO 200
PRIME = J + J + 3
PRINT PRIME,
120
130
           K = J+PRIME
IF K > 8190 GOTO 190
140
150
           FLAGS(K) = K = K+PRIME
GOTO 150
160
180
           COUNT = COUNT + 1
190
200
        NEXT J
210 NEXT I
220 PRINT
230 PRINT COUNT; Primes."
240 PRINT TIMES
```

Program Listing 2. FPTest, floating-point benchmark test.

| 10 | DEFINT I |
|-----|----------------|
| 20 | DEFDBL A, B, C |
| 30 | |
| 40 | PRINT TIMES |
| 50 | FOR I=1 TO 100 |
| 60 | A = 0.0 |
| 70 | B = 1234.0 |
| 80 | C = 78.9 |
| 90 | A = B * C |
| 100 | A = B / C |
| 110 | NEXT I |
| 120 | PRINT TIMES |
| | |

Program Name Enhcomp Bascom Minimal (End) 22,084 8,553 Count 9,215 21,872 Sieve 10,239 22,114 **FPTest** 9,315 21,914 Graphics 22,155 12.031

Table 1. Compiled program size in bytes.

| Program Name | Enhcomp | Bascom |
|---------------|---------|--------|
| Minimal (End) | 33.5 | 79.5 |
| Count | 40.6 | 78.3 |
| FPTest | 40.3 | 79.2 |
| Graphics | 43.9 | 81 |

Table 2. Program compilation times in seconds.

| Program Name | Enhcomp | Interpreter | Bascom |
|--------------|---------|-------------|--------|
| Count | 33.1 | 21.6 | 0.9 |
| Sieve | 71.5 | 155 | 1.9 |
| FPTest | 21 | 32.6 | 24.5 |
| Graphics | 58.7 | 86.4 | 29.15 |

Table 3. Program Execution Times in Seconds.

ber generator (Program Listing 1) involves looping and integer arithmetic, as well as array manipulation. The FPTest program (Program Listing 2) uses the floating-point math support library and tests these functions' efficiency. The last program is a simple test of the graphics Set and Reset commands used to alternatively fill and clear the video screen. As the Basic interpreter and Bascom do not include graphics statements, I wrote a simple assembly interface to provide graphics from within the interpreter, which you can link with any program compiled using Bascom.

Compiled Enhcomp programs are significantly more compact than those created by Bascom (see Table 1), but each system has its trade-offs. For Bascom to execute properly, you need only one copy of its run-time library on the disk containing your compiled programs. On the other hand, each compiled Enhcomp program must link to a separate copy of the Enhcomp run-time support before execution can succeed. With Enhcomp, the five benchmark programs take up roughly 50K, which includes the runtime support; with Bascom, 21.5K belongs to its library and 2K to the compiled Basic programs. If you are using Bascom for personal work, this is certainly in its favor. Unfortunately, MicroEnhcomp's
exceptional
language
enhancements
make it a
contender.

soft enforces stringent licensing restrictions if you plan to distribute its run-time library in your programs. Also, you must link your program files to a secondary Bascom library package, resulting in programs that are ultimately much larger than Enhcomp's. In comparison to Microsoft, Misosys offers a liberal policy regarding the use of the Enhcomp run-time system in your programs.

When you develop any software project, the time required to make a change and check it out is a big consideration, as is the type of user interface. These are two of the reasons for Turbo Pascal's overwhelming success. Enhcomp is no Turbo Pascal, but the user interface is just as good, and overall compilation times are significantly less than those of Bascom (see Table 2).

Most important of all is the generated code's performance. If the code executes very fast, you can overlook a multitude of sins. Studying the times from Table 3, I'm surprised that Enhcomp is as slow as it is. These execution times are even more surprising when you look at the backgrounds of these compilers. Enhcomp is a Z80 compiler written to work well with TRSDOS/LDOS; Bascom was developed for CP/M and has been ported to run on the Model I/III/4 computers. Due to its CP/M background, Bascom generates only 8080 instructions and does not make full use of the Z80 CPU. A reasonable assumption is that a good Z80 compiler can generate a faster program because the greatly enhanced instruction set is available.

The compilation times for the floatingpoint arithmetic and graphics routines point to differences that depend largely on library code. The counting loop program, though, is a real shock. Not only is Enhcomp quite a bit slower than Bascom, it is also slower than the interpreter. This same execution flaw appears in the Sieve of Eratosthenes benchmark.

The Sieve program also points out a significant difference between Enhcomp's implementation of the language and industry standard (Microsoft) Basic. When I first ran the Sieve, I got a run-time error

about 50 seconds into the program for violating the dimensioned limits of my array (flags). A careful syntax check of the original code in this area resulted in no errors, which is baffling. I repeat the original loop here for your edification:

120 PRIME = J + J + 3 130 FOR K = J + PRIME TO 8190 STEP PRIME 140 FLAGS(K) = 0 150 NEXT K

Enhcomp calculates the loop values and executes the loop. When the body of the loop has executed, the loop test is performed and the loop repeated if necessary. In other words, the body of the loop always executes at least once. The error occurs in the above code fragment when the initial value of J is large enough that the calculated value of K is greater than 8190. This is different from almost all other Basic implementations, Pascal, Modula-2, and C.

Enhcomp does not provide a While... Wend statement block similar to Basic, just a Repeat... Until statement that also performs the test at the end of the loop. The code in Program Listing 1 is modified, using an If statement to simulate the functions of the While... Wend statement.

Conclusion

Enhcomp's exceptional language enhancements and many other features make it a contender. If you like, you can live with the Microsoft language definitions and use the interpreter to develop your programs, compiling only the finished product. If you do this, however, be prepared to work around the minor Bascom-Enhcomp incompatibilities. Compiled code executes smoothly, although Enhcomp will not set any speed records in this category. Enhcomp's superior user interface makes it an easy-touse package, and the accompanying documentation is excellent, offering a wealth of detail on the language and its implementation on the TRS-80. Watching Enhcomp work, you almost forget that it's not an interpreter, but a compiler. If you use Basic on your TRS-80, drop everything and buy Enhcomp.■

On-Line Help greatly simplifies the task of creating on-screen help routines.

On-Line Help

On-Line Help runs on the Tandy 1000/ 1200/3000 and requires two disk drives. Kudos Software. Available from Opt-Tech Data Processing, P.O. Box 678, Zephyr Cove, NV 89448. 702-588-3737. \$149.

I enjoy programming, but creating onscreen help routines is always a chore I tackle after I've written and debugged most of a program. On-Line Help greatly simplifies the task and takes the frustration out of writing pop-up help windows from scratch. If you use one of the many languages that On-Line Help supports, you can create impressive, colorful help screens with a modest amount of effort.

You begin with a text editor and write the contents of each help window to separate files. On-Line Help restricts these files to 21 lines of 76 characters each. To spice up the look of your text, you can include graphics characters if your editor allows it. On-Line Help's HLIB program collects the text files into a single library, working much like the MS-DOS LIB program. You can add to or extract from text files, update parts of the library, or remove text files from the library.


Once you create the library, you can see how a help window will look in your program with Checkout. This utility lets you experiment with the screen placement, text, background, and border color of your help window. I found Checkout somewhat clumsy. It requires that you enter the parameters on a screen that you cannot reuse in subsequent experiments. In other words, if you don't like the way your first screen placement worked, you must go back and type the parameter information again. Each time you return to the first screen, the information you previously entered is gone. You also need to jot down the parameters for each experiment so you will have the correct values to include in your program.

Once you complete the help library and decide how to display each window, you must include the necessary commands in your program. For programs written in compile-and-link languages, the help routine is supplied in an OBJ file to be added to the program at link time. For languages such as interpreted Basic, the help routine is memory-resident, and you must load it before invoking Basic.

Each time your program displays a help window, it calls the help routine and provides it with the name of the help library and file inside that library; the top left screen row and column of the help window; the border, text, and background colors for the window; and two variables that the help routine uses for

NEW FLOPPY DISK DRIVES For Mod 1-3-4-1000, IBM





| E | 5.25" Power supply | . \$ 59 |
|----|------------------------------|---------|
| a | 1-40k SS 5.25" TEAC | 129 |
| | 1-40% DS 5.25" TEAC | |
| | 1-80k DS 5.25" TEAC | 160 |
| H. | 2-40k SS 5.25" TEAC | 219 |
| | 2-40th DS 5.25" TEAC | |
| | 2409 DS 5.25" TEAC | |
| | Add \$17 for Stainings Steel | |
| t. | Bare 409: SS 5.25" TEAC | 99 |
| | Bare 40th DS 5.25" TEAC | 109 |
| | Bare 809: DS 5.25" TEAC | 139 |
| | Bare 408 SS TM100-1 | 109 |
| | TEAC FD65A/B/F Ser. Man | |
| | TM100-1/2 Service Manual | |
| | TM648-1/2 Service Manual | |

Aerocomp continues to lead the way to the BEST value in disk drives and related peripheral products for your computer. Sound engineering, high performance, quality construction, no-risk free trial, outstanding warranty service and a reputation for doing the right thing make your decision to buy AEROCOMP the correct one. Please look over our selection and call our toll-free order number with your selection now. If you are not sure of

what you need just call our technicial assistance number and we'll help you out. All drives are new—not factory blems, seconds, closeouts or defunct manufacturers surplus (MPI, Qume, Shugart, etc). Instruction manuals are included at no extra cost and service manuals are available. We appreciate your business and will do our very best to support you.

Add \$4 shipping for non-drive items; \$6 for single drives; \$10 for dual drives.

INCREASED DISK STORAGE FOR YOUR MODEL I

Add 80% more capacity to your disk drives with our Double Density Controller (DDC).

Add double density to your TRS-80 Model I by installing our DDC in your expansion interface. Lets talk about density. The Model I was designed to store data on diskettes in single density. Single density refers to the method used to write data to the disk. Your diskette is organized into tracks and sectors. Early Model I's had 35 track drives while later models, and most aftermarket drives.

had 40 tracks. In single density the tracks on the diskette surface are divided into 10 sectors. Each sector contains 256 bytes of data for a total of 2,560 bytes or 2.5k per track times the number of tracks your drive is capable of addressing. Double density, on the other hand, allows each track to be divided into 18 sectors. As in single density each sector contains 256 bytes but now there are 18 sectors instead of 10 giving an new storage capacity of 4,608 bytes or 4.5k per track. The result is 80% more data in the same space. You may wonder why Radio Shack did not choose to use double density in the beginning. The reason is simple. It costs more money. Double density disk storage techniques were more expensive to implement back then.

Reliable double density operation required a better disk drive than Radio Shack was furnishing in addition to better quality components and diskettes. Therefore, no double density for the Model I. We went to work and came up with a design that allowed



reliable double density operation on the Model I. In fact, our DDC had a higher probability of data recovery than any other disk controller on the market then or since. Our analog design phase lock loop data separator has a wider capture window than the digital types others use. This allows high resolution data centering. Our "DDC" analog circuit allows infinitely variable tuning with opti-

mum attack and settling times. The oft-stated fears of adjustment problems rumored by digital dilettantes have been proved groundless by thousands of satisfied users the world over. The bottom line is state-of-the-art reliability and performance. TRS-80 Model I disk system owners who are ready for reliable double density operation will get 80% more storage per diskette; single and double density operation with far fewer disk I/O errors; single density compatability; simple plug-in operation. You will need a disk operating system that has the necessary double density software driver. All the popular DOS's (except TRSDOS) have the software driver. We have a special combination offer that saves you \$10 and includes the LDOS operating system in the event you do not already have a DOS.

Please add \$5 shipping

LOW COST HARD DISK DRIVES FOR YOUR TRS-80



Our hard disk systems provide you with the latest integrated designs, proper controllers and pre-tested drives to ensure no unwelcome surprises. Our systems are engineered to provide years of trouble free service. These systems come complete ready to go to work. There is nothing else to purchase. Your choice of either CP/M, LDOS or TRSDOS software drivers at no charge. Additional drivers may be purchased for \$30.

Each unit is guaranteed for one full year, parts and labor, at no additional cost. We provide the little things that are so important to a long troublefree life. Things like state-

\$ 399 & up COMPLETE 5 Megabyte Primary Add a Secondary for only

Add \$20 shipping \$349 Add \$30 for Stainless Steel

of-the-art continuous duty switching power supplies; buffered seek drives; plated media; filtered forced-air ventilation for cool operation and extended life; power line EMI filter; solid steel construction; gold plated connectors; front panel LED indicators for Power—Ready—Select—Read—Write; built-in diagnostics; automatic error correction; provision to add a secondary drive; plus attention to details and a dedication to provide quality service that is unequaled. We are so sure you will be satisfied that we offer a 14 day



free trial. If you are unhappy with your hard drive, for any reason, just let us know within 14 days of your receipt and we will promptly refund your purchase price (less shipping). You can't go wrong. Start enjoying the real power and speed of your computer with one of our hard disk drives. Do it today! Use our toll-free ordering lines now.

ADDITIONAL SIZES AVAILABLE

| | PRIMARY | SECONDARY |
|-------------|---------|-----------|
| 20 Megabyte | 749 | 649 |
| 30 Megabyte | 999 | 899 |



SAVE YOUR MONEY WITH OUR NEW INTERNAL HARD DISK DRIVES

When you shop and compare hard disk drives for your Tandy 1000 or IBM you will find the best values here. Our hard drive specialists put together a hard disk system that you can count on to give you years of dependable service.

These systems allow you to boot directly from the hard drive. The controller automatically goes into a self test diagnostics mode at power up that verifies optimum system performance. The latest in error checking and correction is built-in allowing extremely reliable handling of your data. Our installation kit comes complete with everything you need to install it into your computer. Complete illustrated instructions as well as all cables and software needed are included. All connectors and card edges are gold plated and keyed so correct assembly is assured with no possibility of damage to your computer, the controller or hard disk drive. These kits are warranted for one year including parts and labor. Our half-high drives have low power requirements making it unnecessary to modify or change your factory power supply. Model 1000 computers require a memory board (Tandy or other) with DMA. Use your standard PC or MS-DOS version 2.1 or later.

We promise your satisfaction with a 14 day money back guarantee. If, for any reason, you are unhappy with your hard drive just let us know within 14 days of receipt and we will arrange the return and a full refund of your purchase price (less shipping). Why wait? Call us now toll-free.

ADD DISK DRIVES TO YOUR MODEL 3/4

Convert your cassette Model 3 or 4 to disk operation with one of our easy to install kits. Detailed illustrated instructions are included. All you need is a screwdriver and pair of pliers. Included is our own advanced controller with gold contacts capable of 4-drive operation; plated steel mounting towers complete with RFI shield; power supply plus all the cables and hardware. Choose a 1 or 2 drive system or the basic kit and pick the drives you want and your disk operating system from the list on the opposite page. Give us a call. We are ready to help with the answers to your questions.

| Complete system, less drives \$ | 159 |
|--|-----|
| 1-Drive system | 259 |
| 2-Drive system | 349 |
| Substitute DS drives for only \$10 each. | |
| Add \$10 abinaina | 173 |

Add \$4 shipping



CALL TOLL-FREE 800-527-3582 USA 800-442-1310 Texas

214-637-5400

Information




Have your American Express, MasterCard or Visa ready. We will not charge your card unfill five day we ship your order. Mail orders are welcome. Money orders are accepted as well as your company and personal checks as long as they are bank printed and have your address and telephone number. We will ship surface COD with no deposit on most items but all COD's require cash or a Cashier's Check on delivery. Texas residents and State Sales Tax. No tax collected on out of state stripments. There is a one year warranty on all hardware items against defects in materials or workmanship. Your satisfaction is guaranteed on all hardware products. If you are not satisfied, for any reason, call us within 14 days of receipt and we will arrange the return of the hardware product and the cheerful refund of your money (less shipping). All original materials must be intact and undamaged as well as the original shipping container. This offer does not apply to software. Defective software will be replaced. No other software warranty applies. Prices and specifications are subject to change without notice.



2544 West Commerce Street P.O. Box 223957 Dallas, Texas 75212 * TELEX: 882761 * FAX: 214-337-4981 * SERVICE 214-337-4346

Disk Repair 101



by John B. Harrell III

Take a crash course in PC/MS-DOS disk structure and repair.

System Requirements

All MS-DOS systems
MS-DOS
Turbo Pascal 3.0 (optional)

onsider the humble floppy: a flexible, magnetically coated plastic disk that stores computer data. Not an object to strike awe—even fear—in the heart of a computerist. Yet many users who lose data because of a disk crash or an inadvertent deletion think the floppy disk is something mysterious.

The truth is floppy disks are neither inscrutable nor beyond your power. A file loss might be infuriating, but it need not be catastrophic if you understand how disks work. With my Disk Info program, you can begin to explore PC/MS-DOS disk structure. The program, written in Turbo Pascal, analyzes key areas of operating-system disks and displays a concise picture of your disk. Disk Info is primarily an educational tool that demonstrates the algorithms used to access your disk's vital parameters. Later in the article, I'll descibe one method of recovering lost data files using the DOS Debug utility.

The Skeleton

Before you attempt disk magic, you must understand how a disk is arranged. The PC/MS-DOS disk has four basic parts: the boot-record block, the file-allocation table, the root directory, and the data area.

The boot-record block (BRB) occupies a single logical sector on the operating-system disk. In addition to a small machine-language program that begins the DOS loading sequence, BRBs formatted after DOS 1.x contain the total number of disk sectors, the number of sectors per track, and the number of disk heads. You can determine the number of tracks on the disk by dividing this total by the sectors per track and the number of heads.

Table 1 provides a description of the boot-sector parameter block. The offsets are decimal values from the start of the sector; the length is the number of bytes.

You can examine the BRB on a floppy disk using Debug. Put a disk containing Debug in your floppy-disk drive and type:

A:DEBUG

After you see the Debug Ready prompt (-), type:

L 100 0 0 1

and press the enter key. This command (reading from right to left) tells Debug to read one (1) sector beginning with the first sector (0) from drive A (0) and copy the contents into address offset 100 hexadecimal (hex) in the current data segment.

You can then display the contents of the sector by typing:

D 100

The sample Debug output in Fig. 1 lists an entire boot sector.

The first 3 bytes of the BRB contain a jump instruction to the remainder of the boot program. If you want to examine the instruction, type:

U 100 L 3

Don't be surprised if Debug lists two instructions—the first is a jump instruction with an address offset to the remainder of the loader code. You can use the offset from this instruction to disassemble the code and examine the rest of the DOS boot loader.

| Offset | Length | Parameter description |
|--------|---------------|---|
| 3 | 8 | System identification |
| 11 | 2 | Number of bytes per logical sector |
| 13 | 1 | Number of logical sectors per cluster |
| 14 | 2 | Number of sectors reserved at the beginning |
| 16 | 1 | Number of FAT copies |
| 17 | 2 | Number of root-directory entries |
| 19 | 2 | Total number of logical sectors |
| 21 | 1 | Format-type identification byte |
| 22 | 2 | Number of sectors for each FAT |
| 24 | 2 | Number of sectors on each track |
| 26 | 2 | Number of disk heads (or sides) |
| 28 | 2 | Number of special reserved sectors |
| Tal | hle 1 Descrir | tion of the boot-sector parameter block. |

```
-L 100 0 0 1
-D 100 L 200
XXXX:0100
                          EB
                                                                                               k*.IBM 3.0 ...
XXXX:0110
XXXX:0120
                 82
14
                     70
                                                                                               .p.P.].....
                                                                             33 CØ 8E
                                                                                               P<.|;x.6E7.V.S.@
                     BC 00 7C BB 78 00 36-C5 37
21 7C B9 08 00 FC AC-26 80
AA E2 F3 8C C0 8E D8-89 47
13 73 03 E9 C7 00 0E-1F A0
03 06 1C 7C 03 06 0E-7C A3
                                                               3D 88
82 C7
XXXX:0140
                 BF
                                                                                               ?1|9..|,&.=.t.&.
.*bs.@.X.G.G.1|{
XXXX:0150
                     AA
13
                                                                                              XXXX:0160
                                                               2C 7C A3
C3 48 F7
                                                                             2E
XXXX:0170
XXXX:0180
                              26 11 7C BB 00-02 03
XXXX:0190
XXXX:01A0
                     7C
Ø2
                              50 00 8E C0 A1-2C
B9 00 72 1A 33-FF
                                                          7C
B9
                                                               E8 A7
ØB ØØ
                          B8
                                                                         00
                                                                             33 DB B8
XXXX:01B0
                          75 0D BF 20 00 BE-E1 7D B9
77 7D E8 6F 00 32-E4 CD 16
                                                                    ØB ØØ F3 A6
                                                                                               .>w}ho.2dM.^...
D.M.&I..;..3Rws
@" |1.|#u}8p..@3
                                                                    5E
33
XXXX:01C0
                 13
                     BE
                          CD 19 26 A1 1C 00-BB 00 02
20 7C A1 2E 7C A3-75 7D B8
                                                                                      PE
33
XXXX:01E0
                 CØ A2
                                                                    70
                                                                         88
                                                                             SE CØ
                                                                                               [1.|hM..|*..
2dP4.hV.Xr#(.
....|w&.|.XkT
                          2E 7C E8 4D 00 A0-18
50 B4 02 E8 56 00-58
XXXX:01F0
XXXX:0200
                      Al
E4
                                                                23
                          D4
78
XXXX:0210
XXXX:0220
                                                                                               |...|..u}j..p
|h..k~,(.t*4.;
|M.kr3Rw6.|~B.
                                                                    00
                                                                             00 BE CO
                     E8
                                                                         ØE
88
                 7D
XXXX:0240
                          EB F2 33 D2
F7 36 1A 7C
B1 06 D2 E6
CD 13 C3 00
6D 20 64 69
72 72 6F 72
64 20 73 74
20 77 68 65
XXXX: 0250
                     7C
7C
65
                                                                         86
2D
                                                                             E9
53
XXXX: 0260
                 30
                                                                                               0|1.Rf.6.|.J
                                                               6F
72
78
28
                                                                    6E
20
                                                                                               .|M.C....Non-Sys
tem disk or disk
XXXX: 0270
XXXX: 0280
                                            ØD ØA-52 65
72 69-6B 65
6E 20-72 65
2Ø 42-6F 6F
49 42-4D 42
                      65
                                                                                                 error..Replace
XXXX:0290
                                                                                               and strike any k
XXXX: 02A0
                     6E
                                                                         6E
                                                               61
74
49
4F
                                                                                               ey when ready ...
                     79
ØA
                          20 77
44 69
                                                                         79
                                                                                  BA
XXXX: 02B0
                 65
                                                                              ØD
                          44 69 73 6B
65 ØD ØA ØØ
                                                                         66
                                                                                  69
                                                                                               ..Disk Boot fail
ure...IBMBIO CO
                                                 42-4D 42
                                                                    4F
                                                                              20
                                                                                       4F
XXXX: 02D0
                 75
                      72
                                                                                                                   CO
XXXX: 02E0
                 4D
                      49
                               4D
                                    44
                                         4F
                                                  28-28
                                                                    4D
                                                                                               MIBMDOS COM.
XXXX:02F0
-U 100 L 3
                          88 88
XXXX:0100 EB2A
XXXX:0102 90
                                      JMP
NOP
                                                  Ø12C
XXXX:012C FA
                                      CLI
XXXX:012D 33C0
XXXX:012F 8ED0
                                      MOV
                                                  SS,AX
SP,7C00
XXXX:0131 BC007C
                                      MOV
XXXX:0134 BB7800
                                      MOV
XXXX:0137 36
                                      SS:
XXXX:0138 C537
                                                  SI. [BX]
                     Fig. 1. Sample Debug output for the boot sector.
```

The file-allocation table (FAT) appears after the BRB. DOS allocates files in clusters, which the FAT maps on the disk and declares allocated, free, or damaged. DOS usually maintains two copies of the FAT; the BRB specifies the number and length. Figure 2 is a sample Debug display of a FAT sector.

On most disks, the FAT consists of a group of 12-bit entries representing one of the codes contained in Table 2. DOS uses 12-bit entries so it can store two FAT entries in 3 bytes, thus conserving space. A 12-bit table lets DOS allocate up to 4,086 file clusters. On large fixed disks, DOS 3.0 and later versions have 16-bit tables that can accommodate up to 65,526 clusters. Though a 16-bit table does not offer the space savings of a 12-bit one, its access algorithm is simpler. More on this later.

Figure 3 is a sample list of FAT entries for either a 12-bit or 16-bit table (the formats are identical). The three rightmost hex digits indicate 12-bit entries; 16-bit entries include all four digits. Note that the first two cluster entries are reserved for special functions. The first entry contains the media-identification byte and provides an additional mechanism for determining the format of the disk.

The first file on the disk is File.1. DOS obtains the starting cluster (2) from the file-directory entry (FDE). Note that this FAT entry contains the number of the next FAT entry (3) in the chain. A file chain ends with (F)FFFH, the end-of-cluster indicator.

By following the arrows (2, 3, 4, and 6), you can see that file clusters are not contiguous. Though DOS attempts to put your file in a connected cluster block, it segments files into groups if it can't find a big enough block. It can put parts of a file wherever it finds free clusters. You need to remember this during file recovery.

File.2 also has cluster breaks (5, 8, and 10). Cluster 9 is bad, so the chain skips it. File.3 is an example of a small file. Since it has only one cluster, the FAT entry (7) pointed to by the FDE contains (F)FFF, indicating an immediate end of the cluster chain.

| Entry | Function |
|---------|-------------------------------------|
| (0)000 | Cluster is available for allocation |
| (F)FF7 | Bad cluster/not part of file |
| (F)FF8 | End of file-cluster chain |
| (F)FF9 | End of file-cluster chain |
| (F)FFA | End of file-cluster chain |
| (F)FFB | End of file-cluster chain |
| (F)FFC | End of file-cluster chain |
| (F)FFD | End of file-cluster chain |
| (F)FFE | End of file-cluster chain |
| (F)FFF | End of file-cluster chain |
| (x)xxx | Next cluster in the file |
| Table 2 | Special file allocation |

Table 2. Special file-allocation table cluster entries.


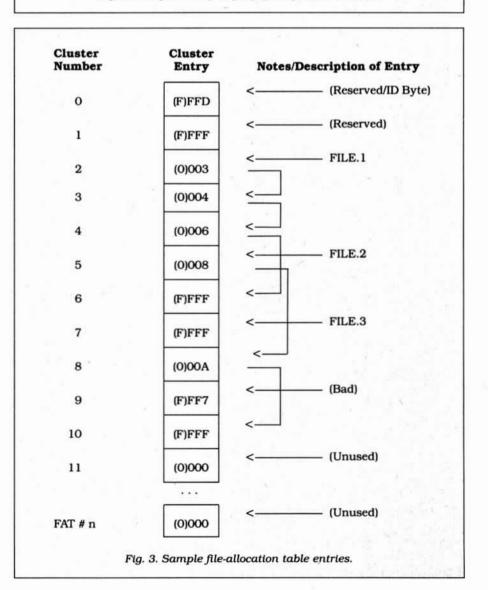


Fig. 2. Sample Debug display of the first FAT sector.



The next important part of the disk is the root directory, which holds the entries for subdirectories, files, and the DOS volume label. DOS uses the entries to locate files on the disk. (See Fig. 4 for a sample Debug display of a root-directory sector.) Each FDE is 32 bytes long (see Table 3). Unlike a subdirectory, the root directory is a permanent data structure.

The root directory occupies enough sectors to accommodate the number of entries identified at offset 17 in the BRB. One standard sector (512 bytes) can hold 16 entries. Offset 26 of the FDE contains the starting FAT cluster number. The first field can contain three special characters—00H, E5H, and 2EH—in the first byte. 00H signifies an unused file and lets DOS limit directory searches. E5H signifies a deleted file, which means the entry is free and can be used again. 2EH is the code for a decimal point, which DOS uses

to mark the beginning of a subdirectory.

The last and most important part of the

disk is the data area. This area not only stores your files, it also holds the contents of each subdirectory you create. DOS treats subdirectories as if they are files—the only exception is a file size of zero bytes for all subdirectories, regardless of the number of entries.

Once you understand disk structure, you can venture into the disk to repair and recover files. The first step is to locate the problem, which is where Disk Info can help. Disk Info reads the BRB and the FAT of your target disk and displays information as shown in Fig. 5. The on-screen report is actually a summary of the information in Figs. 1, 2, and 4.

Disk Info reports known clusters and tells you whether they are allocated, bad, or free. It does not check for orphaned clusters (those that are allocated but not part of a file chain). Nor will it report a damaged FAT—one having a circular reference, where the tail points back to the beginning of the chain. To do this, the program must read each FDE in the root and all other directories while following all of the FAT chains. All files would have to be traced before FAT errors could be detected.

To use Disk Info, type in the Program Listing on page 49 and compile it. Type in the file name from DOS to load the program. Those of you interested in Turbo Pascal programming will find a description of the techniques I used in the sidebar, "Inside Disk Info."

-L 100 0 5 1 -D 100 L 200 XXXX:0100 45 EdwinEditor.... XXXX:0110 XXXX:0120 TSRSRC ARC 88 44 00 00 57 49 6C 87-7C ØC Ø2 42 4D-41 52 43 XXXX:0130 XXXX:0140 ØØ 45 00 4E ØØ 49 88 28 66 EDWINIBMARC EDWINCOMARC CMACS MAC XXXX:0160 XXXX:0170 XXXX:0180MeD.b.... XXXX:0190 XXXX:01A0 PROTECT ASM XXXX:01B0b...-XXXX:01C0 ARC XXXX:01D0 XXXX:01E0 XXXX:01F0 VVVVVVVVVVVVVVVVVVVVV XXXX:0200 F6 F6 XXXX:0210 VVVVVVVVVVVVVVVVV F6 F6 F6-F6 F6 F6 F6 F6 F6-F6 F6 F6 F6 F6 F6-F6 F6 F6 XXXX: 0220 F6 XXXX: 0230 VVVVVVVVVVVVVVVV F6 F6 F6 F6 F6 F6-F6 F6 F6 F6 F6 F6 F6 F6 F6-F6 F6 F6 F6 F6 F6 F6 F6 F6-F6 F6 F6 F6 F6 F6 F6 F6-F6-F6 F6 F6 XXXX:0250 XXXX:0260 F6 F6 F6 F6 F6 F6 VVVVVVVVVVVVVVVVV F6 F6 F6 F6 F6 F6 F6 F6 . vvvvvvvvvvvvvv F6 F6 **VVVVVVVVVVVVVV** XXXX: 0270 F6 F6 . 00000000000000000 F6 F6 F6 F6 F6 F6 F6 F6-F6 F6 F6 WW F6 F6-F6 F6 F6 F6 F6 F6 XXXX: 0290 VVVVVVVVVVVVVVVV XXXX: 02A0 . ************** F6 F6 F6 F6 F6 00 F6 F6 F6 F6 F6 F6 F6-F6 F6 F6 F6 F6-F6 F6 F6 F6 F6 F6 F6 F6 F6 XXXX:02B0 F6 F6 VVVVVVVVVVVVVVVV XXXX:02C0 XXXX: 02D0 F6 F6 *VUUUUUUUUUUUUUUU* XXXX:02E0 XXXX: 02F0 Fig. 4. Sample Debug display of the first root-directory sector.

Offset Length Type Field description 0 Char. File name (blank filled) 8 3 Char. File extension (blank filled) 11 1 Bits File-attribute field Reserved for use by MS-DOS 12 10 Unknown 22 2 Coded-file update/creation time Binary 2 24 Binary Coded-file update/creation date 26 2 Starting FAT-cluster number Binary 28 4 Binary Long (32-bit) file size

Table 3. File-directory entry fields.

```
Boot sector information for disk drive A: My system identification is: IBM 3.0
My format ID byte says I am: Dual sided, 9 sector/track diskette
             512 bytes per sector.
2 sectors in each of my clusters.
                  reserved sectors at beginning. copies of my File Allocation Table.
             112 directory entries in my root directory. 720 disk sectors on this disk.
                2 sectors in my FAT.
9 sectors on my tracks.
2 read/write disk heads.
8 special reserved sectors.
               40 tracks on this disk.
                                                             368640 bytes.
6144 bytes.
This disk has a formatted capacity of:
DOS overhead requires:
Unused bytes on the disk:
                                                                        bytes
                                                              362496 bytes.
User space is
                         354 clusters or:
Current disk usage is:
                                                              301056 bytes.
                                                               61440 bytes.
Bytes remaining on disk
```

Fig. 5. Sample Disk Info display.

File Recovery with Debug

Losing data files generally occurs for one of two reasons: a disk failure or an inadvertent deletion. Disk failures include loss of the disk-format pattern, CRC (cyclical redundancy check) errors, and physical damage to the disk. You can lose the format pattern by placing the disk next to a telephone or magnet. CRC errors occur when the automatic checksum that the disk controller writes for each disk sector fails to produce a match. When this happens, DOS is unable to read the disk.

With disk failures, data recovery is extremely difficult. It can be done with hard work and a detailed knowledge of the disk structure, but the procedure is beyond the scope of this article. Instead, I'll focus on the easiest error to correct: inadvertent file deletion.

DOS doesn't erase your data when it executes a delete command. Rather, it marks the first byte of the FDE with an E5H byte, indicating that the entry is free. Then, beginning with the file-allocation entry pointed to by the directory entry, it marks the entire chain free by storing zeros in each cluster in the chain. Once DOS releases a file's clusters, it can use them to store new data at any time. If you inadvertently delete a file, it's important that

you don't write anything!

To recover the file, you must restore the FDE and the file-cluster chain. Commercial programs like The Norton Utilities and PC Tools contain special utilities for this purpose, but they cost money. (For reviews of several popular commercial utilities, see "MS-DOS Disk Utilities: Don't Leave Home Without Them," August 1986, p. 27.) I'll explain how you can do it yourself with Debug.

Table 4 lists the Debug commands you'll find most useful for recovering files. Refer to your DOS manual for a complete Debug command list.

DOS has an interrupt function to read (25H) and write (26H) sectors on the disk by addressing them with a relative address. This address begins with zero for the BRB and extends to one less than the maximum number of sectors available. Figure 5 shows 720 sectors on the disk; therefore, the sector numbers range from zero to 719.

Cluster numbers start with 2 and extend to one more than the maximum number available. For example, the cluster numbers in Fig. 5 are 2–355. Notice that the BRB occupies one sector and each FAT occupies two sectors. This means the directory begins in relative-sector 5 on the disk (see Fig. 4) and extends for seven sectors (112 entries \times 32 bytes per entry + 512-byte sector size). The data area (or the first cluster) begins in relative-sector number 12 (1+2+2+7).

The algorithm in Table 5 calculates the starting relative-sector number of the lost file on your disk. As an example, try using the information from Fig. 5 to locate the starting relative-sector number for cluster 200. The data area (beginning in relative-sector 12) follows one sector at the beginning, two sectors for each FAT, and seven sectors for the root directory (112 entries + 16 entries per sector). Using the algorithm, you get 408 as the relative-sector number:

12 sectors + $(2 \text{ sectors per cluster} \times [200 - 2]) = 408$

To access the FAT entry for a cluster, you must first determine the size of the FAT entries. Figure 3, for instance, consists of 12-bit entries. To extract the value of a cluster number, multiply the cluster by 1.5 and use the integral part of the result to access the word at that FAT offset.

This gives you the proper three digits of the FAT entry, but you also must determine the location of the unused digit. If the cluster number is odd, keep the three highest digits; if it is even, keep the three lowest digits. In Disk Info, I used the Turbo Pascal Move procedure to retrieve an integer word from the FAT buffer regardless of the alignment.

Here's another way to visually decode the 12-bit FAT entries as you view them on Debug's display (refer to Fig. 2). The first two FAT entries following the identification byte (ID) and reserved entries are:

03 40 00

To decode these 3 bytes into two separate 12-bit entries, perform the hex-digit swaps as follows:

03 40 00

003 4 00

003 004

If the disk has more than 4,086 clusters, the FAT must use 16-bit entries. As I mentioned before, the algorithm for accessing FAT values for a 16-bit table is simpler than for a 12-bit table: Just multiply the cluster number by 2 to form an index of the FAT. Then access the word at this FAT offset to determine the FAT value corresponding to the cluster.

Debug Conversions

Debug uses relative-sector addresses

formed by using Table 5 to access clusters on the disk. (Don't forget when using Debug to convert results to hex.) First, you must search through a directory to locate deleted FDEs that have an E5H byte as the first character. The remainder of the file name and the extension (offsets 1–10) should help you identify the correct entry.

The beginning cluster number located in byte offsets 26 and 27 tells you where to start looking at the FAT chain. You can also use the cluster to calculate where the file begins on the disk. The byte values are stored in Intel format with the low-order byte first. For example, F8 01 really is 01F8 hex, or 504 decimal.

Examine the file size located in byte offsets 28–31. To determine the number of clusters required to store the entire file, divide the file size by the sector size (in bytes) and the number of sectors per cluster. This tells you how many more clusters you have to find. You will find this is

Command Explanation D address or D range Displays the contents of the specified address or range in hexadecimal. The display has 16 bytes per line with a corresponding display of ASCII characters where appropriate. Omitting both parameters displays 128 bytes, beginning with the last address. Enters the byte values into memory at the specified E address [list] address. If you enter the optional list of values, Debug automatically stores them in memory at the specified address. Otherwise, it prompts you for each byte. L [address Loads a file or part of a disk into memory at the speci-[drive sector count]] fied address. The command is commonly used to read a file into the Debug work space. The optional parameters let you read any sector of any disk installed at any address. W [address Writes data being debugged to a disk file. If you omit [drive sector count]] the second group of parameters, Debug writes data from the specified address or from CS:0100 if no address is specified. The BX and CX registers contain a 32-bit value specifying the number of bytes to write. If you specify the second group of parameters, Debug writes whole sectors, beginning with the starting sector specified and continuing for the specified count.

Table 4. Partial Debug command list.

- 1. Determine the starting sector of your disk's data area from the BRB as follows:
- a. Number of sectors reserved at the beginning
- b. Number of sectors per FAT \times the number of FATs
- c. Number of sectors in the root directory = the number of entries in the root directory \times 16 entries per sector (assuming 512 bytes in a logical sector)
- Add the numbers. This determines the starting logical-sector number for data clusters on the disk.
- 3. Subtract 2 from the number of the desired cluster.
- Multiply the result by the number of sectors per cluster as determined from the BRB information.
- Add the number of sectors determined in step 2. This is the relative logicalsector number for use with Debug or interrupt 25H/26H.

Table 5. Algorithm for finding disk clusters with Debug.

It's as Easy as Accounting I-2-3!

Finally there is a complete, sophisticated, full-featured accounting package that IS EASY!

AND IT'S ONLY \$99.95

Our Customers Tell Us That The Foundation Series is the Easiest, Most Complete Accounting Software They've Ever Used

The Foundation Series is completely menu-driven — with simple choices that take you through each function step by step. Plus on-line Help screens to provide extra help whenever you need it.

Modules are all fully interactive on line meaning that new date you enter is automatically updated throughout the system. Modules include:

- GENERAL LEDGER with unlimited multi-level accounts and a unique budgeting routine.
- ACCOUNTS RECEIVABLE, including customized aging reports and customized statements with remittance advice.
- ACCOUNTS PAYABLE, with unlimited number of vendors, and unlimited allocations per invoice.

- INVENTORY CONTROL with twoyear on-line history and detailed stock movement reporting by product.
- BILLING/INVOICING with automatic updating of all files at time of invoice production.

Plus unique features that make The Foundation Series the easiset system to get up and running quickly:

- A standard chart of accounts, including the categories most often used by any business. Saves a tremendous amount of time in your initial set-up.
- No set-up of balance sheet and income statements needed. Their content and format is already established according to the guidelines of the American Association of C.P.A.'s.
- NO other accounting package gives you this much for under \$100. Plus excellent support from knowledgeable, helpful Kalgan personnel.



CALL TOLL-FREE I-800-331-0713 (IN CALIFORNIA I-800-222-0713)

30-DAY MONEY BACK GUARANTEE

We're so confident you're going to love The Foundation Series we'll refund your money within 30 days of purchase (minus \$20 handling fee) if you are dissatisfied. Don't delay — call **TOLL FREE** to place your order, or to request more information.





17975-D Skypark Circle, Irvine, CA 92714 (714) 250-1722 the most difficult part of the procedure. Don't forget that the file size is in bytes and might be up to 4 bytes long (stored in the Intel format). For example, the 4 bytes 97 86 07 00 represent a file size of 78697 hex, or 493,207 bytes.

If a file has more than one cluster, you must find the next available cluster in the FAT. Look at one or more sectors from succeeding clusters and determine if they belong to the file. As you identify clusters belonging to the file, store the new numbers in the FAT location corresponding to the last cluster recovered. When you reach the end of the chain, store an endof-file marker (see Table 2) in the current cluster's FAT location.

File recovery depends heavily on visual recognition of the data. The easiest data to recover is a normal text file. Recovery of a binary file image is totally unpredictable under certain circumstances. Because DOS can create a file at any cluster location, you might find clusters that don't belong to your file.

The last step is to change the first directory-entry byte to something other than E5H. Type in the hex codes corresponding to the first letter of the file name. Of course, you must write this directory sector and any modified FAT sectors back to the disk for the changes to take effect. Use the DOS DIR and CHKDSK commands to Debug's ability to read and write to any sector is both an asset and a liability.

verify that you've recovered the file.

Debug's ability to read and write to any sector is both an asset and a liability. Though it gives you a rudimentary tool for performing disk surgery, you can wreck your disk with a few erroneous keystrokes. I strongly advise making a backup copy of the disk before you begin the recovery process. Use the Disk Copy or Compdupe commands to make the copy.

Second Opinions

Using Debug to recover lost files is effective, but certainly not easy. If you can afford one, I suggest investing in a commercial disk utility. The Norton Utilities 3.1 contains three utilities for reclaiming lost files: Quick Unerase (QU), Unremove Directory (UD), and the main Norton Utilities program (NU).

The techniques used by The Norton

Utilities are similar to those of other utilities such as PC Tools and Super Utility Plus. Most lack features to repair physical damage to the disk. A freeware utility called Ultra Utilities does provide a mechanism for this type of repair, however. For a copy, send \$5 and a stamped, self-addressed mailer to Freesoft Co., P.O. Box 27608, St. Louis, MO 63146.

Some excellent books are available that can help you develop your surgical skills. One is The MS-DOS Developer's Guide by John Angermeyer and Kevin Jaeger (Howard W. Sams & Co., The Waite Group). Another is The Peter Norton Programmer's Guide to the IBM PC by Peter Norton (Microsoft Press).■

Address correspondence to John B. Harrell III c/o 80 Micro, 80 Pine St., Peterborough, NH 03458.

Related Articles

Martel, Philip, "Repairing a Disk Crash," January 1983, p. 292. A step-by-step de-scription of how to recover Color Computer

scription of now to recover Color Computer files after a disk crash.

Payne, Douglas, "That Sinking Feeling," March 1985, p. 38. Learn how to correct disk errors on the Models III and 4. Williams, David A., "Zap Master," April 1985, p. 62. Read and change Model 4 disk sectors to remove passwords and add assembly-language patches.

Inside Disk Info

If you're used to programming in Basic, the Pascal structures used in Disk Info might seem bewildering at first. Though you don't need to be a Pascal expert to use Disk Info, a little understanding of how the program works can't hurt.

Data structures are declared at the beginning. The first declaration allocates an area for the BRB. The second part of the record statement defines the individual fields. Byte and integer data closely conform to the specification contained in Table 1 of the article.

The FATSector variable is an array with a maximum of 64 disk sectors, which should be sufficient for most investigations. An array of integers, sized to allow access to each word within the 64 sectors, overlays the declaration.

The GetSector procedure uses MS-DOS interrupt 25H to read sectors on the disk. Though relatively easy to use, the DOS interrupt functions tend to corrupt CPU registers. They also leave the contents of the flag register on the top of the stack. Since this confuses Turbo Pascal, I coded the GetSector procedure in machine language using Turbo Pascal's inline statement. The in-line code saves and restores the registers correctly. I did not provide an error return, but you can add one by inserting another parameter and a few lines of code.

The Card function allows integral word values greater than 32,768 to be interpreted correctly. Turbo Pascal and some other high-level languages don't provide for an integer value of more than 16 bits. For example, 32,767 is 7FFF in hex; 53,201 is CFD1 in hex. Pascal interprets the latter as -12,335, since integers range only from -32,768 to 32,767. Card converts these word values to real numbers in the range of zero to 65.535.

List Info displays the BRB parameters in tabular form, using nested procedures such as Print Format ID to convert and print data where necessary. The "with" statement supplies the record identifier; the remaining statements can use just the field-specification name. ListInfo uses the Card function to ensure that parameters are in the proper range for printing.

CalcInfo uses the BRB information to calculate the size of various areas on the disk. TSize is the total size of the disk in bytes (the formatted disk capacity without accounting for system overhead). SSize is the space DOS requires for the BRB, the FATs, and the root directory. This information is directly available from the BRB.

The next section calculates the data area which is used by your files, the bad-cluster size, and the free space remaining on the disk. As mentioned in the article, DOS uses either a 12bit or 16-bit format for the FAT entry, depending on the number of clusters. A 12-bit number has values ranging from zero to 4,095.

As shown in Table 2, these 4,096 values have special meaning. This leaves 4,086 clusters for available file storage. If the calculations for your disk show more than 4,086 clusters, DOS must be using a 16-bit format for the FAT entries.

The GetParameters procedure retrieves command-line parameters and initializes the program. Disk Info accepts a single command-line parameter consisting of a valid drive letter. If no parameters are present, Disk Info assumes you want to read the currently logged drive and gets the appropriate information from DOS. Erroneous information causes the program to abort.

-John B. Harrell III

```
Program Listing. Disk Info.
{$C-}
{$R+}
                                {Disable Control-C Checking}
                                (Enable range checking)
PROGRAM DiskInfo;
  Buffer = ARRAY[8..511] OF Byte;
  Str88 = STRING[80];
  BootSector
                : RECORD
                    CASE Byte OF
                      1 : (SecBuff : Buffer);
                      2 : (Jump
                                    ARRAY[0..2] OF Byte;
                            Name
                                    ARRAY[8..7] OF Char;
                                    Integer; (Bytes per sector)
                            BPS
                                              [Sectors per cluster]
[Number of reserved sectors]
[Number of FAT's]
                                    Byte;
                            Nres
                                    Integer;
                            NFAT
                                    Byte:
                                               Number of root DIR entries}
                            NDir
                                    Integer;
                                              [Number of sectors on disk]
[Format ID byte]
                            NSec
                                    Integer;
                            FID
                                    Byter
                                              {Sectors per FAT}
{Sectors per track}
{Number of disk heads}
                            SPF
                                    Integer;
                            SPT
                                    Integer;
                            NHDS
                                    Integer;
                                              (Number of special reserved sects)
                           Nspec : Integer
                  END:
  PATSector
                : RECORD
                    CASE Byte OF
                      1 : (SecBuff : ARRAY[1..64] OF Buffer);
                      2 : (Entry
                                   : ARRAY[0..32767] OF Byte)
                  END:
  Disk
                  Integer:
  DriveLetter
                  Str80;
  Counter
                : Integer:
named. The sector is stored in the bBuffer provided at location SecBuff.
     GetSector uses MS-DOS interrupt 25H to read the sector of the disk
```

This procedure is coded in machine language using Turbo Pascal's INLINE statement with assembly source commentary provided. I used this method because of INT 25's penchant for destroying all of the registers but the segment registers and because the function leaves the prior CPU flags on the top of the stack. An error return value is stored in the actual flag register. You must immediately pop off this value and restore the original task registers before continuing Turbo Pascal.

No error handling is provided for this function. It can easily be added by inserting another parameter and a few additional lines of machine code.

```
PROCEDURE GetSector(Disk, Sector : Integer; VAR SecBuff : Buffer);
BEGIN
  INLINE (
                                   PUSH
                                                              ; Save Registers]
    586/
     $58/
                                   PUSH
                                             AX
                                             BX)
     $53/
                                    PUSH
                                    PUSH
     $51/
     $52/
                                    PUSH
                                             DX 
     $56/
                                    PUSH
                                             SI
     $57/
                                    PUSH
                                             DI
     $55/
                                   PUSH
     $8B/$46/$8A/
                                                              ;AL := Disk}
                                    MOV
                                             AX, [BP+10]
                                                            -;DS := Seg(SectorBuff)
;BX := Ofs(SectorBuff)}
     $C5/$5E/$84/
                                   LDS
                                             BX, [BP+4]
                                                              ;CX := 1;}
                                   MOV
     $89/$01/$00
                                             CX,1
                                                              ;DX := Sector)
;Intr($25, Regs))
leaves the flags on stack)
                                             DX,[BP+8]
     $88/$56/$08/
                                   MOV
     $CD/$25/
                                   INT
                                             25H
                                                     ; INT 25
     $9D/
                                    POPF
                                   POP
     $5D/
                                             RP
                                                              ;Restore all registers}
                                             DI }
     SSF/
                                    POP
                                              SI)
     $5E/
     S5A/
                                   POP
                                             DX
     $59/
                                   POP
                                             CX)
                                    POP
                                              BX
     $5B/
     $58/
                                   POP
                                              AX
     507
                                   POP
     ):
END:
```

Card converts the 16-bit signed integer on the range of -32,768

11

Listing continued p. 106

Re-ink any Fabric Ribbon automatically for less than 5 cents.

> MAC INKER IM (Imagewriter 1/2) \$42.00

Universal Cartridge or Spool MAC INKER (specify) \$68.50 Multicolored MAC INKER

(re-inks 4 color Imagewriter cartridges) \$80.00 **Heat Transfer**




Lubricated, Dot Matrix Ink extends print-head life, \$3.00/ bottle, available in black, brown, red, green, yellow, blue, purple,

orange, gold and silver. ■ > 70,000 sold since 1982 (we are older than the MAC), > 8000printers supported. Imgwr. Cartridges top quality, life guaranteed, \$7.00. Heat Transfer \$9.00 (any color).

MERCURY MODEM

Really 100% Hayes* compatible 300/1200 baud. Speaker. Front Panel Lights. 24 months



*Hayes is a trademark of Hayes Microproducts.

DATA SWITCHES (any type) MACINTOSH MULTIPORT

SWITCH (9 pin), (or 8 pin for MacPlus). Connect up to 4 peripherals to your printer or modem port. Shipping \$3.00

\$50.00 Mac-to-

Switch cable \$15.00



Order Toll Free. Call or write for free brochure.

1-800-547-3303 In Oregon 503-626-2291 (24 hour line)

We are and always will be your

14250 N.W. Science Park Drive Portland, Oregon 97229 Telex 4949559 Dealer inquiries welcome.

They Say...We Say. NOW?

TURBO M PC/XT

OUR FINEST ACCOMPLISHMENT TO DATE.

LOOK AT THESE FEATURES

- Compatibility—Phoenix and Award bios systems, by far the best and most compatible. We guarantee that the major software will operate flawlessly. Lotus 2.x, Symphony, Flight Simulator (in our color systems), Wordstar 2000, Word, DBase, RBase, the list goes on and on...
- Turbo speed (8MHz clock—you can switch down to 4.77MHz like the competition, would you really want to!!
- Turbo light—No guessing. If it's red, it's Turbo
- 640 K memory—High quality pre-tested chips
- High resolution graphics—Both the monitor and display card are Hercules compatible. (No low quality composite stuff)
- We even give you a tilt and swivel base for your comfort
- One 360K high quality floppy drive. (Our head technician checks each one)
- Continuous and heavy duty 150 Watt power supply. (15 Watts more than most competitors)
- Your choice of an AT style keyboard or the expanded 5151 type keyboard
- · A slot for a math co-processor chip 8087
- · One serial port-you can add a second port
- · One parallel port for your printer
- · One game port for joy sticks
- One light pen port
- A clock calendar for automatic time and date
- FCC approved—(ask the competition if theirs is)

Free Software too!

DOS and Basic Tutoring, QModem Communications, W-ED letter writer and Word processor, PC-Calc, spreadsheet, PC-Deskteam and utilities, too.


After we burn the Turbo M in for 72 hours, we set up your system to automatically turn on the high speed clock and give you the correct time and date.

Long waits for your system—never!!! Order today and have it today—if ordered by 10:00 am (call for details), we will ship it by tomorrow, during weekdays, if in stock.

Complete Turbo M Systems with Hard Drives

The absolute newest technology. Our systems constantly monitor the quality of operation of the Turbo M/ST Hard Drive. Average access is a disk caching 40 ms.

22 meg Complete Turbo M System..... \$1199.95 33 meg Complete Turbo M System..... \$1299.95 44 meg Complete Turbo M System..... \$1399.95



\$699.95 TURBO-M

Options galore—Hard Drives, tape back-up, color systems, EGA color systems, and more! Just call for your special pricing.

SERVICE

No one does it better. Shipments are made everyday from Monday to Friday. All in-stock items are shipped within 24 hours of your placing your order. Want it quickly? I mean real fast!! How about today? Call us by 10:00 a.m. any weekday, and we will schedule same day shipping!! Otherwise, if you have a rush need, ask for the shipper and request gold service. It will leave the same day of your order if it is in stock.

WARRANTY SERVICE

Since we know how important it is for you to be up and running, we turn most warranty and service repairs back out the same day we receive it. All others go out within 24 hours—not too shabby!.

TECHNICAL ASSISTANCE

We pride ourselve in our ability to assist in most situations. We will even try to help you, when able, with a competitors product, or try to steer you in the right direction for assistance. Just call our well-trained technical staff. You will find them anxious to be of service.

Who would you rather listen to?





TURBO AT/286

Check us out

- Compatibility—Phoenix and Award bios systems, by far the best and most compatible. We guarantee that the major software will operate flawlessly. Lotus 2.x, Symphony, Flight Simulator (in our color systems), Wordstar 2000, Word, DBase, RBase, the list goes on and on. .
- Turbo speed (8MHz clock-you can switch down to 6MHz, but no need to..)
- · Turbo light-No guessing. If it's on, it's Turbo
- 1024 K memory-High quality pre-tested
- · High resolution graphics—Both the monitor and display card are Hercules compatible. (No low quality composite stuff)
- · We even give you a tilt and swivel base for the monitor for your comfort
- · One high quality floppy drive. (Our head technician checks each one)
- Continuous heavy duty power supply
- · Your choice of an AT style keyboard or the expanded 5151 type keyboard
- A slot for a math co-processor chip 80287
- · One parallel port for your printer
- One light pen port
- · A clock calendar for automatic time and date w/battery backup
- · FCC approved-(ask the competition if their's is)
- · Free Software too! See previous page.

Options galore-Hard Drives, tape back-up, color systems, EGA color systems, and more! Just call for your special pricing.

AFTER WARRANTY SERVICE

We want you to keep coming back. We will treat all service needs the same-important. If you require after warranty service, call us. We will be there just as we have been since 1981.

MONEY BACK GUARANTEE

Absolutely. We don't want you to have a product that you aren't happy with. Just let us know within 21 days of receipt and upon return, we will give you a refund (less shipping, handling and insurance).

SPEAKING OF WARRANTIES

WE WARRANTY EVERYTHING FOR FIFTEEN MONTHS. The warranty goes to the end of the month. Therefore, regardless of the day you received your order, we will warranty to the end of the fifteenth month, giving you a few extra days.

After we burn the Turbo M/AT286 in for at least 72 hours, we set up your system to automatically turn on the high speed clock and give you the correct time and date.

Long waits for your system-never!!! Order today and have it today-if ordered by 10:00 a.m. (call for details) Otherwise, we will ship it by tomorrow, during weekdays, if in stock.



200 Homer Avenue Ashland, MA 01721 1-617-872-9090

TOLL FREE 1-800-343

Micro Smart Inc. says what you want to hear. "Service."

MEGADISK PLUS



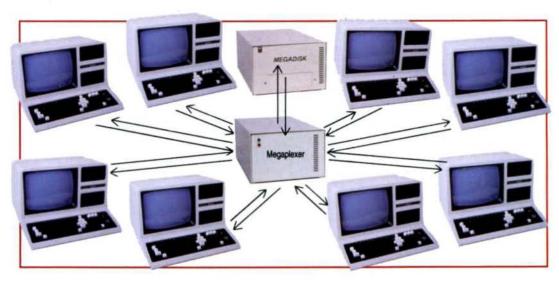


Free drivers, LDOS, TRSDOS, NEWDOS and CP/M.

MEGADISK PLUS

Drive a hard bargain from 5 to 40 megabytes of reliable high speed systems, the newest technologyhard plated media, automatic ECC error correcting, fan cooling, EMI/RFI filter, gold connectors thoroughly burned in and tested just to mention a few standard features. Both fixed platter and removeable cartridge systems available starting at a low \$499.95

MEGAPLEXER



MEGAPLEXER— NETWORK YOUR MEGADISK WITH UP TO 10 TRS/80 COMPUTERS

Attach 2 to 10 Model III/IV/4P computers to one megadisk through our easy to use megaplexer—share files, data, programs, and make more efficient use of one megadisk with up to 10 computers. For a novice or expert. It will operate right out of the box.

Four port systems start at a low \$399.95 Plus Cables.

TOLL FREE 1-800-343-8841

Megadisk™ Hard Disk Drive Systems

For the IBM/PC, Tandy 1000, TRS/80 Models I/III/4/4P, Compaq, Tava, PC Workalikes, Color Computer, Heath/Zenith, Max/80 Complete with Hardware, Cables, Software and Quikfit Installation

| IBM- all sizes after formatting | |
|--|----------------------|
| 10 Meg Internal Removable Cartridge | Starting at \$449.95 |
| 20 Meg Internal Removable Cartridge | Starting at \$649.95 |
| (For external add \$100) 20 Meg Internal Fixed | Starting at \$379.95 |
| 40 Meg Internal Fixed | |
| 60/90 Meg Internal Fixed | Starting at \$Call |
| 11 Meg Hard Card | Starting at \$299.95 |
| 22 Meg Hard Card | Starting at \$399.95 |
| 44 Meg Hard Card | Starting at \$524.95 |

Floppy Disk Drives, Power Supplies and Cabinets

Our Disk Drives are UL approved—Our Floppy Drive Cabinets and Power Supplies are Underwriters Laboratory Listed and have passed the required Federal Communications Part 15 Section B-EMI/RFI test. Warranty on all disk drives is one full year parts and labor. Warranty on floppy disk drive power supplies is five (5) years. In warranty or out of warranty service is 24 hour turn-a-round on all disk drives and power supplies.

| Half High Drives | |
|---|----------|
| Dual Sided 40 tk Bare | \$99.95 |
| In Case with Power Supply | \$139.95 |
| Dual Drive in One Cabinet | |
| Apple/Franklin Disk Drives | |
| 35/40 Track in Case with Cable and Software | \$129.95 |

Call for our unadvertised CoCo Specials

See our Outstanding Service Promise on the preceding pages!

Terms and Conditions:

The prices quoted here are for cash. We will accept MasterCard, VISA, Discover and American Express. Please ask for details.

COD's are accepted without any deposit. Purchase orders accepted based on prior approval, call for details.

Our hours are from 9:30 am to 5:30 pm, Monday through Friday and until 4:00 on Saturday.

Our telephone number of technical service is 617-872-9090.

Addresses:

Wholesale/Mailorder 200 Homer Avenue Ashland, MA 01721


Retail Outlet 271 Worcester Road Framingham, MA 01701

Not responsible for typographical errors. Terms and specifications may change without notice.

Trademarks: IBM Corp. Montezuma Micro Tava Eagle Computer Keytronics Corp. Tandy Corp. Zenith Corp. Lotus Development Microsoft Inc.

© 1987 Micro Smart, Inc.

FULLY WARRANTEED FIFTEEN MONTHS PARTS AND LABOR!




Model III/4 floppy disk drive upgrade kits

Our kits, which are a snap to install, just need a screwdriver and about 1 hour of spare time to have dual sided drives, just like the 4D. They will operate single and dual sided. Just ask us how—it's easy, even for the beginner.

Just ask us now—it's easy, even for the beginner. With one dual sided drive, floppy controller, heavy duty power supply (No lightweight stuff) all cables, instructions, and our expert technical staff to assist you.....\$289.95

Want a second drive? \$99.95



Color computer drive kit

Drive 0 and 1
Our dual headed drive allows you to write on both sides just as though you had two floppy drives. Our special DOS 1.A will even let you use Radio Shack DOS 1.0 and 1.1 in dual sided mode.

Specially priced at \$219.95

Toll Free Ordering 1-800-343-8841



200 Homer Avenue Ashland, MA 01721 1-617-872-9090

Hours: Mon.-Fri. 9:30 am to 5:30 pm (est) Sat. 4:00 pm

Dealer Inquiries Invited

So, You Want to Buy a House

by John Edward Crew
Take stock of your assets
before filling out a
mortgage application.



System Requirements

All systems
Basic
Printer optional

uying a house is probably the biggest investment you'll ever make. Before applying for a mortgage, you should be sure your income can support both the hidden and the obvious costs involved. In addition to the down payment, you must consider closing costs, home insurance, property taxes, and many other financial factors. Banks examine these details closely to determine if you're a good loan risk.

To help first-time home buyers, I wrote House, a Basic program that helps assess your financial situation before you talk to the banker. Though it won't guarantee a roof over your head, it will calculate the size of the mortgage you can afford. The program, as written; runs on the Model 4, but you can convert it easily for other machines. I'll discuss the necessary changes later.

House Tour


To use House on a Model 4, type in the Program Listing 1 and save it as House/BAS. When you run the program, it displays a list of finance- and tax-related questions. (In addition to calculating the size of the mortgage you can afford, the program will estimate your state and federal taxes. More on this later.) Starting

with the prompt "Enter your gross monthly salary," type in the requested information.

Figure 1 uses the financial information of a hypothetical mortgage applicant to show how the program calculates a maximum allowable loan. The applicant-Mr. X-is a single man earning \$1,000 a month and expecting a 2.5 percent raise. (The program bases its calculations on his salary after the raise, just as a bank or mortgage company would. You must show a paycheck stub when applying for the mortgage. At that time you must have received your raise or it won't be counted.) He earns an additional \$120 a month working weekends at a fast-food chain and plans to put 3 percent of his total income into an Individual Retirement Account (IRA). An IRA is fully deductible for single filers with less than \$25,000 in taxable income. This example remains valid in 1987.

Closing costs on the purchase of a home are typically about 5 percent, so Mr. X enters a 5 for the closing-cost percentage. Although he has no itemized deductions, he did donate \$100 to Farm Aid. Because he can deduct 50 percent of charitable contributions, he enters \$50 for "non-housing related deductions besides itemized deductions."

Next he enters 2.5 for the maximum



property-tax rate allowed in his state. (This varies by town, so check the rate in your area.) Since insurance in his area costs \$330 for a \$100,000 house, he enters 0.33 for the insurance percentage.

The example assumes that Mr. X has only one outstanding loan—a car loan. Most banks limit your total debt ratio (total of all loans—car, house, school, and so forth) to 33 percent and limit housing costs to 28 percent. If you have no other loans, you're allowed 28 percent of your gross income for a mortgage payment. If a car loan equals 5.5 percent of your gross income, the limit for a mortgage payment would be 27.5 percent (33 – 5.5 = 27.5) of your gross income.

After careful shopping, Mr. X found a bank offering a 9.01 percent variable-rate mortgage. Variable-rate mortgages are usually less expensive than fixed-rate mortgages because the banks take less of a risk. After one to three years, a bank can recalculate the interest rate based on prevailing trends. If interest rates rise, the bank can raise your mortgage or add extra interest to the loan amount.

In order to borrow the most money, Mr. X wants a 30-year loan, and he is prepared to make a down payment of \$4,000. Most banks require a down payment equal to 10-20 percent of the mortgage value. A

few require only 5 percent, and even fewer require no down payment at all. As a rule, the lower the down payment the higher the interest you will pay.

The last information the program requests is the desired accuracy (0.01-100 dollars) in the calculated loan amount. In the example, Mr. X enters 100. The program runs the first time using the estimates of insurance costs, closing costs, and property taxes to calculate a loan amount. It then runs a second time, adding the down payment to the loan amount and recalculating closing costs, insurance, and property tax. The process repeats until the difference in loan amount in two consecutive passes is less than the requested accuracy.

Once the program arrives at an accurate calculation, it automatically sends the final report to your printer. Figure 2 shows the final report for Mr. X. The program calculated a maximum loan amount of \$29,936.12 toward the purchase of a \$33,936.12 home. Since his \$4,000 down payment is 11 percent of the calculated house value, Mr. X should have no trouble qualifying for the loan.

Family Ties

House can also calculate the maximum allowable mortgage for working couples.

Figure 3 uses the financial information of Mr. and Mrs. Y, an upwardly mobile couple with one child. Mrs. Y is a lawyer earning \$3,000 a month; she anticipates her next raise will be 11.5 percent of her current salary. Mr. Y is an accountant earning \$2,450 a month and anticipating a 9.4 percent raise. The couple takes advantage of company 401(K) plans to protect much of their income from taxes. (Under the new tax law you can still put up to \$7000 into a 401(K) account.) They earn \$2,500 from their investments. (Note that the couple expects to have this income after the purchase of a house. If you use all your savings for a down payment, you obviously won't have investment income.)

On their tax return, the couple will claim \$4,000 in itemized deductions for medical expenses, credit-card interest, state sales tax, and work-related education costs. They expect to deduct \$2,100 in moving costs. (In 1987, all these deductions will be eliminated or restricted under the new tax law. Only medical expenses in excess of 7.5% of adjusted gross income will remain deductible. Only 65% of nonmortgage interest will be deductible. Sales tax and educational expenses will not be deductible.)

Payments on a car loan and credit-card interest eat up.6 percent of their combined income. To keep their debt ratio to 33 per-

cent, they can use only 27 percent of their gross income for a mortgage. Like Mr. X, they want a 30-year mortgage. (In addition to qualifying them for a larger loan, this gives them more years to deduct the mortgage interest on their tax return.) Unlike Mr. X, however, the couple wants a fixed-rate mortgage so their payments won't increase. (If interest rates fall dramatically, they can always refinance.)

In this example, the program calculated a maximum allowable loan of \$173,620.59, which can be put toward the purchase of a \$258,620.59 house (see Fig. 4). Based on these estimates, the couple's first-month interest payment would be \$1,446.84. Their first-month principal payment would be \$76.81.

Taxing Situations

If you already own a home, you can use House to estimate your state and federal taxes. The program uses 1985 federal and Massachusetts tax tables and rules (starting at line 780). To make the program consistent with the new 1987 tax law, you must load House into memory. Then type the replacement lines shown in Listing 2. Delete lines 1020 and 1050.

Residents of states other than Massachusetts will have to change the state-tax computations. To help you make these modifications, I've included a cross-reference list of variables and line numbers (see the Table). An equals sign (=) means that I assigned the variable a value in the line. To change the value, insert the appropriate number in the line.

To estimate your federal tax using the tax table, type in zeros for the percent of income allowed for housing expenses, mortgage interest, term of mortgage, and deductible closing costs (see Fig. 5). (A harmless division-by-zero error will occur in the mortgage calculations. All other calculations will be correct, however, so ignore the message.)

Make sure that you enter your mortgage interest and other itemized deductions after the prompt "Total annual nonhousing-related itemized deductions." If you have other deductions (moving expenses, deduction for married couple, and so forth), enter them after the prompt "Total annual non-housing-related deductions besides itemized deductions." Follow the rules for filling out schedule A when totalling these deductions.

The program calculates the Massachusetts state income tax in lines 630-770. House estimates Social Security payments from income. In Massachusetts, Social Security taxes (lines 640-730) are deductible up to a limit of \$2,000 per wage earner. The personal deduction for single wage earners is \$2,200. For couples, it is \$2,200 plus the lesser of two incomes up to a maximum of \$4,400. Each additional dependent tacks on \$700 to the total of

```
Enter filing status (1) single (2) married filing jointly? 1
Enter total number of dependents (counting you & spouse)? 1
Now enter your financial information

Enter your gross monthly salary? 1888
Enter estimated percentage raise? 2.5
Enter & going to 481(K) or IRA? 3
Enter monthly income besides salary? 128

Now enter federal tax information
% of total house costs going to closing (5% typical)? 5
Total annual nonhousing related itemized deductions? 8
Total annual nonhousing related deductions besides itemized deductions? 58
Estimated property tax rate % (2.5% max. in Mass.)? 2.5
Estimated property tax rate % (2.5% max. in Mass.)? 2.5
Estimated annual homeowners insurance rate per thousand (in %)? 8.33
Enter % of gross income allowed as housing costs (usually 25-33)? 28
Enter mortgage percentage (9.1 variable, 18 fixed typical)? 9.81
Enter term of mortgage in years? 38
Enter amount of downpayment? 4808
Enter desired accuracy in loan amount (188 or less)? 188

Fig. 1. Sample responses of Mr. X.
```

```
Your gross monthly income
                                                     1,025.00
Other monthly income
Total gross yearly pay 13,
% of your salary to 481(K) or IRA
                                                   13,748.88
Total gross monthly salary-401(K) or IRA
994.25
Total net annual pay
                                                   13,371.00
Mortgage calculations------
Mortgage= 28 % of gross pay
Annual insurance
Annual local property tax
monthly interest + principal
Mortgage interest rate
                                                         111.26
                                                        9.81 %
Term (months)
Maximum loan
Maximum affordable house
1st month's interest
                                                         368
                                                   29,936.12
                                                   33,936.12
lst month's principal payment
lst year's interest
lst year's principal payments
                                                     2.687.42
                                                        284.11
Estimate Mass. Tax-
Social Security deduction
Total personal deductions
Mass. 5.375% income-deduct
                                                        879.45
                                                   10,291.55
                                                        553.17
Mass. tax
Estimate Pederal tax----
Local tax=
                                                        842.88
Deductions=mortage interest+state tax+local tax+closing+miscellaneous- 2398 = 3,379.23
Personal deduction(s) 1,848.88
Taxable income with no itemized deduct, but with other deductions
12,281.88

Tax with no itemized deduct
1,439.78 (18.5% of gross income, 18.8% bracket)
Taxable income with itemized deduct and other deductions
                                                     8,981.77
Est. Ped tax with house deduct
                                                        878.28 ( 6.4% of gross income, 16.8% bracket) 561.58 or 46.79 per month
Tax saving
Net monthly cost=mortgage - savings=
273.81
                                          Fig. 2. Mr. X's final report.
```

```
Enter filing status (1) single (2) married filing jointly? 2
Enter total number of dependents (counting you & spouse)? 3
Enter spouse's gross monthly salary? 3000
Enter estimated percentage raise? 11.5
Enter % of salary going to 401(K) or IRA? 8.4
Now enter your financial information

Enter your gross monthly salary? 2450
Enter estimated percentage raise? 9.4
Enter % going to 401(K) or IRA? 12
Enter monthly income besides salary? 2500

Now enter federal tax information
% of total house costs going to closing (5% typical)? 5
Total annual nonhousing related itemized deductions? 4000
Total annual nonhousing related deductions besides itemized deductions? 2100
Estimated property tax rate % (2.5% max. in Mass.)? 2.5
Estimated annual homeowners insurance rate per thousand (in %)? 0.33
Enter % of gross income allowed as housing costs (usually 25-33)? 25
Enter mortgage percentage (9.1 variable, 10 fixed typical)? 10
Enter term of mortgage in years? 30
Enter desired accuracy in loan amount (1000 or less)? 1000

Fig. 3. Samples responses of a married couple with one child.
```

```
Your gross monthly income 2,688.38
Spouse's gross monthly income 3,345.88
Other monthly income 2,588.88
Total gross yearly pay 102,383.68
% of your salary to 481(K) or IRA
                                                   12.8
% of spouse's salary going to 401(K) or IRA
Total gross monthly salary-401(K) or IRA
                                              95,072,21
Total net annual pay
Mortgage calculations-
                                               2,131,33
Mortgage= 25 % of gross pay
Annual insurance
Annual local property tax
                                               6.441.85
                                              1,523.64
monthly interest + principal
Mortgage interest rate
                                                  368
Term (months)
Maximum loan
                                            173,620.59
Maximum affordable house
                                            258,628.59
lst month's interest
lst month's principal payment
lst year's interest
lst year's principal payments
                                            76.81
                                                  965.11
Estimate Mass. Tax-
Social Security deduction
Total personal deductions
Mass. 5.375% income-deduct
                                               4,000.00
                                             5,100.00
                                               4,621.81
Estimate Federal tax----
                                               6,441.85
Deductions=mortage interest+state tax+local tax+closing+miscellaneous- 3400 = 41,857.13
Personal deduction(s) 3,120.00
Personal deduction(s)
Taxable income with no itemized deduct, but with other deductions
89,852.21

Tax with no itemized deduct 27,319.79 (26.7% of gross income, 45.8 % bracket)
Taxable income with itemized deduct and other deductions 47,995.08
Est. Fed tax with house deduct
                                             18,295.13 (18.1% of gross income, 38.8% bracket) 17,824.66 or 1,418.72 per month
Tax saving
Tax saving
Net monthly cost=mortgage - savings=
712.68
                       Fig. 4. House's final report for Mr. and Mrs. Y.
```

```
Your gross monthly income 1,6
Other monthly income 13,7
Total gross yearly pay 13,7
% of your salary to 481(K) or IRA
                                              1,025.00
                                             13.748.00
                                                    3.0
Total gross monthly salary-401(K) or IRA 994.25
                                             13,371.00
Total net annual pay
Mortgage calculations-----
Mortgage= 8 % of gross pay
                                                     0.00
                                                     0.00
           insurance
Annual insurance
Annual local property tax
monthly interest + principal
Mortgage interest rate
Term (months)
                                                     8.88 %
                                           Division by zero
Maximum loan
         8.88
Maximum affordable house
                                                     0.00
lst month's interest
lst month's principal payment
lst year's interest
lst year's principal payments
                                                     0.00
                                                     0.00
                                                     0.00
Estimate Mass. Tax
Social Security deduction
Total personal deductions
Mass. 5.375% income-deduct
                                                  553.17
Estimate Pederal tax----
                                                     0.00
Deductions=mortage interest+state tax+local tax+closing+miscellaneous- 2398 =
                                              1,849.88
Personal deduction(s)
                                             ed deduct, but with other deductions
12,281.00
1,439.78 (10.5% of gross income, 18.0 % bracket)
Taxable income with no itemized
Tax with no itemized deduct
Taxable income with itemized deduct and other deductions 12,281.00
Est. Fed tax with house deduct
                                              1,439.78 (18.5% of gross income, 18.8% bracket)
8.88 or 8.88 per month
Tax saving
Net monthly cost=mortgage - savings=
0.88
                                Fig. 5. Sample tax-report printout.
```

personal deductions. The standard tax rate in Massachusetts is 5.375 percent (lines 750-760).

Press the enter key when you finish entering tax information. The program makes the necessary calculations and prints the results in the bottom half of the house-buying printout.

If you rent, you can still use the program to estimate taxes. Type in zeros when prompted for the percent of income allowed for housing expenses, mortgage interest, and deductible closing costs. When asked for the total of non-housing-related deductions, enter the amount you would enter on line 24 of schedule A.

In Massachusetts, 50 percent of your rent is deductible up to a maximum of \$2,500. House doesn't take that deduction into consideration, so you have to refigure your Massachusetts income with the rental deduction. For example, suppose you pay \$5,200 a year in rent. Fifty percent of that is \$2,600, but you can only deduct \$2,500. To account for this, run the program. After it runs the calculations the first time, type in:

MASSINCOME = MASSINCOME - 2500:IF MASS-INCOME < 0 THEN MASSINCOME = 0:GOTO 760 ELSE 760

Then press the enter key. The program recalculates your Massachusetts and federal taxes using the Massachusetts rental and all other deductions.

Converting House

You can modify House for other Tandy computers by changing lines 970 and 980 to the following:

```
970 IF REPEAT = -1 THEN END

980 IF ABS(LOAN - LASTLOAN) < ACCURACY

THEN REPEAT = -1:PRINT

"**** THE FINAL REPORT ****"

ELSE REPEAT = REPEAT + 1
```

(To run the program on the Model III, you also need to change the variable names to two letters.) On some computers, you might have to use a different character for exponentiation in lines 520 and 550. The Model 4 and the Tandy 1000 use a caret. (To produce a caret on the Model 4, hold down the clear key and press the semicolon [;]. The Tandy 1000 has a caret key.)

If you're using a Model 4, line 980 automatically copies the screen's output to your printer. On other computers, you'll have to use whatever output redirection the operating system allows. On the Tandy 1000, for instance, you first have to press the hold key to view the report on screen. When you see "The Final Report" heading, press shift-print to send the report to the printer.

Another approach would be to make a copy of House under a different file name (House2/BAS, for example) and change the new copy so it prints the output on



PRESENTS



MONTE'S TOOLKIT

REQUIRES: Montezuma Micro CP/M® 2.2 version 2.21+

Monte's Toolkit is a collection of utilities that will prove useful to every owner of Montezuma Micro CP/M (you all are owners, aren't you?). It's a disk full of programs that perform functions that are difficult, cumbersome or expensive to do any other way. Monte has tried, in his own way, to briefly explain each function for you below. Read on and be saved

DOUBLECROSS® allows unlimited file transfers between CP/M* IBM-DOS and Model 3/4 LDOS® /TRSDOS® with unsurpassed ease and speed. In fact, you can move just about anything from any disk to any other disk but you might have to make changes for program operation. Lotus 123" just flat won't run on your Model 3 and I doubt that you could ever modify Scripsit" enough to run on the IBM. Simple menus guide you through the operation with minimal keystrokes. Just tag the files you want in the directory display and go. You won't get doublecrossed with DBLCROSS.

FREEFORM® formats and backs up Model 3/4 LDOS/TRSDOS and IBM MS & PC-DOS (versions 1.x, 2.x and 3.x), both single side and double side plus there is a special "clone" copy when you just don't know or care what you have. Just insert a disk and copy away. All you have to know about the disk is how to get it into the drive. The Analysis feature lets you look at and print the actual structure of a disk - even the ones with "funny" formats.

WSPR lets you print to almost any printer using almost any control code. It's nearly magic and does a whole lot more than I can talk about here including letting you print anything your printer can print.

FILEFIX® gives you the ability to "fix" your "files" by adding linefeeds when your files are going from CP/M or IBM-DOS to LDOS/ TRSDOS or take them away if you are transferring the other way. You can remove the control codes from a WordStar" document thereby converting it to a non-document file. The fix will also fix up Scripsit files so they can be used by CP/M and IBM-DOS based wordprocessors (you know - the real ones). All this is accomplished with the use of simple menus and boy, it is fast.

SYS2M requires 128K and our CP/M. The CCP and the BDOS are moved to drive M and the BIOS is modified to allow a Warm Boot from Drive M. So what you say. Well, you still have to have a disk in drive A but it no longer has to have the CP/M system resident. It can be anything. This little jewel copies frequently used programs to drive M and searches there first for all program requests resulting in much faster program loading. Slick isn't it?

AUTO is a little goodie that lets you issue multiple commands from the command line. Eliminates the pain of Submit. As in all the other parts of MONTE'S TOOLBOX, complete and comprehensive instructions are included and it's available right now.



PRESENTS

MONTE'S WINDOW™



WINDOWS ON YOUR MODEL 4!



USER RAM!



REQUIREMENTS 128K RAM



Pop Up Menus!

Easy to Use!

ouch of the keyboard opens a window in your screen for a Note Pad, an Appointment Calendar, a Calculator, even a Mini Data Base. All yours for just \$49! Need RAM? Monte's Christmas gift to you - 64K and the window, both for \$99!

Once Upon A Time

Once Upon A Time,
Monte Zuma, our Founder, President and King, has always had trouble keeping his desk organized. The Sidekick' from Borland International would solve the problem, but alas, it was not available for CP/M*. So Monte asked his favorite nephew, the legendary LaMont E. Zuma (distant cousin to Rondo Talbot, a direct descendant of Monte Zuma hisself) to work on the problem as best he could during recess at the home. LaMont, a true legnd in his own time, really outdid himself this time. A fouch of both shift keys halts your application program in its tracks and up pops Monte's Window" ready to use. What could be simplet? Put an end to the fumbling and paving around the pile of papers on your desk. You will find Monte's Window" indispensable. When you are finished, break back to your application program and it resumes without error. Monte's Window" is truly a breakthrough. See for yourself—Look through Monte's Window" on your Model 4. How did you ever get along without it? See the page opposite for order information. Monte's Window" is available right now.



PRESENTS

MONTE'S BASIC

Your TRSDOS BASIC (01.01.00) will work the same, for the most part, under CP/M as it does under TRSDOS. However, for the most part isn't good enough. But, with some changes provided by our BASCON® program, you can be 100% compatible with the standard BASIC used with CP/M. True, you lose some of the TRSDOS BASIC features while gaining new features such as FILES, NULL, RESET, etc. BAS-CON alters your TRSDOS BASIC, which was included with your Model 4 when you bought it, so that it will function under CP/M. You must have the unaltered original TRSDOS BASIC as above in order to convert with BASCON. The program operation is fully automatic and quick. The resulting BASIC runs any CP/M 2.2 BASIC program that previously required MBASIC*. Programs written for TRSDOS BASIC may require modification to run correctly under the converted BASIC. Fully compatible with MBASIC. We even provide for additional documentation that is keyed by page number to your TRSDOS BASIC manual. MONTE'S BASIC is available right now.

*Copyright 1985 by Montezuma Micro. All Rights Reserved.

CP/M vs TRSDOS Can we talk?

By moving to CP/M on your Model 4 you achieve two things. First you open the door to a wealth of existing software. More 8-bit software runs under CP/M than any other operating system. This includes virtually all of the "big name" programs which have set the standards by which all others are measured. Programs like WordStar, dBASE II. and Turbo Pascal are available for CP/M, but not TRSDOS. Public domain software. almost unknown under TRSDOS, fills hundreds of megabytes of disk space. Valuable public domain programs like the Small C Compiler are just a toll-free phone call away. Most importantly, hundreds of applications programs are available from a multitude of vendors. Many include the source code. Wouldn't you like to be able to choose from scores of Accounts Receivable or General Ledger programs, instead of the meager selection you now have? Circle our special Reader Service number 600 on the Reader Service Card to receive our comprehensive free listing of suppliers of application programs that run under CP/M.

What about the future?

When the time comes to move up to another computer it will almost certainly use MS-DOS. That's when CP/M users get a pleasant surprise. Since MS-DOS was a derivative of CP/M it operates in almost the same manner. Even better, most of the same software packages are available in 16-bit form and they operate in virtually the same way that they did under CP/M.

Is it easy to use?

Montezuma Micro's CP/M has been carefully crafted to present a maximum of features while taking a minimum of memory. It supports all of the standard features of the Model 4/4P/4D computers, as well as most of the optional ones. Our CP/M has been consistently been awarded the highest ratings in industry magazines. It is version 2.2, the most popular and reliable of all the versions of CP/M produced. Our CP/M has been made as easy to use as possible. All customer-selected features are chosen from simple menus in our CONFIG utility. This includes the ability to configure a disk drive to run like that of scores of other CP/M computers for maximum ease of software portability. Using the unique DBLCROSS program in our Monte's Toolkit utility package you can move files back and forth between CP/M, TRSDOS (1.3 and 6.x), and MS-DOS.

Why use Montezuma CP/M?

We have already told you why our CP/M is the best for the Radio Shack Model 4 computer. The only question left to answer is Why buy CP/M at all?" Radio Shack has abandoned TRSDOS - all of their new machines use MS-DOS. Most of the software producers have followed, leaving no new software development and saddling the TRSDOS user with whatever software "leftovers" he can find. Which DOS do you want to head into the future with: the one originally written for the Model I or the one that served as the basis for MS-DOS? Make the right choice right now for just \$169.

If I need support?

We don't forget you after the sale. If you have a problem you will find our phones are answered by people, not answering machines or hold buttons. Our philosophy is very simple — we want you to be happy and satisfied with your purchase. If you have a problem then we have a problem, and we'll do whatever we can to resolve it.

Cost to update?

Our owners are protected against instant obsolescence by our lifetime upgrade policy. At any time you can return your original CP/M disk to be upgraded to the latest version free of charge, except for a small shipping and handling fee. Periodically we publish NEW STUFF, a newsletter for registered users of Montezuma Micro CP/M. This publication carries news about new products, tips for getting more out of CP/M, and other valuable information for our users. It is sent free of charge to registered owners.

Can I use a hard disk drive?

CP/M hard disk drivers are available for Radio Shack, Aerocomp, and most other popular brands of hard disk drives. These drivers allow the hard drive to be partitioned into one to four logical drives of varying sizes.

These drives may all be used by CP/M, or may be divided between CP/M and TRSDOS. A head-parking utility is included on the driver disk to minimize the risk of damage when the hard disk drive is not in use. Also included at no charge is a utility which will copy, compress, list, print, and delete files with ease. There isn't much you can say about a driver. It either works or it doesn't. Ours works supremely and it only costs \$30.

Hard disk backup?

Unlike the high-priced, underpowered backup utilities available for backup of TRSDOS hard drives, our CP/M HARDBACK utility makes the backup of a hard disk to floppies quick and painless. Only HARD-BACK gives you the choice of backing up the entire drive or only those files which it knows have been changed since the last backup. Daily backup is no longer a chore, since only new data must be copied. With HARDBACK you can quickly restore an entire drive, or only a single file if necessary. Only HARD-BACK will perform a complete check of the hard disk drive and lock out tracks which have become flawed to prevent the use of those tracks for later data storage. Add this supreme program to your hard disk for just \$49. Isn't your time and data worth it?

Specs?

Size of Transient Program Area (TPA): 56,070 bytes in a 64k system. 55,046 bytes in a 63k system (with optional hard disk driver). CP/M IOBYTE: Fully implemented. Device Drivers: Disk (35, 40, 77, & 80 track, single/double density single/double sided, 3, 5, or 8 inch. (More than 85 disk formats supported) Maximum Disk Capacity: 40T SS=220k, 40T DS=440k, 80T DS=880k RS-232: All word lengths, parity, & baud rates. Parallel Printer: With or without linefeed and/or formfeed. Video: 24 by 80 with reverse video. Keyboard: Full ASCII with 9 function keys. RAM Disk: 64k, automatic on 128k systems. Hard Disk: Optional drivers available at extra cost for most popular models. Standard CP/M programs included: ASM, DDT, DUMP, ED, LOAD, MOVCPM, PIP, STAT, SUBMIT, SYSGEN, and XSUB.

Order Information

Give us a call now with your order and we will ship immediately. Prices include delivery to your door in the lower 48 States including APO/ FPO. All others please add an amount commensurate to shipping requested. Any excess will be refunded. Credit cards will not be charged before we ship your order. The suitability of software selected is the responsibility of the purchaser as there are NO REFUNDS ON SOFTWARE. Defective software will be replaced upon it's return, postpaid.

> The toll-free lines are for orders only. Specifications/prices are subject to change without notice.

Montezuma CP/M: Model 4 version 2.30\$ 169

The following items require Montezuma CP/M 2.2 version 2.20 or later.

Optional Hard Disk Driver (specify exact hard drive)\$ 30 HARDBACK\$ 49

ORDER NOW ... TOLL-FREE 800-527-0347_{usa}




800-442-1310_{TEXAS}



ONTEZUN "We Keep You Running"

For Information: 214-631-7900 P.O. Box 224767 Dallas, Texas 75222 U.S.A.



XLR8er ™ provides the answers

Model 4 System Owners: Extend the life of your Model 4 with the XLR8 upgrade board.

Q. What is an XLR8er?

A. The XLR8er is a printed circuit expansion card that plugs into your Model 4 where the Z-80 processor chip is now. The XLR8er comes complete with the HD64180 microprocessor (z80 compatible and 8 MHz z80 performance), 256 KB of RAM and utility software for your system, plus full one-year warranty.

Q. What software does the XLR8er need?

A. The XLR8er is supplied with utilities for one operating system, TRSDOS, CP/M, or LDOS. Additional utility disks are available.

Q. What is involved in installing the XLR8er?

A. Installation is limited to simple plug-in connection and system disassembly and assembly.

\$299.95*

add sales tax. VISA/MasterCard accepted.
Order today. It is so easy. Just call our
24 hour numbers—800-835-2246 ext.
202 or 800-362-2421 ext. 202 (Kansas
residents) and ask for the XLR8 upgrade
board.

Owners Manual \$10.00 (full credit toward purchase of XLR8).

H. I. Tech, Inc.

P. O. Box 25404 Houston, Texas 77265 713/682-7317 Circle 209 on Reader Service card. *Plus shipping and handling. Add applicable tax



paper. Delete lines 10–330 from the new copy and replace every Print statement with LPrint. In line 980, chain from the original version to the printing version using the All option:

IF ABS(LOAN - LASTLOAN) < ACCURACY THEN CHAIN "HOUSE2/BAS", ALL

The easiest way to print the report is to replace every Print statement with LPrint. When it runs, House will print all copies

of the report, including its preliminary calculations. Be forewarned: The program produces many pages of output. It usually repeats the calculations five to nine times before stopping.

John Edward Crew is a software engineer at Raytheon Co. Write to him at 16 Strawberry Hill Road, Apt. 14C, Acton, MA 01720.

| Туре | Line/Name | Variable | reference | (s) | | |
|------------|---|----------|-----------|---------|------------------|----------|
| Line # | 1010 | 1.060 | | | | |
| 300000 170 | 1040 | 1,060 | | | | |
| | 1060 | 880 | 900 | | | |
| | 1090 | 1,090 | 300 | | | |
| | 130 | | | | | |
| | 270 | 90 | | | | |
| | | 280 | | | | |
| | 330 | 990 | | | | |
| | 70 | 70 | | | | |
| | 720 | 690 | | | | |
| | 950 | 930 | - | | | |
| DBL | ACCURACY | 320 | 980 | | | |
| | ADDINCOME | 170 | 360 | 370 | 420 | |
| | ADJMONTHPAY | 410= | 410 | 420 | | |
| | BAS(| 10 | 1,070 | 1,100 | | |
| | CLOSING | 200 = | 810 | 990= | | |
| | CLOSINGRATE | 200 | 200 = | 200 | 200 | 990 |
| | DEDUCT | 810= | 810= | 810 | 820 | 820= |
| | | 820 | 820= | 830 | 900 | |
| | DOWNPAY | 310 | 560 | 990 | | |
| | FEDPERSONDEDUCT | 010 | 840= | 850 | 860 | |
| | FEDPERSONEXEMPT | | 180= | 840 | 000 | |
| | FEDTAX | 880 | 890 | 920 | 930 | 950 |
| | FEDIAL | | | | | 900 |
| | CROSSVEADRAY | 950 | 960 | 1,080 = | 1,100= | 200 |
| | GROSSYEARPAY | 370= | 380 | 450 | 890 | 890 |
| | HOHODDIE | 000 | 930 | 930 | 000 | |
| | HOUSERATIO | 270 | 280 = | 280 | 280 | 450 |
| - | CONTRACTOR OF THE PARTY OF THE | 460 | - | - | | |
| INT | I | 600 = | 890 | 940 | 1,070 = | 1,070 |
| | | 1,070 | 1,070 | 1,080 = | 1,080 = | 1.090 |
| | | 1,090 = | 1,090 | 1,100 | 1.100 | 1,100 |
| DBL | 1 | 520 = | 550 | 550 | | |
| | INSURANCE | 250 = | 470 | 490 | 960 | 990= |
| | INSURANCERATE | 250 | 250= | 250 | 250 | |
| | | 990 | A Party | | | |
| | LASTLOAN | 60 = | 980 | 990= | | |
| | LOAN | 550= | 550 | 560 | 570 | 660 = |
| | | 600 | 600 | 980 | 990 | 990 |
| | LOWERLIM | 240= | 240= | 820 | 820 | 830 |
| | 20 H EACHIN | 1,080 | 210- | 020 | 020 | 500 |
| | MASSINCOME | 750= | 750 | 750= | 750 | 760 |
| | | 750= | 690 = | 690= | 690 = | 700 |
| | MASSPERSONDEDUCT | 700 | | | 730 = | 730 |
| | | 700= | 720 = | 720 | 730= | 730 |
| | ******* | 740 | 750 | 010 | | |
| | MASTAX | 760 = | 770 | 810 | | |
| | MISCDEDUCT | 210 | 810 | | | |
| | MONTHINTER | 570= | 580 | 590 | 600 | 600 = |
| 1 | | 600 | | | | |
| | MONTHPAY | 140 | 150 = | 150 | 340 | 370 |
| | | 410 | 640 | 690 | 690 | |
| | MORTGAGE | 450 = | 460 | 490 = | 490 | 500 |
| | | 500 = | 510 | 550 | 590 | 600 |
| | | 810 | 960 | - | 1000 | - |
| | MORTGAGERATE | 290 | 290 = | 290 | 520 | 530 |
| | | 570 | 600 | - | 10000 | |
| | OLDFEDTAX | 880= | 890 | 950 | 950 | 960 |
| | OTHERDEDUCT | 220 | 860 | 300 | 000 | 500 |
| | | 80 | 720 | 720 | 730 | 730 |
| | PEOPLE | | 120 | 120 | 730 | 730 |
| | DEDGENEY | 840 | 000 | 040 | 1.070 | 1 100 |
| | PERCENT(| 10 | 890 | 940 | 1,070 | 1,100 |
| | PRICE | 990 = | 990 | 990 | 990 | |
| | PRINC | 600 = | 600 | 600 | E Manual Control | The Alle |
| | PROPTAX | 230 = | 480 | 490 | 800 | 810 |
| | | 960 | 990 = | | | |
| | PROPTAXRATE | 230 | 230 = | 230 | 230 | 990 |
| | RAISE | 110 | 110 | 150 | 150 | |
| | REPEAT | 60= | 970= | 980= | 980 = | 980 |

Marc Daniels World of Computers

NO SALES TAX COLLECTED (N.J. Residents Add 6%)

TANDY 3000HL SYSTEM

BONUS

Order before 2/30/87

and receive a free

Computer Care Kit!

20 meg H.D.

*640K of Ram

Deskmate

*Includes

\$59.00 Value.

System includes:

- Tandy 3000HL with 640K of RAM 360K Floppy Drive 20 Megabyte Hard Drive
- Tandy Dual Display
 Adapter
 Tandy VM-3 Green Monitor *Built in
- Tandy DOS 3.2/Basic
 Tandy Deskmate II
- Shielded Printer Cable
 Epson FX-85 Printer
- Epson Adjustable Tractor
- Package of Computer Paper
 Maxell MD-2 Diskettes (10)

Total List Price \$4,284.

NOW ONLY - \$2949. SAVE OVER \$1,300!!

(When ordering specify package #871)

- *Specializing in Tandy products since 1978! Call for the best pricing on all Tandy Computers including:
- TANDY 1000SX TANDY 1000EX
- TANDY 3000HD AND MORE!

MASS STORAGE SPECIAL

Internal Hard Drive Kits — includes Segate hard drive mechanism and a Western Digital controller. Includes easy to install instructions and 1 Year warranty!

List Now

| | List | Now |
|-----------------------|--------------|-------|
| 10 Meg Kit for 1000 | S599 | \$399 |
| 20 Meg Kit for 1000 | \$799 | \$499 |
| 20 Meg Kit for 3000HL | 8999 | \$599 |

MONTHLY SPECIAL

20 Meg Hard Card by Tandy List \$799 NOW ONLY - \$629

MFG-1000 Multifunction — 512K with DMA, Clock/Calendar, battery backup, Serial Port, and RAM disk software.

\$299 **\$199**

Modem

Evecom II by Everex — Half Slot Internal 300/1200 baud, Hayes compatible with software. 1 Year warranty! (1000/1000SX Compatible) List 8359 **\$189**

ORDER TOLL FREE 800-526-5313 IN NJ 201-728-8080

Order via telephone — Mon.-Fri. 9-9 EST
Sat. 10-4 EST or Order via Compuserve—
Electronic Mall 24 Hours a day!
FREIGHT — Add 2% for UPS ground shipping
5% for UPS Blue (2 day delivery)
Include address and phone #.

PAYMENT: Cashiers Checks, Money Orders, Major Credit Cards will ship immediately. No COD's! Personal and company checks allow 15 days.

MARC DANIELS WORLD OF COMPUTERS 31 Marshall Hill Road West Milford, NJ 07480

| SAVINGSRATE | 160 | 390 | 410 | | |
|----------------|---------|-------|-------|-------|----------|
| SOCSECRATE | 260= | 640 | 650 | | |
| SPOUSEMONTHPAY | | 100 | 110= | 110 | 350 |
| | 370 | 410 | 650 | 690 | 690 |
| SPOUSESAVINGS | 120 | 400 | 410 | | |
| SPOUSESS | 650 = | 660 | 660 = | 670 | |
| SSDEDUCT | 640= | 640 | 640= | 670 = | 670 |
| | 680 | 750 | | | |
| STATUS | 70 | 70 | 70 | 90 | 240 |
| | 350= | 400 = | 690 = | 720= | 730= |
| | 1.060 = | | | | |
| TAXINCOM | 860 = | 870 | 900 = | 900 | 910 |
| | 1,080 | 1.090 | | | |
| | | 1.100 | | | |
| TERMS | 300 | 300= | 300 | 540 | 550 |
| UPPER(| 10 | 1,070 | 1,090 | 1,100 | A. C. C. |
| YEARINTER | 600= | 600 = | 600 | 610 | 810 |
| YEARPAY | 420 = | 430 | 750 | 860 | |
| YEARPRINC | 600 = | 600 = | 600 | 620 | |

277 variable references

10 target lines of Goto, Gosub, etc.

11 line-number references

Variable type definitions: ABCDEFGHIJKLMNOPQRSTUVWXYZ are double precision

10 DEFDBL A-2:DIM UPPER(16),BAS(16),PERCENT(16)

Program Listing 1. House/BAS. See p. 116 for information on using the checksums in Listings 1 and 2.

| 28 CLS | PRINT*1st year Tax and House buying calculations using 19 | | 2003 |
|--------------------------|--|-------|--------------|
| 85 1 | ax law":PRINT"written by John Edward Crew":PRINT:PRINT | | 10354 |
| 38 PPT | T:PRINT"Assume house owned for 12 months in tax year":PRI | | 10354 |
| NT" | assume each wage earner has raise for 12 months in tax year | | |
| r. | assume each wage earner has raise for 12 months in tax yea | 11474 | |
| | m*H | | 10965 |
| 40 PKI | T"Mass. personal deduction=2200 for singles":PRINT" for | | |
| COL | ples 3200+lesser of 2 incomes with 4400 max.":PRINT" Ea | | |
| cn a | dditional dependent adds \$700 to the total personal deduc | | |
| tion | | * * | 16110 |
| 50 PRI | T"Assume 18% Mass. income is insignificant":PRINT | ** | 4656 |
| 60 LAS | LOAN=0:REPEAT=0 | | 1465 |
| 70 INP | T"Enter filing status (1) single (2) married filing joint | | |
| ly" | STATUS: IF STATUS <>1 AND STATUS <>2 THEN 70 | | 8627 |
| 80 INPL | T"Enter total number of dependents (counting you & spouse | | |
|) * : 1 | EOPLE | | 6368 |
| | TATUS=1 THEN 130 | | 1421 |
| | OT"Enter spouse's gross monthly salary"; SPOUSEMONTHPAY | | |
| 110 TNI | Ultract apouse a gross monthly saidty ; SPOUSENONTHPAI | 100 | 5259 |
| -61 | "UT"Enter estimated percentage raise"; RAISE: SPOUSEMONTHPAY | | |
| | OUSEMONTHPAY*(1+RAISE/100) | | 7333 |
| IZU INE | OUT"Enter % of salary going to 401(K) or IRA"; SPOUSESAVING | | |
| 5 | | | 4901 |
| 130 PR | NT"Now enter your financial information" | | 4289 |
| 148 PR | NT:INPUT Enter your gross monthly salary MONTHPAY: | | 4935 |
| 150 IN | UT"Enter estimated percentage raise"; RAISE: MONTHPAY=MONTH | | |
| PAY | *(1+RAISE/100) | | 6379 |
| | UT"Enter & going to 401(K) or IRA"; SAVINGSRATE: REM Percen | | |
| | f your gross monthly pay which goes to 401(K) or IRA s | | |
| | ngs plan | 0.00 | 18819 |
| 178 TNE | UT"Enter monthly income besides salary";ADDINCOME | | |
| 188 PET | PERSONEXEMPT=1040:REM Federal personal exemption | | 4794 |
| log pp | um natural 1-1040 Kan redetal personal exemption | | 4514 |
| 190 PKI | NT:PRINT Now enter federal tax information | * * | 4330 |
| THE THE | UT** of total house costs going to closing (5% typical) "; | | |
| | SINGRATE: CLOSINGRATE=CLOSINGRATE/100: CLOSING=108000: CLOS | | 141212/202 |
| ING | RATE: REM 188000 is national median home price | | 13398 |
| 210 INF | UT"Total annual nonhousing related itemized deductions"; M | | |
| | DEDUCT | | 6528 |
| 220 INF | UT*Total annual nonhousing related deductions besides ite | | |
| miz | ed deductions";OTHERDEDUCT | 1.4 | 8488 |
| | UT"Estimated property tax rate % (2.5% max. in Mass.)";PR | | 200 |
| OPT | AXRATE: PROPTAXRATE=PROPTAXRATE/188: PROPTAX=PROPTAXRATE*18 | | |
| 888 | 81:REM initialize proptax=national median home price*rate | | 14952 |
| 48 TP | STATUS=1 THEN LOWERLIM=2390ELSE LOWERLIM=3400:REM lower 1 | 100 | 14932 |
| | | | |
| osa Thin | t for itemized deductions | | 7214 |
| TOB TWE | UT Estimated annual homeowners insurance rate per thousan | | |
| | in %)"; INSURANCERATE: INSURANCERATE=INSURANCERATE/100: INSU | | |
| | CE=INSURANCERATE*108000! | | 11956 |
| 268 SOC | SECRATE=7.15:REM & of income going to Social security | | 4841 |
| 270 INP | UT*Enter % of gross income allowed as housing costs (usua | | |
| 114 | 25-33) ; HOUSERATIO | ** | 7147 |
| 280 HOU | SERATIO=HOUSERATIO/100:IF HOUSERATIO>1/3 THEN PRINT"MOST | | |
| | ks won't let your debt ratio exceed 33% of gross income": | | |
| GOT | 0 278 | 1.4 | 10288 |
| | UT*Enter mortgage percentage (9.1 variable, 18 fixed typi | | 10200 |
| cal |) "; MORTGAGERATE: MORTGAGERATE=MORTGAGERATE/188 | | 8859 |
| 300 THE | UT*Enter term of mortgage in years*;TERMS:TERMS=TERMS*12 | | |
| 310 THE | or bicer term of mortgage in years TERMS TERMS 12 | | 5091 |
| 318 INF | UT*Enter amount of downpayment*; DOWNPAY | | 3938 |
| JEB INE | UT*Enter desired accuracy in loan amount (100 or less)";A | 52.53 | 12000 |
| | RACY | | 5831 |
| 338 PRI | NT:PRINT:PRINT | | 1489 |
| 340 PRI | NT"Your gross monthly income TAB(30);:PRINT USING" !!!, !!! | | |
| | -; MONTHPAY | | 5599 |
| | STATUS=2 THEN PRINT"Spouse's gross monthly income TAB(30) | | |
| 350 IP | | | |
| 350 IF | RINT USING ***, ***. ** SPOUSEMONTHPAY | | 7578 |
| 350 IP | RINT USING ****, ***, SPOUSEMONTHPAY | | 7578 |
| 350 IP 1:P 360 PRI | RINT USING ****, ***.***; SPOUSEMONTHPAY NT Other monthly income TAB(30); PRINT USING ****, ****; INCOME | | 7578 5114 |

Listing I continued on p. 112

* 2865

The Custom Cable Connection

If equipment interfaces have you perplexed, try making connections the old-fashioned way—build your own cable.

Onnecting a serial printer to a computer's serial port is a common problem for computer owners. The difficulty stems from mating two types of equipment that have identical interface connectors. The RS-232C standard specifies male connectors for both the computer's serial port and the serial printer. However, a standard, off-the-shelf modem cable has one male and one female connector, which means you cannot use it to connect the two devices.

In most cases, the solution is to customize a cable that interfaces your computer with your printer. A project like this can intimidate even some experienced users. The job is not as difficult, however, if you know how different types of equipment work and what it takes to make them interact. Later, I'll show you how to make cables which accomplish a variety of equipment pairings, but first you'll need to know the difference between data-terminal equipment (DTE) and data-communications equipment (DCE), as well as the important pin assignments for an RS-232C interface.

The RS-232C Standard

In 1969, the Electronic Industries Association (EIA) published the RS-232C standard, which defined the interface between DTE (exemplified by terminals) and DCE (exemplified by modems). The association has reaffirmed, but not revised, the standard since that date.

At that time computers were not common, and most equipment consisted of terminals or modems. Many companies wanted to print information from a source that did not need a response. The Receive Only Printer (ROP) connected directly to a modem, which required manufacturers to configure the printer as DTE. Even now, when serial printers are dedicated to computers, they are configured as DTE. Microcomputers are also usually configured as DTE.

According to the EIA standard, DTE interfaces should have male connectors and DCE interfaces should have female connectors. Figure 1 shows the standard pin arrangements of male and female connectors (DB-25). If you put them together, pin 1 is properly opposite pin 1, 2 is properly opposite 2, and so on. If you try to put two male or two female connectors together,

pin 1 is opposite pin 13, 2 is opposite 12, and so on.

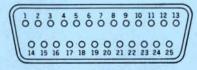
You cannot always tell if equipment is configured as DTE or DCE when you look at its connectors. Lobo Drives International put female connectors on its LX-80 expansion interface for the Model I and on its Max-80 computer. You might assume, then, that the interfaces are DCE, but both connectors have a DIP shunt inside them that you can jumper to make them DTE or DCE.

Another problem is that not all computers and printer interfaces use all a connector's pins. Each connector can have as many as 25 pins. Table 1 gives the RS-

232C pin assignments set by the EIA. To successfully interface your equipment, you must know which signals each uses and how they are sent from one to the other. This is called handshaking. I'll demonstrate how handshaking works between a microcomputer (DTE) and a modem (DCE).

Sending the Right Signals

When you turn on a terminal or load communications software into your computer, it puts a plus voltage on pin 20 to signal the DCE that it's ready to go to work. The DCE activates pin 6 to let the



DATA TERMINAL EQUIPMENT (TERMINAL, COMPUTER)

25

Unassigned

DCE
DATA COMMUNICATIONS EQUIPMENT

Fig. 1. Pin numbers on male and female connectors.


Pin Name Protective ground 1 2 Transmit data 3 Received data 4 Request to send 5 Clear to send 6 Data set ready 7 Signal ground (common return) 8 Received-line signal detector 9 (Reserved for data-set testing) 10 (Reserved for data-set testing) 11 Unassigned 12 Second received-line signal detector 13 Second clear to send 14 Secondary transmit data 15 Transmission-signal element timing (DCE source) 16 Secondary received data 17 Receiver-signal element timing (DCE source) 18 Unassigned 19 Secondary request to send 20 Data terminal ready 21 Signal-quality detector 22 Ring indicator 23 Data-signal rate selector (DTE/DCE source) 24 Transmit-signal element timing (DTE source)

Table. Standard pin assignments.

New From Zuckerboard

20 Mega Byte Hard Card


\$599 vs. \$799



Compare Ours to Theirs

| | ZUCKERBOARD | TANDY |
|--------------|---------------------------------|----------------|
| Price | \$599 | \$799 |
| Availability | Now | Soon |
| Warranty | 2 Years | 90 Days |
| Installation | Preformatted for Plug & Play | Need to Format |
| Reliability | 3× More Reliable Than a Seagate | Unknown |
| Access Time | 66 Millisecond | Unknown |
| Slot Usage | 1 Slot | Unknown |

THEVEDDOADD

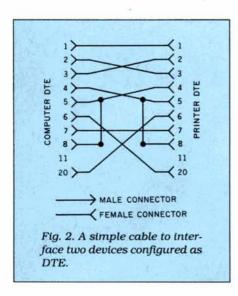


It's another

ZUCKERBO



235 Santa Ana Court • Sunnyvale, CA 94086 • (800) 233-6874 (CA) • (800) 222-4920 Canada South Hi-Tech Inc. • 1177 Mewmarket St. • Ottawa, Ontario K1B 3V1 • 613/745-8120 ZUCKERBOARD is a registered trademark of Advanced Transducer Devices Inc.



computer know it's ready.

Next, one of two things happens. If the computer wants to send data, it puts a +5 voltage on pin 4. If the modem is ready to transmit the data, it responds by putting +5 volts on pin 5. If there is no request (no positive voltage applied to the interface), then the computer applies a -3 to -25 voltage.

A lead must have a positive voltage to signal that the device is making a request for action or signaling that the requested action is allowed. If the two devices are waiting with pins 20 and 6 set to +5 volts to indicate that the data terminal and data set are ready, and someone calls the modem or the other device, then pin 8 goes positive on the modem or DCE to indicate a received line-signal detector, commonly called a carrier-detect signal.

In either event, the computer only needs to indicate that the data terminal is ready to receive data, and the data-communications device only needs to indicate that the data set is ready. If the computer sends a request-to-send signal, the modem must give the clear to send before the computer can transmit data. Also, the modem must send a carrier-detect signal to the terminal before it can pass data to the terminal.

Data is sent or received on pins 2 and 3, transmit data (TD) and received data (RD). Note that the chart lists pin 2 as TD and pin 3 as RD. That is the convention, but it is not correct. If you send data on pin 2, the DEC must receive on pin 2 and send on 3. The EIA standard looks at pins 2 and 3 from the terminal's viewpoint. TD goes to the DCE on pin 2, and RD comes from the DCE on pin 3. You usually deal with DTE, however.

To sum up, the computer is looking for pins 6, 8, and 5 to have voltages in the range of +3 to +25. It also needs to have pin 2 connected to the received data of the other device, and that device's send-data lead must be connected to pin 3 (the computer's received-data lead).

To connect two DTE devices, you only

need to be concerned with those leads. The trick is fooling the computer into thinking it is connected to a workable device. That would be easy if everything worked as the EIA standard says it should, but some manufacturers, in trying to make their equipment flexible, don't follow the rules.

Custom Cables

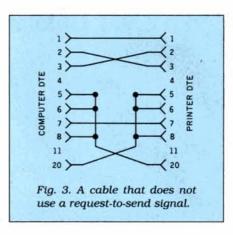
Figure 2 shows a cable solution that does follow the rules for connecting two DTEs. If a computer or printer expects certain responses to certain signals, then all you have to do is furnish that response. Note that these come in pairs: pins 2 and 3, 4 and 5, and 20 and 6. You also need pin 8, and since the DCE turns that pin on, it is not part of a pair. You have to approximate the original handshake by tying the pin to any source of positive voltage. In this case, tie it to pin 5 (clear to send), which the other DTE's request-to-send lead turns off and on.

The computer and printer expect certain responses to signals. They can get these responses from themselves.

Figure 3 offers a solution if your printer or computer does not use pin 4. Just tie pins 5, 6, and 8 together and connect them to the incoming pin 20 of the other device. The cabling technique has many variations, but these two should handle most situations.

In a minimum configuration involving a computer and a printer, you must connect pin 7 to pin 7 to get a reference ground and pin 2 to pin 3 to get a send/receive pair. Anything beyond that is extra. If your computer and printer are software-configured to send x-on and x-off signals, then you must have both send and receive pairs active. As a safety precaution, you should also preserve the connection between pins 1 and 1, which grounds the frame.

Figure 4 shows an example of a cable that uses a minimum number of lines but satisfies all the necessary requirements for handshaking. It is the functional equivalent of a null modem cable. In this case, you don't need to have interaction between devices. You only satisfy the requirements by tying pins that need positive voltages to pins that give those voltages. Instead of getting the signals from the other DTE, the computer and printer get them from themselves.



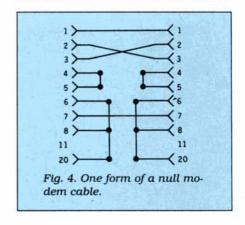
Going by the Book

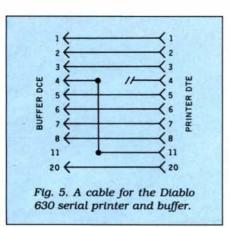
The Table and figures should help you make your own cables for any situation. Before you start, though, you must know whether your equipment is configured as DTE or DCE, what hardware interaction is required to get the printer or computer to work, and how you can manipulate that interaction, either through custom cabling or other hardware and software options. The best course is to study the documentation, learn how the devices work, and then test your options.

I once had to interface my computer with a Diablo 630 printer and a standalone buffer with a serial input and a serial output. The situation called for two cables, both of which I thought had to be custom made. After reading the buffer manual, however, I realized I had to customize only one cable and could use an existing, off-the-shelf cable for the other.

The buffer's documentation told me that the buffer input is configured as DTE and buffer output as DCE. Technically, the proper handshake is through pin 5 (clear to send), but the buffer options suggested using pin 4 (request to send). This meant I could use a standard cable like the one in Fig. 2 to send data to the buffer. When the buffer fills, it drops the request-to-send signal, which in turn drops the clear-to-send signal to the computer. In effect, the buffer tells the computer to stop sending data until it empties and pin 4 goes positive.

The buffer output is DCE because most serial printers are DTE. Ordinarily, this





lets you connect printers through a standard cable. However, the Diablo 630 does not use standard signals to tell the sending device when its buffer is full; instead, the 630 uses pin 11 to indicate "printer ready." While its 2K buffer is filling, the printer holds pin 11 positive and does not release it until the buffer is almost full. Either pin 20 (data terminal ready) or pin 4 (request to send) going negative stops the stand-alone buffer from sending.

This gave me the idea for the cable in Fig. 5, which puts a request-to-send signal on pin 11. I took a normal cable and clipped the lead to pin 4 in the female con-

nector. Using an extractor, I then removed pin 11 and moved it to the pin 4 position. Without reading the manual, I would not have known I could do this.

New Horizons

Several books about the RS-232C interface discuss what happens on each pin and some of the variations that manufacturers have introduced. Martin D. Seyer's RS-232 Made Easy: Connecting Computers, Printers, Terminals, and Modems (Prentice Hall, Englwood Cliffs, N.J., 1984) shows the interface for a number of devices and diagrams the cable to connect them. It also discusses special cables to interface the various devices.

If you need a special cable, The Data Set Cable Co. (722 Danbury Road, Ridgefield, CT 06877) has parts and will customize cables for you. A number of other companies sell kits that let you make your own cables. The Black Box Corp.(P.O. Box 12800, Pittsburgh, PA 15241) has a catalog of test sets, cables, and switches. ■

Jack Feldman uses a Model I, 4P, and a Lobo MAX80. He is a Director of CACHE (Chicago Area Computer Hobbyist Exchange), and leader of its MAX80 SIG. Write him c/o 80 Micro, 80 Pine St., Peterborough, NH 03458.

Circle 452 on Reader Service card.

You already own half of a great printer

Dealer inquiries welcome.



Now for \$79.95 you can own the rest. You see, today's new dot matrix printers offer a lot more.

Like an NLQ mode that makes their letters print almost as sharp as a daisy wheel. And font switching at the touch of a button in over 160 styles. But now, a Dots-Perfect upgrade kit will make your printer work like the new models in minutes— at a fraction of their cost.

And FX, JX and MX models will print the IBM character set, too.

So, call now and use your Visa, MasterCard, or AmerEx. Don't replace your printer, upgrade it!

1-800-368-7737 In California: 1-800-831-9772






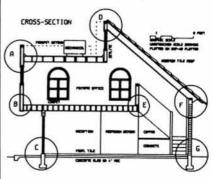


837 E. Alosta Ave., Glendora, CA 91740 Tel: (818) 914-5831

An upgrade kit for EPSON FX, JX, RX, & MX printers



xT.CAD cut \$100



xT.CAD Professional by Microdex: Computer Aided Drafting software for technical production and education. Create, edit, modify precise drawings, details. Features include overlays, grids, cursor snap, zoom, pan, block copy, enlarge, reduce, rotate, mirror, clip, merge, text labels, more. Requires hi-res screen and RS-232 interface. Output to pen plotters. Input from keyboard, or optional digitizer or mouse (yes, also on Models III and 4, see below). Friendly, competent support since 1984. Software is backup-free. Was \$345 in 1986 catalog. MODEL III (48K) \$245.00 MODEL 4 4p 4d (64K) \$245.00 MS/DOS computers (256K, fast!) \$195.00

xT.CAD Bill of Materials by Microdex: Software utilizes text labels from xT.CAD drawings in combination with user's master lists to automatically generate invoices, parts requests, shipping lists, etc. Includes a mini-editor for customizing of output to line printers.

MODEL 4 4p 4d or MS/DOS \$ 45.00

Grafyx Solution by Micro-Labs: Easy to install board provides hi-res for Models III/4/4p/4D similar to Radio Shack boards. Includes popular GBASIC software and manual. In addition to xT.CAD supports many other graphic programs.

MODEL III (512x192 pixels) \$195.00 MODEL 4 4p 4d (640x240 pixels) \$195.00

Mouse Interface by Micro-Labs: Black box connects to 50-pin I/O port and allows the use of Tandy Color Mouse 26-3025 (not included) with xT.CAD and other programs.

MODEL III 4 4p 4d

\$125.00

Write or call for details.

MICRODEX CORPORATION 1212 N. Sawtelle Tucson AZ 85716

602/326-3502



KSM Helper

Expand and edit keystroke-multiply files quickly and easily.

The keystroke multiply filter (KSM/FLT) in LDOS 5.1.x and TRSDOS 6.2 lets you enter up to 26 frequently used phrases and commands by pressing a single letter key while the clear key is depressed. It's a great time-saver with a big drawback: Editing the files that load the KSM data is inconvenient at best.

Not anymore. With the KSM/FLT patch and Basic program that I'll describe, you can combine several KSM sets into a single neat file and edit them easily. In addition, a special directory showing all the modules helps you manage the expanded KSM file. If you use more than one KSM file, you'll especially like this utility.

The Setup

The patches work very simply. A module number is passed to the program via the N parameter. If this number is greater than one, the patch code reads Your/KSM, counting through to the desired module. The patch does not interfere with the use of KSM/FLT on ordinary KSM files. When the N parameter is omitted, the default value is one and the first or only module is taken.

To install the patches, you must prepare pure ASCII files exactly as the listing for the patch or patches that you need. Note that the X-type patch at the end of either file is all one line. You can use the Build library command to type in the file; if you use a word processor, be sure it is capable of pure ASCII output. Install the TRSDOS 6 patch (Fig. 1) with:

PATCH KSM/FLT.FILTER:d JLH6:d

For LDOS 5.1 (Fig. 2), use:

PATCH KSM/FLT.GSLTD:d JLH51:d

Add Strip (Program Listing) adds the helpful alphabetical prompts that KSM/FLT lacks. You can only use it on an existing KSM file. To create one, start at the DOS level and enter the following command:

BUILD file name/KSM



System Requirements

Model III or 4 LDOS 5.1.x or TRSDOS 6.2 Word processor This produces a vertical display of letters next to which you would normally type the desired words or characters. Hold the enter key down. When you pass "Z" the file closes and the Build sequence terminates.

Load Basic and Add Strip. Enter the name of your KSM file and choose the Add option. The program adds letter prompts and brackets around the original character sequences and writes a new file having the FIL extension. At this stage you can only look at the file's contents; to edit it, you must use a word-processing program with an option for saving in ASCII. (Remember: The new file name has the FIL extension.)

While editing the file, insert material immediately after the first bracket and take special care not to overwrite the second bracket. The same holds for deleting: Be sure to keep the brackets. When you

have the file looking just right, save it back to disk in ASCII, run Add Strip again, and choose the strip option. The program reads from the new file, strips off the editing prompts, and writes the root back to the KSM file.

Since there is no need to keep the FIL file, you can back up the KSM file to a memdisk and perform all the Add Strip operations there. Then write the revised KSM file back to its home disk.

Before installing the KSM filter in LDOS 5.1.x, you must set the driver with the following command:

SET *KI TO KI/DRV

Then use this command to install the filter:

FILTER *KI KSM/FLT file name/KSM

In TRSDOS 6.2, issue the following two

```
.JLH6/FIX a patch to KSM/FLT (TRSDOS 6)
.to select modular data sets
.load DE with new parameter table address
.l bytes at X'242A'
D88,4F=8C
F88,4F=96
.jump to module search at X'2821'
.l bytes at X'2492'
D88,B7=C3
F88,B7=C1
.shorten "Exceed" message to make room for NUMBER parameter
.22 bytes at X'2675
D82,A2="Exceeds available Mem1"
F82,A2="Exceeds available Mem1"
.parameter table starts at X'268C'
.3 bytes at X'268B'
D82,B8=8D D2 96
F82,B8=BD D2 96
F82,B8="NUMBER"
F82,BB="numbER"
F82,BB="numbER"
F82,BB="numbER"
F82,Cl=86 2A 28
F82,Cl=96 BA 28
F82,Cl=96 BA 28
F82,Cl=96 A 28
F82,Cl=96 A 28
F82,Cl=96 BA 28
F83,Cl=96 BA 28
F84,Cl=96 BA 28
F84,Cl=9
```

Fig. 1. Patch to TRSDOS 6.2 KSM/FLT file.

```
.JLH51/FIX a patch to KSM/FLT (LDOS 5.1)
.to select modular data sets
.Call 55F9 to correct addresss error in HL
.4 bytes at X'5253'
D88,5F=CD F9 55 88
.jump to module search at X'55DA'
.1 bytes at X'526A'
D89,76-C3
.prevent loading KSM data if 1 or 2 bytes too long
.1 byte at X'52B2'
D88,BE=59
.parameter table for module number
.8 bytes at X'5452'
D82,66-4E 28 28 28 28 28 DB 55
.38 bytes at X'55DA'
X'55DA'-81 81 88 8C CA 3D 53 8D 21 DA 55 86 1A 8D CA 6F 52 CD 13 88 C2 7E 52 FE
8D 28 F6 18 F4 18 EC FD 66 83 FD 6E 82 C9

Fig. 2. Patch to LDOS 5.1 KSM/FLT file.
```

| Program Listing. Add Strip. | | |
|--|----|--------------|
| 10 CLEAR 200:DEFINT A-Z | ** | 1398 |
| 28 CLS:J=8:PRINT*KSM ADD or STRIP*:Q\$=*Q*:PRINT 38 PRINT*To ADD editing prompts, FILNAME/KSM:d must exist. FILNA | ** | 3119 |
| 38 PRINT"TO ADD editing prompts, FILNAME/KSM:d must exist. FILNA ME/FILId":PRINT" will be the output file.":PRINT 48 PRINT"TO STIP prompts, FILNAME/FIL:d must exist and FILNAME/K | | 8946 |
| SM:d*:PRINT*will be the output.*:PRINT | | 8139 |
| 50 GOSUB 400 | | 697 |
| 60 PRINT*Do you wish to <a>dd or <s>trip the editing prompts* 70 G\$=INKEY\$:IF G\$="* THEN 70</s> | :: | 5199 |
| | | 1662 1856 |
| 88 G=ASC(G\$) AND 95 98 IF G=83 THEN 218 | | 1865 |
| 100 IF G<>65 THEN 60 | | 1121 |
| 110 PRINT:PRINT*Adding Editing prompts*:PRINT | | 3697 |
| 128 FI\$=F\$+*/KSM*+D\$:FO\$=F\$+*/FIL*+D\$:GOSUB 368 | ** | 2626 |
| 130 N=65:L=0 | | 669 1225 |
| 148 IF EOF(1) THEN 468 158 LINE INPUT#1,MS:GOSUB 448 | | 1777 |
| 160 M\$=CHR\$(N)+"=>{"+M\$+"}" | ** | 1522 |
| 170 PRINT#2.MS:PRINT MS | ** | 1423 |
| 180 G\$=INKEY\$:IF G\$="" THEN 180 REM line may be deleted | | 3891 |
| 190 N=N+1:IF N<91 THEN 140 | | 1488 |
| 200 GOSUB 450:GOTO 130 | | 1298 3963 |
| 210 PRINT:PRINT"Striping Editing prompts":PRINT 220 FIS=FS+"/FIL"+DS:FOS=FS+"/KSM"+DS | | 2000 |
| 230 GOSUB 360 | | 750 |
| 240 N=65:L=0 | | 671 |
| 250 IF EOF(1) THEN 460 | :: | 1227 |
| 260 LINE INPUT#1,M\$ 270 IF MS="" THEN 460 | | 1153 1123 |
| 288 IF ASC(M\$)<32 THEN 468 | | 1452 |
| 290 PRINT M\$:M\$=RIGHT\$(M\$, LEN(M\$)-4) | | 2131 |
| 300 M\$=LEFT\$(M\$, LEN(M\$)-1):GOSUB 440 | ** | 2063 |
| 310 PRINT#2,MS | | 819 |
| 328 G\$=INKEY\$:IF G\$="" THEN 328 REM line may be deleted | | 3883 1486 |
| 330 N=N+1:IF N<91 THEN 250 340 GOSUB 450:GOTO 240 | | 1385 |
| 350 ' | ** | 223 |
| 360 OPEN*I*,1,FI\$ | | 948 |
| 370 IF QS="A" THEN 390 | ** | 1195 |
| 380 OPEN"O", 2, FO\$ | | 963 |
| <pre>390 PRINT "Reading from "PI\$" and Writing to "PO\$:RETURN 400 LINE INPUT"Enter FILNAME:d ";F\$:S=INSTR(2,F\$,"/"):C=INSTR(2,F\$,":")</pre> | | 4255 |
| 410 IF Cm0 THEN PRINT*Must specify DRIVE*:GOTO 400 | | 3537 |
| 420 IF S=0 THEN S=C | | 1127 |
| 438 D\$=MID\$(F\$,C,2):F\$=LEFT\$(F\$,S-1):RETURN | | 2500 |
| 410 IF C=0 THEN PRINT Must specify DRIVE GOTO 480 420 IF S=0 THEN S=C 430 D\$=MID\$(F\$,C,2):F\$=LEPT\$(F\$,S-1):RETURN 440 L=L+LEN(M\$)+1:RETURN | :: | 1487 |
| 450 PRINT L:PRINT:J=J+1:A(J)=L:RETURN 460 IF G=65 THEN 480 | | 2457 1123 |
| 470 PRINT"Stripped prompts from ";:GOTO 490 | | 3435 |
| 480 PRINT"Added prompts to "; | | 2290 |
| 490 PRINT FIS" and output result to "FOS:PRINT | | 3559 |
| 500 PRINT"Press <enter> for Module information"</enter> | :: | 3934 |
| 510 PRINT:FOR K=1 TO J 520 G\$=INKEY\$:IF G\$="" THEN 520 | | 1386 1758 |
| 530 IF G\$=" " THEN 520 | | 1145 |
| 540 PRINT "Module # "K, "Total Length is "A(K) | | 3213 |
| 550 NEXT: IF G=65 AND N=65 THEN 700 ELSE IF G=65 THEN 660 | | 3314 |
| 560 PRINT Do you wish to add directory records to the /KSM file? | | 5879 |
| <y n="">* 570 GS=INKEYS:IF GS=** THEN 570</y> | | 1768 |
| 580 G=ASC(G\$) AND 95 | | 1189 |
| 590 IF G=78 THEN 660 | | 1131 |
| 600 IF G<>89 THEN 570 | | 1186 |
| 610 FOR K=1 TO J:K\$=STR\$(K):K\$=RIGHT\$(K\$, LEN(K\$)-1) | :: | 2996 |
| 620 PRINT "Enter Dir Record"K" ";:LINE INPUT M\$ 630 IF MS="" THEN 650 | | 3346 1124 |
| 640 M\$=K\$+") "+M\$+STR\$(A(K)):PRINT#2,M\$:PRINT M\$ | | 2738 |
| 650 NEXT | | 506 |
| 660 CLOSE:PRINT *Continue? <y n="">*</y> | | 2385 |
| 678 G\$=INKEY\$:IF G\$="" THEN 678 | | 1770 |
| 680 G=ASC(G\$) AND 95 690 IF G=89 THEN 20 ELSE END | :: | 1110 |
| 700 PRINT "If you wish to append another /KSM file, press <a> | | 4999 |
| 710 G\$=INKEY\$:IF G\$="" THEN 710 | | 1760 |
| 720 G=ASC(G\$) AND 95:IF G=13 THEN 710 | | 2089 |
| 730 IF G<>65 THEN 660 ELSE CLOSE 1 | :: | 2000 |
| 740 Q\$="A":GOSUB 400:FI\$=F\$+"/KSM"+D\$:GOSUB 360:GOTO 130 | ** | 3242 |
| | | End |

commands to install the filter:

SET *KM KSM/FLT file name/KSM FILTER *KI *KM

Interesting Combinations

To combine existing KSM files, use the DOS Append command or Add Strip's Append option.

Suppose you have three KSM files called A, B, and C/KSM on a disk in drive 1 and a RAM disk in drive 2. The following steps yield combined files, COM/FIL and COM/KSM, which add the character count and directory to the end of COM/KSM and let you edit COM/FIL.

First, type in and enter the following:

COPY A/KSM:1 TO COM/KSM:2

Run Add Strip from Basic, and answer the "Filname:d >" prompt with COM:2 (the extension is unnecessary). At the "<A>dd or <S>trip" prompt, press the A key; the program reads from COM/KSM:2 and writes COM/FIL:2.

Hold down the spacebar to advance through the messages and review the file. Press the enter key for a module count, and answer the "Append" prompt with "A" followed by the next file name, B:1. The message, "Reading from B/KSM:1 and writing to COM/FIL:2" will appear.

COM/FIL now contains two modules, and character counts appear for both. Proceed similarly with C/KSM. Answer the "Continue" prompt by pressing the Y key, and enter COM:2 for "Filname:d." Then strip COM/FIL:2 (press the S key) to yield COM/KSM:2.

Three character-count lines will appear at the end of the Strip option; after each, type in a name to produce a directory (Add Strip adds a line consisting of the module number, name, and character count).

The character count Add Strip creates is important if you want to replace one KSM data set with another. If the second data set is equal in length to or shorter than the first, the KSM installation allows the replacement; otherwise you have to reboot. Add Strip combines the counts with an identifying name in a simple directory.

Use the following DOS command to display the directory neatly at the bottom of the screen:

LIST COM/KSM

A typical directory might read:

1) Basic 207

2) DOS Cmds 189

3) Vendors 503

If you installed module 2 (DOS Cmds) first, you couldn't replace it with the 207-character Basic file; you could replace module 3, however, with module 1 or 2.

To install the Vendors KSM file in LDOS 5.1.x, you would type the following:

FILTER *KI KSM COM:d (N = 3

Since the default value of N is 1, typing the following:

FILTER *KI KSM COM:d

would install the Basic KSM file.

You can try an interesting trick in LDOS 5.1.x to move from the current KSM data set to any other set in COM/KSM. Set the Z key to call the following command:

FILTER *KI KSM COM: 1(N =

From now on, pressing control-Z and the module number moves you to the new module.

To switch back and forth between two KSM files, program the Z key of module 1 with the following:

FILTER *KI KSM(N = 2:

Do the same with the Z key in module 2, except for setting N equal to 1;. If you invoke KSM with the longer member of the two, pressing control-Z switches you to the other set (KSM interprets the semicolon as an embedded enter command).

These file-switching techniques are unavailable in TRSDOS 6.2 because of the complexity of the command structure for invoking KSM. To replace a KSM data set in TRSDOS 6.2, enter the following:

RESET *KI
RESET *KM
SET *KM KSM NEW/KSM (N = n)
FILTER *KI *KM

Contact James L. Hawes at 1781 Lafreniere St., New Orleans, LA 70122.

Specially Selected

by the Editors of 80 Micro...

The Best 1986!

The Best of 1986 - Model III:

HERE'S WHAT YOU WILL GET...

ow on disk and ready for action! A special vear-end collection of the very best programs published by 80 Micro in 1986. Business programs, utilities, graphics, and applications... they're the best programs from a whole year of the #1 magazine for Tandy users!

And as a special convenience, our tech editors have compiled separate Best of 1986 disks for the Model III and Model 4, each with its own on-disk documentation.

Commando - Build macros that let you set program parameters with a single command and customize DOS commands.

Trace - Trace and locate assembly language bugs.

Copykey - Copy text from one part of your screen to another in Basic and enter Basic keywords by pressing shifted letter keys.

Wildcard - Three wildcard utilities for copying, killing, and attributing files.

Easydata - Design a database with sorting capabilities.

Unpatch - Automatically reverses patches for removal.

Index - Set up a commented disk directory.

Precision - Calculate double precision mathematical results for an octet of basic math functions.

Microtab - Record and tabulate statistical data.

Makedata - Enter data statements automatically for fast entry of machine language code from Basic.

Crypt - Encrypt and decrypt your private text code.

Teaser - Create and solve long division puzzles.

Hamcode - Make your file recoverable with a matching parity check file.

The Best of 1986 - Model 4:

Sounder - Enhance your Model 4's sound capability.

Basic Data Base Management System - Customize your own database

Restored Art - Use this machine language subroutine to add graphic commands to Basic.

Helper - Create customized help files.

Extended Command Interpreter -Provide multiple commands on a single line in DOS and a history of the last ten command lines executed.

Timer - Measure your elapsed computer

Diskcat - Catalog up to 800 files in a master disk directory.

Framer - Add Get and Put to your Model 4 graphic commands.

Mark 4 - Keep track of school grade records.

Precision - Calculate double precision mathematical results for an octet of basic math functions.

Microtab - Record and tabulate statistical data.

Makedata - Enter data statements automatically for fast entry of machine language code from Basic.

Crypt - Encrypt and decrypt your private text code.

Teaser - Create and solve long division puzzles.

Hamcode - Make your file recoverable with a matching parity check file.

Send me The Best of 1986 disk(s) for just \$21.45 each! If I order both the Model III and Model 4 versions, I save \$5 off

the total price (2 disks for \$37.90)! ☐ Model III ■ Model 4

dual drive version single drive version version ☐ Payment Enclosed ☐ Visa ☐ AmEx ☐ MC

Exp. Date

State Zip Price includes postage and handling. Foreign airmail, please add \$1.90 each

Model III and Model 4 are registered trademarks of Radio Shack, a division of Tandy Corporation.

Mail to: Load 80, Elm Street, Peterborough, NH 03458

ith the holidays right around the corner, The Best of 1986 is just the thing to brighten up your favorite Tandy user's Christmas! Order today for Christmas giftgiving!

Return the coupon or attached order card today, or Call Toll Free

1-800-258-5473

In New Hampshire, dial 1-924-9471

IILD YOUR OWN IBM CLO

OR BUY ONE OF OURS COMPLETE FOR LESS THAN A TANDY 1000 AND GET REAL IBM COMPATIBILITY PLUS A ONE YEAR WARRANTY *8 SLOTS *ACCEPTS FULL SIZE CARDS (Not the puny Model 1000 type) *COMPLETE COMPATIBILITY *NO DMA FUNNY BUSINESS

Start with our high quality steel case with a flip-top that makes changing cards a snap. You won't void our warranty by opening the case. This is the foundation of your system. No cheap, flimsy plastic here. There are 8 slots and 7 of them accept both short and regular full length IBM add-on cards. You have room for up to 4 half-high drives. There is even a place for an additional fan. A speaker and all hardware are included. All you need is a Phillips screwdriver. 89



Now for the heart of your IBM clone: the Main Board. No cost has been spared in manufacturing this fully IBM compatible, 640K RAM (already installed on the main board), 8 slot Clone of the IBM XT. The latest technology has been applied such as an 8087

socket and DMA along with our ROM BIOS giving you compatibility that Tandy 1000 and 2000 owners dream about but will never have. The board fits the case perfectly. You merely plug in the power connector, hook up the speaker and install the rest of your

The Multi I/O card provides for 5 major functions—floppy disk drives (up to 4 DS/DD 360K drives); IBM parallel printer port; 2 serial (RS-232) ports, 1 populated, 2nd optional (\$10); Game port; Battery backup clock/calendar. Includes clock software and internal disk drive cable\$ 149





Add our 135W (twice IBM's) power supply for all the power you are likely to ever need. It has outputs for the main board plus up to 4 disk drives. The IBM-style side switch mates with our case \$ 99



Standard \$ 89



Keyboards are one area where nobody copied IBM. Many feel the standard IBM keyboard leaves a lot to be desired. We have the most popular aftermarket keyboards. The 5150 and the 5151 are capacitive types with the feel professionals demand. Both models offer lighted NumLock and Caps keys and the deluxe model has lighted Power and Cursor Pad keys along with a Reset key and a separate cursor and numeric keypad.

Want to go with a hard drive? How about a 20MB half-high, low-power hard disk drive? Our complete kit includes the drive, cables, controller and software. It fits right inside your Clone and you can forget the floppy. Boot directly from the hard disk. Future expansion is assured as the controller accepts a second hard drive whenever you are ready



The standard floppy disk controller is also available. It controls 2 internal and 2 external floppys like the Multi I/O card. This card comes with the internal 2-



IF YOU THINK THAT'S A GOOD DEAL. . . TRY THIS, WE'LL PUT IT TOGETHER FOR YOU

AND GIVE YOU A DISCOUNT ON TOP OF EVERYTHING ELSE. SPECIAL #3 \$ 1299 \$ 795

SPECIAL #1 Steel Flip-top Case 135W Power Supply 640K RAM Main Board 1 Half-high 360K Floppy Color Graphics Card Composite Monochrome Display 5150 Standard Keyboard DOS 2.11 and BASIC

SPECIAL #2 \$ 888 Steel Flip-top Case 135W Power Supply 640K RAM Main Board Multi I/O Card 1 Half-high 360K Floppy Color Graphics Card Composite Monochrome Display 5150 Standard Keyboard DOS 2.11 and BASIC

Steel Flip-top Case 135W Power Supply 640K RAM Main Board 20MB Hard Drive Multi I/O Card 1 Half-high 360K Floppy Composite Monochrome Color Graphics Card 5150 Standard Keyboard ne Display DOS 2 11 and BASIC

Two video boards are available. The color graphics video card has 3 outputs; RGB TTL; composite color; composite monochrome, plus a light pen port and a connector for an RF modulator. Standard IBM resolution of 320×200 four color graphics and 640×200 monochrome graphics\$ 99





Our monochrome graphics display card is Hercules compatible with a 720 x 348 TTL monochrome output. It runs Lotus 1-2-3 graphics and also has a parallel port \$ 129





In order to finally see what you are doing we offer 2 monochrome video displays. The TTL display is able to display the hi-res output (720 x 348) of the Hercules or compatible card. This 12" video display has a non-glare display. Green or amber \$ 110 The composite model is also able to display hi-res monochrome characters and graphics. Green or Amber with a 12" display \$ 99

Clone enol

Clone is a trademark of Aerocomp

TEL: 214-637-5400 TELEX: 882761 AEROCOMP FAX: 214-337-4981 2544 West Commerce Street P.O. Box 223957 Dallas, Texas 75212 Prices and specifications are subject to change without notice.

14 day money-back guarantee if you are not satisfied for any reason Must be complete and in original shipping carton with all documentation. Shipping charges are not included.

Add \$70 for air delivery (\$35 for ground) in the lower 48 IBM is a trademark of International Business Machines Tandy is a trademark of Tandy Corp. Lotus and 1-2-3 are trademarks of Lotus Development Corp.

800-527-0347 USA Hercules is a trademark of Hercules Computer Technology 800-442-1310 Texas 214-339-5104 Info

CALL TOLL FREE WITH YOUR ORDER

Copyright 1986 by Aerocomp. All rights reserved.

Deep-Six Your Directories

Rid your disks of unwanted subdirectories with just a few keystrokes.

The Tandy 1000 has several handy features, including the ability to manipulate files stored in subdirectories. I usually store a back-up copy of my working files in a subdirectory until I finish writing a section of code. After I've debugged the section, I copy the source files to the original root directory. This saves some disk swapping, and I don't end up with two duplicate disks.

A roadblock appears, however, when I finish writing and want to clean the disk. I can use MS-DOS's RMDIR (remove directory) command to delete a subdirectory entry from the root directory, but RMDIR won't delete a subdirectory that contains files. I first have to purge the directory with the Delete or Erase command.

My program, Delete Directory, lets you delete a subdirectory with files in it. Type the Program Listing into your editor/assembler and link it so that you have an executable file. If you have a subdirectory to delete, type DELDIR at the command prompt and press the enter key.

The utility prompts you for the name of the subdirectory you want removed. You can enter a subdirectory name with or without a drive specification. The program reads the subdirectory files, displays each file name it finds, and asks if you want to continue. Typing an N aborts the program and returns you to the MS-DOS command prompt. Typing a Y instructs the program to proceed with the deletion.

Reading Labels

The utility includes several assemblylanguage routines. First, a function call at the Begin label finds the current default drive and places the selected drive number (zero to 4) in the AL register. It then makes a set of comparisons to determine the drive number and stores the corresponding drive letter in the path-name buffer (Path1).

Function 09H of INT 21H displays the subdirectory-name prompt and holds it until the program finds a string (\$) delim-

System Requirements

Tandy 1000 MS-DOS Editor/assembler iter. The input buffer specifies a name of no more than eight characters. The program stores the number of bytes you enter at NAMD + 1 and converts the name to an ASCIIZ string.

Another function call at the BeginA label changes the current path to that of the sub-directory, enabling the program to search for file names stored there. If the program can't find the subdirectory, it displays an error message and returns to MS-DOS.

If the subdirectory exists, the program branches to the Showl label to search for the first occurrence of a file name. By specifying a file-control block (FCB) filled with question marks, the function call returns the first file name it finds.

The program displays the file name via the INT 10H function. It then uses the find-next-occurrence call at the Show3 label to search the rest of the subdirectory. When finished, it asks if you want to continue and uses the INT 16H function to check the response.

The deletion begins at the label Begin2, which again uses the directory-searching routines to load the FCB buffer with a file name. When the program has deleted all the files, it branches to the Done label and displays the message "All files have been deleted." The final portion of the program uses function call 3AH of INT 21H to remove the subdirectory entry from the root directory.

Write to Debble Cooper at 2466 W. 13th Ave., Vancouver, British Columbia V6K 2S8.

Program Listing. Delete Directory.

```
stacksg segment para stack
db 256 dup(0)
stacksg ends
datasg
                           para 'data'
              segment
                                                       ;maxm | bytes allowed ;actual | bytes entered
namd
              db
                                                       ;sub-directory filespec
;buffer for filenames found in sub-dir
;buffer for file to delete
                            9 dup(0)
128 dup(0)
0,'??????????
buffer
fcb
              db
                            8,'???????????' ;buffer for file to delete
25 dup(8) ;rest of it is here
'a:..',8

8dh,8ah,'No such Sub-Directory found by that name!',87,'$'

8dh,8ah,'Enter the name of the SUB-DIRECTORY to delete> ','$'

8dh,8ah,'All files have been deleted','$'

8dh,8ah,'This sub-directory contains the following files:','$'

8dh,8ah,8dh.8ah
pathl
              đb
              db
errl
msg1
msg2
              db
              db
msg4
              db
                            Ødh, Bah, Ødh, Bah
                             'Do you wish to proceed with the deletion process (Y/N) ?','$'
datasq
              ends
              segment para 'code'
proc far
start
                                                        :set
              push
                                                        ; up
                                                        return
              sub
                           ax,ax
              push
                           ax, datasq
                                                        dos
                           ds,ax
                                                       for data
              mov
                           es,ax ;for extra segment cs:codesg,ds:datasg,es:datasg,ss:stacksg
              assume
                                                       ;get current drive default ;call dos
                           ah,19h
21h
begin:
              mov
                           a1,00h
                                                       ;drive A?
;go if so
;drive B?
              cmp
              je
                           driva
              cmp
                           al, 81h
                                                       ;go if so
;drive C?
                           drivb
              je
              cmp
                           a1,82h
              je
cmp
                           drive
                                                       ;go if so
;drive D?
                                                       go if so
gelse no such drive
gshow its drive A
              je
jmp
                           drivd
                           error
driva.
                           al, 'a'
                          dirp
             jmp
                                                       ; and continue
                           al,'b'
dirp
al,'c'
                                                       ;show its drive B
;and continue
drivb:
             jmp
drive:
                                                       show its drive C
                           dirp
                                                       and continue
drivd:
                                                       show it drive D
                                                      ;point to root directory
;store the code for later
;prompt for sub-directory name now
dirp:
             mov
                           bx, offset pathl
                            [bx],al
             lea
             mov
                           ah, 89h
                                                       ; display function
```

Listing continued

```
Listing continued
                                               ; call dos
               int
                          21h
                          dx,offset namd ah,0ah
                                               ;point to input buffer ;line input function
               mov
               mov
                                               ;get sub-dir name from user ;now make it an
                          21h
               int
                         bl,namd+1
bh,0
               mov
                                               ;ASCIIZ string
               mov
                         [namd+bx+2],0 ;for it
bx,00h ;was a name entered?
               cmp
                         begina
dos
               jne
                                              ; continue if so
                          dos ;else exit the program dx,offset namd+2;point to sub-directory to go to
               imp
    begina:
                                              ; change current directory
                          ah, 3bh
               mov
                                              ;call dos
;go if everything is ok
;else error occurred
;contains files messages
;display function
;call dos
               int
                          21h
               inc
                         show
                          error
    show:
               lea
                         dx,msg3
ah,09h
               mov
               int
                          21h
                          dx, offset buffer; point to buffer
               mov
                                              ;set as DTA area
;call dos
;look for first occurence
               mov
                          ah, lah
                          21h
               int
                          dx, offset fcb
               mov
                                              ;search function
                          ah, 11h
               mov
                                              ; call dos
               int
                          21h
                                              ;did we find one?
                         al,al
               or
                                              ;abort to dos if not
;else display a c/r
                          show6
                         al,0dh
               mov
                          ah, Øeh
                                              display function; call bios
               int
                          10h
                                              ;get a linefeed too
;call bios
                          al, Øah
               int
                          10h
                          bx, offset buffer; point to filespec
               mov
                                              ;move up 1 place first
;this many bytes
               inc
                          bx
                          cx,11
               mov
                         al,[bx]
ah,@eh
                                              ;get the byte there ;display function
    show2:
               mov
               mov
                          10h
                                               ; call bios
                                               ;point to next
               inc
                          bx
                                               ;til filespec shown
               loop
                          show2
                         al,0dh
                                               ;get a c/r
               mov
                          ah,0eh
10h
                                               ;display function ;call bios
               int
                          al,0ah
10h
                                               ;get a linefeed ;call bios
               mov
               int
                          dx, offset buffer; point to buffer
    show3:
               mov
                                              ; set as DTA area
               mov
                          ah, lah
                          21h
                                               ; call dos
               int
                                              ;search next filespec
;search function
                          dx, offset fcb
               mov
                          ah,12h
               mov
                          21h
                                               ; call dos
               int
                                               ;did we find one?
                          al,al
               or
                          show5
                                               ;go continue if not
                                               ;else display this filespec too
                          show4
                jmp
                                               no files at all found!
proceed with deletion?
display function;
call dos
wait for a keypress
     show6:
               jmp
                          dx,msg4
ah,09h
     show5:
               lea
               mov
               int
                          21h
                          ah,00h
     inkey:
               mov
                          16h
                                               ; call bios
                          al,5fh
                                               ; make it uppercase
               and
               cmp
                                               ;yes we want to do it
               ie
                          dodel
                          al,'N'
                                               ;no abort the program
               cmp
                          node1
                                               ;go if so ;back if not valid
               je
jmp
                          inkey
     dodel:
                          begin2
                                               and continue deleting
                                               ;exit to dos then
     nodel:
               jmp
                          dos
     begin2:
                          dx, offset buffer; point to buffer
                                               ;set as DTA area
               mov
                          ah.lah
                          21h
                                               ; call dos
                int
                          dx,offset fcb
                                               ;search for first occurence of a file
               mov
                          ah,11h
                mov
                                               :search function
                int
                          21h
                                               ; call dos
                          al,al
                                               ;was a filename found?
;go if none found
                or
                          dx,offset fcb ;point to filename to delete
     delit:
               mov
                          ah,13h
21h
                mov
                                               ;delete function
                int
                                                ; call dos
                          dx, offset buffer; point to buffer
     nextfl:
               mov
               mov
                          ah, lah
                                               ;set as DTA area
;call dos
                          21h
                int
                          dx,offset fcb
ah,12h
21h
                                               ;search for next directory file ;search function
               mov
                int
                                               ; call dos
                          al,al
                                               ;was a filename found?
               or
               jnz
                                               ;exit if no more found in dir
;else delete this file
                          done
                          delit
                jmp
                          dx,msg2
ah,09h
                                               ;all files have been deleted
     done:
                                               display function; call dos
               mov
                int
                          21h
               lea
                          dx,pathl
ah,3bh
                                                ;go back to root directory now
                                               ; change directory function
               int
                          21h
                                                ; call dos
               mov
                          dx,offset namd+2; sub-directory to delete from root
                          ah, 3ah
21h
               mov
                                               ; remove a directory entry function
                int
                                               :call dos
               jnc
lea
                          dos
                                               ;go if successful
                          dx, errl
     error:
                                               ;error message - no such sub-dir
;display function
               int
                          21h
                                               ; call dos
                          ah, 4ch
21h
               mov
                                               terminate program
               int
               endp
     codesg
               ends
                          start
```

ENHANCE YOUR TANDY

The **Full House** will expand your Tandy 1000 to its **full** I/O and memory configuration for only \$315.

Features:

2 parallel ports (centronics) 2 serial ports (RS232) Real Time clock/calendar Memory, up to 512K DMA Controller

The Full House is actually a combination of two boards that can be joined into one. You have the option of buying either the I/O or memory section first and later combining the two without using an additional slot. Each can also be used separately.

Full House I/O \$170
Full House Memory (256K) \$130
Full House Memory (512K) \$165
Full House Combination (512K)
Shipping & Handling \$6

Dealer inquiries welcome.

Mastercharge/Visa accepted.

To order, in California call: 800 626-9541 ext. 1131

Elsewhere: 800 452-4445 ext. 1131

Call now to get the value and flexibility that **nobody else** offers.

SJS Engineering P.O. Box 998 Millbrae, CA 94030

Circle 297 on Reader Service card.

End

Easy Interpolation

Researchers analyzing scientific data can use this program to visualize the relationship of variables.

Pinding the relationship between two variables is the first aim of much scientific research. Expressing this relationship by means of a mathematical equation and then constructing a data curve is the next logical step. But even scientists who are proficient at math sometimes have difficulty determining which function will best interpolate points on a curve. To help solve this problem, I wrote Interpolate.

Interpolate asks you to enter pairs of data points (X,Y). It then computes seven types of equations—random, linear, exponential, logarithmic, sigmoid, quadratic, and normal—and determines which one best interpolates the data on a graph. Scientists analyzing the data can then use the computed formula to plot the values of Y when only the values of X are known.

Plotting a Course

Interpolate is written in Model 4 Disk Basic and runs without alteration on the Models 4, 4D, and 4P. It will also run on the Models I and III and on the Tandy 1000, 1200, and 3000 with minor modifications. I've listed all changes at the end of the article.

Type in the Basic code shown in the Program Listing and save it as Interpol/BAS. Then run it. The program asks you to enter data points (X,Y) one pair at a time. Y refers to the variable whose values you will later want to ascertain based on the values of X. Enter the data by typing the numbers at the prompts and pressing the enter key.

Be sure to enter the variables in the correct order. If you are a fast typist and have a slow machine, you might want to slow down to be sure of properly typing in the data. If you make a mistake while entering a data point, you can correct it by back-spacing. If you discover a mistake after you've pressed the enter key, press C and then the enter key to make the correction.



Model 4 (Models I/III and Tandy 1000/1200/3000 with changes) Basic

| type | Equation | Biological variables |
|----------------------------|--|--|
| Random | Y = A | Any condition in which Y is not de pendent on X. |
| Linear | Y = A + BX | Conduction velocity in myelinated nerve fibers as a function of diame ter. Oxygen consumption as a function of oxygen concentration (at low concentration levels) in vertebrates. |
| Exponential | Y = A × B* | Enzyme activity as a function of temperature. Metabolism as a func- tion of ambient temperature in ectotherms. |
| Logarithmic | Y=A×X° | Metabolic rate as a function of body mass in vertebrates. Heart rate as a function of body mass in mammals. |
| Sigmoid | $Y = A + B \times \tanh \frac{X - M}{M/4}$ | Oxygen-hemoglobin dissociation curve. Survival to heat stress as a function of acclimation. |
| Quadratic | $Y = A + BX + CX^2$ | Work performed by a muscle as a function of force requirement. Firing rate of thermoreceptors as a function of temperature. |
| Normal | $Y = A \times e^{\frac{-(X-M)^2}{2V}}$ | Distribution of IQ scores, body weight, height, and so forth in a human population. |
| Note: M = mean tanh x = | n V=variance e=2.7182 $\frac{e^x - e^{-x}}{e^x + e^{-x}}$ | 28 |

To tell the computer that you've finished entering data, press E and then the enter key. Scroll-protected instructions for correcting mistakes and ending data entry appear at the top of the screen.

biological variables.

Table 1 lists the seven equations computed by the program and examples of biological variables. Interpolate uses a different process to compute each equation type. The random function implies independence between the variables X and Y; it serves as a control procedure only. The linear and quadratic interpolations are computed according to the principle of least-squares.

The logarithmic (also called "power function") and exponential interpolations


are also computed according to the principle of least-squares, after linearization through logarithmic transformation. If X or Y is a negative or null value, the program skips these two functions, since logarithms of negative values do not exist. The sigmoid and normal interpolations are computed with empirical formulas based on the hyperbolic tangent and the normal probability curve, respectively.

After calculating all equations, the program uses the values of the independent variable (values on the X axis) to estimate sets of values for the dependent variable (values on the Y axis). It then compares the estimated Y values with the actual ones by performing a chi-square (χ^2) test.

Tandy is Dandy

...until you want MORE!

USER INSTALLABLE BOARDS FOR TANDY 1000/3000



MULTIFUNCTION

Model 1000 provides DMA and an additional 512K of memory bringing your 128K Tandy 1000 to 640K, serial port, RAM disk and print spool software. Clock calendar is optional.

2008 512K-\$249

Model 1000SX additional 256K of memory, bringing your 384K Tandy 1000SX to 640K, serial port, RAM disk and print spool software.

Clock calendar with 20 year battery is optional.

2027 256K-\$199

Model 1000SX, 1000EX and 3000 one serial and one parallel port. Second serial port and clock calendar with 20 year battery are optional.

2028 1 serial for Model 1000SX + 1000EX-\$99

2029 1 serial for Model 3000HL-\$149

2030 2nd serial - \$49

Dr. Dr. Zucker

2031 2nd serial-\$79

VIDEO PRODUCTS AVAILABLE TOO!
JUST CALL AND ASK. Offer Expires March 31, 1987



ZUCKERBOARD

atb

235 Santa Ana Court • Sunnyvale, CA 94086 • (408) 720-1942 • CA (800) 654-2212 • US (800) 222-4920

ZUCKERBOARD is a registered trademark of Advanced Transducer Devices Inc.

Tandy 1000/3000 are Trademarks of Radio Shack, a Division of Tandy Corporation.

A chi-square test tells how well actual data points adhere to, or resemble, estimated data points and vice versa. A strict mathematician would not recommend this application of the chi-square test. For the purposes of this program, however, the test is effective and provides results with a level of accuracy appropriate for most work in the biological sciences.

When it completes the chi-square test, Interpolate selects the equation that generates new data adhering most closely to the actual data. It displays the name and equation for each of the seven functions on screen and prints the one that best fits the data at the bottom of the list.

A Fit Example

For a better understanding of what I mean by fitting the data, examine Table 2, which gives quality ratings (on a scale from zero to 10) of programs on a hypothetical cable TV station over a 10-month period. If you run Interpolate using the data, you'll find that the ratings are an exponential function of time (see Figure). You could estimate the quality of entertainment in the 12th month by substituting 12 for X in the equation: $3 \times 1.1^{12} = 9.4$.

If you use an exponential equation to find the quality of entertainment in the 10th month (3×1.1^{10}) , you'll obtain a result of 7.8, which adheres to the real data. Any of the other equations will describe the real data less accurately. The linear equation, for example, will indicate a rating of 7.5 in the 10th month. The best fit is not necessarily a good fit. As a rule, the more data points you provide, the more precise the interpolation will be.

In addition to its applications in the life sciences, Interpolate can also be used in such fields as business and the social sciences. A stock analyst, for example, can use it to predict trends on Wall Street.

The Sum of Its Parts

Interpolate comprises five sections of code. For the sake of clarity, I've declared all variables and functions at the beginning (lines 60–190). Some of these declarations are not necessary; if you want, you can omit lines 150–180. The dimension (DIM) statement in line 140 determines the maximum number of data pairs the program will accept (currently, 50 pairs). You can increase this number if your system provides you with enough RAM (the printed version of Interpolate requires less than 5K for program lines and less than 1K for variable storage).

The second part of the program is the data-entry section (lines 200–390), which is followed by a calculations section (lines 400–480). The fourth part (lines 490–1000) calculates the coefficients for each equation. The last section (lines 1010–1320) contains subroutines and Data statements.

You can easily modify Interpolate to run

| Month | Grade |
|-------|-------|
| 1 | 3.3 |
| 2 | 3.6 |
| 3 | 4.0 |
| 4 | 4.4 |
| 5 | 4.8 |
| 6 | 5.3 |
| 7 | 5.8 |
| 8 | 6.4 |
| 9 | 7.1 |
| 10 | 7.8 |

Table 2. Quality ratings of programs on a hypothetical cable TV channel.

on most Tandy computers. To install it on the Models I and III, make the following changes.

- •Substitute an open bracket ([) or up arrow (†) for the caret (*) in lines 120, 440, 450, 460, 700, 790, 830, 850, 890, 910, 1070, 1090, 1100, 1110, and 1130.
- Delete lines 1160 and 1280-1310.
- Change line 50 to read:
 50 CLEAR 1000

function of time.

- Change line 210 (Model III only) to read: 210 POKE 16916.4
- Delete lines 210 and 510 (Model I only).
- Change line 510 (Model III only) to read:

510 POKE 16916.0

Change line 980 to read: 980 PRINT ">> BEST FIT: ";Z;" <<"

Tandy MS-DOS Changes

Since Model 4 Disk Basic is almost identical to IBM Basic, the program is compatible with the Tandy 1000, 1200, and 3000. To preserve the program's scroll-protection feature, however, you should make the following modifications.

- Delete lines 210 and 1280–1310.
- Insert line 265 as follows:

265 VIEW PRINT 5 TO 24

Change line 510 to read:

510 VIEW PRINT

You can write to Roberto Refinetti at the Instituto de Psicologia, Universidade de Sao Paulo, 05508 Sao Paulo, SP, Brazil.

```
RANDOM
Y = 5.25

LINEAR
Y = 2.52667 + .495151*X

QUADRATIC
Y = 3.87667 + .228149*X + .8258882*X^2

SIGMOID
Y = 5.25 + 2.25 * TANH((X - 5.5)/1.375)

NORMAL
Y = 7.8*EXP(-(X- 5.5)^2/6.5222)

EXPONENTIAL
Y = 2.98984 * 1.18832^X

LOGARITHMIC
Y = 2.86923 * X^ .375191

>> BEST PIT: EXPONENTIAL <</p>
PRESS <ENTER> TO RUN AGAIN...

Figure. When you run Interpolate, you find that ratings are an exponential
```

```
Program Listing. Interpol/BAS. (See p. 116 for information on using the
checksums in this listing.)
  INTERPOL
  30 .
     BY R. REFINETTI, 1986
                                                                                   99
188
  50 CLEAR
60 'VARIABLE DECLARATIONS ......
                                                                                   492
182
  70 DEFSNG A-F : DEFSNG O-Y
80 DEFINT G-N
                                                                                  1592
                                                                                   884
  90 DEFSTR Z
                                                                                   715
  98 DEFSTR 2

188 DEF FN FT(A) = (EXP(A) - EXP(-A))/(EXP(A) + EXP(-A))

118 DEF FN FL(A) = LOG(A) * .434295

128 DEF FN FV(A,B,C) = (A-B^2/N)/(N-2)/SQR(N)

138 DIM CH(7) : DIM B(3,4)

148 DIM DA(2,158)

158 DIM N,X1,X2,X3,X4
                                                                                  2876
                                                                                  1725
2461
                                                                                  1371
                                                                                   889
                                                                                  1248
  160 DIM Y1, YX, XY, AM, VA
170 DIM YM, A, X, Y, R, S
180 DIM G, H, I, J, K, L, M : DIM Z, ZA
190 R=10800 : S=-10800
                                                                                  1394
                                                                                  1227
                                                                                  1878
                                                                                  1122
  2265
                                                                                    486
  238 PRINT "* * * * * * * * * INTERPOLATIONS * * * * * * * * *
                                                                                  3157
  3648
3787
                                                                                  2625
                                                                                  2861
  280 PRINT N; : LINE INPUT " X: ";Z
                                                                          Listing continued
```



<u>SafeSkîn</u>...

KEYBOARD PROTECTOR

Finally! A keyboard cover that remains in place during use!

SafeSkin prevents damage from liquid spills, dust, ashes, paper clips, staples, etc. This custom fit cover is made of ultra-thin, ultra-tough, clear flexible plastic, molded to fit every key and contour, allowing normal key response and feel. Available for the Model 100, Tandy 1000/2000, Model 3 & 4, IBM-PC, AT, Apple, DEC, Wyse and many others. Send \$29.95, Check or M.O., Visa & MC include expiration date. Specify computer type. Dealer inquiries invited. Free brochure available.

Merritt Computer Products, Inc. 2925 LBJ Fwy., Suite 180 Dallas, Texas 75234 (214) 339-0753

Circle 259 on Reader Service card.

DeskHelp™mlocks DeskMate™

CREATE... PLUS.. •MAIL MERGE •100% ML. FAST DIRECT MAIL WINDOWS •FORM LETTERS INDEXING .LABELS •EASY TO LEARN •EASY TO USE .CHECKS •CUSTOM FORMS •MANUAL RECORD SELECTION COLLECTION LETTERS .TEYT FILTED CUSTOMIZE ◆ROLODEX** CARDS OUTPUT TO DISK •PRINTER CODES **•ERROR CHECKING**

Now you can with DeskHelp!

DeskHelp was written especially for you, the DeskMate owner, by Bobby Ballard, nationally known DeskMate expert.



ATMOSPHERES Dept. #4 1207 Eighth Avenue Brooklyn, NY 11215 718-788-6799

Include \$3.00 S/H, NYS residents add tax.

DeskMate is a trademark of Tandy Corp. Requires DOS 2.xx or higher and 384K. DeskHelp is a trademark of Almospheres.

Due to popular demand, Almospheres is extending it's introductory ofter for the best DeskMate add-on software available. Until the end of April, send \$49.95 plus \$3.00 S.H to: Atmospheres, 1207 Eight Ave., Dept. #4, Brooklyn, NY 11215.

SAVE A BUNDLE

WITH ONE OF MONTE'S BUNDLES

These special bundles are ready for you to save a bundle of money. CP/M software is actually preferred because of the vast amount of programs available. The programs in these bundles have been optimized to run on the Model 4-4D-4P. For example, we have memory-mapped WordStar and it runs circles around the standard version others sell. We also added printer drivers for the Radio Shack Daisywheel II, DMP-2100 and most other Radio Shack Printers as well. You have read the reviews and know that our CP/M is the best for the Model 4. Your Models 4 and our CP/M form an unbeatable combination. Send for our free public domain software catalog and see for yourself.



Save a Bundle

on these books and disks.

Take advantage of our volume discounts. Buy any three items from this list and deduct \$5 from your total order. Buy four and deduct \$10. Buy five...deduct \$15. Buy six...deduct \$20 etc. Please add \$1 for each book for shipping.



TRS-80 Disk & Other Mysteries. The "How To" book of data recovery for the TRS-80 Model 1 disk operating system. 128 pages. Retail \$22.50. NOW \$18

Microsoft BASIC Decoded & Other Mysteries. The complete guide to Level II and BASIC. 312 pages. Retail \$29.95. NOW \$24

The Custom TRS-80 & Other Mysteries. The complete guide to customizing TRS-80 hardware and software. 336 pages. Retail \$29.95. NOW \$24

BASIC Faster & Better & Other Mysteries. The complete guide to BASIC programming tricks and techniques. 290 pages. Retail \$29.95. NOW \$24

BASIC Faster & Better Library Disk. Contains 121 functions, subroulines and user routines. Search, merge, compare and listing routines plus array handlers. BASIC overlays and video drivers. BFBLIB. Retail \$19.95.

BASIC Faster & Better Demonstration disk. Contains 32 demos of the Library Disk contents above. BFBDEM. Retail \$19.95 NOW \$16

BASIC Disk I/O Faster & Better & Other Mysteries. Programming tips and techniques to store/retrieve data from disk. 432 pages. Retail \$29.95. NOW \$24

BASIC Disk I/O Faster & Better Demonstration Disk. All of the major demo programs and library of disk I/O subroutines in 25 BASIC programs. Random, indexed, sequential and treesam file handlers included. DFBLOAD. Retail \$29.95. NOW \$24

Machine Language Disk I/O & Other Mysteries. A guide to machine language disk I/O for the TRS-80. 288 pages. Retail \$29.95. NOW \$24

TRSDOS 2.3 Decoded & Other Mysteries. Detailed explanation of the Model 1 disk operating system. 298 pages. Retail \$29.95. NOW \$24

How to do it on the TRS-80. A complete applications guide to the TRS-80 Model 1, 2, 3, 4, 100 and Color Computer. 352 Pages. Retail \$29.95. NOW \$19

The Custom Apple & Other Mysteries. Who cares? Retail \$29.96. NOW \$19

WordStar Star Index MailMerge ReportStar SpellStar CalcStar Montezuma Micro CP/M

DataStar

MS-DOS BUSINESS SOFTWARE

| Ability | | | | | | | \$ 62 |
|--|--------|-------|-------|--------|------|-------|-------|
| Ability | | | • | | | | 279 |
| Accounting Partner II | | | | | | | 699 |
| Rodand Turbo Lighting | | | • | | - | | 53 |
| Borland Turbo Lighting BPI AP/AR/GL/Payroll | | | • | | | - | 310 |
| BPI Inventory | | | • • | | • • | | 477 |
| BPI Inventory Carbon Copy | 333 | | * - | | • • | Ų. | 128 |
| Corporators | | | • • | 4.4 | | | 62 |
| Cornerstone | char | 115 | * | | 10 | | 112 |
| Crosstalk 16 | SI ICI | | | | | 4.7 | 90 |
| DAC Easy Accounting | | | | * * | | | 30 |
| DAC Easy Accounting DAC Easy Accounting | Tide | | * - | | | | 14 |
| DAC Easy Mate | TUIC | | * * | 4.7 | | 11 | 24 |
| DAC Easy Payroll | | | * * | * * | | | 20 |
| DAC Easy Mate DAC Easy Payroll DAC Easy Payroll Tuto | | 1.1. | | d. b | 0.0 | • . • | 14 |
| DAC Easy Port | , , , | 10. | | | | 13 | 10 |
| DAC Easy Port DAC Easy Word | | | | 4. 1- | | 0.0 | 20 |
| dBase II | | | ** | | | * * | 240 |
| | | | | 4. 1- | | | 200 |
| dBase III Plus | | 117 | * * * | | * * | 7.7 | 212 |
| Dollars & Sense | | | | | | | 100 |
| EGA Paint | | | | | • • | 7.7 | . 109 |
| EGA Paint | | | • • | | 4.0 | | 460 |
| Framework II | | | | 4.5 | | | .409 |
| Freelance Generic CAD 2.0 | 577 | 117 | 7.7 | 7.7 | • • | 2.3 | .213 |
| Lotus 1-2-3, 2.01 | | | | | | . , | 210 |
| Lotus 1-2-3, Use Twin | | 22.5 | | | 1.1 | - | .319 |
| Lotus 1-2-3, Use 1Win | *** | | | | | | 54 |
| Managing The Market Managing Your Money | 20 | 100 | | ** | 1 | 7.7 | 69 |
| Managing four Money | 3.0 | | - 1 | 6.4 | 4 4 | | 119 |
| Microsoft Multiplan Microsoft Word/Spell 3 | | | | | * * | | 260 |
| Microsoft Project | | | | e - hr | | | 209 |
| | | | | | | | |
| Mirror | 17.7 | | | | | | 220 |
| Newsroom | | | ¥ 0 | + - | - 0 | | 27 |
| Paradox | | 100 | * * | * * | • • | * | 445 |
| Print Shop | | | | + | | | 27 |
| PFS: 1st Choice | | | ** | | | 7.7 | |
| PFS:File | | | | | | | |
| PFS:Graph | | | | | | | |
| PFS:Report | | | ** | - | | | 79 |
| DEC-Dro Write | | | | | | | 110 |
| ProDesign II | | 111 | | 1. | | | 165 |
| O & A | | | * * | | | | 235 |
| B-Rase 5000 1.01 | | | | | | | 269 |
| ProDesign II Q & A R:Base 5000 1.01 R:Base Extended Rep | ort V | Vrite | | | | • • • | 85 |
| R:Base System V | ٠ | | | * | | | 399 |
| Reflex: The Analyst | | | • | | | | 53 |
| Reflex Workshop | | | ** | | | | 36 |
| Sidekick | | | | | | N. | 49 |
| Sidekick Smart Software System | n | | | | | | 432 |
| SuperCalc 4 | | | 90 | 10 | | 11 | 295 |
| Superkey | | | | | ,,,, | | 37 |
| Timeline Project Mana | ger | | | | | 1 | 269 |
| Twin, Lotus 1-2-3 Clor | 10 | | | | | | . 54 |
| VP Info | | | | | | | 55 |
| VP Planner | | | | | | | 55 |
| VP Planner Webster New World Write World Pedect 4.2 | ter | 1 | | * * | | * * | 75 |
| Word Perfect 4.2 | | | | ** | | | 209 |
| Word Perfect Library | | | + + | | | 4.4 | 61 |
| Word Perfect Library WordStar 2000 Plus 1 | 01 | | | 1 | | | 269 |
| WordStar 3.31 | | | | | | | 189 |
| | | | * * | | | * * | |

WordStar ReportStar MailMerge CalcStar SpellStar dBase II Star Index Turbo Pascal Montezuma Micro CP/M DataStar

MS-DOS LANGUAGES/ UTILITIES

| Bourbaki "1 Dir" \$ 57 |
|-------------------------------|
| Clipper |
| Copy II PC |
| Copy II PC Option Board 80 |
| Crosstalk 16 |
| Disk Optimiser |
| Fastback |
| Fontasy 2.0 |
| Homebase 2.0 |
| Microsoft C Compiler 4.0 |
| Microsoft Macro Assembler |
| Microsoft Windows 1.03 63 |
| Microsoft QuickBASIC Compiler |
| Norton Commander |
| Norton Utilities 3.1 |
| Sidekick |
| Sideways 3.1 |
| Smartcom II |
| Smart Notes |
| Superkey |
| SQZ. 59 |
| Turbo Database Toolbox |
| Turbo Editor Toolbox |
| Turbo Gameworks |
| Turbo Graphics Toolbox30 |
| Turbo Lightning |
| Turbo Pascal w/8087 & BCD |
| Turbo Prolog |
| |
| Turbo Tutor |
| Word Perfect Library |
| Word Wizard |

MS-DOS RECREATIONAL SOFWARE

| Certificate Maker | Ξ. | | | | | | | | | | | | | | | | |
|---------------------------------------|-----|----|-----|----|-----|----|----|----|---|---|---|---|---|---|----|---|-----|
| Championship G | olf | | | à | | | | | ï | , | ÷ | , | | • | | | .3 |
| F-15 Strike Eagle | | ٠ | | | | , | 4 | | | | | þ | ٠ | ٠ | | | . 2 |
| Gato | | 9 | | | | ÷ | ٠ | | | - | n | , | , | 7 | ÷ | | . 2 |
| Hitchikers Guide | to | t | he | | Gi | 3Å | 3) | κy | - | H | | ÷ | , | | ė | | . 2 |
| Jet Kareteka | | | | | | | | | | | | | | ۰ | | | . 3 |
| | | | | | | | | | | | | | | | | | |
| Kings Quest | - | | | | | | | | | | | | , | ÷ | į. | | .3 |
| Leather Goddess | | | | | | | | | | | | | | | | | |
| Microsoft Flight S NFL Challenge . | Sin | nu | lat | lo | ٢. | | | | | | | | | | ċ | | 3 |
| NFL Challenge . | | | 7 | | | | 1 | | | - | 2 | | | | | | . 5 |
| Sargon III | | | | | | | | | | Ü | è | | | ŝ | ŀ | | 2 |
| Silent Service | | | | | | | | | | | | | | | | | 2 |
| Toy Shop | | | | | | í | | | 1 | ř | 1 | Ī | Ĵ | 1 | 1 | | 3 |
| Wizardry | | | | | | 1 | ١ | | | | ۰ | + | , | ۰ | ۰ | | 3 |
| Trizardiy | | 4 | | | * * | * | * | * | | * | ٠ | * | ٠ | * | *: | - | |

MS-DOS HOME SOFTWARE

| Bank Street Writer | | | | ٠, | | | | | , | | | | , | | \$ | 51 |
|---------------------|----|----|---|----|---|-----|----|-----|---|----|---|---|---|---|----|-----|
| Certificate Maker | | | | | | | | | | | | | | | | |
| Dollars and \$ense | | | , | + | , | . 4 | 14 | , | | | | + | | : | , | 115 |
| Micro Cookbook | | | | 'n | | , | 1 | | | į, | ÷ | ī | | | i | .29 |
| Managing Your Mor | ne | y | | | | | | 2 | | | | | | | | 113 |
| Newsroom | | ĺ, | | | | | į, | , | | | | ÷ | | | , | .35 |
| Print Shop | | | | S | è | | è | ij, | | è | | ï | ļ | | | .38 |
| Print Shop Graphics | | | | | | | | | | | | | | | | |

MS-DOS EDUCATIONAL SOFTWARE

| Mastertype . | | , | | ÷ | | 4 | | × | ٠ | ٠ | 4 | + | , | ٠ | | v | v | , | · | | \$ | 2 |
|--------------|---|----|----|----|---|---|---|---|---|---|---|---|---|---|---|---|----|---|----|---|----|---|
| Math Blaster | | | į, | Ġ. | ú | | | | | | | + | | | | | | ÷ | į | į | | 2 |
| Mind Prober | | | | | | | | | | | | | | | | | | ì | i | i | , | 3 |
| Spell It! | | | | | | | , | , | , | , | | | , | , | , | | , | į | į, | , | | 2 |
| Typing Tutor | Ш | ů, | | | ÷ | ٠ | á | v | į | ü | | | | | ů | | ļ, | | | , | | 3 |
| Word Attack | | | | | | | | | ٠ | | | | ė | | | | | , | , | | | 2 |

L TOLL FREE! 800-527-0347 800-442-1310 (USA) (Texas)

* For orders over \$100

Everex Internal 1200 w/software Hayes 300 external 149 Hayes 1200 w/SmartComm Hayes 1200B w/SmartComm 399 Hayes 2400 Hayes 2400B w/SmartComm 599

RODENTS

| Microsoft Bus Mouse wisftwr | \$ 115 |
|--------------------------------|--------|
| Microsoft Serial Mouse w/sftwr | 135 |
| Mouse Systems Mouse w/sftwr | 120 |
| C&H Mach III Joystick, each | 36 |
| TAC10 Joystick | 21 |
| Willard/Ben Combo w/friends | CALL |

HARD DRIVES

| 20mb 65ms | ST225 kit complete | e \$ 389 |
|-----------|--------------------|----------|
| 30mb 65ms | ST238 kit complete | e 469 |
| 30mb 40ms | ST4038 bare drive | 579 |

MONITORS

| Mitsubishi 6920 1024 x 1024 | 2 | 1899 |
|----------------------------------|---|------|
| NEC Multisync 800 x 560 | | .599 |
| Amdek 722 EGA 649 x 350 | | .529 |
| Mitsubishi 1410 EGA | | .439 |
| Mitsubishi 1409 RGB | | .319 |
| Magnavox RGB 640 x 200 | | .299 |
| NAP TTL 1000 x 350 Amber/Green . | | .110 |

PRINTERS

| Citizen 120D 120cps NLQ, col | 9 |
|---------------------------------------|---|
| Citizen MSP-15 160cps NLQ, 32 col 39 | 9 |
| Citizen MSP-20, 200cps NLQ, 80 col 34 | 5 |
| Citizen Premier 35DW, w/tractor | 9 |
| Toshiba 321 216cps, NLQ, 80 col 539 | 9 |
| Toshiba 341 216cps, NLQ, 132 col765 | Э |
| C. Itoh 3520 350cps NLQ, 132 col 1198 | 5 |
| Canon LBP-8A1 Laser | 5 |
| Canon Laser Toner kit | 9 |
| | |

ADD-ONs MEMORY & UPGRADES

| OI GITADES | |
|--------------------------------|--------|
| Hercules Graphics plus | \$ 199 |
| Hercules Graphics plus | 399 |
| Clone EGA Plus | 249 |
| Hercules Compatible Graphics | |
| Color Graphics, 3-output | - 60 |
| Color Graphics, 3-output | 09 |
| 16K RAM, 200nsec, 8 chips | 9 |
| 64K RAM, 150/200nsec, 8 chips | 16 |
| Model 4 128K RAM w/PALchip | 26 |
| 64K RAM set of 9 chips | |
| | |
| 256K RAM set of 9 chips | |
| 8087 Numeric coprocessor, std | 129 |
| 8087 Numeric coprocessor, fast | 169 |
| 80287 Numeric cooroc std | 199 |
| 80287 Numeric coproc. std | 339 |
| NEC V20 Wonder Chip, 5mHz | 15 |
| | |
| NEC V20 Wonder Chip, 8mHz | 23 |
| Model 1 RS-232 Kit complete | 89 |
| Model 3/4 RS-232 Kit complete | |
| Model 3/4 Internal Drive kit | |
| MUDGE OF INIGINAL DIVE NE | 103 |

TRS-80 SOFTWARE AND BOOKS

| Modem 80 Mod 1/3 Com Pkg \$ 33 |
|--------------------------------------|
| Super Utility Plus 3.2 M1/3/4 |
| Super Utility Plus M4-4P/D only 49 |
| SuperCROSS/XT Specify M1/3/4 |
| Conv 3-PC M3 BASIC to PC |
| Conv 4-PC M4 BASIC to PC |
| TRS-80 Beginners Guide FREE |
| Inside Level II (a rare find) |
| TRS-80 Model 4/4P Tech Manual |
| TRS-80 Model 1000 Tech Manual |
| Using Super Utility Plus 3.x |
| See more books on the opposite page. |

BOOKS & MANUALS

| IBM BASIC Faster & Better \$ 22 |
|-----------------------------------|
| IBM BASIC Disk for above |
| IBM BASIC Manual 3rd ed |
| Running MS-DOS 2nd ed |
| Running MS-DOS Advanced |
| Using Wordperfect 4.1 |
| Nortons Programmer's Guide |
| See opposite page for more books. |

CP/M SOFTWARE

| dBase II | | | | œ | | | | - 1 | | \$ | 38 |
|-----------------------|------|----|----|----|----|---|----|-----|----|----|------|
| WordStar Professional | | | | | | | | | | | |
| ReportStar | | ٠. | | | | | | | | | . 15 |
| DataStar | | | | | | | i | | | | .17 |
| CalcStar | | | ٠. | | | | | | | | 9 |
| Multiplan | | | | | | | | | | | . 15 |
| Out-Think | | | | | | | | | | | . 4 |
| Mex Plus | | 1 | | | | | _ | | | | 5 |
| Mex Plus w/REO & T | EM | ١. | × | g. | | | 3 | | | | 9 |
| Rembrandt | | | | | | | | | | | 3 |
| Supercalc II | 53 | | | | | | Ē | | | | 19 |
| Turbo Pascal | | | | | | | | | | | |
| Turbo Tutor | 33 | | 30 | S | | | | | | | 2 |
| Turbo Database Toolb | ŵ | | - | 1 | | | • | | | | 3 |
| Turbo Holiday Pak (a | how | 10 | 3 | ı. | | | | | | | a |
| Twist & Shout | | | | | | | | | | | |
| All of the above Cf | 2/1 | | - | ċ | - | | | | 4 | 1 | |
| | | | | | | | | | | | |
| able in various 51/4 | - 1 | 10 | m | a | ts | 8 | 35 | 3 | W | е | l a |
| 8" standard CP/M | for | m | at | | P | A | a | C | • | 21 | nec |
| ify format and inc | | | | | | | | | | | |
| | JILI | ut | , | Φ | 11 | 9 | 1 | × | 31 | | uisi |
| additional. | | | | | | | | | | | |

CARLES

| CADLES | |
|---------------------------------|------|
| TRS-80 Printer cable 26-1401 | \$ 9 |
| IBM Parallel Printer cable 10' | 19 |
| Standard IBM 25 pin RS232 10' | 20 |
| Std TRS-80 25 pin RS232 10' | 20 |
| Printer A/B Switch Box Cable 6' | 20 |
| Gender Changer, Spec M/M F/F | 9 |

ACCESSORIES

| C & H Mach III Joysticks, ea \$ 3 | 4 |
|-------------------------------------|---|
| Sony 2D disks, box of 10 | |
| | 8 |
| Disk Storage Box wflock hlds 100 | 6 |
| Keyboard Extender Cable, 6' | 0 |
| TTL Monitor Extender Cable 6'1 | 0 |
| Tilt and Swivel Monitor Stand | 9 |
| Vert CPU Stand PC/XT/CLONE | 5 |
| 2-position Parallel Printer Switch3 | 9 |
| 4-position Parallel Printer Switch | 9 |
| 2-position RS-232 Switch | 9 |
| 4-position RS-232 Switch | |
| Standby Pwr Sup. 300W/20 min | 9 |

BUY FROM US RIGHT NOW

GOOD AS GOLD WARRANTY

GOOD AS GOLD WARRANTY
We want you to be happy with your purchase.
All items we offer carry the manufacturers' warranty and any problem you might have in service will be handled by his service organization. Please call us should you have any difficulty in obtaining service. Your satisfaction is our goal and we back it up with a 30 day money-back guarantee (except software). We will be happy to mail you a copy of the complete warranty details on request.



2544 W. Commerce Street P.O. Box 224767 Dallas, Texas 75222-4767

Telephone: 214-631-7900 Facsimile: 214-634-8303 Copyright 1987 by Montezuma Micro.

Routine Plays

Adding these subroutines to your data-base program will save time and memory.

ou've just input a large data file, which contains the names of over 1,000 cities under one field category. As you prepare to print out the file, you have the nagging suspicion that you misspelled "Seattle." To find the mistake, you have no choice but to go back and examine every entry of that city's name.

Sound familiar? Correcting input errors is a common and universally disliked chore among computer operators. To remove this curse, I've written Tally and Sweep, two routines that find and replace errors in data files. Both routines are easy to enter and use. Type in the Basic code in Program Listings 1 and 2 and save the routines under the file names Tally/BAS and Sweep/BAS, respectively.

Sweeping Reforms

Run Tally whenever you want to check a data file for errors. You will have to change the file name in line 100 for every new data file that you want to check. Similarly, change the Field statement in line 110 so that it corresponds to the Field statement of your file. Then specify which of these fields you want to search by changing the CI\$ variable in line 150.

When called from Basic, Tally searches the disks in your system's drives for the file name you specified. When it locates the file, the routine searches through the specified field, tabulates entries with the same spelling, and displays them.

Say, for example, you search an address field containing city names for a possible misspelling of "Seattle." If the file contains 10 entries, five of which are "Seattle," three of which are "Spokane," two of which are "Olympia," and one of which is "Seatle," Tally will display the following:

| Seattle | 5 |
|---------|---|
| Spokane | 2 |
| Olympia | 2 |
| Seatle | 1 |



System Requirements

All systems Disk Basic Program Listing 1. Tally/BAS. See p. 116 for information on using the checksums in Listings 1-3. 10 OPEN "D",1,"FILESPEC"
20 FIELD 1,20 AS NA\$,20 AS AD\$,20 AS CI\$,2 AS ST\$,5 AS ZI\$.
30 FOR K=1 TO LOF(1)
40 GET 1,K
50 FOR K9=1 TO 2000 3178 1161 556 1859 2986 IF G\$(K9)=CI\$ THEN G(K9)=G(K9)+1:K9=2000:GOTO 80
IF G\$(K9)="" THEN G\$(K9)=CI\$:G(K9)=1:K9=2000:GOTO 80 3887 455 888 98 NEXT: CLOSE 188 FOR K9=1 TO 2888 118 IF G(K9)=8 THEN K9=2888:GOTO 138 2851 128 PRINT G\$(K9);G(K9) 499 End Program Listing 2. Sweep/BAS. 10 LINE INPUT "Wrong spelling ";WR\$
20 LINE INPUT "Correct spelling ";CR\$
30 OPEN "D",1,"FILESPEC"
40 FIELD 1,20 AS NA\$,20 AS AD\$,20 AS CI\$,2 AS ST\$,5 AS ZI\$
50 FOR K=1 TO LOF(1)
60 GET 1,K 2858 1397 3172 1163 70 IF LEFT\$(CI\$, LEN(WR\$))=LEFT\$(WR\$, LEN(WR\$)) THEN GOSUB 90 3578 1160 NEXT: CLOSE: END 90 A\$=NA\$:B\$=AD\$:C\$=CR\$:D\$=ST\$:E\$=ZI\$
100 LSET NA\$=A\$:LSET AD\$=B\$:LSET CI\$=C\$
110 LSET ST\$=D\$:LSET ZI\$=E\$ 2124 2338 128 PUT 1.K 628 End Program Listing 3. Lookup/BAS. 10 OPEN "D",1,"MAIN/DAT",33 20 FIELD 1,30 AS PTS,3 AS SS 30 OPEN "D",2,"SUPPLIER/DAT",60 40 FIELD 2,20 AS SP\$,30 AS AD\$,10 AS CI\$ 1511 1849 2176 50 F=LOF(1):X=LOF(2):DIM SA\$(X) 60 FOR K=1 TO X 70 GET 2,K:SA\$(K)=SP\$ 897 562 2866 2687 88 NEXT K 98 F=F+1:INPUT "NAME OF PART: ";P\$
108 IF P\$="END" OR P\$="end" THEN CLOSE:END
118 INPUT "Number of Supplier: ";SUS
128 IF SU\$="?" THEN GOSUB 198:GOTO 118
138 N=VAL(SUS) 2777 831 140 IF N>X THEN PRINT "Not a valid number":GOTO 110 150 PRINT "; SA\$ (N) 1209 150 PRINT -; SAS(N) 160 LPRINT P\$, SAS(N) 170 LSET PT\$=P\$:LSET S\$=SU\$:PUT 1,P 2193 198 FOR K=1 TO X:PRINT SA\$(K):NEXT K:RETURN

To replace "Seatle" with the correct spelling, call Sweep. As with Tally, you must be sure that the file name in line 30 and the Field statement in line 40 match those of your data file. Also change the CI\$ variable in line 70 and the variables in lines 110 and 120.

When you run Sweep, the routine prompts you for the incorrect spelling. Type in the spelling exactly as it appeared in Tally and press the enter key. The routine then asks you for the correct spelling.

After you type it in and press enter, Sweep goes through the file and replaces all incorrect spellings with the correct one. If you misspelled the names of two cities (or whatever your field entries happen to be), repeat the process.

Coded Messages

I have another short routine that is useful for saving typing time and disk space with data files that include many entries of long company or product names. Sup-

Replace supplier names in your data file with numbers or letters of the alphabet.

pose, for instance, you have an inventory file that contains the names of products, the names of suppliers, and other information. A typical file might list 500 products and 20 suppliers.

Entering the full names of the 20 suppliers requires about 20 bytes per entry and a good deal of extra typing. With my Lookup routine, however, you can reduce this to about 1 byte. The trick is to have a file (Supplier/DAT) containing the full supplier names. Read this file into the SA\$() array. Replace supplier names in specified fields of your data file with numbers or letters of the alphabet. The routine acts as a translator, matching names to code letters or numbers, and prints the full name ei-

ther to the screen or to the printer.

Like Tally and Sweep, Lookup is simple to use. To install it, add the code in Program Listing 3 to your Basic program. Make sure the file name, record length, and fields match your existing files. As written, lines 10–40 open and field two data files: Loyd/DAT (the main data file) and Supplier/DAT. Line 50 retrieves the number of records in the files and dimensions the SA\$() array, which will contain the suppliers' names.

Lines 60-80 read the names from Supplier/DAT into the SA\$() array. Instead of the Supplier/DAT file, you could identify the suppliers' names within the program as the array variables, or you could put them in Data statements to be read into the array.

If your file contains 26 or fewer names and you intend to use an alphabetic code, change line 120 to:

N = (ASC(SU\$) - 64)

Lines 120 and 190 provide a method for displaying the supplier names and codes on screen during data input.

■

Loyd Bulmur is the president of Primero Consultants Inc. You can write to him at Box 670, Postal Station K, Toronto, Ontario M4P 2H1.

DEBUG

Art of Programming Correction

Curtis E. Stevens of Walnutport, PA, pointed out an error in Program Listing 1 of my November 1986 The Art of Programming column (Checks and Balances, p. 86). As it stands, if you type in two or more letters and then press the left arrow key, the subroutine erases the last byte in the typed string and inserts a space in the next-to-last byte in A\$. Also, according to Mr. Stevens, "if, after typing a string of n letters, you press the left arrow key n times, the typed string is erased and the program bombs out with the error notice 'Illegal function call in 2050.""

To fix the bug, change line 2050 to the following:

2050 IF B\$ = CHR\$(8) THEN MID\$(A\$, I,1) = " ":I = I - 1: IF I > = 0 THEN PRINT B\$:" "::GOTO 2010:ELSE I = 1:GOTO 2020

I had tested the routine and found the error in the normal course of writing the article, but I apparently became distracted and failed to insert the correction.

> Bruce Tonkin Round Lake, IL

THE SMART WAY TO SAVE YOUR 80 Micro

You'll find all your favorite issues of **80 Micro** in minutes—and in great condition—with smart-looking binders or file cases from Jesse Jones.

Sturdy, protective file cases make for easy access to each issue, while rugged binders allow magazines to lay flat for easy reference. Both hold 12 issues, are custom-designed in green with gold spine lettering, and are **unconditionally quaranteed.**

Order today!

File Cases: \$6.95 ea.; 3/\$20; 6/\$36. Binders: \$8.50 ea.; 3/\$24.75; 6/\$48.

YES! Please send me protection for my 80 Micro:

File Cases ______ Binders

I enclose my check or money order for \$______.

Name

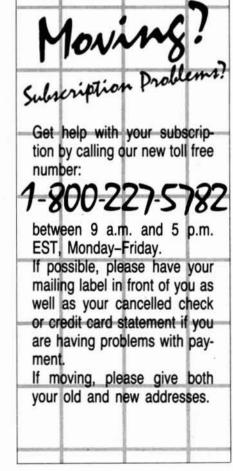
Address

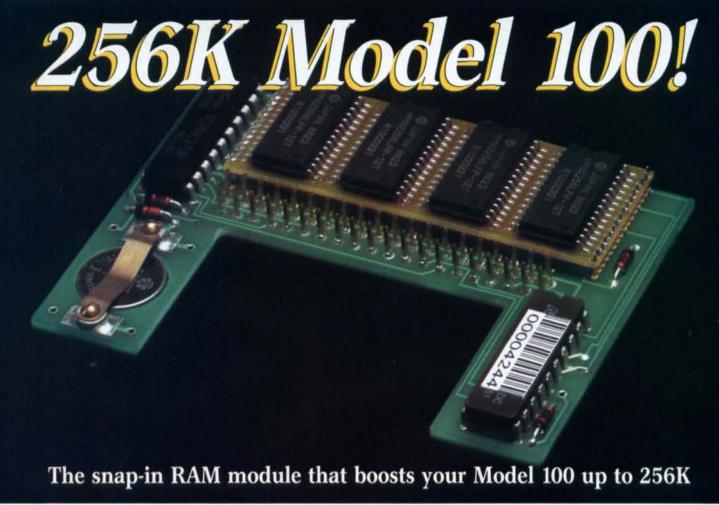
City _____ Statle ____ Zip ______ Zip _____ Us currency only. Outside US, add \$2.50 per item for postage and handling.

Please allow 4-6 weeks for delivery.

MAIL TO:

Jesse Jones Box Corp.
PO Box 5120-Dept. 80 M
Philadelphia, PA 19141





Circle 470 on Reader Service card.

Here's how we did it.

We packaged seven 32K RAM banks (224K) on a neat little module that snaps into the rear expansion port of your Model 100. Now you can have as much RAM memory in one Model 100 as eight 32K Model 100s.

Versatile Memory

Each of our additional 32K RAM banks has it's own command of the software that comes standard in your Model 100. All of the memory banks can be easily and directly accessed from any of the other banks. Transfer your files from bank to bank simply by using the function keys. We'll even display on the menu screen how many bytes any file is when you move the menu cursor over the file name.

You can really use more memory!

Most of us have run out of RAM memory at one time or

another in our Model 100. Imagine how nice it would be to have so much more memory in just one Model 100. Salesmen, journalists, scientists, any Model 100 user can maintain databases in some banks while dedicating other banks to sales letters, spreadsheets or other programs. For all of you the benefit is obvious-you carry more data with you in one small reliable package. (Memory entered in all of the additional RAM banks are backed up by a six year lithium power cell.)



Installation's a snap!

The RAM module simply snaps into the rear expansion compartment of your Model 100 and you're ready to go. There is no programming required. (The PG Design RAM module expands the RAM memory of any Model 100.)

Order Today

PG Design manufactures many fine memory expansion products for Tandy portable computers. All are guaranteed to work as promised or your money back. All are built to last.



Order Today

64K modules-\$300 128K modules—\$425 224K modules—\$575

(M100) 8K modules-\$24.95 ea./3 for \$69 available for NEC 8201A

(M102) 8K modules-\$10.95 (M200) 24K modules-\$75 ea./2 or more, \$70

We accept Visa, Master Card, personal checks and money or-ders. We ship within five working days of receiving your order. *Tandy is a trademark of Tandy Corp.

Dealers inquire

DESIGN ELECTRONICS, INC.

37560 Thirty-one Mile Road, Richmond, MI 48062

Call 313/727-2744

Timely Tomes, Fond Farewells

A mong my greatest pleasures is discovering a good book on a favored topic. Lately I've been reading two MS-DOS thrillers from Microsoft Press—Ray Duncan's Advanced MS-DOS and Van Wolverton's Supercharging MS-DOS. Duncan's book is subtitled "The Microsoft Guide for Assembly Language and C Programmers." If you program in 8086/8 assembly, you probably need this book; it's become my most used assembly reference.

Wolverton's book claims to be "The Microsoft Guide to High Performance Computing for the Experienced PC User." That's quite a boast, but the book comes close enough for my money. If you think you know every DOS trick and batch-file technique invented, you might find some pleasant surprises here.

Advanced DOS

Advanced MS-DOS (\$22.95) provides solid information on programming under MS-DOS—not the tricks, but the fundamentals you should have before trespassing beyond orthodox DOS. The first section (269 pp.) provides all the details you need to manipulate files; control character devices; and write your own interrupt handlers, filter programs, and device drivers. The remainder of the book comprises the best reference I've seen on the DOS and BIOS function interrupts and one of the few on the Lotus/Intel/Microsoft expanded memory specification (EMS 3.2).

After starting with a concise history of MS-DOS through all its versions, Duncan gives a detailed description of the booting process and how DOS is loaded. You'll find this information helpful later when he discusses DOS's memory-management scheme and use of the Exec function. The next several chapters serve to bring not-so-experienced programmers up to speed. Short but effective, these chapters describe the basics of writing COM and EXE programs (and the differences between them), and use of the programming tools: a run-through on using an editor, assembler or compiler (both Microsoft's), linker, and debugger to create a small program.

Complete programs (in assembly and C) illustrate most chapters, along with many short code snippets. I find examin-



ing other people's code one of the best ways to learn programming, and Duncan's programs are models for emulation.

The chapters on file input/output (I/O) favor the easier-to-use, Unix-like file-handle functions that arrived with DOS version 2. The handle functions treat devices uniformly so that I/O redirection and piping through filter programs become routine. Duncan does not neglect the older CP/M-like file-control block (FCB) methods of file I/O, however. He gives full details on using DOS's FCB functions, which are still needed to manipulate subdirectory and volume names.

Although Advanced MS-DOS promotes programs that are device independent, it also covers hardware-dependent I/O methods where appropriate. For example, Duncan often uses file-handle functions to send text to the display (the standard output device) as if it were a file. It's easy to do and allows redirection of video output. However, he also presents the faster methods of video display—using DOS and BIOS functions and writing directly to video memory.

In addition to serving as examples, some of the sample programs are useful. In the filters chapter, Duncan provides full listings for assembly and C versions of a filter program that converts non-standard text files into pure ASCII. A file-dump program (also in assembly and C) displays file sectors in hexadecimal (hex)

and ASCII. The sample device-driver is just a shell you can build on for your own uses, but that's enough.

The last 182 pages of Advanced MS-DOS (three appendixes) devote themselves to complete documentation of the DOS, BIOS, and EMS function interrupts. All the official details are first summarized, then laid out in full, organized detail specific to DOS version (1, 2, or 3).

Duncan makes additional suggestions for use, warns of any quirks, and provides cross-references to related functions. A small code fragment shows function usage. As with the rest of the book, attractive layout and clear writing make it easy to find what you need to know. Where else can you find complete documentation of MS-DOS functions for all three versions?

To the Limit

Supercharging MS-DOS (\$18.95) gives you the tools and training to push MS-DOS commands and batch files to the edge of their utility. Wolverton doesn't attempt to cover all MS-DOS commands; he assumes the reader is already comfortable with DOS.

Most of the topics covered serve as building blocks for a single major end. In the final chapter the tricks and techniques developed singly in each chapter join to form a sophisticated menu system based on batch files, the ANSI.SYS extended

DAVE'S MS-DOS COLUMN

screen and keyboard driver, and several small machine-language programs (created with Debug) that add new powers to your batch-file vocabulary.

Although it assumes experience with MS-DOS, the book is easy to swallow. Wolverton covers each topic with clear explanations and many examples. Each batch file, for instance, is detailed line by line. And although the book works toward the final menu system, the techniques provided are generally useful.

I found unexpected tricks, insights, and suggestions sprinkled generously throughout. Wolverton also wrote several chapters that have nothing to do with the final menu batch program. Sections with tricks for using a VDisk (the MS-DOS version 3 RAM disk) or for controlling an Epson-compatible printer are examples.

The book's techniques depend heavily on ANSI.SYS driver for graphics displays, which some people find annoying because this driver slows down video display. There's no other easy way to gain adequate display control from batch files, however. With ANSI.SYS installed in your Config.SYS file, you can move the cursor around, clear all or part of the screen, and change colors. You can also assign new values, even words or phrases, to any key.

Other topics covered include using Debug, accessing ANSI.SYS with the prompt command, setting environment variables, and improving the Print command. Although most chapters include batch files, there are several chapters devoted solely to batch-file techniques. Wolverton develops a batch file that calls itself and another that redefines the numeric keypad (through ANSI.SYS) to display the fancy framing characters in the IBM extended character set.

The query program he shows you how to create with Debug is the best (and shortest) I've seen. When put in a batch file, this program waits for keyboard input, then returns the ASCII or extended ASCII value of the pressed key as an error code. Your batch file can then use the If Error Level statement to determine what key was pressed. (It doesn't tell you if the returned ASCII code is extended or not.)

Because Error Level only tells you if the returned error code is at or above a certain value, it takes two tests to pinpoint a specific return code. Wolverton manages this with only one batch-file line by using the neat trick of stringing two If statements together. The query program returns the code 59 (extended) when the F1 function key is pressed, for instance. The batch file line:

IF ERRORLEVEL 59 IF NOT ERRORLEVEL 60 GOTO FUNCTION 1

tests for the F1 key.

Supercharging MS-DOS ends with a

series of reference appendixes that cover all ANSI.SYS escape sequences for screen and keyboard control, Epson printer commands, ASCII codes and the IBM extended character set (one table), and a hex-to-decimal conversion table. It also includes of small glossary of technical terms used in the book.

Latest Word

Some topics take on a life of their own. A reader sends in a noteworthy piece of information, and I put it in my column. Others read it and realize through their experiences that there's more to it, so they drop me notes. I have several such items for you, plus other tidbits.

Steve Robinson (Santa Maria, CA) found that adjusting the contrast and brightness knobs on his CM-2 monitor didn't give him the true brown he was looking for (see my October 1986 column, p. 134). In search of perfect brown, he opened up his monitor and noticed a small trimpot on the circuit board (just below the picture tube) labeled "brown adjust."

Risking shock from hazardous high voltage, Steve ran Jim Christ's screen-color test pattern (also from my October column) while tuning the potentiometer with a plastic alignment tool. He achieved the elusive true brown. I don't recommend that you try this, but if you can't get brown by tuning the brightness and contrast knobs on the front of your monitor, at least you know someone can fix it for you by tuning something inside.

Jack Powell (Yorba Linda, CA) discovered that not only does control-X insert the previous line of Basic code onto the screen as I reported several months ago, but that control-Y inserts the next line of code. The cursor must be somewhere on a program line when you press control-Y. The next line of program code then inserts itself after the marked line, and the cursor moves to the start of that line, ready to edit.

Any program lines at or below the point of insertion are scrolled down the screen. Jack notes that some GW-Basics that come with MS-DOS 3.x lack these undocumented editing features—the Tandy 3000's, for instance. However, the GW-Basic 3.20 supplied with the 1000 SX does all.

And there's more. Mike Riley (Grass Valley, CA) not only found the control-Y function, but added a new one: control-T. This key combo alters the function-key display on the 25th line. In 80-column display mode, you only see the functions assigned to keys F1 to F10. Pressing control-T displays the F11 and F12 key assignments; pressing it again turns off function-key display altogether. Additional control-T presses recycle you

through the same sequence. In 40-column mode, you see only five functionkey assignments at a time, so there's one more step in the sequence.

Batch Memory

Many people use batch files to run applications kept in separate subdirectories with their associated data files. Entering just the batch-file name switches to the application subdirectory, runs the application, and switches back to the root directory.

To save even more typing, I wrote Write.BAT, a batch file that does all of the above plus remembers the last data file you were working on:

ECHO OFF
C:
CD \WORDPROC
IF "%1" = = "" GOTO NOPARM
SET WRITEDOC = %1:NOPARM
WRITE %WRITEDOC%
CD \
CLS

This technique works only with applications that let you specify the data file with which you want to work on the command line. The data-file name is stored as a variable in the MS-DOS environment space (along with Comspec and any path name set with Path).

Line 4 of Write.BAT checks to see if you typed a file name after WRITE. If you did, the Set command stores the parameter (%1) in the environment space. If you didn't, the batch file supplies the application (a word processor named Write) with the environment variable (WRITEDOC) for a file name. Be sure to denote any variable you use as a parameter in a batch file with the percent symbol (%).

Last Words

Next month I join the staff of our new MS-DOS magazine PC Resource. I will miss the pleasures of writing a monthly column. I am happy, however, that authorship of 80 Micro's MS-DOS column passes to someone as experienced and knowledgeable as John Harrell, an experienced programmer and system manager in the Navy, and an associate editor of 80 Micro. John has already favored this magazine with several columns, including his Tandy 2000 column, and if you haven't noticed, he contributes many reviews and articles to our pages. ■



Dave Rowell is an 80 Micro technical writer specializing in MS-DOS computing. Address correspondence to him c/o 80 Micro, 80 Pine St., Peterborough, NH 03458.

LSI DELIVERS

THE NEXT GENERATION DPERATING SYSTEM

FOR YOUR TRS-80 MODEL 4

FROM THE ORIGINAL AUTHOR OF THE MODEL 4 OPERATING SYSTEM LS-DOS 6.3x

INTRODUCTORY PRICE! Expires March 31, 1987

TRSDOS 6.2x DATE HANDLING

WILL END DEC. 31st, 1987

LS-DOS 6.3 is an update to the TRSDOS 6.x operating system for Tandy TRS-80 Model 4 computers. Due to the continuing popularity of the TRS-80 Model 4, this update was deemed necessary to extend the useful life of the computer through the 1990's. At the same time, many other useful features have been added.

- Upward compatible with TRSDOS 6.x versions.
- Expanded date range, 1980 through 1999.
- Files now have a modification Time Stamp as well as a date.
- The directory display shows file dates and times.
- New SVCs for screen print and decimal display.
- All new, easy to use full screen editor.
- Conversion program for pre-6.3 version disks adds new time/date information.
- Automatic date/time conversion when copying from TRSDOS 6.x to version 6.3.
- One pass format and disk duplication program.
- Variable and line number cross reference utility for BASIC programs.
- Many "user requested" changes/additions/enhancements have been made.
- Several changes to increase "user friendliness."
- Many enhancements to BASIC:
 - Line copy and block move with automatic line reference renumbering.
 - Search and display variable, line numbers, and keywords.
 - Selective block renumbering.
 - High speed load and save.
 - Direct access to DOS SVCs.
 - List next or previous line(s) with a single key-
 - Single letter abbreviations for Auto, Delete, Edit, and List.

A documentation update describes all new features and utilities,

Since this is an update to TRSDOS 6.2, all customers are expected to have purchased or received and have in their possession a legitimate copy of the TRSDOS 6.x DOS and documentation.

and contains technical information changes and additions.

To provide support only to legitimate owners, all LS-DOS 6.3 master disks contain an individually encoded customer service ID and serial number. This entitles customers to support directly from LSI.

Ordering information:

To save COD and handling charges, send a check or money order for \$29.95 to:



Logical Systems, Inc. PO Box 55235 Grand Junction, CO 81505 Mastercard, Visa, and American Express cards are accepted. Credit card and COD orders are \$34.95, including shipping and handling. No COD orders accepted outside the United States. No purchase orders or on account orders will be accepted. Orders will be shipped post paid inside the US. Canada and Mexico please add \$5.00 for airmail shipping. All other foreign orders, please add \$10.00 for air postal shipping. All funds must be in US dollars. Allow 2-4 weeks for delivery

Credit card and COD orders call: (303) 243-7070

TRS-80 and TRSDOS are Registered Trademarks of Tandy Corpration.

TANDY IS DANDY...





235 Santa Ana Court • Sunnyvale, CA 94089 • (800) 233-6874 (CA) • (800) 222-4920 Canada South Hi-Tech Inc. • 1177 Mewmarket St. • Ottawa, Ontario K1B 3V1 • 613/745-8120



235 Santa Ana Court • Sunnyvale, CA 94089 (800) 233-6874 (CA) • (800) 222-4920

FOR TANDY 1000

| 2002 | \$109 | Memory Board with 256K |
|------|-------|--|
| 2003 | 149 | Memory Board with 512K |
| 2004 | 49 | Clock/Calendar |
| 2008 | 249 | Multifunction Board with 512K + Serial |

PURCHASE ANY OF THE ABOVE BOARDS AND RECEIVE A FREE CLOCK CALENDAR.

| 2016 | 549 | Internal Half Height 20MBYTE Hard Disk |
|------|-----|--|
| | | inc. Controller and Cables |
| | | (1000SV Compatible) |

2017 599 20MBYTE Drive Board (1000SX Compatible)

FOR TANDY 1000SX

| 2006 | 129 | Memory Board with 256K |
|------|-----|---|
| 2027 | 199 | Multifucntion Board with 256K + Serial + ZDISK + ZSPOOL + Clock |
| 2020 | 219 | Monochrome Text Upgrade (TTL monitor and cable included) |

FOR TANDY 1000EX

| 2025 | 99 | Memory Board with 256K |
|------|-----|------------------------|
| 2026 | 129 | Memory Board with 384K |

FOR TANDY 3000HL

| 2029 | 149 | 1 Serial Port |
|------|-----|---|
| 2031 | 79 | 2nd Serial Port (Includes Clock Calendar) |
| 2032 | 799 | Internal Half Height 20MBYTE Hard Disk inc. Controller and Cables |
| 2022 | 700 | |
| 2033 | 799 | 20MBYTE DRIVE BOARD |
| 2021 | 249 | Monochrome graphics(TTL Monitor |
| | | and connecting cable included) |
| 2022 | 129 | Color graphics(Monitor not inc.) |
| | | |

FOR TANDY 1000SX and 1000EX

| 2028 | 99 | 1st Serial Port |
|------|----|---|
| 2030 | 49 | 2nd Serial Port (Includes Clock Calendar) |

FOR TANDY 1000, 1000SX, 1000EX, and 3000HL

| 2023 | 79 | MS DOS 3.2 with GW Basic |
|------|----|--------------------------|
| 2024 | 49 | ZDISK + ZSPOOL Software |


| Model | Qty. | Unit Price | Ext. Price |
|---|--------------|------------|------------|
| FOR TANDY 1000 | | | |
| 2002 | | \$109 | 1 |
| 2003 | | 149 | |
| 2004 | | 49 | |
| 2008 | | 249 | |
| 2016 | | 549 | |
| 2017 | | 599 | _ |
| FOR TANDY 1000SX | | | |
| 2006 | | 129 | |
| 2027 | | 199 | |
| 2020 | | 219 | |
| FOR TANDY 1000EX | | | |
| 2025 | | 99 | |
| 2026 | | 129 | |
| FOR TANDY 3000HL | | | |
| 2029 | | 149 | 20.00 |
| 2031 | | 79 | |
| 2032 | | 799 | |
| 2033 | | 799 | |
| 2021 | | 249 | |
| 2022 | | 129 | |
| FOR TANDY 1000SX and TANDY 2028 | 1000EX | 99 | |
| 2030 | | 49 | |
| FOR TANDY 1000, 1000SX, 1000E | Y and 3000HI | | |
| 2023 | A and South | 79 | |
| 2024 | | 49 | |
| | | 1.11 | |
| Subtotal | | | |
| CA Residents add applicable tax Shipping \$6.00 per product in the U.S. | | | |
| Total | | 57,097 | |
| Name | | | |
| Address | | | |
| City, State | | Zip | |
| Phone | | | |
| Visa MasterCare | d [] | Amex 🗆 | |
| Number | Exp | ires | |
| Check or Money Order | - A | | |
| please allow 2—4 weeks delivery. | | | |


| Model | Qty. | Unit Price | Ext. Price |
|--|----------------|------------|------------|
| FOR TANDY 1000 | | | |
| 2002 | | \$109 | - |
| 2003 | | 149 | |
| 2004 | | 49 | |
| 2008 | | 249 | |
| 2016 | | 549 | |
| 2017 | | 599 | |
| FOR TANDY 1000SX | | | |
| 2006 | | 129 | |
| 2027 | | 199 | |
| 2020 | | 219 | |
| FOR TANDY 1000EX | | | |
| 2025 | _ | 99 | 2 |
| 2026 | | 129 | |
| FOR TANDY 3000HL | | | |
| 2029 | | 149 | |
| 2031 | | 79 | |
| 2032 | | 799 | |
| 2033 | | 799 | - |
| 2021 | | 249 | |
| 2022 | | 129 | |
| FOR TANDY 1000SX and TAND | Y 1000EX | | |
| 2028 | | 99 | |
| 2030 | | 49 | |
| FOR TANDY 1000, 1000SX, 1000 | DEX and 3000HL | | |
| 2023 | | 79 | |
| 2024 | | 49 | |
| Subtotal | | | |
| CA Residents add applicable tax | | | |
| Shipping \$6.00 per product in the U.S. | | | |
| Total | | | |
| Name | | | |
| Address | | | |
| City, State | | Zip | |
| Phone | | | |

MasterCard

ck or Money Order se allow 2—4 weeks delivery. Amex 🗆

NO POSTAGE NECESSARY MAILED IN THE





UNITED STATES

UNITED STATES

NO POSTAGE NECESSARY

MAILED IN THE

> PERMIT NO. 1625 FIRST CLASS

SUNNYVALE, CA

POSTAGE WILL BE PAID BY ADDRESSEE

ADVANCED TRANSDUCER DEVICES, INC.

ATTENTION: DR. DR. ZUCKER 235 Santa Ana Court

Sunnyvale, CA 94089

SUNNYVALE, CA FIRST CLASS

PERMIT NO. 1625

POSTAGE WILL BE PAID BY ADDRESSEE

ADVANCED TRANSDUCER DEVICES, INC. ATTENTION: DR. DR. ZUCKER

Sunnyvale, CA 94089 235 Santa Ana Court



235 Santa Ana Court • Sunnyvale, CA 94089 (800) 233-6874 (CA) • (800) 222-4920

FOR TANDY 1000

2002 \$109 Memory Board with 256K 2003 149 Memory Board with 512K

2004 49 Clock/Calendar

2008 249 Multifunction Board with 512K + Serial + ZDISK + ZSPOOL + Clock

PURCHASE ANY OF THE ABOVE BOARDS AND RECEIVE A FREE CLOCK CALENDAR.

Internal Half Height 20MBYTE Hard Disk inc. Controller and Cables (1000SX Compatible)

2017 599 20MBYTE Drive Board (1000SX Compatible)

FOR TANDY 1000SX

2016

2006 129 Memory Board with 256K 2027 199 Multifucntion Board with 256K + Serial + ZDISK + ZSPOOL + Clock 2020 219 Monochrome Text Upgrade (TTL monitor

and cable included)

FOR TANDY 1000EX

2025 99 Memory Board with 256K 2026 129 Memory Board with 384K

FOR TANDY 3000HL

2029 149 1 Serial Port 2031 79 2nd Serial Port (Includes Clock Calendar) 2032 799 Internal Half Height 20MBYTE Hard Disk inc. Controller and Cables 2033 799 20MBYTE DRIVE BOARD 2021 249 Monochrome graphics....(TTL Monitor and connecting cable included) 2022 129 Color graphics....(Monitor not inc.)

FOR TANDY 1000SX and 1000EX

2028 99 1st Serial Port

2030 2nd Serial Port (Includes Clock Calendar)

FOR TANDY 1000, 1000SX. 1000EX, and 3000HL

2023 MS DOS 3.2 with GW Basic 2024 ZDISK + ZSPOOL Software Complete the coupon below, or CALL TOLL FREE 1-800-258-5473 (In NH, dial 1-924-9471)



YES, please send me the 80 Micro Special Collection(s) I've checked below:

For the Model III:

☐ The Best of the Model III, 15 programs, just \$21.45*

For the Tandy 1000

☐ Starter Pack 1000, 13 programs, just \$26.50*

For the Model 4:

- ☐ Utility Pack, 15 programs, just \$26.50*
- □ Best of the Model 4, 12 programs, just \$21.45*
- ☐ Payment enclosed Amount \$_____

CHARGE MY:

Card #

□ Amex □ Visa □ MC

Exp. Date

| Signature | |
|--------------|--|
| Name (print) | |

 Includes postage and handling. Foreign airmail, please include US \$1.90 each. Please allow 4-6 weeks for delivery.

3-87BI

Address

MAIL TO:

Load 80 Elm St. Peterborough, NH 03458

SELECT THE 80 MICRO POWER PACK FOR YOUR MACHINE!

□ Tandy 1000 □ Model III □ Model 4

Software written especially for YOU!

Here's a lineup of **80 Micro**'s most popular software, fully tested by our technical staff. And now ready-to-run on top quality disks. It's one of the most outstanding values in the industry! Complete documentation is included.

FOR THE MODEL III

Best of the Model III —15 exceptional utilities and applications from the pages of 80 Micro. Includes debugging aid to let you single-step through Basic programs and display and change variables, spelling checker, the famous Hinrichs Basic Word Processor, printer spooler, machine-language terminal program, printed circuit board designer, disk drive timer, project manager...

...upgraded version of our Easydata data base manager, full-featured spreadsheet in Basic, full-screen graphics editor, patch editor and library, screen blank-out utility, macro builder for setting program parameters and customizing DOS commands, and utility to let you execute a group of DOS commands with a single command line.

FOR THE TANDY 1000

Starter Pack 1000 —13 exciting and useful programs to get you up and running. Includes spelling checker, futures trading simulator, project manager, graph generator, critical path scheduler, custom sort generator, simple-interest and Rule-of-78s calculator, routine to solve for roots of linear and nonlinear equations, data base manager, statistics program, memory-resident video blank-out utility, and six subroutines to calculate math functions in double precision.

ORDER NOW, WHILE SUPPLIES LAST!

FOR THE MODEL 4

Utility Pak —15 outstanding programmer's aids. Includes III-to-4 Basic converter, disk drive timer, string sorter to replace TRSDOS 1.3's CMD"O", pop-up help screen generator, disk-space mapper (**previously unpublished**), enhanced Debug, Model 100-like bar cursor directory program, routine to add Point, Set, and Reset to Basic...

...killed-file restorer, Basic cross-checker, function key programmer, Unix-like DOS shell with command library and multiple command feature, load-address locator, memory locator for scroll protection, the cursor character, and the function keys...

...and Basic editor extension with 11 features including string searcher, cross reference restorer, and line-number replace, copy, and move. (**Note:** some of these programs will not run on the 4D in double-sided mode.)

Best of the Model 4 —A dozen of the finest programs to appear in 80 Micro. Includes Scripsit enhancement, JCL file editor, Life, window driver, statistics program, project manager, data base manager, Ill-to-4 Basic converter, utility to let you run TRSDOS 1.3 cassette programs from TRSDOS 6.X disks, DOS setup JCL file, Model 100-like bar cursor directory program, and routine to add Point, Set, and Reset to Basic, (Note: some of these programs will not run on the 4D in double-sided mode.)

Complete the coupon or CALL TOLL FREE 1-800-258-5473 (In NH, dial 1-924-9471)



You've Got

TOTAL ACCESS

(specializing in TRS80 *)

TO YOUR COMPUTER HARDWARE & SOFTWARE NEEDS. CALL ROSE TODAY!

QUALITY DISK DRIVES

These drives are complete with power supply, cover and external drive connector. For TRS-80 Model I, II, 4, IBM PC and others. All drives are Double Density and step at 6ms or less. SS means single head, DS is double head. Specify white or silver color cover for no additional charge or my beautiful new Stainless Steel cover for only \$9 additional. Add \$5 per drive shipping unless otherwise specified. All drives have a one year warranty on parts and labor. Bare drives, that is, just the drives themselves are also available for those of you who don't need or want one of my power supplies.

COMPLETE 3.5" - 5.25" - 8"

| DISK DRIVES | |
|--|----|
| 1ea. 40tk DS TEAC FD-35B in a dual case 1 | 57 |
| 2ea. 40tk DS TEAC FD-35B in a dual case 2 | 55 |
| 1ea. 80tk DS TEAC FD-35F in a dual case 1 | 77 |
| 2ea. 80tk DS TEAC FD-35F in a dual case 2 | 85 |
| 40tk SS Tandon TM100-1 \$ 1 | 47 |
| 40tk DS Tandon TM100-2 | 57 |
| 1ea. 40tk SS TEAC FD-55A in dual case \$ 13 | 27 |
| 2ea. 40tk SS TEAC FD-55A in dual case 2 | 17 |
| 1ea. 40tk DS TEAC FD-55B in dual case 1 | 37 |
| 2ea. 40tk DS TEAC FD-55B in dual case 2 | 57 |
| 1ea. 80tk DS TEAC FD-55F in dual case | 57 |
| 2ea. 80tk DS TEAC FD-55F in dual case | 77 |
| Add \$10 S & H per case for these 8" drives. | |
| 2ea. SS TM848-1E's in dual case with fan \$ 64 | 47 |
| | 27 |

BARE 5.25" & 8" DISK DRIVES

2ea. DS TM848-2E's in dual case with fan.....

Add \$4 shipping per drive

| 40tk SS, Full Size, Tandon TM100-1\$ | 99 |
|--------------------------------------|-----|
| 40tk DS, Full Size, Tandon TM100-2 | 119 |
| 40tk SS, Half-High, TEAC FD55-A | 99 |
| 40tk DS, Half-High, TEAC FD55-B | 109 |
| 80tk DS, Half-High, TEAC FD55-F | 129 |
| | 259 |
| 8" DS, Thinline, Tandon TM848-2E | 333 |

TRS-80 MODEL III/4 DISK DRIVE KITS

Add \$8 shipping per kit.

Internal drive kit complete with disk controller, power supply, mounting brackets, cables and all hardware plus step-by-step instructions. This kit contains everything you need (except the Disk Operating System, drive and a screwdriver) to convert your cassette Model III or 4 to fast reliable disk operation. Don't confuse this quality kit with the high-priced ripoffs. Thousands of satisfied customers cannot be wrong. You can join them for only \$189. Same as above but with 1-40tk SS drives ... 289. Same as above but with 2-40tk SS drives ... 388.

TRS-80 MODEL I DOUBLE DENSITY CONTROLLERS

Add \$3 shipping

| Aerocomp DDC H | feally the best by test | 5 99 |
|------------------|-------------------------|------|
| Aerocomp "DDC" v | with LDOS | 159 |
| | with NEWDOS 80-v2.0 | 179 |

OTHER DRIVE GOODIES

| Add \$2 shipping. | |
|--|----------|
| TRSDOS 1.3 Disk & Manual for Model I | II \$ 24 |
| TRSDOS 2.3 Disk & Manual for Model I | 24 |
| TRSDOS 6 x Disk & Manual for Model 4 | 4 34 |
| LDOS for the Model I or III | |
| NEWDOS 80 v2.0 for the Model I or III | 99 |
| 2-drive cable for Model I/III/4 | |
| 2-drive external cable for IBM PC | |
| 4-drive cable for Model I | |
| Extender cable, 7" long | 9 |
| 5.25" power supply & encl., white or s | ilver 59 |
| Sainless Steel Covers | |
| 8" power supply, fan & enclosure, beid | ie 149 |

ROSE GETS RIGHT! NOW---ROSE'S MOD 4 CP/M \$ 69 Complete with Manual

Rose has latched onto this slick version of CP/M 2.2 that allows you to run most of your favorite CP/M programs with ease. It even lets you read and write other manufacturers' disk formats. What could be nicer? They are in stock ready for you to use and enjoy.

TRS-80 SPECIAL EQUIPMENT

| 12" Green Comp. Monitor. Add \$10 for TTL 8 | 9 |
|--|---|
| 12" Amber Comp. Monitor. Add \$10 for TTL 8 | 4 |
| | 9 |
| 64K 200 nsec RAM Guaranteed 1 year(8 chips) 19 | 9 |
| 64K RAM plus Genuine PAL for Model 4 | 9 |
| 256K 150 nsec RAM 1 yr guarantee (8 chips) 3 | 9 |

MEDIA & SUPPLIES

| 5" Diskettes SSDD, Lifetime Guarantee. 10pk \$ 1 |
|--|
| 5" Diskettes DSDD, Lifetime Guarantee. 10pk 1 |
| 5" Flipsort, holds 75 Diskettes 1 |
| 8" Diskettes SSDD, Lifetime Guarantee. 10pk 2 |
| 8" Disketted DSDD, Lifetime Guarantee. 10pk 2 |
| 8" Flipsort, holds 50 Diskettes |
| 5.25" or 8" Head Cleaning Kit |
| Letter Size 20 lb. Tractor Paper, 2900 sheets 2 |
| |
| |

SPECIAL SOFTWARE DEALS Add \$4 shoping

| WordStar 3.3 (Specify MM or R/S format) \$ 195 |
|--|
| MailMerg®, SpellStar®, Starindex®, all 3 for just 99 |
| WordStar Professional (Above 4 Progams) 275 |
| DataStar Data Entry & Retrieval |
| ReportStar® Report Generator 105 |
| InfoStar Advanced DBMS (Above 2 Programs) 195 |
| dBASE II Complete With Disk Tutorial 345 |
| Super Utility Plus 3.2 by Kim Watt |
| CP/M 2.2 for Model 4 by Monte Zuma |
| Turbo PASCAL by Bor Land. Requires CP/M 44 |
| Turbo Toolbox by Bor Land 45 |
| Turbo TUTOR by Bor Land |
| Pickles & Trout CP/M 2.2m for the Model |
| 2-12-16. Floppy Version |
| Same thing but the Radio Shack Hard Disk 219 |
| |

CP/M & 80 COLUMN for your MODEL III

No need to buy a new computer when you can use the Holmes VID-80 modification and get CP/M 2.2, 64K RAM and 80 column video. This kit is easy to install and requires no soldering. Even a dolt like you can can end up with a complete 64K CP/M computer with an 80 column screen that is still able to run all your existing Model III software. For the first time you will be able to use CP/M programs that normal people do, such as dBASE II and WordStar. The regular price of this kit is \$524. Now Rose will get you going for only....Add \$5 shipping...\$299

I'll ship you the Holmes deal above PLUS WordStar 3.3 installed, complete with orignal manuals ready to run for only....\$ 399

ORDER NOW! TOLL-FREE 800-527-3582

Orders Only Please

Call in your order or write to us at the address below. Texas residents call us at 214-634-3336 and deduct \$2.00 from your order but you should remind me 'cause sometimes I forget. If you need technical information or service please call the Texas number as the Toll Free lines are just for orders only. Prices are subject to change without notice and are mail order only. I accept AMERICAN EXPRESS, MASTERCARD and VISA and I will not charge your card until I ship your goodies. You can send a check or a money order. I also accept COD orders but they require cash or a cashier's check upon delivery. If shipping charges are not shown please call for the correct amount. Add \$5.00 handling charge if your order is less than \$50.00. Shipping charges quoted in this ad are for the lower 48 states only. Orders to Canadian address add \$20.00 to pay for doing all those papers for customs. Texans add State Sales tax. No tax collected on shipments outside of Texas. B ϵ sure you know what you are buying. SOFTWARE IS SOLD ON A REPLACEMENT BASIS ONLY - NO REFUNDS. If it is defective call us for instructions. Please order from me now---I need the money and I will not jack you around. I reserve the right to charge up to a ten percent restocking charge if you jack me around. All merchandise carries the original manufacturers' warranty and all repairs or adjustments will be made by the manufacturer or his designated representative.

NEXT DAY SHIPMENT of Goods in Stock.

TOTAL ACCESS

2544 West Commerce Street P.O. Box 223957 Dallas, Texas 75212 214-634-3336

Beating the Odds with Basic

State lotteries are poor bets. In most states, players can expect to get back only 20 to 40 cents for each dollar they invest. This is bad business, both for players and lottery organizers. Since the introduction of state-sponsored lotteries, the illegal numbers racket has grown stronger, largely because it offers better odds—usually in the neighborhood of 750-1 on a three-digit number. If you gamble, a 75-percent return is pretty enticing.

A small Basic program would allow states to beat those odds without cutting into expected revenues. The programming technique is the same one used in computer simulations.

Setting Odds

Imagine you are the organizer of a lottery with about 100 players. To win, players must pick the correct single-digit number. You can simulate the game's outcome with the following program:

- 5 Randomize 'MS-DOS
- 6 Random 'Model 4
- 10 DIM A%(9)
- 20 FOR I = 1 TO 100:X = RND:

 $Y = INT(10 \cdot X):A\%(Y) = A\%(Y) + 1:NEXT I$ 30 FOR I = 0 TO 9:PRINT I;A%(I):NEXT I

When run, the program prints the 10 digits from zero to nine and the number of times each is picked. To determine the winning number, you scan the list and select the one generated least often.

With 100 players, you'd expect each digit to be picked an average of 10 times—and that is what happens. However, an average of 10 times isn't exactly 10 times. If you run the program 1,000 times, the least-popular number turns up an average of 5.423 times, the most-popular number 15.102 times.

Suppose, as the lottery organizer, you pay \$10 for each winning \$1 bet. Under that policy, the lottery would pay \$54.23 and take in \$100, making a profit of \$46.77. If only 25 people play, the least-popular number would be picked .447 times and the most-popular number 5.205 times. You'd pay out \$4.47 and take in \$25, making a gross profit of \$20.53 for a profit margin of over 82 percent. A dishonest lottery operator could restrict the pool to nine people and guarantee that no one would win.

If 500 people play, the least-popular



number would be picked 39.466 times and the most-popular number 61.316 times. You'd make a profit of just over 21 percent—not bad, especially since most players consider a 10-1 payoff completely fair. The pattern, however, is clear: The more people play, the smaller the profit margin. If fewer than 1,000 people play, the profit margin is 100 percent. If millions play, the margin is closer to zero—but you'll still make a profit.

As indicated, one way to maximize profits is to restrict the number of players. This can be done by using color-coded tickets or by issuing tickets on a daily or even hourly basis. An even easier way is to increase the number of digits in the lottery number. A four-digit number could pay off at 10,000-1; five digits at 100,000-1; and six digits, at 1,000,000-1. Most state lotteries use six-digit numbers, attract large numbers of players, and advertise payoffs worth millions of dollars.

Lucky Numbers

Unfortunately, these profit-projection methods are flawed: They assume that lottery players always pick numbers randomly. Suppose the number 3 wins a simple, single-digit lottery one week. Will it be more or less popular the next week? Lottery operators say that winning numbers from the previous week

are usually picked by more people in the next game.

Many players have lucky numbers that they play every week. Interestingly, the effect of these non-random choices is to increase the operator's profits. The more people who repeatedly play their favorite numbers, the fewer there are who will randomly pick the winning number.

If the program that determines the winning number always picked the smallest number in the case of ties, the lottery would have a noticeable bias toward small winning numbers. That would encourage more people to play the smaller numbers, further increasing non-random choices and making even bigger profits for the operator. Also, some winning tickets are never turned in—they get lost or are misread. This also increases operator profits.

The publicizing of winning lottery numbers transforms what appears to be a simple game of chance into a game of skill. By analyzing previous winners, players can deduce which numbers cannot win in future weeks. Betting an equal amount on all the remaining numbers would guarantee a steady, if unspectacular, profit.

Adding Interest

Lottery organizers make money in another way, which you can also simulate

in Basic. Suppose you're lucky enough to win the state's \$1,000,000 grand prize. Usually, organizers spread large payoffs over a number of years. You might receive \$50,000 a year for the next 20 years, but that's not the same as \$1,000,000 paid today. The reason has to do with something called present value.

To take things to ridiculous extremes, suppose I ran a lottery with a \$1,000,000 payoff. The catch: Payments would be \$1 a year for a million years. I could put \$20 in the bank and, at 5-percent interest, make enough each year to pay the winner. The \$20 would remain on deposit, accumulating interest for the next year's payment. At the end of a million years, the \$20 could be withdrawn. In effect, the cost of the \$1,000,000 payoff would be \$20.

A Basic program can illustrate the same concept. Assume you agreed to pay someone \$50,000 in 20 years (payment to be made at the beginning of the 21st year). The following program calculates how much money you would need to set aside right now (assuming you put the money in the bank, where it earns 5-percent interest):

10 amount = 1:rate = .05 20 for i = 1 to 20:amount = amount*(1 + rate):next i 30 print"Total, plus interest, is"; amount;"after 20 years."

The total, plus interest, is about 2.653295. The present value is \$50,000 divided by 2.653295, or \$18,844.49.

Check for Inaccuracies

Aside from illustrating present value, this program teaches some important lessons about Basic. Look again at the program; see anything wrong?

The program contains a couple of problems that could produce inaccuracies. For one thing, it defaults variables to single precision. In most cases, being accurate to just over six significant digits is enough. However, when you are dealing with calculations within a loop (as in line 20), these errors can rapidly escalate to unacceptable levels.

Suppose, for example, the interest rate is compounded monthly over 20 years. The loop in line 20 would then execute 240 times. An insignificant error in the first result would be magnified 239 times, instead of just 19.

For more accurate results, I could declare variables to be double precision by adding the line:

DEFDBL A. R

The program has another flaw: Constants don't carry type indicators. That means the setup in line 10 also could introduce inaccuracies. When I set the rate

The Print Using command can force Basic to round the answers to two decimal places.

equal to .05, Basic uses the single-precision approximation for .05 and stores that number as the rate value. If I made the rate a double-precision variable (rate = .05#), I'd be assured of generating more accurate results.

Other constants should be set the same way. If I made both changes to the program (using double-precision variables and type indicators), my answer for the problem described above would be 2.653297705144419.

These errors might seem unimportant. Over 20 years, they amount to a difference of only 2 cents in the computed present value of \$50,000. But suppose the period is 240 months and that the 5-percent interest rate is compounded monthly instead of yearly. The program might look like this:

10 amount = 1:rate = .05/12

20 for i = 1 to 240:amount = amount*

(1 + rate):next i

30 print"Total, plus interest, is";amount; "after 20 years."

The answer, with variables left as single precision, is 2.712672. If variables are double precision, the answer is 2.712640285482007. The first answer gives a result of \$18,432.01; the second. \$18,432.226. Instead of 2 cents, the difference has grown to a little more than 21 cents. Twelve times as many iterations increased the error by about the same factor. Calculations involving exponentiation, trigonometric functions, and so forth, introduce even more errors. Interpreted single precision Basic is slightly different numerically from compiled single precision Basic, and TRS-DOS Basic.

Round Numbers

Let's examine another common error that has to do with how Basic stores numbers. Suppose you've written the following one-line program to total the checks in your checkbook:

10 INPUT"Check amount (0 to exit):";X: T = T + X:PRINT"Total = ";T: IF X < > 0 THEN 10

After you type in a few numbers, the computer starts printing totals like 64.32999, even if you've specified that all variables are supposed to be double

precision. Why can't the computer print 64.33 instead?

The answer is that the computer can't accurately store certain numbers as floating point. If you entered .05, the computer stores that number as a series of powers of 2. It would look something like this:

0.000011001100110011001100...

The computer must allocate a fixed amount of space for the number, which means it will truncate the result after a fixed number of binary digits. No matter what precision you specify, the number stored in the computer is not precisely equal to .05, although it might be very close to it.

The first few times you enter such numbers, Basic rounds them when it prints the answer on screen. Everything appears correct at first, but inaccuracies build as you begin to add more numbers. Eventually, Basic can't round the result correctly when converting the answer to a decimal number. At that point, you start seeing numbers slightly less than the correct answer. The more numbers you add, the further off your final answer is.

The problem has a simple solution: Use the Print Using command to print the total, which can force Basic to round the answers to two decimal places. This works, provided you don't add so many numbers (or use numbers so large) that the inaccuracy begins to affect the cents. If you'll be adding many numbers, or if you'll be using numbers larger than 9999.99, I suggest using double-precision numbers and the Print Using command.

The ultimate solution, of course, would be if Basic used a different method to store numbers. One method does exist: It's called binary-coded decimal (BDC). BCD math reduces the risk of error when you're adding dollars and cents, but it's far slower than floating-point math and uses more space to store the same number of digits. I'd rather have a slightly incorrect answer in 10 seconds (and round off the answer myself) than wait 30 seconds for an absolutely correct one. Evidently, Microsoft felt the same way.



Bruce Tonkin is an independent software developer and industry critic. Write to him at 34069 Hainesville Road, Round Lake, IL 60073. You also can contact Bruce through Syslink and BIX.

Dealers

Selling 80 Micro will make money for you. Consider the facts: Fact #1: Selling 80 Micro increases store traffic—our dealers tell us that 80 Micro is the hottest-selling computer magazine on the newsstands.

Fact #2: There is a direct correlation between store traffic and sales—increase the number of people coming through your door and you'll increase sales.

Fact #3: Fact #1 + Fact #2 = INCREASED \$ALE\$, which means money for you. And that's a fact.

For information on selling **80 Micro**, call 800-343-0728 and speak with our direct sales manager. Or write to **80 Micro**, Direct Sales Dept., 80 Pine St., Peterborough, NH 03458.



TO RECEIVE MORE INFORMATION ON THE PRODUCTS AND SERVICES IN THIS ISSUE, PLEASE TURN TO READER SERVICE CARD.

TANDY COMPUTERS

FEATURING THE
TANDY 3000 FAMILY
STARTING AT
TANDY 3000 HL
\$129900
4 TIMES AN AT'S POWER
ONE DISK DRIVE
360K 512K MEMORY

| Tandy 3000 with 1.2 meg floppy | 829 |
|--|-----|
| Tandy 3000 20 meg HD plus 1.2 meg floppy | |
| Tandy 3000 40 meg HD plus 1.2 meg floppy | |
| MSDOS Plus Deskmate | |
| Deluxe Text Adapter for VM-1, CM-1\$ | 199 |
| Deluxe Graphics Display adapter for CM-1, VM-1\$ | |
| Deluxe Graphics Display adapter for CM-2, VM-2\$ | |
| VM-1 (Hi res monochrome monitor) | |
| CM-1 (Hi res color) (640 × 400) | |
| VM-3 (720 × 348) \$179 VM-4 (640 × 348) \$ | 115 |

NEW

| 1000 MONITORS | |
|-------------------------------|-------|
| VM-4 (640 × 200) | \$115 |
| CM-5 (320 × 200) | \$239 |
| CM-10 (640 × 200) | |
| H.D. Card (20 meg) | \$609 |
| 20 Meg Internal H.D. for 1000 | |
| Seagate HD 20 Meg Card | |
| PORTABLES | |
| Tandy Model 102 | \$399 |

| PORTABLES | | | | |
|--|----------------|--|--|--|
| Tandy Model 102 | \$629 | | | |
| ZUCKER BOARD FOR 1000 640K Memory board Add Clock Calendar | \$49 | | | |
| and RS232 Port | \$199 \$249 | | | |
| of memory | \$169 | | | |
| Star NX-10 | \$259.00 | | | |

We have all Tandy Printers, Okidata and NEC

Bodex Corp.

224 E. Main Street, Marlboro, MA 01752

1-617-485-5115

Hrs. 10AM - 9 PM, Sat. 10AM - 5PM

All prices subject to change. Tandy is trademark of Tandy Corp.

Yes, Virginia, There Is Model 100 PD Software

he Model 100/102 laptop computer has shown surprising strength in both the home and business marketsenough for a small software industry to evolve for this little gem of a computer. A vast amount of Public Domain (PD) software is available for the 100, but the distribution of this software is practically nil except through the data-base networks such as Compuserve and Club 100 (more on this later). These networks require either a fee for access and download time or long-distance telephone calling. Some PD programs are specific to the Model 200, but most Model 100 Basic programs run on the 200, as well.

Compuserve's Model 100 Special Interest Group (SIG) has several PD data libraries from which you can download programs and discussion on popular topics. Among these files are bar-code programs and files, hardware-oriented utilities, file-transfer programs, programming utilities, print formatters, text utilities, listers, cross-referencers, line renumbering utilities, checksum utilities, and RAM-oriented utilities to save you from a cold-start crash.

Also on line are reference texts on many topics including rechargeable batteries, different storage devices, programming techniques, engineering programs (surveying, statistics, scaling), financial and accounting information, spreadsheets and templates, loan amortization, stocks, general math, time management, screen dumps, and passwords and encryption.

The first file you should get if you plan to use Compuserve is 1200BD.PGM (Compuserve) or 1200BD.DO (80 Micro BBS). This file explains the technical aspects of using a 1,200-baud modem with your 100 and what the faster rate saves you in both time and Compuserve charges. It includes a Basic utility that lets you configure an external 1,200-baud modem for Compuserve access with a Model 100 or 200. The file also directs you to other related utilities on Compuserve

Club 100 is an on-line Model 100 club in the San Francisco area dedicated to supporting 100/102/200 users with access to PD software and other useful information. Club 100 is not just a BBS, but rather a full-fledged, applications-oriented support group. Members who do not telecompute get access to PD soft-



ware through distribution disks that the club offers. Club 100 offers a four-level membership-dues structure, the lowest level being free and a "must get" item for all 100/102/200 users.

For further information, call the BBS at 415-939-1246 (300/1,200 baud, 8-bit words, no parity, 1 stop bit). You may also contact Richard Hanson, club secretary, by voice at 415-932-8856 or write Hanson-McBride Services/Club 100, P.O. Box 23438, Pleasant Hill, CA 94523.

Another San Francisco-area-based club for Model 100 users, the Danville Tigers Club, works closely with Club 100. These two groups freely share information and PD programs. Membership in the Danville Tigers is free also. You can get information about the Danville Tigers Club by writing Bill Templeton, c/o Danville Tigers, 78 Larkstone Court, Danville, CA 94526.

Traveling Software, in conjunction with the Danville Tigers Club, offers a disk that contains 16 of the Danville Tiger's PD programs, representing a good selection of programs for the beginning user. These programs include graphics games, music programs, and a mini Visicalc-type spreadsheet. Contact Traveling Software at 800-343-8080 for the disk. The price is \$9.95 to cover distribution. The Danville Tigers offer other PD disks as well.

Club 100 and the Danville Tigers Club are not-for-profit organizations dedicated to the advancement of computing with the 100 and similar laptop computers. Traveling Software is a commercial venture, but its PD disk is available as a public service.

The Virginia Connection

Two northern Virginia BBSes offer a smattering of PD programs for the 100. First, the National Capital Tandy Computer Users Group (NCTCUG) is developing a Model 100 PD library. Having a fair-sized group of Model 100 users with a lot of interest in PD software, the club is cataloging 300–400 programs, some of them written by club members.

NCTCUG has a limited number of Model 100 programs available for downloading on its BBS to club members. It will also distribute PD programs once an acceptable system is in place. Though the downloads from the BBS are only available to members, the BBS is free for message traffic to anyone with Model 100 and other computer questions; answers are given freely. The NCTCUG BBS system operator (sysop), Gary Smith, invites all interested to call the BBS. The BBS number is 703-836-0384 (300/1,200 baud, 8-bit words, no parity, 1 stop bit).

For the month of March, NCTCUG will establish a special section on its BBS where you can call and download selected Model 100 files and programs (ASCII only for this section). The programs will probably be rotated on an announced schedule. Instructions will be

IS GETTING THE ANSWER TO SOFTWARE PROBLEMS A BIGGER PROBLEM THAN THE PROBLEM?

Don't stay on hold when there's help online from CompuServe* Software Forums.

The new upgraded version of your software locks up.

And every time you reboot,

you get stuck in the same place in the program.

You've chucked the manual, because you've done exactly what it tells you to do six times already. So you call the software company.

Now you spend half a day beating your head against a brick wall of busy signals, ranting at recorded messages, hanging around on hold. And you still don't get the solution to your problem.

Meanwhile, progress is stopped

and your profits are dribbling away. But wait. There's help...

Several prominent, progressive software publishers recognize this problem, and working with CompuServe, have developed a solution—CompuServe Software Forums.

Now you can go online with experts from the companies that produced your software and get prompt, written answers to your specific problems. You can even talk with software developers.

Aldus, Ashton-Tate, Autodesk, Borland International, Creative Solutions, Digital Research, Living Videotext, Lotus Inc., Microsoft, MicroPro, Misosys Inc. and Software Publishing all have CompuServe Software Forums.



CompuServe's large subscriber base also puts you in touch with thousands of other, often more experienced, users of the same software. You'll find they can give you lots of creative ways to get the most out of your software.

And software forums are the best way to learn about product updates, new product announcements, new ways to expand the uses of your software, and offer free uploads of your own programs.

Our online electronic magazines

frequently publish software reviews. And you can find help for many other software products in our other computer-related forums for IBM*, Tandy*, Atari*, Apple*, Commodore*, TI* and others.

The last thing you need when you've got a software problem is a bigger problem getting answers. So, from now on, get prompt, informed answers on CompuServe Software Forums.

To buy your CompuServe Subscription Kit, see your nearest computer dealer. Suggested retail price is \$39.95.

To order direct or for more information, call 800-848-8199 (in Ohio, 614-457-0802).

If you're already a CompuServe subscriber, just type GO SOFTWARE at any! prompt.



CompuServe

Information Services, P.O. Box 20212 5000 Arlington Centre Blvd., Columbus, OH 43220

An H&R Block Company

available at sign-on.

For further information about NCTCUG and its support including PD programs for the I/III/4, 100, and MS-DOS, send \$1 to NCTCUG Inc., P.O. Box 2826, Fairfax, VA 22031, and the club will send you an issue of its newsletter plus other information. If you specify your interests, NCTCUG might be able to send you an issue that applies to those topics. You'll get the information, but no newsletter, if you don't send \$1.

Also in the Washington area, the Handy Tandy BBS at 703-532-5317 (300/1,200 baud, 8-bit words, no parity, 1 stop bit) covers the 100 as well as the Models I/III/4, Color Computer, and MS-DOS. Though it doesn't have an extensive selection, this BBS has some good programs available for downloading and an active message base on Model 100 questions and answers.

If your home-town BBS or club has a good set of PD software for the 100 that it would like to share with the 80 Micro readers, let me know by a letter and I'll report on it in a future column.

PD Favorites For the Model 100

My list of some PD favorites for the 100 follows. The most useful Model 100 PD programs tend to involve text processing, spreadsheet calculations, disk access, disk cataloging, data bases, or memory-management utilities.

In celebration of this being my first Public Works column authorship, I offer a PD program called Scripy.CO (no connection with Radio Shack's Scripsit word processors), which I wrote. It is a low-memory-overhead, low-frills text processor. Many in the Washington, DC, area have used this program for the last two years.

Scripy is a machine-language program that sends formatted printer output using Model 100 files created by the 100/102's text mode. Though Scripy is a minimal-function text processor, it offers some powerful options. One of its most useful features is the ability to send much needed carriage returns to the printer. Scripy does not do right-justification, nor does it number pages. Scripy takes only 320 bytes of user memory. I wrote it to conserve precious memory for other programs that you might want to keep in your 100.

You can use Scripy with practically any parallel printer. A 12K documentation explains how to imbed control codes within text to access special printer functions. This file includes the Scripy program and a default configuration program. You can easily extract these programs from the text to create Scripy.CO and CFIG.BA. Full instructions are given.

In celebration of my first Public Works column, I offer Scripy.CO.

Just download Scripy.DO from the 80 Micro BBS and you will have it all.

Spread.BA is a Basic spreadsheet program with a long history. It was first called Minivc.BA and was written by Terry Dettmann for the now-defunct Basic Computing magazine. It has been rewritten and modified several times by others and has made its way into the public domain.

The version of Minivc that I like is not the latest version (you'll need Minivc.BA and Minivc.DO), but for my purposes it offers enough functions. I prefer this Basic PD spreadsheet commercial machine-language versions. Machinelanguage programs for the 100, unless they are on a ROM chip, need twice as much memory as their size to run. They have a storing location and a running location, and space must be allocated for both. Mort.DO is a loan-amortization template for Minivc; and Mortdo.DO gives instructions for setting up the template to meet your needs. I believe that Compuserve has the latest version of Spread.BA if you prefer it.

Disk Goodies

Disk access with the Tandy Portable Disk Drive is the name of the game these days. John Heilman's DSKMGR.CO and related utilities are available through Compuserve only, according to its documentation file. Another version of DSKMGR is available from the author on Pico magazine's BBS at 603-525-4438 (300/1,200 baud, 8-bit words, no parity, 1 stop bit). Since the Pico BBS was down due to technical problems, I have not verified the official status of this program with regard to its PD distribution.

DSKMGR provides a menu-driven access to the Tandy Portable Disk Drive. It reminds me of the commercial program TS-DOS from Traveling Software. Its functions include a menu of available programs on the disk or in RAM and load, save, save all, erase disk files, kill RAM files, and format commands. This program is much easier to use than Floppy.CO, which Tandy supplies with its drive.

DBNEW.BA is a good PD data-base

program by Bob Ripley. It sorts by any column either numerically or alphabetically. It searchs for up to 10 items on any column or columns. Operators of "or," "and," "less than," "greater than," and "not" are allowable. You can send the results of this search to cassette, printer, disk, liquid-crystal display (LCD), CRT, or RS-232.

DBNEW prints data in columns, on address labels, postcards, or any-size paper (with return address). It also can print a single variable on a line. Four-function math is allowed with a single operator between columns. DBNEW also totals columns and prints the results in an additional column.

You can select additional printing options such as single field per line, skipping lines between records, printing of only selected fields, multiple copies, and batch sorting and printing. You can create from one to 16 data fields with DBNEW. The only problem with DBNEW is the size of its documentation file: approximately 17K. DBNEW and this file do not both fit in your 100 at the same time.

More Utilities

Rick Perry's Change.BA is a must if you plan to download or upload files between computers over the telephone. Change is a Model 100 utility program that incorporates menu-driven directory access and manipulation, conversion of binary CO files into ASCII-hexadecimal (hex) DO files, and vice versa. You can upload and download these ASCII-coded files easily using the 100. If a BBS has stored machine-language files in the ASCII-hex format compatible with Change, then a simple conversion using Change is all you need to install those programs. It also converts Lucid Calcsheet files with the CA extension to CO and ASCII-hex DO files.

I've written other utilities that I'm now offering for further distribution in the PD market. Again, these programs have been around awhile in the Washington, DC, area.

Length.CO is a 200-byte, machine-language, memory-management program. Length quickly gives you a screen display with the name and length of each file as well as the amount of memory tied up in the Basic and Paste buffers, the setting of your Himem pointer, the number of Maxfiles you have allocated, and the number of bytes free. To conserve screen space so all this information can fit, Length does not display file-name extensions. Hidden file names are also not displayed.

You do not need Change to download Length from the 80 Micro BBS. A Basic program called Length.BA creates Length.CO and saves it. You can then kill

PUBLIC WORKS

Length.BA after saving a copy for archival purposes.

I wrote SaveM.BA and LoadM.BA for program-development purposes. When I write a machine-language program, I use a Model III or 4 editor/assembler. Since Z80 code is an extension of the 100's 8080, I can just program in Z80 with codes that are compatible. After saving the file, I use Orcterm/CMD, a PD program for the Model III, to convert the compiled file to a straight ASCII-hex file and send it to the 100.

LoadM.BA reads the file on the 100. creates the machine-language program. and saves it as a CO file. If all goes right, my program runs as is on the 100. SaveM.BA does just the opposite. It creates an ASCII-hex file for uploading to another computer for storage. A SaveMcreated file also includes a file name. which LoadM can read, and a checksum to make sure the upload/download was proper. The file SAVNLD.DO combines both of these programs along with instructions in much the same way that Scripy.DO does.

All PD software discussed in the Public Works column is available for downloading from the 80 Micro BBS, unless otherwise noted, at 603-924-6985 (300/ 1,200 baud, 8-bit words, no parity, 1 stop bit). For the convenience of 80 Micro readers, I'll also make available a 31/4inch Model 100 disk containing as many PD programs as will fit on the disk. Specify which programs you want so I can include those on the disk.

For those who have III/4 or MS-DOS computers (and also Model I LDOS) and the know-how, software, and null-modem cable to transfer ASCII programs to their 100s, I can also provide a 51/4-inch disk with these programs on it. If I don't get too many requests, I'll even make a cassette for you. Be prepared for me to turn you down on this if I get inundated, so please send a self-addressed, stamped envelope for tape requests.

Send \$5 for any disk or tape to my home address given below and specify your format. Please include a gummed return-mailing label if possible.

Next month's column will talk about PD software distributors, covering most TRS-80 and MS-DOS microcomputers. I'll also include more information on Club 100.■



Thomas Quindry has written for 80 Micro since 1980. Write Tom at 6237 Windward Drive, Burke, VA 22015. Enclose a stamped, self-addressed envelope for a reply.

You have a large technical audience that speaks English and is in need of the kind of microcomputer information that CW Communications/Peterborough provides.

Provide your audience with the magazines they need and make money at the same time. For details on selling 80 Micro, inCider, HOT CoCo, and **RUN** contact:

SANDRA JOSEPH WORLD WIDE MEDIA 386 PARK AVE. SOUTH NEW YORK, N.Y. 10016 PHONE-(212) 686-1520 TELEX-620430

Moving? Subscription Problems?

Get help with your subscription by calling our new toll free number:

1-800-227-5782

between 9 a.m. and 5 p.m. EST. Monday-Friday.

If possible, please have your mailing label in front of you as well as your cancelled check or credit card statement if you are having problems with payment.

If moving, please give both your old and new addresses.

THE SMART WAY TO SAVE YOUR 80 Micro

You'll find all your favorite issues of 80 Micro in minutes—and in great condition—with smart-looking binders or file cases from Jesse Jones.

Sturdy, protective file cases make for easy access to each issue, while rugged binders allow magazines to lay flat for easy reference. Both hold 12 issues, are custom-designed in green with gold spine lettering, and are unconditionally quaranteed.

Order today!

File Cases: \$6.95 ea.; 3/\$20; 6/\$36. Binders: \$8.50 ea.; 3/\$24.75; 6/\$48. YES! Please send me protection for my 80 Micro: File Cases I enclose my check or money order for \$ _____ State ___ US currency only. Outside US, add \$2.50 per item for postage and handling. Please allow 4-6 weeks for delivery. MAIL TO: Jesse Jones Box Corp.

PO Box 5120-Dept. 80 M

Philadelphia, PA 19141

Photo by Richard Quindn

"I have found something in almost every issue that has been worth the price of the subscription. I am amazed at the broad spectrum of the technical articles you publish, with ample material for both novice and advanced programmer."

Roger L. Holstege...MD

And with 6 to 12 new programs for your Tandy computer in every issue, you too will find something each month that's worth the low cost of your subscription! Just type them in, and they're yours. Spreadsheets, word processors, all kinds of home, business and personal applications, plus helpful utilities that make all your programs easier to write, debug and use.

VALUABLE HARDWARE PROJECTS

Want more value? How about 80

Micro's money saving hardware projects you build yourself...or our frequent patches and enhancements that make commercial software programs even better.

PROGRAMMING TECHNIQUES & TUTORIALS

You'll add to the value of your computer and get more out of every hour you spend computing with expert guidance from 80 Micro's programming techniques that help you streamline and improve programs. In addition, 80 Micro's step-by-step tutorials keep you ahead of today's fast-moving technologies like nothing else.

HARDWARE & SOFTWARE REVIEWS

Avoid even one chancey hardware purchase, and you've saved enough to repay years of 80 Micro subscriptions! You'll save yourself a bunch of time and hassle, too, with 80 Micro checking out new software for you. Zero in on programs and products you want and skip the clunkers.

➤ For even quicker service, **☎ CALL TOLL FREE**1-800-258-5473 (in NH, dial 1-924-9471) and charge it to your credit card!



THE MOST WIDELY READ MAGAZINE IN ITS FIELD

80 Micro is the most widely read magazine serving Tandy users today, with the largest editorial staff in its field. It's the oldest and most authoritative, too, so you know you can trust the help and advice you find in every issue.

START SAVING NOW WITH 48% OFF THE COVER PRICE!

Yes it's true. You don't even have to wait for your first issue to start saving with 80 Micro! Just use the coupon below or return the postpaid card opposite and you'll start receiving 80 Micro every month at a full 48% off the Newsstand Rate. If you're ever dissatisfied, for any reason, you'll be reimbursed for all un-delivered issues. Guaranteed! So do it now. And get 80 Micro's value working for you, every month from now on!

* TRS-80 is a trademark of Radio Shack, a division of Tandy Corp.

| every issue. Enter my monthly issues at the Ir \$24.97! I save a full 48 | ntroductory Rate of | just |
|--|---------------------|------|
| ☐ Payment enclosed | ☐ Bill me | |
| Name (Please Print) | | |
| Address | | Web. |
| | - | Zip |
| City | State | |

ustration by Dave Ridley

Take Control of Your Video

Because the Model I and Model III video displays were memory mapped, programs could create fast or animated displays by using a number of video tricks. Many Basic programs used Peeks and Pokes to write directly to the video screen; assembly-language programs wrote directly to video memory.

The Model 4 video display isn't memory mapped, so these programming techniques at first seem impossible. When a program sends a request to Model 4 TRSDOS to write to video memory, the operating system must move the stack to low memory, bank-switch the video display into high memory, write to video memory, and then bank-switch the display out to restore the high-memory area. The process is fast, giving programs an extra 2K of available memory, but it makes direct video access nearly impossible.


There are at least two ways to gain almost instant access to the Model 4's video display. The first and most dangerous is to send the necessary bits out port 84 hexadecimal (hex) to pull the video display into normal, addressable memory. Unfortunately, any operating-system access of video memory or the keyboard type-ahead buffer ends up switching the video display back out of main memory. Furthermore, calls to high-memory drivers and filters are made to video memory, and the computer will almost certainly lock up.

A much safer technique employs the @VDCTL supervisor call (SVC). Four subfunctions of this SVC let a program send either a full 1,920-byte buffer or a single 80-byte line to the video display, or obtain a copy of the current video display in either a full buffer or a single line. Used judiciously, the @VDCTL SVC can duplicate most of the Peeks and Pokes of older programs while following the normal rules of Model 4 programming.



System Requirements

Model 4/4P/4D 64K RAM Basic



I recently decided to convert some Model I Basic subroutines for a Model 4 program I was writing. The results, which are demonstrated in Program Listings 1 and 2, were well worth the effort and let me create screen effects I've never seen in Model 4 programs. Although the listings merely demonstrate simple techniques, they give you the tools you need to spice up screen displays in your own programs.

Finding a Buffer

The major difficulty in using the buffer functions of @VDCTL from Basic is finding a suitable 1,920-byte screen buffer (80 columns by 24 lines). You can try putting the buffer in an integer array, as I first did, but the array variables tend to move around in Basic. Every time a new simple (nonarray or scalar) variable is used, Basic moves the arrays up in memory to make room. You either have to define simple variables at the beginning of the program or spend considerable processing time ascertaining the integer-array buffer's address each time the program accesses it.

Protected high memory is another possible location for the buffer, but the @VDCTL SVC only performs buffer-to-screen transfers if the buffer resides below 0EC01 hex. I found that moving the High\$ variable that low to protect a buffer left too little room for a complex

Basic program and proved unworkable.

The solution lies in manipulating Basic's pointers to four of the tables it keeps in memory. The tables contain the program listing in tokenized form, simple variables, array variables, and dynamic string space; each is referenced by a pointer. It should be possible to manipulate the pointers to include a fifth memory area for the screen buffer that could go above Basic itself and below the first Basic table, which is the program listing. One program could create the buffer and a second program could be loaded into memory to locate the video buffer by looking at Basic's pointers. There's a catch, however, that makes changing the pointers risky and difficult. I'll tell you about it later.

To examine and experiment with Basic's pointers, enter the following commands from TRSDOS Ready:

> DEBUG (E) BASIC.BASIC

The first command loads the extended debugger into high memory and protects it there. The second command calls Basic along with its password, letting Debug take control. As Basic loads, the Debug screen appears before Basic initializes itself. Press "G" and enter to see Basic's copyright message. Now, whenever you press the break key, Debug takes over control from Basic and you can search through memory. To return

THE NEXT STEP

to Basic, press "G" and the enter key again. Be careful not to change any register values while in Debug.

Once you've entered Basic and reentered Debug, type S followed by D7100. You'll see a 256-byte memory page that includes Basic's table of pointers to various memory areas. If you experiment by running short Basic programs that define simple and array variables and strings, you will soon discover which addresses point to which tables (see The Next Step, May 1986, p. 88, for a more detailed discussion of how Basic stores variables).

Resetting the pointers 1,920 bytes higher in memory and leaving a screen buffer below the Basic tables should be simple, but it isn't. As soon as Basic executes a New or Load command, all the pointers are reset to their original values and the buffer is destroyed. I soon realized that another value elsewhere in Basic sets the pointers.

In Model 4 Basic versions 01.01.00 and 01.01.01 (supplied with TRSDOS 6.2, 6.2.1, and Logical Systems Inc.'s new LS-DOS 6.3), the value is stored at memory location 6E9E hex. If you increase the 2-byte value in that location and execute a New or Load command, Basic resets its pointers higher in memory and leaves a protected memory buffer that your programs can use for any purpose.

A program can create a screen buffer, tuck machine-language programs into protected memory, or use the memory to pass data from one program to another. Other programs can find the buffer by examining the value at 6E9E hex and subtracting a fixed offset to locate the beginning of the protected area (you have to choose the offset and then code it into the programs that will use the buffer).

Armed with this knowledge and able to establish a low-memory buffer, you should find this month's demonstration programs easy to understand.

The Moment of Creation

Setup (Listing 1) is meant to be run at the beginning of each Basic session. It begins by finding the current value at 6E9E hex and adding an offset large enough to make room for a short machine-language routine and a full screen buffer (line 60). The machine-language subroutine that the program stores in the beginning of the protected area receives an address and a function number from Basic and calls the @VDCTL SVC.

Listing 1 also fills the last 3 bytes of the buffer with zeros. Basic expects there to be 3 zero bytes immediately preceding a program in memory. If the ze-

Program Listing 1. Setup. 18 1 Setup Routine (SETUP/BAS) for Fast Video Displays 97 This program must be run exactly ONCE before running the Video Demonstration Program 28 99 171 30 40 100 BASE% = PEEK(&H6E9E) + VAL("&h"+ HEX\$(PEEK(&H6E9F) * 256)) 3398 110 NEW.BASE% = BASE% + 10 + 1920 + 3 120 POKE &H6E9E, NEW.BASE% AND 255 1896 130 POKE &H6E9F, ((NEW.BASE% AND -256)\256) AND 255 140 FOR I% = 0 TO 9 2878 1011 READ BYTE\$ 938 POKE BASE& + I&, VAL("&h" + BYTES) 2196 168 180 FOR IS = NEW.BASES-3 TO NEW.BASES 2286 POKE IN, 8 198 200 NEXT 1% 210 RUN "DEMO/BAS" 220 ' 639 1078 219 228 500 DATA 1A: LD A, (DE) ;Get @VDCTL sub-function ;Put sub-function into B ;Get LSB of buffer addr. 661 510 DATA 47: LD B,A A, (HL) 528 DATA 7E: LD ;Point to MSB of address 538 DATA 23: INC 657 H, (HL) ;Get MSB of buffer addr. 548 DATA 66: 558 DATA 6F: 665 LD 682 841 DATA 6F: LD L,A A,15 28H :HL ==> video buffer 560 DATA 3E, 0F: ; @VDCTL SVC number ;Call @VDCTL DATA EF: RST ;Return to Basic 685 End

```
Program Listing 2. Demo.
10 'This is the demonstration program: DEMO/BAS
20 ' You must run SETUP/BAS before this program
                                                                                                        97
98
30
                                                                                                        170
95 ' Set up the video array
100 DIM VIDEOS(24)
                                                                                                      1021
110 BUFFER% = PEEK(&H6E9E) + VAL("&h" + HEX$(PEEK(&H6E9F)*256))
       1923
                                                                                                       1103
     ADDR% = BUFFER®
128 FOR LINE = 1 TO 24
148 POKE VARPTR(VIDEOS(LINE)),88
158 POKE VARPTR(VIDEOS(LINE))+1, ADDRE AND 255
                                                                                                       1210
                                                                                                       2844
                                                                                                       2816
        POKE VARPTR(VIDEO$(LIN%))+2,((ADDR% AND -256)\256) AND 255
160
                                                                                                       3674
        LSET VIDEOS(LIN%)
170 ADDR% = ADDR% +
180 NEXT LIN%
                                                                                                       1224
                                                                                                        800
     CALL.ADDR% = BUFFER% - 16
                                                                                                      1646
208 'Set up arrays and strings for demonstration
210 DIM A$(30), E$(24)
220 FOR LOOP% = 1 TO 30
230 A$(LOOP%) = STRING$(LOOP%, "-") + "LINE" + STR$(LOOP%)
                                                                                                        146
                                                                                                      1074
                                                                                                       1294
        A$(LOOP&) = A$(LOOP&) + STRING$(80 - LEN(A$(LOOP&)), "-")
                                                                                                       3339
240
250 NEXT LOOP&
                                                                                                        885
260 FOR LOOP$ = 1 TO 21

270 C1$ = C1$ + CHR$(191) + "

280 C2$ = C2$ + CHR$(140) + "
                                                                                                       1298
                                                                                                       1546
     NEXT LOOP&
298
                                                                                                        889
                                                                                                        633
310 C.NRML$ = STRING$(27,32) + "Press any key to continue"
320 FOR LOOP% = 1 TO LEN(C.NRML$)
                                                                                                       4186
338
        CH$ = MID$(C.NRML$,LOOP$,1)
IF CH$ = * * THEN C.INV$ =
                                                                                                       1831
                            THEN C.INV$ = C.INV$ + CH$ ELSE C.INV$ = C.I
340
     NV$ + CHR$(ASC(CH$) + 128)
NEXT LOOP$
                                                                                                       4836
                                                                                                      886
1113
360 PRINT CHR$(15);
                                                      'Turn off cursor
980
998 '
1888 CLS
                                                                                                        162
              Running borders
                                                                                                         451
1005 WHILE INKEY$<> "": WEND
                                                      'Empty type-ahead buffer
                                                                                                      1641
1010 LSET VIDEOS(12) = C.NRMLS
                                                                                                       1748
      FUNC& = 5
1838 FOR LOOP% = 1 TO 4
1848 LSET VIDEO$(1) = MID$(C1$,LOOP%)
                                                                                                       1295
                                                                                                       2185
         LSET VIDEO$(24) = MID$(C1$,LOOP$)
LSET VIDEO$(2) = MID$(C2$,5-LOOP$)
LSET VIDEO$(23) = MID$(C2$,5-LOOP$)
1050
                                                                                                       2287
                                                                                                       2287
1868
1878
                                                                                                       2307
                                                                                                       2236
          CALL CALL.ADDR& (BUFFER&, FUNC&)
1080
1898 NEXT LOOP%
1188 IF INKEYS = "* THEN GOTO 1838
1998 ' Scroll a line down the s
                                                                                                         936
                                                                                                       1922
              Scroll a line down the screen
                                                                                                         211
2000 CLS
                                                                                                         452
2010 FUNC% = 6: CALL CALL.ADDR% (BUFFER%, FUNC%): FUNC% = 5
                                                                                                       3377
2020 FOR LOOP% = 1 TO 6
2030 FOR NEW.LINE% = 1 TO 24
                                                                                                       1297
                                                                                                       1672
            OLD.LINE% = NEW.LINE% -1: IF OLD.LINE% = 0 THEN OLD.LIN
2848
                                                                                                       4060
             LSET VIDEO$(OLD.LINE%) = CLR$
LSET VIDEO$(NEW.LINE%) = A$(LOOP%)
CALL CALL.ADDR% (BUFFER%,FUNC%)
2050
                                                                                                       2183
                                                                                                       2467
                                                                                                       2300
2070
             FOR PAUSE% = 0 TO (6-LOOP%) * 20: NEXT PAUSE%
                                                                                                       3039
          NEXT NEW.LINE%
                                                                                                       1263
2898
       NEXT LOOP
                                                                                                         929
2988
                                                                                                         212
              Scroll a line up the screen
 3000 CLS
                                                                                                         453
                                                                                         Listing 2 continued
```

THE NEXT STEP

```
Listing 2 continued
   3010 FUNC% = 6: CALL CALL.ADDR% (BUFFER%,FUNC%): FUNC% = 5
3020 FOR LOOP% = 1 TO 6
3030 FOR NEW,LINE% = 24 TO 1 STEP -1
                                                                                                                                         3378
                                                                                                                                         1298
                                                                                                                                         2147
                   OLD.LINE% = NEW.LINE% + 1: IF OLD.LINE% = 25 THEN OLD.L
   3848
                                                                                                                                  ..
                                                                                                                                         4893
                   LSET VIDEO$(OLD.LINE%) = CLR$
LSET VIDEO$(NEW.LINE%) = A$(LOOP% + 6)
CALL CALL.ADDR% (BUFFER%, FUNC%)
FOR PAUSE% = 8 TO (LOOP%-1) * 28: NEXT PAUSE%
   3050
                                                                                                                                         2184
                                                                                                                                         2629
   3868
   3070
                                                                                                                                         2381
   3888
                NEXT NEW.LINE&
                                                                                                                                         1264
                                                                                                                                           930
   3100 NEXT LOOP&
                                                                                                                                           283
   3980
   3990
                     Scroll 30 lines of text down the screen
                                                                                                                                         454
3379
   4000 CLS
   4018 FUNC% = 6: CALL CALL.ADDR% (BUFFER%, FUNC%): FUNC% = 5
4020 FOR LOOP% = 1 TO 30
4030 IF LOOP% <= 24 THEN SCREEN% = LOOP% ELSE SCREEN% = 24
4040 FOR LINES% = 1 TO SCREEN%
                                                                                                                                         1344
                                                                                                                                         3509
                                                                                                                                         1861
   4050
                   LSET VIDEO$(LINES%) = A$(30 - LOOP% + LINES%)
                                                                                                                                         3002
                                                                                                                                         1065
2238
938
               NEXT LINES&
CALL CALL.ADDR& (BUFFER*, FUNC%)
   4888 NEXT LOOPS
            FOR LOOPS = 1 TO 24
FOR LINESS = 23 TO LOOPS STEP -1
                                                                                                                                         1354
2250
   4100
                    LSET VIDEO$(LINES&+1) = VIDEO$(LINES&)
                                                                                                                                         2735
   4128
                NEXT LINES%
LSET VIDEO$(LOOP%) = CLR$
                                                                                                                                         1862
                                                                                                                                         1869
   4148
                CALL CALL.ADDR& (BUFFER&, FUNC%)
                                                                                                                                         2236
   4150 NEXT LOOP&
   4988
                                                                                                                                           284
                                                                                                                                           214
   4998
                     Scroll a line left and right
   5000 CLS
                                                                                                                                            455
                                                                                                                                         3388
   5010 FUNC& = 6: CALL CALL.ADDR% (BUFFER%, FUNC%): FUNC% = 5
   5020 FOR LINES = 1 TO 4
5030 FOR START% = 1 TO 79
5040 RET VIDEOS(12) = LEFTS(AS(LINES%), START%)
5050 LSET VIDEOS(13) = MIDS(AS(LINES%+4), 81-START%)
5060 CALL CALL ADDR% (BUFFER%, FUNC%)
                                                                                                                                         1363
1587
                                                                                                                                         3080
                                                                                                                                          2334
                                                                                                                                         1886
                FOR STARTS = 1 TO 80
                                                                                                                                          1584
   5080
                   R START = 110
LSET VIDEO$(12) = MID$(A$(LINES*),START*)
RSET VIDEO$(13) = LEFT$(A$(LINES*+4),88 - START*)
    5090
                                                                                                                                         2838
    5100
                                                                                                                                         3226
                    CALL CALL.ADDR& (BUFFER&, FUNC&)
                                                                                                                                          2298
    5120
                NEXT STARTS
                                                                                                                                         1082
   5130 NEXT LINES&
                                                                                                                                         1000
                                                                                                                                           285
   5990 '
                                                                                                                                           215
                         Blinking prompt
   6000 CLS
6010 FUNC% = 6: CALL CALL.ADDR% (BUFFER%,FUNC%): FUNC% = 5
6020 PRINT CHR$(16); CHR$(17); 'enable inverse video
6030 LSET VIDEO$(10) = C.NRMLS
6040 LSET VIDEO$(15) = C.INV%
6050 CALL CALL.ADDR% (BUFFER%,FUNC%)
6060 IF INKEY$ <> ** THEN GOTO 6100
6070 FOR PAUSE% = 1 TO 50: NEXT PAUSE%
6080 LSET VIDEO$(15) = C.INV$
6090 LSET VIDEO$(15) = C.NRML$
6100 CALL CALL.ADDR% (BUFFER%,FUNC%)
6110 FOR PAUSE% = 1 TO 50: NEXT PAUSE%
6120 IF INKEY$ = ** THEN GOTO 6030
6130 CLS
    6000 CLS
                                                                                                                                            456
                                                                                                                                         3381
                                                                                                                                         1662
1817
                                                                                                                                         1747
2238
                                                                                                                                         1996
                                                                                                                                         2281
                                                                                                                                         1746
1828
                                                                                                                                          2234
                                                                                                                                         2276
                                                                                                                                         1934
                                                                                                                                         460
3385
    6130 CLS
    6140 FUNC% = 6: CALL CALL.ADDR% (BUFFER%, FUNC%): FUNC% = 5
6150 PRINT CHR$(14);
                                                                                                                                          1163
                                                                                                                                            452
                                                                                                                                            End
```

ros are not present. Basic often reports syntax errors where none exist and apparently destroys both the program and data in memory.

Listing 1 ends by running a second program, Demo (Listing 2). The Run command, like New and Load, forces Basic to reset its table pointers based on the value at 6E9E hex. Since that value has been changed, a protected buffer area is now ready for programs to use. The buffer won't disappear until control returns to TRSDOS.

The Payoff

Listing 2 assumes Listing 1 has already created a 1,933-byte buffer in memory. It has no way to check that assumption because the address originally stored at 6E9E varies for different versions of Basic and changes when you add a Basic enhancement package. If you write programs only for yourself and always use the same version of Basic, you can include checks in both programs that determine if the buffer has been created.

Listing 2 begins by using the current value at 6E9E to find the beginning of the buffer. Then it points 24 strings of 80 characters each at the buffer. The latter process deserves explaining.

If you use the VARPTR statement to find the location of a numeric variable, Basic returns the address of the variable's value. However, when you use VARPTR with a string variable, Basic returns the address of a 3-byte data structure called a "string descriptor." The first byte of the string descriptor contains the length of the string; the next 2 bytes contain the address of the first character of the string.

By changing the values in the string

descriptor, you essentially create a new string in memory at a location that you determine. The new string can be anywhere: in the string storage area, in a file buffer, or, as in Listing 2, in the memory buffer that Listing 1 created. On the Model I or III (or the Model 4 in Model III mode), you can point a string directly at video memory—a powerful technique for creating certain kinds of graphics displays. (See Encyclopedia for the TRS-80, Wayne Green Inc., volume 9, pp. 79–89, for examples.)

The loop between lines 130 and 180 of Listing 2 points 24 strings to the memory buffer and sets the length of each at 80 characters. The strings continue to point to that area unless they are used on the left side of an assignment (or Let) statement. Throughout the remainder of Listing 2, these 24 strings in the Video\$ () array represent the 24 lines on the Model 4 screen.

What makes these strings valuable are Basic's LSet and RSet commands. Unlike the Let command or simple assignment, these commands don't change a string's descriptor. When Basic executes LSET A\$ = B\$ it copies B\$ into the present location of A\$. If the two strings are the same length, A\$ contains an exact copy of B\$. If they are different lengths, LSet either adds spaces or truncates B\$ to fit into the current length of A\$. RSet works in exactly the same manner, but it adds spaces at the beginning of B\$, if necessary, to make it fit into the current A\$ string.

LSet and RSet are normally used to place data in random-access file buffers. RSet is also useful for displaying information right-justified in a table, something that Print Using is incapable of doing. Together, LSet and RSet also allow Listing 2 to perform some video trickery.

Lines 200–360 create additional strings for use in the video demonstrations. The A\$ array contains 30 strings of dashes and the phrase "Line nn" (nn is the number of each line). C1\$ and C2\$ each contain graphics blocks and spaces. CLR\$ is a null string that, along with LSet, clears a video line. Finally, C.NRML\$ contains a prompt string; C.INV\$ holds the same string, but the high bit of each alphabetic character is set.

At the end of Listing 2's initialization section (line 360), the Print CHR\$(15) command turns off the cursor so that a blinking line won't get in the way of the video screens in the demonstration.

Illustrating the Point

Each section of the demonstration works in essentially the same way. Characters are placed in the memory buffer with LSet and RSet, and the buffer is




CALL TOLL-FREE FOR PRICES 1-800-248-3823



EPSON™ PRINTERS

LX-86 Dot Matrix Printer 80 Column FX-85 Dot Matrix Printer 80 Column FX-286 Dot Matrix Printer 132 Column LQ-800 Dot Matrix Printer 80 Column LQ-1000 Dot Matrix Printer 132 Column EX-800 Dot Matrix Printer 80 Column EX-1000 Dot Matrix Printer 132 Column LQ-2500 Dot Matrix Printer 132 Column Epson 4201 High Speed Printer DX-20 Daisy Wheel Printer DX-35 Daisy Wheel Printer HI-80 Plotter Printer

EPSON™ FX-85



TANDY™ 3000 COMPUTERS

25-4001 Tandy 3000 1.2 Meg Drive 512K 25-4010 Tandy 3000 20 Meg Hard Drive 512K 25-4011 Tandy 3000 40 Meg Hard Drive 640K 25-4050 1.2 Meg Disk Drive Kit 25-4051 360K Disk Drive Kit 25-4060 Hard Disk Controller 25-4061 40 Meg Hard Drive Kit 25-4062 20 Meg Hard Drive Kit 25-4103 MS-DOS 3.2/Basic/Deskmate 25-3046 Deluxe Text Display Adapter 25-3047 Deluxe Graphics Display Adapter 26-5111 VM-1 Monochrome Monitor 26-5112 CM-1 Color Monitor

*Monitors not included

TANDY™1000 SX \$840°°*

384K 2 Disk Drives 25-1051

TANDY" 1000 COMPUTERS

25-1050 Tandy 1000EX 256K 1 Disk Drive

25-1061 Tandy 1000EX External Drive 360K 25-1011 Memory Plus Board 256K and DMA 25-1062 EX Memory Plus Board 128K and DMA 25-1012 8087 Math Co-Processor 1000/1200 25-1020 VM-4 Monochrome Monitor 25-1022 CM-10 Color Monitor 25-1023 CM-5 Color Monitor 25-1508 MS-DOS/GW Basic Reference Manual 30051030 PBJ Multifunction Board 512K DMA 30051510 ZuckerBoard OK Memory DMA 30051530 ZuckerBoard Multifunction 512K DMA 30281410 256K Memory Chips (Each)

*Monitors not included

TANDY™ 102 \$370°° 24K Portable Computer 26-3803



TANDY™ PORTABLE COMPUTERS 26-3804 Tandy 100,102,200,600 AC Adapter

26-3805 Tandy 100,102,200 Acoustic Coupler 26-3816 Tandy 100 8K Ram Kit 26-3817 Tandy 102 8K Ram Kit 26-1409 Tandy 100,102,200,600 Printer Cable 26-1410 Tandy 100,102,200,600 Modem Cabie

26-3860 Tandy 200 24K Portable Computer 26-3866 Tandy 200 24K Memory Upgrade

26-3901 Tandy 600 Portable Computer 26-3910 Tandy 600 92K Ram Upgrade

26-3808 Tandy Portable 31/2" Drive

COLOR COMPUTERS 26-3127 Color Computer 2 64K 26-3334 Color Computer 3 128K 26-3131 Color Disk Drive 0 26-3132 Color Disk Drive 2nd 26-3008 Dual Gyrating Joysticks 26-3012 Deluxe Joystick (Each) 26-3512 CM-8 RGB Color Monitor 26-3124 Multi-Pak Interface 26-3025 Color Mouse 26-3145 Hard Disk Interface Serial to Parallel Epson Serial to Parallel Centronic

TANDY" PRINTERS 26-2800 DWP-520 Daisy Wheel 26-2801 DWP-520 Tractor 26-2812 DWP-230 Daisy Wheel 26-2813 DWP-230 Tractor 26-2810 DMP-2110 Dot Matrix 26-2830 PC-695 Color Plotter 26-1279 DMP-2200 Dot Matrix 26-1276 DMP-105 Dot Matrix 26-1277 DMP-430 Dot Matrix 26-1280 DMP-130 Dot Matrix 26-1269 Printer Controller

26-2820 Printer Selector Interface

HARD DRIVES

25-1007 HDController Tandy 1000 25-1025 10 Meg HD External 25-1029 20 Meg Hard Card 26-4157 Cable Kit (6000 & 16) 26-4171 35 Meg Hard Disk Primary 26-4172 35 Meg Hard Disk Secondary 26-4173 70 Meg Hard Disk Primary 25-3020 Tape Cartridge System 25-4066 20 + 20 Meg DCS 25-4064 20 Meg Internal DCS 26-1245 10 Meg DCS

MONITORS & CARDS

25-3010 Monochrome Monitor 25-3045 Dual Mode Adapter Amdek 300A Monitor Amber Amdek 300 Monitor Green Amdek 310A Monitor Amber Amdek 722 EGA Color Monitor Hercules Graphics Adapter Paradise Color/Mono Adapter Paradise EGA Adapter Card Video 7 Mono Graphic Adapter Video Plus Adapter (CC) Trackstar Apple Board

For Technical Questions and Information CALL 1-517-625-4161 FOR ORDERS ONLY CALL 1-800-248-3823 Monday thru Friday 9 am - 6 pm Saturday 9 am - 3 pm EST. 124 South Main Street, Perry, MI 48872

THE NEXT STEP

copied to the screen with a call to function 5 of the @VDCTL SVC. The quickest way to clear the memory buffer is to clear the screen (CLS) and use function 6 of @VDCTL.

The first demonstration (lines 1000–1100) puts a moving border at the top and bottom of the screen. It does this by copying different portions of C1\$ and C2\$ into the buffer during each iteration of the loop and then copying the buffer to the screen. At the end of the loop, the program checks whether the user has pressed a key; if not, the entire process starts over.

The second and third routines (lines 2000–3100) show how a single line is scrolled up and down the screen. At full speed, the line moves too quickly to be seen clearly, so I've built a variable-speed pause into each routine. The technique is simple: During each iteration of the inner loops, one line is blanked out and a string is copied into the next video line before @VDCTL is invoked.

The fourth routine (lines 4000–4150) is a little more complicated because it scrolls an entire display down the screen. Once again, lines are copied into set positions in the video memory between each call to @VDCTL. This routine also shows how technique slows down appreciably when all 24 video lines have to be scrolled.

The fifth routine demonstrates horizontal scrolls and shows how LSet and RSet pad the target strings with spaces. While one line scrolls to the right, the one below it scrolls left. The effect is reminiscent of two arrows passing in midair.

The final demonstration (lines 6000–6120) shows how you can make a prompt blink in Basic. If you remove the timing loops in lines 6070 and 6110, the blinking is so fast that the lines become blurry. You will probably want to adjust the timing values to fit your sense of what's legible and pleasing.

Think of the Possibilities

Besides using the buffer to prepare a screen display, you can use it to capture the current contents of the screen. You could write a program that lets the user type anything anywhere on the screen, then capture the contents and save them in a disk file by pressing a specific key. With a little work, you could make a useful "video notebook" or index-card program.

If you like having a screen buffer, try creating a version of Basic that always boots up with the buffer in place, making a setup program like Listing 1 unnecessary. The exact way to do this depends on which Basic version you use, but I can give some general guidelines.

Start by making a new copy of Basic;

you can use a command like COPY BA-SIC/CMD.BASIC TO VBASIC/CMD from TRSDOS Ready. You need not make a new copy of the Basic/OVL (overlay) file, since both the old and new versions of Basic can use the same low-memory overlay.

The goal is to permanently change the value at 6E9E hex in your new version of Basic. Normally, you could just look at the present value with Debug, add an offset for the desired buffer size, and add a patch to VBasic/CMD. Things aren't that simple. The value at 6E9E hex isn't put there when Basic loads; rather, it is set by part of Basic's initialization routine.

Use Debug to find the current value stored at 6E9E hex, and search VBasic/CMD either in memory or on disk for the commands that placed the value there. I found Misosys Inc.'s LS-FED II disk editor to be ideal for this task and simply asked it to search the entire VBasic program on disk for the correct value. Finally, you can either change the value directly with a disk editor or have the Patch command do it for you.

Putting the machine-language routine in memory at the beginning of the buffer is more problematic. My best advice is to poke it there at the beginning of each program that uses the buffer area. Basic fiddles around with so much memory during its initialization that it isn't safe to assume you can write a patch that will load the routine for you.

A final warning: Always test patches like these—and programs that use them—with the disk-drive doors open. Then you can reboot if anything goes wrong. If you have a hard disk with a write-protect switch, turn on the switch before running your program. If your hard disk doesn't have a protect switch, at least use the System command from TRSDOS to write-protect it before you enter VBasic.

It is amazing how a simple bug can cause a runaway program that tries to write to a disk drive. But with a few precautions, you can write any program you wish, and know that the worst that can happen is your computer will freeze and you'll have to reboot—with all your disk files still in one piece.



Write Hardin Brothers at 280 N. Campus Ave., Upland, CA 91786. Enclose a stamped, self-addressed envelope for a reply. You can also contact Hardin on Compuserve's WE-SIG (PCS-117).



January 1984: Tandy's Model 2000 and an MS-DOS overview; also, an Assembly language tutorial.

February 1984: The Creator—new and improved data base management, also, tabulate and analyze opinion polls.

March 1984: Hinrich's word processor, a Ill to 4 conversion program, and a Machinelanguage arcade game.

April 1984: CP/M digest, Model III/4 conversion program, pie and bar chart program, and new Scripsit characters.

May 1984: Telecommunications special, VisiCalc enhancements, Pascal, and a program that eases math anxiety.

June 1984: Tape to disk transfer program, award-winning graphics, and a business report analyzer.

July 1984: Guide to Disk Operating Systems, GW-Basic, and a Machine-language minimizer.

August 1984: Games issue, Model 4 ED-TASM, dBase II, Scripsit extras, and quality sales reports.

September 1984: Disk drive repair and maintenance and a guide to Editor/Assemblers.

October 1984: Bar codes, educational programs for teachers, and speech synthesis.

November 1984: Special utilities issue, cassette Basic enhancements, and a hybrid text editor.

December 1984: Gift guide, football strategy game, wind chill calculator, and an easy data base manager.

January 1985: Basic compiler, Scripsit enhancements, custom graphics characters, and TRSDOS 1.3 patches.

February 1985: Line and bar graph program, CW Basic, and easy Assembly-language programming.

In each back issue, you'll also find our regular features, reviews of popular software and hardware, and dozens of useful programs that are yours for the typing

Each back issue costs \$3.50 plus \$1 shipping and handling. On orders of 10 or more back issues, there is a flat \$7.50 shipping and handling fee. Quanities are limited. Send your orders to 80 Micro, Attn: Back-Issue Orders, 80 Pine St., Peterborough, NH 03458.

The 80 Micro Disk Series



Packed with more productivity, more innovation, more programming fun than ever before!

Yes, you still get all the top-rated TRSDOS programs published each month in 80 Micro, ready-to-run on quality disks. No time-killing keyboarding, no tedious de-bugging. Just load and go!

With the NEW 80 Micro Disk Series (formerly LOAD 80), you'll find new ways to enhance your personal and business productivity. You'll get programs for dozens of innovative applications like project management, special sorting of customer files, financial analyses, graphics for reports and

studies, compiling mailing lists, critical path scheduling and more. Plus powerful utilities that help make your computer do more and run better!

You get 12 monthly disks, for just \$149.95. (Single disks cost \$17.95 each, so you save more than \$65 by subscribing now!)

Complete the coupon below, mail the card opposite, or CALL TOLL FREE 800-258-5473 (NH, 924-9471)

The 80 Micro Disk Series

8703

| ☐ Single disk only, \$17.95 Month | | | | | | |
|-----------------------------------|--------------|--------|-----------|-------|-----|--|
| ☐ Payment enclosed | \square MC | □ Visa | □ AE | | | |
| Card# | | | Exp. Date | | | |
| Signature | | | | | | |
| Name | | | | | | |
| Address | | | | | | |
| City | | | | State | Zip | |

Price includes postage and handling. Please allow 4-6 weeks for delivery. Foreign airmail add \$1.90 per disk. US funds drawn on US banks only.

Mail To: The 80 Micro Disk Series ► 80 Elm St. ► Peterborough NH 03458

EXPRESS CHECKOUTS

Continued from p. 39

return values. During this time, the help routine returns an error value code that tells the running program whether the window is correctly displayed.

On-Line Help works well, but the process of calling the routine to display a window seems unnecessarily complex. I would prefer that Checkout store the screen location and colors for each window in the window library. I can see little reason for the calling program to supply those values every time it wants to display a window.

I was confused by the manual at first. It does not have an index, and its examples are too brief and often include the phrase, "Study the sample program on the distribution diskette carefully." More noticeable are the restrictions of On-Line Help's user license. You are free to use On-Line Help to enhance your own programs, but you may not distribute those programs to others without negotiating a licensing agreement with Kudos Software. Similar on-line help programs do not require a secondary license.

You can use On-Line Help with several versions of interpreted and compiled Basic (except Quickbasic), several versions of C, four versions of Cobol, Microsoft and Turbo Pascal, Microsoft Fortran, and programs written in assembly language. It is an interesting and potentially useful programming utility, but beware of its limitations before you buy.

-Hardin Brothers

Printrix * * *

Printrix 2.0 runs on the Tandy 1000/1200/3000 (256K) and requires two disk drives and a printer. Data Transforms Inc., 616 Washington St., Denver, CO 80203. 303-832-1501. \$120.

At first glance, Printrix pitches an irresistable lure to those who want professional-looking printouts of text files. The manual's title page proclaims that "the power of the printed word is now in the hands of the common man," which is a sharp trumpet call for what is essentially a fancy printer-enhancement program.

Printrix transforms a word-processor text file into a typeset document complete with logos, icons, and other decorative graphics. You can use it to jazz up files created with Microsoft Word, Wordstar, Wordperfect, Lotus's 1-2-3, PFS:Write, and other popular programs. Printrix also merges text with graphics, incorporating designs that you have saved in Basic or created with Data Transform's sister program, Fontrix. If you do not use one of the supported word processors, Printrix also accepts any ASCII text file.

Printrix comes with preformatted page layouts that you can customize and save or use as is. Several typefaces are available, including Helvetica, Times, Old English, and Greek. Through a series of menu prompts, you choose which fonts to use and store them as part of the layout format. The format file automatically processes your document and engages the printer with a single keystroke. A layout format can read and save any configuration of Printrix-supplied fonts, but a modified font cannot be saved unless you create a subdirectory from DOS to hold it.


Printrix transforms a word-processor text file into a typeset document.

If you are printing a standard ASCII text file, Printrix is amazingly fast. It bogs down, however, if your word-processor file incorporates embedded commands for underlining, boldface, italics, superscripting, and other cosmetic goodies. Printrix ignores these commands, so you must insert format codes that it can read. For instance, if you are using Wordstar or PFS:Write, you have to delete all dot commands and tab sets and replace them with their Printrix equivalents; you must alter 1-2-3 files to accommodate Printrix. as well. The manual contains translation charts for each supported word processor, but adding the special codes can be a tedious job. The Printrix format commands allow for font changes, color printing, character magnification and rotation, 1or 2-bits-per-pixel modes, negative imaging, and a host of other complex options. If you're unfamiliar with these concepts, Printrix quickly becomes intimidating.

For times when you don't want to wait for a printout, Printrix has an automated mode. From DOS, enter a scripted command argument or call up a batch file that loads the program, selects a layout file and fonts, locates a word-processor file, and starts printing. In the meantime, you can take a coffee break. Initially, you will probably have to experiment with the automated mode; its command sequences are somewhat cryptic and one false move hangs up the computer.

Although the final printout looks fine when you use an IBM PC, you hit a snag on the Tandy 1000. Most of the Printrix output contains added line feeds that can turn a one-paragraph memo into a two-page fiasco. Before running Printrix on the 1000, make sure your printer's DIP switches are set properly, with line feeds turned off. The Printrix manual contains an appendix covering supported printers and their corresponding DIP switch positions, but this information is not completely reliable. Even if you tell a printer to turn off line feeds, Line 14 on Tandy's parallel interface cable will probably override your printer's DIP switch settings. One possible solution is to carefully place a small piece of tape over Line 14 on the printer connector and return the connector to the port slot. You could cut the line physically, but I don't recommend that you amputate. This output problem occurs most frequently in Epson printers and Epson clones such as the Gemini line.

Aside from its faulty printer fact sheet, the Printrix manual is crisply written and comes with a handy reference card. If you're a beginner who wants to typeset a simple text file with no frills, the opening



Data Transforms' Printrix: A sophisticated printer-enhancement program.

EXPRESS CHECKOUTS

chapters provide helpful tutorials to get you up and running in short order. At this level, answering the menu prompts should give you acceptable results first time out. For advanced users, the simple menu system seems cumbersome and inefficient, and it does not always provide the kind of precise detail you would expect from a commercial typesetter.

If the well-written documentation and simple menu-oriented commands make you think that Printrix is an easy solution to your typesetting needs, look again. This sophisticated program is a challenge unless you have some graphics design or typesetting experience. If you own a Tandy 1000, be prepared to spend some time getting Printrix to work properly with your printer.

-Jeffrey Frentzen

g-Dos

Q-DOS version 1.21 runs on the Tandy 1000/1200/3000 (256K); a hard drive is recommended. Gazelle Systems, 42 N. University Ave., Suite 10, Provo, UT 84601. 801-377-1288 or 800-233-0383. \$29.95 (plus \$2 shipping and handling).

Until you see this nifty program sort a 5-megabyte directory holding 300 files in under five seconds, you're not a believer. Q-DOS handles like a dream. You can execute nearly every command by pressing a single key, and if you're not sure what to do, just press F1 for on-line help.

Q-DOS stands for Quick-DOS, and it is lightning fast. This memory-resident program lets you view, move, copy, delete, and sort your files. A hard drive is recommended because rapid movement between directories and files is this program's forte; if you have a floppy-based system, Q-DOS will be of comparatively little value.

If you are searching for a file in a harddrive subdirectory, Q-DOS finds the file, wherever it is located, in less than three seconds. Next, select the view option and the file is printed on screen. You can scroll through it and look at it in ASCII or hexadecimal. Press and enter "D" at the main menu; a directory appears instantly. Move the cursor to the subdirectory of your choice, open it, and highlight the COM file to start a program. You can tag files for deletion, rename, check file attributes, copy, move, and sort files in a directory. The status key gives you information not normally available: date and time, files selected for display, startup drive, the sort order (ascending or descending), the drives available, special key status, and memory status. If you're interested in speeding up access to your hard-drive files, Q-DOS doesn't waste a millisecond.

Q-DOS is lacking in some regards. When you use the view function, a simple line editor would be a welcome addition. Gazelle Systems is planning an upgraded version that will include a text editor. Upgrades will be available to registered users for \$15. While the manual has several typographical errors, they shouldn't cause much confusion. It has a comprehensive error-message appendix, as well as a lesson on how to organize hard-disk drives.

For those who want a file-handling package that is more of a jaguar than a gazelle, I recommend Q-DOS without reservation. It's easy to become spoiled using Q-DOS, and now I always keep it running in the background.

-Jeffrey Parker

Business Analyst ROM

* *

Business Analyst ROM runs on the Tandy 100/102. Portable Computer Support Group, 11035 Harry Hines Blvd., Dallas, TX 75229. 214-351-0564. \$99.95.

Business Analyst, a program on a ROM chip for Models 100 and 102, is designed to aid the businessperson with financial analysis and what-if calculations. It plugs into the ROM socket on the bottom of the computer and accesses 10 internal registers for computations. No mathematical knowledge is required to perform numerous functions, including break-even and risk analysis, compound-interest variables, annuities, net present value, future value, and internal and modified internal rate of return. After keying in known values, you solve for the unknown values by pressing a function key that selects the type of analysis you desire.

On one side of the Business Analyst screen is a list, called the dynamic tape, that can include up to 120 entries with eight values shown at a time. Visually similar to an adding-machine tape, this feature can scroll through all values you have typed in, as well as non-numeric note entries you might have included. The program provides a full-function scientific calculator for entering values. You can save these values and the resulting calculations to RAM or cassette, or print them out. You can send an amortization table to a parallel printer, but you cannot save it as a file or print it using a serial printer. When sending data to a printer, Business Analyst ROM makes no provision for sending the carriage-return/linefeed combination needed by so many printers, especially those configured for MS-DOS computers.

If you want to enter your data on the dynamic tape, the manual suggests that you use the Model 100 or 102's pseudonumeric keypad function by pressing the number-lock key. Other functions require that you press the caps-lock key as well. If you choose to add text notes to each entry and are using the numeric keypad, you must raise the number-lock key, press the left-arrow key, write your note, and press number-lock again to enter new values. If you want your notes in lowercase, you must also raise the caps-lock key. This keystroke confusion is typical of Business Analyst ROM program and causes operation to be cumbersome.

I never got a feeling of security with this program. When you use the analysis functions, the registers have to be set up just right in order to get a correct answer. Depending on which registers are filled or cleared, you could end up with unexpected calculation errors and not be aware that something has gone awry. **Business Analyst ROM automatically** changes the HIMEM pointer to reserve high memory, but when you exit the program, this pointer is not restored to its previous value. In addition to this nuisance, Business Analyst ROM cannot work with other memory-resident programs that save data directly to a portable disk drive.

I was also disappointed in the manual, which teaches by example but never summarizes all the program's capabilities in one place. The manual's last four pages finally introduce the majority of keystroke functions, following an overlong tutorial section. Six stick-on labels are included which correspond with keys that perform mathematical functions. This might sound convenient, but the manual does not give you a diagram or written description to refer to these keys in case you opt not to use the stickers.

The manual does not give instructions for removing the Business Analyst entry from the menu should you remove the ROM. By trial and error, I found that a command from Basic, Call 63012,0,1, removes the directory entry. I cannot guarantee that this is the proper way to delete it, though, since the manual skirts the subject.

The Portable Computer Support Group has a reputation for providing high-quality software, but I'm not overjoyed with the Business Analyst ROM. The program is designed to fill an obvious niche for those who use Tandy's portable computers, but it might well alienate its intended audience by being poorly documented and so difficult to use.

-Thomas L. Quindry

PROfix * IV™ RESTRUCTURE&TRANSFER UTILITY

NEW!

For PROFILE® 4 PLUS

49.95

NEW!

Model 4-TRSDOS® 6.2

For PROFILE® III PLUS ALSO

For PROFILE® PLUS

Model III/4 LDOS® or TRSDOS® 1.3 \$49.95

Model II/12 \$89.95

PROfix allows you to reorganize your data base TO MEET TODAY'S NEEDS. and then moves ALL or SELECTED fields and/or records of existing data into your new file structure.

···FEATURES···

- WORKS WITH HARD DISK OR FLOPPY
- CREATE ENTIRELY NEW FILES selected fields, records
 PROVIDES ARCHIVING hard disk to floppy
- RE-ARRANGE FIELDS even across segments
- DROP OR ADD FIELDS
 SHORTEN YOUR FILE drop unused expansion records
 CHANGE FIELD LENGTHS R/L justify data
 CHANGE NUMBER OF SEGMENTS

- CREATE SORTED FILE drop deleted fields
- LITERAL INSERTION specified fields
- COMPLETE USER MANUAL with examples

-TO ORDER-Send \$49.95 (Model III/4) or \$89.95 (Model II/12) Plus \$2 50 for Handling and Postage Check, M.O., VISA/MC or COD

(for charge card, give expiration date, number)

-To- BLUE RIDGE SOFTWARE

230 Chesterfield Road Lynchburg, VA 24502

Call (804) 239-0574

\$1.00 off on phone orders! Virginia residents add 4% sales tax Most orders filled within 24 hours (allow 2 weeks for checks to clear) PLEASE SPECIFY VERSION



Profile, TRSDOS are registered trademarks of Tandy Corp

LDOS is a registered trademark of Logical Systems, Inc.

Circle 86 on Reader Service card



MODEL 4



State of the art technology in board design, our direct replacement of Radio Shack's internal RS-232 board, mounts inside the Model III or 4 on the existing brackets All cables, screws and complete mounting instructions are included. Non-technical people will find that installation is quick, straight forward and simple requiring less than 1.5 minutes to complete.

compatability with Radio Shack* and all existing software is maintained ware programmable baud rates from 50 to 19,200 baud are supported along with ammable word length, stop bits, and parity. May be utilized in either half of full to the company of the stop bits and parity.

P.O. Box 223957 Dallas, Texas 75212 214-638-8886

Outstanding Value

Please forward payment by a cash check or money order. Visa or Mastercharge also accepted

Add \$3.00 shipping & handling (Foreign orders quoted on request)



PRO-CREATE - The "standard" macro assembler used by professionals and novices alike. Nested macros, nested includes, nested conditionals. Full screen editor; cross reference. \$74.95 + \$3 S&H

PRO-DUCE - A 2-pass labeling Z80 disassembler from disk or memory with screening input for data areas. Generates /ASM files. \$29.95 + \$2 S&H

PRO-MRAS - Powerful relocating macro assembler development system REL module compatible with Microsoft! Includes full screen text editor, REL librarian, VM linker with overlay capability \$74.95 + \$3 S&H

UNREL-T80 - Converts MRAS or M-80 REL object files to /ASM. Use on your own REL modules, FORLIB, GRLIB, BASCOM, BASRUN, etc.\$39.95 + \$2 S&H

PRO-EnhComp - An enhanced BASIC compiler with a built-in assembler for Z80 in-line code mixed with BASIC. LOGO-like turtle graphics, strings to 32767 chars, multi-line functions, keyed/tagged SORT, REPEAT-UNTIL, structured IF-ENDIF, labeled statements, double precision functions.

\$124.95 + \$3 S&H

LS-TBA - A structured BASIC translator. Labeled statements, Conditional translation, pseudo global and local variables, 14-char var names \$24.95 + \$3 S&H

PRO-MC - A full K&R C compiler with nearly 200 functions. Structs, unions, bitfields, enum, dp floats and functions. Wildcards, I/O redirection, args, overlay support. Requires PRO-MRAS or M-80 \$124.95 + \$4 S&H

PRO-HartFORTH - A full 1979 standard FORTH compiler using indirect threaded code. Runs under the DOS. Has floating point, access to DOS files, screen editor, block graphics \$74.95 + \$3 S&H

RATFOR-M4 - A professional implementation of RATional FORtran. Provides stucture and greater portability to FORTRAN programs. Fully documented with tutorial user manual. Requires FORTRAN compiler \$99.95 + \$3 S&H

Note: Model I/III products may be available on request



MISOSYS, Inc.

PO Box 239 Sterling, VA 22170-0239 703-450-4181 MC, VISA, CHOICE Orders Only! 800-MISOSYS 1P-5P EST Monday-Friday

VA residents add 41/2 % sales tax. S&H: Canada add \$1; Foreign use S&H times 3

Next to your Tandy or





nothing beats a

High-quality printers—at hard-to-beat prices!

Now that you have the home or office computer you wanted, get the printer you need. A Tandy printer!

Tandy printers are designed to give you exceptional print quality, graphics and high performance—all at affordable prices. Your nearby Radio Shack Computer Center has a complete line of printers, from high-speed dot matrix to letter-quality daisy wheels. There's sure to be one that will suit your particular printing requirements—and budget—to a tee.

Budget-priced high performer


The DMP 105 (26-1276, \$199.95) is the low-cost solution for data-processing and general-purpose use. The DMP 105 features a bidirectional head that prints 80 characters per line at 43 lines per minute (10 cpi). Elongated and condensed modes are also available. Prints up to 80 characters per second. Parallel and Color Computercompatible serial interfaces.

Triple-mode "personal printer"

The low-cost, versatile DMP 130 (26-1280, \$349.95)

features word-processing and data-processing, as well as dot-addressable graphics modes. You can choose from four character styles: standard or italic cursive, in draft or correspondence modes. The DMP 130 supports super/ subscripts, double-width, bold, double-strike and microfonts. The bidirectional, logicseeking print head prints original, plus two copies on 4" to 10" fanfold paper or single sheets. Prints up to 100 characters per second. Built-in tractor. Parallel and Color Computer-compatible serial interfaces. IBM® PC compatible.

PC-compatible computer,





Tandy printer.

Low-cost business printer

The DMP 430 (26-1277, \$699.00) is a dot-matrix printer with an 18-wire print head that delivers superior correspondence fonts in a single pass. Prints 10, 12, or 16.7 cpi, plus elongated, standard, elite and condensed. You can also get micro, italic and double-high fonts. Prints original, plus two copies at 180 characters per second. IBM PC compatible.

Power for business

Get high speed and high performance with our finest printer, the DMP 2200 (26-1279, \$1695.00). Efficient, fast printing means no long and costly delays for reports. Supports elongated, doublehigh, bold, underline, super/ subscripts, italics and double-strike modes, plus bitimage graphics. Prints up to 380 characters per second. Features a true pin-driven tractor-not sprocket. Prints original, plus up to six copies. Parallel interface only. IBM PC compatible.

In Business . . . for Business

For the best value and selection in printers, shop Radio Shack. We've got the right match for your machine!

The Technology Store

A DIVISION OF TANDY CORPORATION

| C-17 Computer Catalog | g. |
|---|----|
| Shack, Dept. 87-A-1019 a Tandy Center th, Texas 76102 | |
| | _ |
| | - |
| | _ |
| | _ |
| | _ |
| | _ |
| | |

Prices apply at Radio Shack Computer Centers and at participating stores and dealers. The DMP 430 may require special order. IBM/Registered TM International Business Machines Corp.

Circle 75 on Reader Service card.

```
Listing continued
    to 32,767 into a cardinal integer value on the range of 0 to 65,535.
    Card converts the input number to a real value on return.
FUNCTION Card(N : Integer) : Real;
  BEGIN
   IF N >= 0
     THEN Card := N
     ELSE Card := 65536.0 + N;
  END:
ListInfo processes the information located in the Boot Record
    Block and lists the information out to the display.
PROCEDURE ListInfo:
   I : Integer;
    PROCEDURE PrintFormatID (FormatByte : Byte);
     FUNCTION CheckValid(FBBTE " Byte) : Boolean;
     BEGIN
       ** Check for a valid format identification byte according to the
       **
          values specified for the IBM-PC and computers that maintain a
           close compatible relationship. Different OEM's may use this
           byte to reflect a special formatting requirement such as the
           Tandy 2000: the floppy disk is formatted similar to the IBM
           clones but using 80 tracks and the hard disk has no special
       **
           reserved partitioning sector.
       IF FBBTE IN [$FF, $FE, $FD, $FC, $F9, $F8]
       THEN CheckValid := True
       ELSE CheckValid := False:
     PROCEDURE WriteFormatByte (FBBTE " BBTE);
     BEGIN
       CASE FByte OF
         $FF : Write('Dual sided, 8 sectors/track diskette');
         $PE : Write('Single sided, 8 sectors/track diskette');
         $FD : Write('Dual sided, 9 sector/track diskette');
         SFC : Write('Single sided, 9 sector/track diskette');
         $F9 : Write('Dual sided, 15 sector/track diskette');
         $F8 : Write('Fixed disk');
                           [Case of FBBTE]
       END
     END;
      PROCEDURE WriteHex (number : Byte);
     CONST
       HexChars : ARRAY[0..15] OF Char = '0123456789ABCDEF';
      VAR
       I : Integer;
      BEGIN
                           { WriteHex }
       Write (HexChars [ (number SHR 4) AND $0F]);
       Write (HexChars [(number AND $0F)]);
                           { WriteHex
      END:
                            PrintFormatID }
      IF CheckValid(FormatByte)
     THEN WriteFormatBBTE (FormatByte)
      ELSE BEGIN
```

```
IF CheckValid(FATSector.Entry[0])
         BEGIN
           WriteFormatBBTE(FATSector.Entry[0]);
           WriteLn:
           WriteLn('as determined from the File Allocation Table. The boot');
          Write ('sector ID byte is non-standard.');
         END
       ELSE
         BEGIN
          WriteLn('(unknown)');
           WriteLn('I cannot recognize the disk format from either');
           WriteLn('the Boot Sector or File Allocation Table ID bytes.');
           Write ('Boot Sector byte = ');
           WriteHex(FormatByte);
           Write (' FAT ID byte = ');
           WriteHex (FATSector.Entry[0]);
         END
     END
   END;
                            | PrintFormatID |
 BEGIN
                            ListInfo
   Write('My system identification is: ');
   FOR I := 0 TO 7 DO
     Write (BootSector.Name[I]);
   WriteLn:
   WITH BootSector DO BEGIN
     Write('My format ID byte says I am: ');
     PrintFormatID(FID);
     WriteLn:
     LowVideo:
     WriteLn(Card(BPS ):12:0, 'bytes per sector.');
     WriteLn(Card(SPC ):12:0, '
                               sectors in each of my clusters.');
     WriteLn(Card(Nres ):12:0, '
                               reserved sectors at beginning. ');
     WriteLn(Card(NFAT):12:0,
                               copies of my File Allocation Table.');
     WriteLn(Card(NDir ):12:0, '
                               directory entries in my root directory.');
     WriteLn(Card(NSec ):12:0,
                               disk sectors on this disk.');
     WriteLn(Card(SPF ):12:0,
                               sectors in my FAT.');
     WriteLn(Card(SPT ):12:0, '
                               sectors on my tracks.');
     WriteLn(Card(NHDS):12:0, '
                               read/write disk heads. 1):
     WriteLn(Card(Nspec):12:0, ' special reserved sectors.');
     WriteLn((Card(NSec) / SPT / NHDS):12:0, tracks on this disk.');
 END:
                            { ListInfo }
CalcInfo uses the information extracted from the Boot Record Block
    and the additional information from scanning the File Allocation
    Table to calculate and print additional information about the disk
    media in question. Note that this procedure handles the 12-bit FAT
    allocation scheme (DOS 2.0 and small fixed disks) and the newer 16-
    bit FAT allocation used on large disks with the more recent
    versions of DOS.
PROCEDURE Calcinfo;
 VAR
   TSize
            : Real:
                              Total number of bytes on the disk }
   SSize
           : Real;
                              Size of the required system sectors }
   Usize
            : Real;
                              Size of the remaining user space }
   FileSize : Real;
                              Size of the FAT area allocated to files }
   BadSize : Real:
                              Size of the bad cluster block }
   Clusters : Integer;
                              Number of clusters on the disk |
   Next
            : Integer;
                              Next cluster number for inspection }
   Index
            : Integer;
                              Index into the FAT }
   FValue : Integer:
                              Value of the FAT at the calculated location |
 BEGIN
                              CalcInfo }
```

Listing continued

IIIIIIDIGITAL VISIONIIIII

NEW FOR TANDY 1000/1200 COMPUTERS

COMPUTEREYES™

VIDEO IMAGES ON YOUR COMPUTER!

Finally — an inexpensive way to capture real-world images on your computer's graphics display! COMPUTEREYES" interfaces to any standard video source [video camera, VCR, etc.] to capture images for use with graphics programs, desk-top publishing, picture databases, entertainment, etc. Hundreds of applications!

COMPUTEREYES™ features include:

- Half card size
- Simple, menu-driven software control of all functions—capture routines, brightness and contrast adjustments, disk access
- Keyboard-controlled video switching to allow previewing the video source on the computer monitor.
- Works with standard CGA or EGA graphics capabilities — no additional boards needed
- Images compatible with almost all graphics handling programs
- Available as a complete system including quality video camera

See your dealer or order direct. Mass. residents add 5% sales tax. Mastercard, Visa accepted. To order, or for more information, write or call:



ONLY \$249.95

Available for

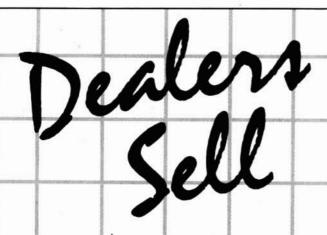
- TANDY and IBM PC compatibles
- Apple II, II+, Ile and Ilc
- Commodore 64/128
- Atari 800/800XL/130XE
- Atari ST (\$249.95-full

color digitizer)
Consult factory for pricing.

DIGITAL VISION, INC.

66 Eastern Avenue

16171 329-5400



Selling 80 Micro will make money for you. Consider the facts: Fact #1: Selling 80 Micro increases store traffic—our dealers tell us that 80 Micro is the hottest-selling computer magazine on the newsstands.

Fact #2: There is a direct correlation between store traffic and sales—increase the number of people coming through your door and you'll increase sales.

Fact #3: Fact #1 + Fact #2 = INCREASED \$ALE\$, which means money for you. And that's a fact.

For information on selling 80 Micro, call 800-343-0728 and speak with our direct sales manager. Or write to 80 Micro, Direct Sales Dept., 80 Pine St., Peterborough, NH 03458.

New for MS-DOS from Hypersoft! PCXZ 1.0 Cross-Zap Utility for PC/MS-DOS

Now, from the Author that brought you Hypercross, Hyperzap and SuperCross comes an amazing new program for owners of Tandy 1000,1200, 3000 and true PC compatibles. PC Cross-Zap allows you to read all double density TRS-80 type disks on your PC. Not only that, PCXZ offers many of the features that TRS-80 owners have long enjoyed with HyperCross and HyperZap.

PC Cross-Zap is a utility program that runs on your PC or PC-compatible. With it you can copy files to or from TRS-80 disks at will. You can also format a disk, copy disks, explore, read and write sector data, repair bad directories and much more. Long after your TRS-80 is gone you will still be able to read your old disks. Even when you TRS-80 disks are gone you can continue to use PCXZ to read, fix and modify MS-DOS and other disks so your investment will never be lost.

Formats Supported: Model I mixed density: DOS+ 3.4, DoubleDOS, LDOS (SOLE), MultiDOS, NEWDOS 80 V2, TRSDOS 2.7/8. Model I/III Double Density: DOS+ 3.5, LDOS 5.1. Model III: DOS+ 3.4, MultiDOS, NewDOS 80, TRSDOS 1.3 Model 4/4P: MultiDOS, DOS+ 4, TRSDOS 6. Max-80: LDOS 5.1. All formats also supported in double sided, 35, 40 and 80 tracks where appropriate. For 80 track formats you must have an 80 track (720K or 1.2M High Density) drive on your PC.

1.2M High Density) drive on your PC.
Main Features: With PCXZ you can format a TRS-80 disk (not the mixed density Model I types). You can copy files from a TRS-80 disk error free, without losing any data. Just like HyperCross 3.0 you can instruct PCXZ to convert your BASIC files on the fly as they are copied. ASCII and word processor text files are converted so they are in the correct format for your PC. Copying can be by file or using wild cards. You can also copy files from PC format back to your TRS-80 disks.

The Diak Zap, fix and copy features are perhaps the most exciting feature in any program ever offered in support of TRS-80 and MS-DOS disk formats. For the first time when you examine a disk the program tells you what you are looking at. For instance if you are inspecting a directory entry you will be told what each byte means as you move your cursor over it. This makes repair and modification a snap because you see the results of the change as you make it. Among the many things you can do are: remove passwords, rename, delete and undelete files. All is easy with the helpful prompts and action keys of PC Cross-Zap. The program comes with a manual that, also for the first time in one place, explains TRS-80 and MSDOS disk formats for all the different DOS versions.

Constant Improvements and generous upgrade policy. We are constantly improving our programs, adding new features and increasing performance. Ask, we may have already added the feature you need.

System Requirements: PC, XT, AT or compatible, Tandy 1000 or 1000EX (needs DMA), 1000 SX, 12000, 3000 with at least one 360K or 1.2M drive and 256K minimum memory. PCXZ can read, write and format 40 or 80 track TRS80 disks on a High Density drive. An original program from Hypersoft: Get PCXZ \$79.95 ppd. Call for special price for registered Hypercross owners.

Also for your PC: XENOCOPY II and MatchPoint

XenoCopy II runs on your PC and lets you read, write and format up to 275 different non TRS-80 formats. Includes many CP/M formats, CoCo, P-System disks and others.

XenoCopy II file transfer program for the PC \$81.95
Matchpoint—PC is the hardware solution to reading and writing Apple disks on your PC. A
half-size card plugs in your PC and does the job software alone cannot. Reads Apple DOS,
PRODOS, SOS, CP/M, also NorthStar CP/M and many other CP/M formats. Requires
installation. Some disk drives need a minor modification.

Matchpoint, the answer to an Apple Lover's prayer \$195.00

TRS-80 Model I/III/4/4P Programs HyperCross 3.0 - The Proven Standard in File Transfer.

Using HYPERCROSS 3 you can COPY files between TRS-80 disks and those from many CP/M and IBM-PC type computers on your own TRS-80 Model I, III, 4/4P or Max-80. If you have access to more than one kind of computer, or you are changing to a new machine then you need HYPERCROSS to transfer your text files, BASIC, FORTRAN PASCAL or C programs, Viscalc files, general ledger and accounting files, data bases and even binary files. You can FORMAT alien disks, read their directories, copy files to and from them, even copy directly from one alien disk to another.

Formats supported: IBM-PC and MS-DOS compatibles include DOS 1.1, 2.0-3.2 Tandy 2000, single and double sided, 3.5 and 5 inch. CP/M from Aardvark to Zorba, including all popular TRS80 formats such as Holmes, Montezuma, and Omikron. TRS-80 Color Computer format also supported.

HyperCross converts Basic files! Now HyperCross includes a feature to automatically change the tokens in a TRS-80 file to the correct format for CP/M or MSDOS. As you copy, HyperCross automatically converts the Basic file, putting in spaces, changing PRINT @. correcting syntax errors and flagging parts needing manual modification.

Tried and Tested in 1000s of installations world wide, by Industry, Universities, Government Institutions and nice TRS-80 owners everywhere. Prices include disk, manual, and shipping. Upgrades from any version of HyperCross or SuperCross for old disk+\$5-price difference (\$15 min).

 HyperCross 2.0 CoCo reads CoCo format (No Basic convert)
 \$49.95

 HyperCross 3.0 CP/M reads 40 single sided CP/M formats
 \$49.95

 HyperCross 3.0 PC reads popular MSDOS 1.1-3.2 formats
 \$49.95

 HyperCross XT7.3.0 reads 90 different CP/M and PC formats
 \$85.95

 HyperCross XT7.3.0 -Plus. Reads over 220 formats inc CoCo
 \$129.95

 Specify TRS-80 Model I (needs doubler), III, 4/4P or MAX-80. Dual Model versions e.g. Mod 3/4 on one disk add \$10 extra.

Amazing HYPERZAP 3.2G Disk Magic!

Do you want to back up your precious copy of Copycat 3, or SU. Do you want to fix or modify a disk - if so then you need HYPERZAP! On the market for 3 years, HYPERZAP is more than just another disk copying program - it is the program for analyzing, copying, repairing, creating floppy disks of all kinds. It works with TRS-80 formats as well as many others such as CP/M, PC, CoCo etc. Designed to handle mixed density sectors on any track in any sequence. Many features for reading, writing, editing track and sector data. Hyperzap is the tool that lets you be in charge. Make your own self booting disks. Take you own CMD file and turn it into a dual booting Mod 1, Ill, IV disk. Autopliot mode allows learns, saves and repeats procedures. Disk comes with fascinating examples. Use Hyperzap as a learning tool, find out how things are done!

HYPERZAP 3.2G - nothing else even comes closel



HYPERSOFT

PO Box 51155, Raleigh, NC 27609 (919) 847-4779 8am-11 pm EST



\$49.95 ppd

Listing continued

END:

```
**
     Calculate additional information pertaining to the selected disk
..
     media from the Boot Record Block previously accessed.
    WITH BootSector DO BEGIN
      TSize := Card(NSec) * BPS;
      WriteLn('This disk has a formatted capacity of:', TSize:9:0, ' bytes.');
      SSize := (Nres + NFAT * SPF) * Card(BPS) + (NDir * 32.0);
      WriteLn('DOS overhead requires:
                                                      ', SSize:9:0, ' bytes.');
      Clusters := Trunc((TSize - SSize) / BPS / SPC);
      Usize := Card(Clusters) * BPS * SPC;
      WriteLn('Unused bytes on the disk:
               (TSize - SSize - Usize):9:0, 'bytes');
      Write('User space is ', Clusters:6, ' clusters or:
                                                              1):
      WriteLn(Usize:9:0, 'bytes.');
     Now, access the FAT and inspect each element for type. Calculate
     the allocated size, bad cluster size, and remaining free space from
     the FAT.
+1
    BadSize := 0.0;
    FileSize := 0.0;
    Next := 2;
..
     The number of clusters determines the size of each FAT element on a
**
     DOS disk. If there are more than 4,886 clusters then the FAT must
**
     be constructed using 16 bits (0 through 4,095 ($FFF) can fit in 12
**
     bits -- 0 means the cluster is free and DOS reserves 9 12 bit
     markers for its own use).
*}
    IF Clusters <= 4086
      THEN
                               { Use 12 bit FAT Entry size }
        WHILE (Next < (Clusters + 2)) DO BEGIN
          Index := (Next * 3) SHR 1;
          Move (FATSector.Entry [Index], FValue, 2);
          IF Odd (Next)
          THEN FValue := (FValue SHR 4) AND $8FFF
          ELSE FValue := FValue AND $0FFF;
          IF FValue = $FF7
          THEN BadSize := BadSize + 1
          ELSE
            IF FValue <> 0
            THEN FileSize := FileSize + 1;
          Next := Succ(Next);
                                   {While}
      ELSE
                              [ Use 16 bit FAT entry size ]
        WHILE (Next < (Clusters + 2)) DO BEGIN
          Index := Next SHL 1;
          Move(FATSector.Entry[Index], FValue, 2);
          IF FValue = $FFF7
          THEN BadSize := BadSize + 1
          ELSE
            IF FValue <> 0
            THEN FileSize := FileSize + 1;
          Next := Succ(Next);
        END:
                                   {While}
    WITH BootSector DO BEGIN
      BadSize := BadSize * SPC * BPS;
      FileSize := FileSize * SPC * BPS;
    END:
    WriteLn('Current disk usage is:
                                                    ', FileSize:9:0, ' bytes.');
                                                    ', BadSize:9:0, ' bytes.');
    WriteLn('Bad sectors take up:
    WriteLn('Bytes remaining on disk
              (Usize - FileSize - BadSize):9:0, 'bytes.');
```


{ CalcInfo }

```
GetParameters search the command line for a single
   character representing the disk drive to be displayed. If the
   parameter is valid, sets the variable DriveLetter to the command
   line string and Disk to the numerical value for that disk drive.
   If no command line parameter is present, the default disk drive is
   substituted.
PROCEDURE GetParameters;
   FUNCTION CurrentDrive : BBTE#
    Reg : RECORD
           CASE Byte OF
             1: (AX, BX, CX, DX, BP, SI, DI, DS, ES, FLAGS : Integer);
             2: (AL, AH, BL, BH, CL, CH, DL, DH : Byte);
   BEGIN
                         { CurrentDrive }
    Reg.AH := $19;
    MsDos (Reg);
    CurrentDrive := Reg.AL;
   END;
                         { CurrentDrive }
 BEGIN
                          GetParameters }
  IF ParamCount = 0
                          no parameters exist -- default drive }
    THEN
      BEGIN
        Disk := CurrentDrive:
        DriveLetter[0] := Chr(1);
        DriveLetter[1] := Chr(Disk + Ord('A'));
        Exit;
      END;
   IF ParamCount <> 1
   THEN BEGIN
    WriteLn('DiskInfo: parameter error - only drive letter required!');
    Halt(1);
   DriveLetter := ParamStr(1):
   IF Length(DriveLetter) <> 1
   THEN BEGIN
    WriteLn('DiskInfo: parameter error -- more than one character!');
    Halt(1);
   DriveLetter[1] := UpCase(DriveLetter[1]);
   IF NOT(DriveLetter[1] IN ['A'..'Z'])
    WriteLn('DiskInfo: parameter error -- not a valid drive letter!');
    Halt(1);
   END:
   Disk := Ord(DriveLetter[1]) - Ord('A');
                         { GetParameters }
_______
BEGIN
                         { DiskInfo }
 GetParameters;
 GetSector (Disk, 0, BootSector.SecBuff);
 FOR Counter := 1 TO BootSector.SPF DO
   GetSector(Disk, Counter, PATSector.SecBuff[Counter]);
 ClrScr:
 WriteLn('Boot sector information for disk drive ', DriveLetter[1], ':');
 ListInfo:
 CalcInfo;
END.
                         { DiskInfo }
```

Tandy Is Dandy

. . . Until You Want More Memory!

USER INSTALLABLE BOARDS FOR TANDY 1000/3000



MEMORY EXPANSION

Model 1000 provides DMA and additional 256K or memory bringing your 128K Tandy 1000 to 384K or 640K. Clock calendar with 20 year battery is optional.

2002 256K-\$109 2003 512K-\$149

Free clock \$49 value with any memory expansion or multifunction card.

Model 1000EX speeds up computer by adding DMA and an additional 256K or 384K of memory, bringing your 256K Tandy 1000EX to 512 or 640K.

Clock calendar with 20 year battery is optional.

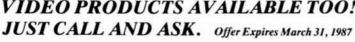
2025 256K-\$99 2026 348K-\$119

Model 1000SX additional 256K of memory bringing your 384K Tandy 1000SX to 640K. Clock calendar with 20 year battery is optional.

2006 256K-\$129

Model 300HL & HD additional 128K of memory bringing your 512K Tandy 3000HL & HD 640K.

VIDEO PRODUCTS AVAILABLE TOO!





ZUCKERBOA



235 Santa Ana Court • Sunnyvale, CA 94086 • (408) 720-1942 • CA (800) 654-2212 • US (800) 222-4920

ZUCKERBOARD is a registered trademark of Advanced Transducer Devices Inc.

Dr. Dr. Zucker

Now 80 micro puts a powerful new research tool right at your fingertips.

If you need instant access to news and information about your competition, your profession, technology, finance, law, or just about any other subject, 80 micro SearchLink will give it to you.

80 micro's new SearchLink service gives you easy access to more than 800 databases in just minutes!

And SearchLink gets you answers to all sorts of questions from these databases—like details about new products and services, or market facts, or emerging technologies. You can get information on computers, medicine, investments, law, chemistry, engineering and much more. Everything from accounting to trademarks to history or geography.

SearchLink is easy to use and inexpensive.

All you need is a credit card and a computer with modem.

No subscriptions. No passwords. No difficult manuals to learn. Just call 800-843-7337 with your computer and log on. You pay only \$7.99 per search (a few databases carry surcharges) plus 25 cents per minute for telecommunications and \$2 for each abstract you want to see. (You can also get hard copies). You can charge everything to MasterCard, VISA, or American Express.

SearchLink provides 24-hour on-line assistance.

SearchLink even gives you free on-line tips from trained SearchLink search specialists if you have problems or questions about your searching. Just type "SOS" when you're on-line!

SearchLink gets you to the information you want.

If you've ever wanted to access databases offered by ADP Network Services; BRS; Data-Star; Datasolve; DataTimes; Dialog; G-Cam Serveur; NewsNet; Pergamon InfoLine; SDC; Questel; or

VU/TEXT, SearchLink will access databases from all of them—without a special subscription or knowledge of special search languages.

We can't list all of SearchLink's more than 800 databases, but just to give you an idea, here are *some* of the databases available under the topic "COMPUTER."*

Business Software
Database
COMPENDEX*
Computer Database
COMPUTERPAT
INSPEC

Menu—The International Software Database Microcomputer Index Online Microcomputer Software SUPERTECH

And here are just a few of the other popular databases you can access with SearchLink.

ABI/INFORM Chemical Abstracts Disclosure (Selected databases) Donnelley Demographics Dun & Bradstreet (Selected databases) ERIC
PTS PROMT
TRINET
Trademarkscan
Standard and Poor's
Corporate Descriptions

Call 800-843-7337 now!

Put the power of knowledge to work for you right now. Call 800-843-7337 (THE-SEER) on your computer and get the answers you need to stay ahead.

*A complete list of the databases is available on SearchLink.

SEARCHLINK

From 80 micro

Your link to the world of information.

An International Data Group Service SearchLink is sponsored by the National Federation of Abstracting and Information Services. NFAIS is a professional association of database producers.

A CWCI Publication An International Data Group Company



GET THE ATTENTION YOU DESERVE

Tell more than 200,000 dedicated, interested TRS-80 users about your product or service with an efficient and economical 80 Micro classified ad.

You'll reach the most people in the market for the least amount of money!

With 80 Micro's well-established audience of involved buyers, sellers, and swappers, your ad is bound to get fast results!

For more information, write to:

80 Micro

Attn. Classified Manager 80 Pine Street Peterborough, NH 03458



Circle 202 on Reader Service card.

SAVE YOUR DATA. . . AND YOUR MONEY WITH OUR NINTERRUPTABLE POWER SUPPLY

Clone enolD

When the power goes off your data can be lost and that costs you money. Money to pay for the time it takes to find your latest backup (you do have a backup somewhere, don't you?) and money to pay the repairman for that blown hard drive. The SPS-300 provides protection from power outages and most all types of surges and spikes.

Simply plug your computer and display/printer (up to 300 Watts total load) into the SPS-300's two outlets. When power interruptions occur the SPS-300 switches to its own internal batteries allowing uninterrupted use for up to 30 minutes with a 300 Watt load. The operator has enough time to choose between continuing to use the computer or going through an orderly shutdown thereby preserving the work performed prior to the loss of line power. Operation is completely automatic with both audible and visual power failure alarms.

The SPS-300 is compact, maintenance free and can be located in most any out of the way place. Just plug it in and forget it. This heavy-duty unit is ruggedly constructed to give you years of unattended service. Our one year warranty includes both parts and labor. Our low price lets you give your data (and wallet) the protection they have been needing. Call us and we will ship yours right away. Please add \$20 for shipping and handling in the continental US.

ORDER TOLL-FREE 800-527-0347 800-442-1310

USA AEROCOMP

Texas

FAX: 214-337-4981 Telex: 882761 Dallas, Texas 75376

Prices and specifications subject to change without notice. 2544 West Commerce Street P.O. Box 223957

214-637-5400

Dallas, Texas 75212



| L | sting 1 Continued | | |
|-----|--|------|---------------|
| 37 | 8 GROSSYEARPAY=(SPOUSEMONTHPAY+MONTHPAY+ADDINCOME)*12 9 PRINT"Total gross yearly pay"TAB(38);:PRINT USING****,***.** | •• | 3863 |
| 39 | *; GROSSY EARPAY | • • | 5579 |
| - | <pre># PRINT * of your salary to 481(K) or IRA TAB(38);:PRINT USING * * ********************************</pre> | | 5827 |
| ** | <pre>0 IF STATUS=2 THEN PRINT to of spouse's salary going to 401(K) or IRA TAB(30); PRINT USING **.*; SPOUSESAVINGS</pre> | | 8061 |
| 41 | 8 ADJMONTHPAY=(1-SAVINGSRATE/188)*MONTHPAY+ (1-SPOUSESAVINGS/1 88)*SPOUSEMONTHPAY:PRINT*Total gross monthly salary-481(K) o | | |
| 122 | r IRA-TAB(30);:PRINT USING-000,000.00";ADJMONTHPAY | :: | 16136 |
| 4 | <pre># YEARPAY=(ADJMONTHPAY+ADDINCOME)*12 # PRINT*Total net annual pay*TAB(30);:PRINT USING****,***;</pre> | • | 2522 |
| | YEARPAY PRINT*Mortgage calculations | ** | 4923 |
| 45 | # MORTGAGE=HOUSERATIO*GROSSYEARPAY/12 | :: | 4988 2748 |
| 46 | 8 PRINT"Mortgage="HOUSERATIO"188" of gross pay "TAB(38);:PRINT USING"***,***,***,****,****,*****,********** | | 0.554.0556 |
| 47 | USING ****,***; MORTGAGE 8 PRINT Annual insurance TAB(38); :PRINT USING ***,***,***; INSU | ** | 6220 |
| | RANCE | | 4767 |
| 40 | <pre># PRINT"Annual local property tax"TAB(30);:PRINT USING"***,*** .***;PROPTAX</pre> | | 5499 |
| 49 | <pre># MORTGAGE=MORTGAGE-(PROPTAX+INSURANCE)/12</pre> ### IF MORTGAGE ### IF MORTGAGE #################################### | •• | 2999 |
| | d a house* | | 5727 |
| 51 | <pre># PRINT"monthly interest + principal"TAB(3#);:PRINT USING"***, ### USING"****</pre> | | 5033 |
| 52 | 8 I=MORTGAGERATE/12: REM Most banks use this formula because i | | 5831 |
| 53 | ## PRINT Mortgage interest rate TAB(38); PRINT USING ##.** | ** | 10272 |
| 5.4 | <pre>8 ';MORTGAGERATE*188 8 PRINT"Term (months)"TAB(38):PRINT USING"</pre> | :: | 5799 3878 |
| 55 | <pre>PRINT"Maximum loan"TAB(30);:LOAN=MORTGAGE/I*(1-1/(1+I) TERMS).PRINT USING ************************************</pre> | | 6152 |
| 56 | <pre>8 PRINT"Maximum affordable house";TAB(30);:PRINT USING"***,***</pre> | | H777277C |
| 57 | .##";DOWNPAY+LOAN MONTHINTER=LOAN*MORTGAGERATE/12 | | 5882 2489 |
| 58 | <pre># PRINT*lst month's interest*TAB(30);:PRINT USING****,***;</pre> | | **** |
| 59 | MONTHINTER ### PRINT*1st month's principal payment*; TAB(3#); PRINT USING*** | • | 5184 |
| | <pre>####################################</pre> | ** | 6769 |
| 01 | NTER: YEAPPRINC-YEARPHNC-PRINC-PRINC: LOAN-LOAN-PRINC: MONTHINTER=LO AN*MORTGAGERATE/12: YEARINTER=YEARINTER+MONTHINTER: NEXT | | 12647 |
| 61 | <pre>Ø PRINT"lst year's interest"TAB(30);:PRINT USING"***,***;Y</pre> | | |
| 62 | EARINTER ### PRINT*1st year's principal payments*TAB(3#);:PRINT USING**** | • | 4976 |
| | , ***. ** ; YEARPRINC | • • | 5968 |
| 63 | PRINT:PRINT Estimate Mass. Tax | | 5843 |
| 64 | 8 SSDEDUCT=SOCSECRATE/188*MONTHPAY*12:IF SSDEDUCT>2888 THEN SS DEDUCT=2888 | | 4926 |
| 65 | @ SPOUSESS=12*SPOUSEMONTHPAY*SOCSECRATE/100 | | 3119 |
| 66 | 0 IF SPOUSESS>2000 THEN SPOUSESS=2000 | :: | 2531 |
| | <pre># SSDEDUCT=SSDEDUCT+SPOUSESS # PRINT"Social Security deduction"TAB(3#);:PRINT USING"***,***</pre> | | 2152 |
| 69 | . • • "; SSDEDUCT | ** | 5572 |
| | SEMONTHPAY < MONTHPAY THEN MASSPERSONDEDUCT=3288+SPOUSEMONTHPA | 1107 | 723773737 |
| 78 | Y*12ELSE MASSPERSONDEDUCT=3200+MONTHPAY*12 | :: | 1143Ø 3688 |
| | 8 IF MASSPERSONDEDUCT>4488 THEN MASSPERSONDEDUCT=4488 8 REM Now add deductions for other dependents | | 4222 |
| 72 | ### IP STATUS=1 AND PEOPLE>1 THEN MASSPERSONDEDUCT=(PEOPLE-1)*7 | | |
| 73 | <pre>0+MASSPERSONDEDUCT 0 IF STATUS=2 AND PEOPLE>2 THEN MASSPERSONDEDUCT=(PEOPLE-2)*70</pre> | | 5525 |
| | 0+MASSPERSONDEDUCT | | 5529 |
| | <pre># PRINT"Total personal deductions"TAB(38);:PRINT USING"***,*** .**";MASSPERSONDEDUCT</pre> | ** | 6222 |
| 75 | ### MASSINCOME=YEARPAY-SSDEDUCT-MASSPERSONDEDUCT:IF MASSINCOME ################################## | | |
| 21 | 30);:PRINT USING****,***;MASSINCOME | :: | 1894 |
| 77 | <pre>0 MASSTAX=.05375*MASSINCOME 0 PRINT"Mass. tax"TAB(30);:PRINT USING"000,000.00";MASSTAX</pre> | | 3843 |
| 78 | ## PRINT:PRINT"Estimate Federal tax | 212 | |
| | Ø PRINT | :: | 5277 589 |
| 86 | <pre>PRINT PRINT*Local tax="TAB(38);:PRINT USING****,***;PROPTAX</pre> | | 3952 |
| 81 | <pre>Ø DEDUCT=MASSTAX:IF MORTGAGE>Ø THEN DEDUCT=DEDUCT+PROPTAX+YEAR</pre> | | Cristales C |
| | INTER+CLOSING+MISCDEDUCT | | 6172 |

| | IF DEDUCT-LOWERLIM THEN DEDUCT-DEDUCT-LOWERLIM ELSE DEDUCT-0 PRINT*Deductions=mortage interest+state tax+local tax+closin | •• | 4368 |
|------|--|--------|-----------|
| | g+miscellaneous-"LOWERLIM"="TAB(30);:PRINT USING"***,***.** | | |
| | DEDUCT | | 10595 |
| | PEDPERSONDEDUCT=PEDPERSONEXEMPT*PEOPLE | | 3888 |
| 58 | PRINT"Personal deduction(s) "TAB(30);:PRINT USING"***,***.** | 1414 | |
| 220 | FEDPERSONDEDUCT | | 5624 |
| | TAXINCOME=YEARPAY-FEDPERSONDEDUCT-OTHERDEDUCT | ** | 3586 |
| 70 | PRINT Taxable income with no itemized deduct, but with other | | |
| | deductions "TAB(30);:PRINT USING" ***, ***. ***; TAXINCOME | :: | 9388 |
| | GOSUB 1060:OLDFEDTAX=FEDTAX | | 2037 |
| 90 | PRINT Tax with no itemized deduct TAB(30);:PRINT USING ****, **** **.***;OLDFEDTAX;:IF GROSSYEARPAY>0 THEN PRINT USING (**.** | | |
| | ;FEDTAX/GROSSYEARPAY*100; PRINT tof gross income, ;:PRINT U | | |
| | SING" **. * ; PERCENT(I%); : PRINT"% bracket)" | | 15816 |
| | TAXINCOME=TAXINCOME-DEDUCT:GOSUB 1060 | | 2765 |
| | PRINT"Taxable income with itemized deduct and other deductions "TAB(30);:PRINT USING" ###. ### . TAXINCOME | | 8586 |
| 20 | PRINT"Est. Fed tax with house deduct"TAB(30);:PRINT USING" ** | 100 | 6524 |
| 4 | *,***.***; FEDTAX; | | 5718 |
| 38 | IF GROSSYEARPAY<0 THEN 950ELSE PRINT USING" (**. **; FEDTAX/GR | | - |
| | OSSYEARPAY*100;:PRINT" of gross income, "; | | , |
| 40 | PRINT USING"##.#"; PERCENT(I%); :PRINT"% bracket)" | | 3438 |
| 950 | PRINT"TAX saving TAB(38);:PRINT USING ****, *** or ***, ***. ** per month ";OLDFEDTAX-FEDTAX, (OLDFEDTAX-FEDTAX)/12 | | 7647 |
| 60 | PRINT"Net monthly cost=mortgage - savings="TAB(30);:PRINT US | | |
| | ING" * * * * . * * * ; MORTGAGE - (OLDFEDTAX - FEDTAX) / 12+ (INSURANCE+PR | | |
| | OPTAX)/12 | ** | 9488 |
| 78 | IF REPEAT=-1 THEN SYSTEM RESET *DO": END | | 2772 |
| 88 | IF ABS(LOAN-LASTLOAN) < ACCURACY THEN REPEAT =- 1: SYSTEM*LINK *D | | |
| | O *PR"ELSE REPEAT=REPEAT+1 | ** | 5988 |
| 99 | PRICE=DOWNPAY+LOAN: INSURANCE=INSURANCERATE*PRICE: CLOSING=CLO | | |
| | SINGRATE*PRICE:PROPTAX=PROPTAXRATE*PRICE:LASTLOAN=LOAN:GOTO | 172531 | - 574FSF1 |
| | 330 | | 9115 |
| 000 | REM Estimate federal tax using Schedule X for single taxpay | | |
| | ers | | 6838 |
| 1016 | DATA 2399, 8, 9, 3549, 8, 11, 4588, 126.5, 12, 6768, 251.3, 14, 885 0,556.59, 15, 11240, 879, 16, 13438, 1252.4, 18, 15618, 1646.6, 28 , 18948, 2882.6, 23, 24468, 2848.5, 26, 29970, 4283.7, 38, 35498, 5 | | |
| | 936.7,34, 43190,7813.5,38,57550,10739.5,42,85130,16770.70,4 | | 11011 |
| 920 | DAMA 1939 38880 1 58 | | 11917 |
| | DATA 1E38,30009.1,50 | | 1302 |
| 038 | REM next data is for married taxpayers filing jointly | | 5259 |
| 1041 | DATA 3540,0,0, 5720,0,11, 7910,239.8,12, 12390,502.6,14, 16 650,1129.8,16, 21020,1811.4,18, 25600,2598,22, 31120,3605.6 | | |
| | ,25, 36630,4985.6,28, 47670,6528.4,33, 62450,10171.6,38, 89 | | |
| | 090,15788,42, 113860,26976.8,45, 169020,38123.3,49, 1E38,65 151.7,50 | 114 | 100. |
| 050 | DATA 1E38,65151.7,50 | | 12246 |
| | F STATUS=1 THEN RESTORE 1010ELSE RESTORE 1040 | | 3247 |
| | FOR I%=1 TO 16:READ UPPER(I%),BAS(I%),PERCENT(I%):NEXT | | 3596 |
| | IF TAXINCOME<=LOWERLIM THEN FEDTAX=0:1%=0:RETURN ELSE 1%=1 | | |
| | F TAXINCOME>UPPER(1%) THEN 1%=1%+1:GOTO 1898 | | 747 |
| | FEDTAX=BAS(1%)+PERCENT(1%)/180*(TAXINCOME-UPPER(1%-1)) | | 300. |
| | RETURN | | 707 |

Program Listing 2. Replacement lines for 1987 tax law.

| 20 CLS:PRINT 1st year Tax and House buying calculations using 19 | - | 22222 |
|---|------|-------|
| 87 tax law*:PRINT*written by John Edward Crew*:PRINT:PRINT | | 10356 |
| 188 FEDPERSONEXEMPT=1988:REM 1987 Federal personal exemption | ** | 4768 |
| 240 IP STATUS=1 THEN LOWERLIM=3000 ELSE LOWERLIM=5000:REM Lowerl | | |
| imit for standard deduction | | 7844 |
| 868 TAXINCOME=YEARPAY-FEDPERSONDEDUCT-OTHERDEDUCT-LOWERLIM:REM s | | ,,,,, |
| | | |
| tarting in 1987 you deduct the standard deduction (LOWERLIM) | | |
| from your income when figuring taxable income. This is need | | |
| ed because the tax tables no longer account for it | ** | 20139 |
| 1000 REM 1987 Schedule X (single taxpavers) | ** | 3447 |
| 1888 REM 1987 Schedule X (single taxpayers) 1818 DATA 8,8,8, 1888,8,11, 16888,198,15, 27888,2448,28, 54888,5 | | |
| 304,35, 1E38,14754,38.5 | | 4272 |
| 1838 REM 1987 Schedule Y (married taxpayers filing jointly) | | 5023 |
| 1848 DATA 8,8,8, 3888,8,11, 28888,338,15, 45888,4880,28, 98888,8 | - 6 | 3023 |
| | 2.00 | 22022 |
| 840,35, 1E38,24590,38.5 | | 4253 |
| 1878 FOR I%=1 TO 6:READ UPPER(I%), BAS(I%), PERCENT(I%): NEXT | | 3547 |
| 1898 IF TAXINCOME>=UPPER(I%) THEN I%=I%+1:GOTO 1898 | | 3144 |
| 1100 FEDTAX=BAS(1%-1)+PERCENT(1%-1)/100*(TAXINCOME-UPPER(1%-1)) | | 3888 |

End

MARYMAC INDUSTRIES INC.

* COMPUTERS * * PRINTERS * SOFTWARE * * MODEMS * ★ CELLULAR PHONES ★ * AND MORE *



We Always Offer:

Our 10 years of experience as an authorized sales center.

McManus family owned and operated

References in your area

100,000

SATISFIED

100% pure Tandy products

Best possible warranty

Lowest discounted prices—call: We will MEET OR BEAT

Mastercard, Visa, American Express

We always pay freight and insurance

Most items shipped Same Day UPS

"World's largest independent authorized computer dealer."


22511 Katy Fwy., Katy (Houston), Texas 77450 (713) 392-0747 Telex 774132

OPEN MON.—FRI 8-6 CST 6 phone lines to serve you better!

CALL TOLL FREE 800-231-3680



ELECTRONICS







| 256K MOD 1000 EX 1 DR529.00 | 10 MEG HARD DISK499.00 |
|-----------------------------------|----------------------------|
| 384K MOD 1000 SX 2 DR | 10 MEG BACK UP1529.00 |
| 512K MOD 3000 HL 1 DR | 20 + 20 MEG B/U |
| 512K MOD 3000 1 DR1629.00 | 20 MEG HARD CARD569.00 |
| 512K MOD 3000 20 MEG 1 DR2479.00 | 35 MEG HD PRIMARY2049.00 |
| 640K MOD 3000 40 MEG 1 DR2929.00 | 35 MEG HD SECOND1829.00 |
| 512K MOD 6000 15 MEG 1 DR 2229.00 | 70 MEG HD PRIMARY2679.00 |
| 24K MOD 102 PORTABLE 369.00 | 70 MEG HD SECOND2239.00 |
| 24K MOD 200 PORTABLE 599.00 | 3½ DRIVE MOD 102149.00 |
| 32K MOD 600 PORTABLE1149.00 | 3½ DRIVE MOD 1000225.00 |
| 64K MOD 4D 2 DR839.00 | 5½ DRIVE MOD 1000170.00 |
| VM-4 MONO MONITOR94.00 | 360K DRIVE MOD 3000135.00 |
| VM-3 MONO MONITOR155.00 | 1.2M DRIVE MOD 3000 209.00 |
| VM-1 MONO MONITOR149.00 | 128K COCO 3 |
| CM-1 COLOR MONITOR399.00 | PRINTER SWITCH 80.00 |
| CM-5 COLOR MONITOR219.00 | PRINTER CONTROLLER179.00 |
| CM-11 COLOR MONITOR 2319.00 | 8 COLOR PLOTTER |
| DMP 105 PRINTER145.00 | STANDBY POWER |
| DMP 130 PRINTER | 300/1200 MODEM BRD155.00 |
| DMP 430 PRINTER479.00 | CELLULAR PHONE929.00 |
| DMP 2110 PRINTER889.00 | SATELLITE ANTENNA1519.00 |
| DMP 2200 PRINTER1149.00 | ROBIE SR ROBOT139.00 |
| DWP 220 DAISY WHEEL319.00 | TRACTOR DWP 22079.00 |
| DWP 230 DAISY WHEEL299.00 | TRACTOR DWP 23080.00 |
| DWP 510 DAISY WHEEL549.00 | TRACTOR DWP 510159.00 |
| DWP 520 DAISY WHEEL 689.00 | TRACTOR DWP 520 |

100% RS COMPONENTS NO FOREIGN DRIVES OR MEMORY FULL WARRANTY
ALL RS SOFTWARE 20% OFF CATALOG PRICE
CASHIERS CHECK OR MONEY ORDER MUST ACCOMPANY ALL ORDERS

(817) 825-4027

NOCONA ELECTRONICS • BOX 593 • NOCONA, TX 76255

8 MHZ SUPER SPEED-UP

FASTEST SPEED-UP AVAILABLE (models 1, 3, 4, 49, 40—all versions)
BESTSELLERII MAKE YOUR COMPUTER THE FASTEST IN TOWN! SUPER-RAM

Ramdisk program to use 128K-1 megabyte memory, the most extended program on the market today. Newdos-80 or TRSDOS 6.X

SPECIAL PRICE \$25.00

SPECIAL (NEWDOS-80 + TRSDOS 6.X)

AUTOMATIC PDRIVE RECOGNIZER \$25.00 (NO MORE PDRIVE HASSLE) ONE MEGABYTE MEMORY BOARD

MODEL 4 NON GATE-ARRAY VERSION ... \$105.00

MODELS 4, 4P, 4D GATE ARRAY VERSION\$135.00

upgrade from 1/2 meg to 1 meg for price difference 1/2 MEGABYTE MEMORY BOARD

MODEL 4 NON GATE-ARRAY \$75.00

MODELS 4, 4P, 4D GATE ARRAY VERSION\$105.00

SAVE MORE MONEY!! A) 8-Mhz-SPEED UP + Meg-board +

(NEWDOS-TRSDOS DRIVER) \$247.50 B) 8-Mhz-SPEED UP + Meg-board + (NEWDOS-TRSDOS DRIVER) \$274.50

SEATRONICS

P.O.B. 4607 - 6202 ZA MAASTRICHT - HOLLAND Please specify exact system configuration for orders. If not known, check with your dealer to see which type (gate-array or non-got-array) you have. For P&H, add \$4.00 for software, \$8.50 for hardware.

MONEY BACK GUARANTEE

VISA-MASTER CARD-ACCES-EUROCARD TRAVELERS CHEQUES-MONEY ORDER

Circle 318 on Reader Service card.

NEW

BASIC Programmers "Roll Your own Data Base!"

Are you tired of trying to write state-of-the-art BASIC programs using the stone-age disk file handling provided by BASIC? Frustrated by working with home-brew file indexing schemes that take up half of your program and most of your time? Wish you could put your creative efforts into the application instead of working around BASIC's

NOW YOU CAN! With TSAM/BCI, our unique multi-key indexed file system, you can setup and access a powerful data base any way you like - In BASIC! The simple and easy-to-use commands are keyed right into your BASIC program code.

With TSAM/BCI's indexed files, you access records in your data base by the contents of a "key" field, instead of by the relative record number (the way BASIC makes you do it). YOU decide what your requirements are, and define the files right in your BASIC program. All you need to worry about is what you want to do; TSAM/BCI takes care of the rest.

- FAST! 100% Machine Code Runtime
- Random & Sequential Access by any key Sequential access forward/backward
- Add, change, delete records "on the fly" Enhanced record fielding
- Excellent error handling/recovery
- Full capacity Up to:
 - 16 open files at once
 65.535 records/file
 - 4096 bytes/record

 - 4 keys/record
 - 56 bytes/key

This is the ideal file system for building those ultra-sophisticated data base applications you've only dreamed of, such as: high-volume mailing lists, customer files, accounting systems, inventory systems, library managers, history files, and any other application where instant access to any given record in your data base is required.

TSAM/BCI is available NOW for the TRS-80 Models I, III, and IV running LDOS 5.1.x. The package comes complete with NOT COPY PROTECTED media, the full set of TSAM/BCI utilities, an excellent 200 page manual, and a ROYALTY-FREE distribution runtime system, all for only \$99!

NO RISK - Money Back Guarantee! After receiving this package, you may examine the manual for 30 days; if you are still not convinced that YOU NEED THIS SYSTEM, simply return it to us for a Full Refund.

If you program in BASIC and use disk files, you need TSAM/BCI. So get out of the stone age of BASIC's files and experience true Indexed Files!

Send \$99 - Check, Money Order, Mastercard and Visa Accepted. Ohio residents add 6.5% sales tax.



 TERASOFT, Inc. 14761 Pearl Rd., #180 Strongsville, OH 44136 (216) 572-3777 Ext. 180



TSAM/BCI and TERASOFT are trademarks of TERASOFT, Inc. TRS-80 is a trademark of Tandy Corporation, LDOS is a trademark of Logical Systems, Inc.





The LDOS 5.3 upgrade kit is now available to take your Model III or 4 (in 3 mode) to the year 2000. LDOS 5.3 provides complete media compatibility with LS-DOS 6.3, the newest Model 4 DOS released by Logical Systems, Inc. With LDOS 5.3, you can add 12 years to the life of your software. Just look at these improvements over version 5.1.4!

DOS Enhancements:

- Date support through December 31, 1999; time stamping for files.
- Enhancements to LDOS now free up 14 additional file slots for data disks
- On-line HELP facility for DOS and BASIC 117 screens of help.

LIBRARY Enhancements:

- New FORMS, lets you change printer filter parameters.
- New SETCOM, lets you change RS-232 parameters.
- Improvements to LIST add paged displays, full-screen hex mode, and flexible tab expansion.
- MEMORY displays directory of terminate and stay resident modules.
- SYSTEM lets you direct the SYSGEN to any drive; adds a flexible drive swap subcommand; SMOOTH for faster disk throughput.
- DIRectory display enhanced with time stamps, file EOF, and more
- We've also improved: AUTO, COPY, CREATE, DEBUG, DEVICE, DO, FREE, KILL, and ROUTE; and added CLS and TOF commands.

UTILITY Enhancements:

- We've added TED, a full screen text editor for ASCII files.
- LCOMM now gives you access to LDOS library commands while in terminal mode.
- PATCH supports D&F patch lines with REMOVE capabilities.
- DATECONV has been added to convert older disks to the new date convention.

BASIC Enhancements:

- Improvement to line editing with the addition of line COPY and MOVE.
- Very flexible INPUT@ added for screen fielded input.
- We've added a CMD"V" to dump a list of active variables with values - including arrays.

For \$24.95 (+S&H), the LDOS 5.3 upgrade kit includes a DOS disk and documentation covering the enhancements. Specify Model 3/4 or MAX-80.

P.S. - Don't return you old disk!



MISOSYS, Inc.

Sterling, VA 22170-0239 703-450-4181 MC, VISA, CHOICE Orders Only! 800-MISOSYS 1P-5P EST Monday-Friday

VA residents add sales tax. S&H: US \$2, Canada \$3, Foreign \$6.

How to Use 80 Micro Program Listings

Basic program listings in 80 Micro include a checksum value at the end of each line. This value is the sum of the ASCII values of all characters and spaces in the line, excluding remarks. With our Checksum program, you can use these values to test the accuracy of your typing after you copy the listings from the magazine.

To check your typing, follow these steps:

- Type in the program exactly as listed, omitting the indentations where program lines continue to a second or third magazine line, the '• characters, and checksum values. Checksum ignores all comments marked with an apostrophe, so type them in or leave them out, as you wish.
- Save the program in ASCII format with the command SAVE"filespec", A.
- Load and run Checksum (see the Program Listing). It gives you the option of sending the line numbers and checksum values to the printer or screen. Enter P for printer, S for screen. When printing to the screen, Checksum lists 14 lines and then waits for you to press the enter key.
- ◆ Compare the displayed line numbers and checksum values with the checksums shown in the listing. The program asks you if you want to reload the original program. Enter Y for yes. Finally, find and correct errors in lines having checksum values that don't match.

-Beverly Woodbury Technical Editor

| | Program Listing. Checksum. 'CHECKSUM/BAS by Beve Woodbury 8/7/86 'Enhancements by Henry Herrdegen, Arthur Walker, Al Arena CLEAR 1808:CLS:PRINT8148, "VERIFY CHECKSUMS ON PROGRAM" ON ERROR GOTO 416 PRINT:PRINT:INPUT "Enter name of File to verify";F\$ PRINT:PRINT:PRINT "List Checksums to:" PRINT:PRINT:PRINT "List Checksums to:" PRINT:PRINT:PRINT TAB(30);"? "; FRINT:PRINT:PRINT TAB(30);"? "; K\$=INKEY\$ B IF KS="P" OR KS="p" OR KS="s" THEN 118 ELSE 96 | | |
|-----|---|-----|------|
| 10 | 'CHECKSUM/BAS by Beve Woodbury 8/7/86 | | 97 |
| 28 | * Enhancements by Henry Herrdegen, Arthur Walker, Al Arena | ** | 98 |
| 30 | CLEAR 1000:CLS:PRINT0140, VERIFY CHECKSUMS ON PROGRAM" | ** | 3715 |
| 48 | ON ERROR GOTO 418 | | 1241 |
| 58 | PRINT: PRINT: INPUT "Enter name of File to verify"; F\$ | * * | 4280 |
| 68 | PRINT:PRINT "List Checksums to:" | ** | 3236 |
| 78 | PRINT TAB(20) " <p>rinter":PRINT TAB(20) "<s>creen"</s></p> | * * | 3631 |
| 8.0 | PRINT:PRINT:PRINT TAB(30); "? "; K\$=INKEYS 0 FR K\$="p" OR K\$="p" OR K\$="s" THEN 110 ELSE 90 0 FR K\$="p" OR K\$="p" THEN LP=1 0 OPEN "1",1,F\$ 0 IF EOP(1) THEN CLOSE:GOTO 370 0 LINE INPUT*1,LS:L=VAL(LEFT\$(L\$,6)) 0 IF Z=2 AND L=0 THEN 130 ELSE Z=2 0 A=VARPTR(L\$):GOSUB 300:Q=PEEK(A) 0 LS=PEEK(A+1):MS=PEEK(A+2):A=MS*256+LS:GOSUB 300 0 LF FIGHT\$(L\$,"") THEN GOSUB 310 0 IF RIGHT\$(L\$,1)=" THEN IQ=C:GOSUB 330 0 FOR K=1 TO Q:P=PEEK(A):CS=CS+P:A=A+1:NEXT K 0 IF CS=0 THEN 130 0 IF CS<100001 THEN D\$="-" 0 IF CS<10000 THEN D\$="-" 0 IF CS<10000 THEN D\$="-" 0 IF LS=1000 THEN D\$="-" 0 IF LS=10000 THEN D\$="-" 0 IF LS=100000 T | | 2151 |
| 90 | KS=INKEYS | ** | 729 |
| 10 | ## IF K\$="P" OR K\$="p" OR K\$="S" OR K\$="S" THEN 110 ELSE 90 | * * | 3356 |
| 111 | PRINT KS:IF KS="P" OR KS="p" THEN LP=1 | | 2481 |
| 12 | OPEN "1",1,F\$ | ** | 901 |
| 13 | F IF EOF(1) THEN CLOSE:GOTO 370 | * * | 2001 |
| 14 | UINE INPUT#1,L\$:L=VAL(LEFT\$(L\$,6)) | ** | 2278 |
| 15 | 8 IF Z=2 AND L=0 THEN 130 ELSE Z=2 | | 2095 |
| 16 | A=VARPTR(L\$):GOSUB 300:Q=PEEK(A) | ** | 2241 |
| 17 | 0 LS=PEEK(A+1):MS=PEEK(A+2):A=MS*256+LS:GOSUB 300 | | 3112 |
| 18 | F IF INSTR(L\$, "'") THEN GOSUB 316 | ** | 990 |
| 19 | IF RIGHTS(L\$,1)=" " THEN IQ=Q:GOSUB 330 | | 2513 |
| 201 | FOR K=1 TO Q:P=PEEK(A):CS=CS+P:A=A+1:NEXT K | • • | 2939 |
| 21 | 8 IF CS=0 THEN 130 | | 1128 |
| 22 | 0 IF CS<100000! THEN D\$="-" | | 1532 |
| 23 | 8 IF CS<18000 THEN D\$="- " | ** | 1484 |
| 24 | 8 IF CS<1888 THEN D\$="- " | | 1469 |
| 25 | 0 IF CS<100 THEN D\$="- " | ** | 1454 |
| 26 | # IF LP=1 THEN LPRINT "Line";L;D\$;CS,:CS=#:GOTO 13# | ** | 3376 |
| 27 | PRINT "Line";L;D\$;CS:CS=0:X=X+1 | | 2285 |
| 28 | # IF X=14 THEN X=#:PRINT TAB(3#) "Press <enter> to continue."</enter> | | |
| | ELSE 130 | | 4933 |
| 29 | # K\$=INKEY\$:IF K\$<>CHR\$(13) THEN 29# ELSE 13# | • • | 2714 |
| 38 | ### IF A>32767 THEN A=(65536!-A)*-1:RETURN:ELSE RETURN | | 3269 |
| 31 | I=INSTR(L\$, "'"):IQ=I-1 | • | 944 |
| 32 | F LEN(L\$)=INSTR(L\$,"'") THEN RETURN | | 1463 |
| 33 | # FOR I=IQ TO 1 STEP -1 | | 1483 |
| 341 | 8 C=ASC(MID\$(L\$,I,1)) | | 1264 |
| 35 | # IF C<33 THEN NEXT I | • | 1379 |
| 361 | RL\$=LEFT\$(L\$,I):Q=LEN(RL\$):RETURN | | 2321 |
| 371 | PRINT:PRINT"CHECKSUM/BAS now in Memory" | | 3246 |
| 381 | IF CS=0 THEN 130 S="-" IF CS(100000! THEN DS="-" IF CS(100000! THEN DS="-" IF CS(10000 THEN DS="-" IF CS(1000 THEN DS="-" IF CS(1000 THEN DS="-" IF CS(1000 THEN DS="-" IF CS(1000 THEN DS="-" IF X=1 THEN LEPRINT "Line";L;DS;CS,:CS=0:GOTO 130 PRINT "Line";L;DS;CS:CS=0:X=X+1 IF X=14 THEN X=0:PRINT TAB(30) "Press (ENTER) to continue." ELSE 130 | | |
| | g on? (Y/N) | | 6161 |
| 221 | CO-INKEIS:IF US- I UK US- V THEN CLS:LOND FS | | 3023 |
| 481 | F IF Q\$="N" OR Q\$="n" THEN END ELSE GOTO 390 | | 2704 |
| 411 | PRINT File not foundPlease try again.*:PRINT:RESUME 50 | | 4827 |
| | | | End |
| | | | |

80 MICRO'S LIST of ADVERTISERS

MARCH 1987

| Rea | ader Service Number | Page | Rea | der Service Number | Page | Rea | der Service Number | Page |
|---|--|---|--|---|--|-------|---|---|
| 82 82 202 302 17 30 141 378 259 152 301 186 381 86 78 133 357 18 45 397 282 114 452 85 | Aerocomp Aerocomp Aerocomp Aerocomp 33, 34 Alpha Products Allwrite (Prosoft) Anitek Software Products ATD 63, 73, 84, 14 Atmospheres BCCompco Beaman Porter Big D Computers Blue Ridge Software Bodex Compulogic Corp. CompuServe Mark Daniels World of Computers Computer Friends Computer Pius Computer Software DAC Software D | 40, 41 111 111 113 135, 36 13, 15 9 7 34A, 109 75 118 29 129 103 89 103 91 61 49 128 120 1 11 CIII 21 107 2 65 26 | 361 45 358 214 9 455 209 46 101 534 110 250 225 464 | Classified Ads Dealer Sell Foreign Dealers Jesse Jones Load 80 Back Issues Load 80 Best of 1986 Load 80 Subscriptions Moving Reader Service Search Link Subscription University Micro Electric Software Corp. Electric Webster Exec-PC, Inc. FI. Worth Computers GE Information Services H & E Computronics Hard Drive Specialist H.I. Tech Hypersoft J & M Systems, Ltd Jameco Electronics Kalgan Software Logical Systems Marymac Industries, Inc. Merrit Computer Micro Labs, Inc. | 130, 131 107 93, 131 29, 79, 93 85 68 100 79, 93 79 110 94 19, 126, 131 3 1 125 31 CII CIV 119 60 107 110 121 47 83 113 75 | *This | Micro Smart 50 Microdex. Microdex. Misosys, Inc. Montezuma Micro Montezuma Micro Montezuma Micro Montezuma Micro National Computer Supply Nocona Electronics PG Design Electronics Perry Computers Powersoft Powersoft Powersoft Professor Jones/Frogg House Radio Shack 22, Seatronics SJS Engineeing Software Sales Solar Systems Software Southwestern Digital Teletrends Terasoft Inc Total Access Trisoft True Data Products Ultra-Comp urther Information from our advice use the Reader Service card. a advertiser prefers to be contact rtising Sales (603) 924-7138 00) 441-4403 | 65 103, 115 58 76, 77 59 18 80 98 17 4 111 23, 104, 105 71 11 131 123 128 115 86 128 124 11 ertisers, |

READER SERVICE

This card valid until May 31, 1987

| A. How would you describe your interest in MS-D 1. □ I own an MS-DOS, IBM compatible system 2. □ I intend to purchase. | OS, IBM Compatible Systems? n. 3. ☐ I'm interested but have no immediate plans to purchase. 4. ☐ Not interested. |
|---|--|
| B. On a scale of 1 (no interest) to 5 (great interest types of programs published in 80 Micro: |), please rate your interest in seeing the following 4. Money management applications 5. Games 6. Programming Utilities |
| C. Excluding yourself, how many people read you 1. □ One 3. □ Three 2. □ Two 4. □ Four | and the same of th |
| D. What type of TRS-80/Tandy Computer do you of 1. | 6/16B/6000 11. |
| E. How long have you owned your TRS-80/Tandy 1. □ Less than 1 year 2. □ 1-2 years 3. □ 2-3 years 5. □ More tha | |
| F. Do you subscribe to an information utility, such 1. ☐ Yes 2. ☐ No | n as Compuserve, Dow Jones News Retrieval, etc.? 3. □ Not now, but intend to within 12 months. |
| G. Do you plan to purchase another TRS-80/Tand 1. ☐ Yes 2. ☐ No | y Computer during the next 12 months? 3. □ Don't know |
| H. Where do you use your TRS-80/Tandy Compute 1. At home for pleasure 2. At home for business 3. At work At work | er? Check all that apply. 4. At school 5. For math/science applications in any location |
| The articles in 80 Micro are: Too simple Too comp | |
| J. How many purchases have you made based on 1. 0 2. 1-3 | |
| K. Which of the following columns do you read? | |
| 2. Feedback Loop 6. Da 7. Fin | 9. Reviews ve's MS-DOS Column 10. New Products to Lines 11. Hot CoCo |
| L. If you are not a subscriber, please circle 500. | |
| M. If you would like a one year subscription to 80 Card. Each subscription costs \$24.97. (Canada year only). Please allow 10–12 weeks for delivered. | & Mexico \$27.97, Foreign Surface \$44.97, one |
| | |
| DEADED OF | |
| READER SE | RVICE |
| This card valid until May 31, 1987 | RVICE |
| | OS, IBM Compatible Systems? |
| This card valid until May 31, 1987 A. How would you describe your interest in MS-D 1. ☐ I own an MS-DOS, IBM compatible system 2. ☐ I intend to purchase. B. On a scale of 1 (no interest) to 5 (great interest) types of programs published in 80 Micro: | OS, IBM Compatible Systems? n. 3. I'm interested but have no immediate plans to purchase. 4. Not interested. please rate your interest in seeing the following |
| This card valid until May 31, 1987 A. How would you describe your interest in MS-D 1. ☐ I own an MS-DOS, IBM compatible system 2. ☐ I intend to purchase. B. On a scale of 1 (no interest) to 5 (great interest) | OS, IBM Compatible Systems? n. 3. I'm interested but have no immediate plans to purchase. 4. Not interested. |
| This card valid until May 31, 1987 A. How would you describe your interest in MS-D 1. Own an MS-DOS, IBM compatible system 2. Intend to purchase. B. On a scale of 1 (no interest) to 5 (great interest) types of programs published in 80 Micro: 1. Business applications 2. Science/math applications | OS, IBM Compatible Systems? h. 3. I'm interested but have no immediate plans to purchase. 4. Not interested. please rate your interest in seeing the following 4. Money management applications 5. Games 6. Programming Utilities |
| This card valid until May 31, 1987 A. How would you describe your interest in MS-D 1. | OS, IBM Compatible Systems? h. 3. 1'm interested but have no immediate plans to purchase. 4. Not interested. please rate your interest in seeing the following 4. Money management applications 5. Games 6. Programming Utilities r copy of 80 Micro? 5. Five or more wn? Check all that apply. 5:16B/6000 11. Model 2000 1000 1000 |
| This card valid until May 31, 1987 A. How would you describe your interest in MS-D 1. Own an MS-DOS, IBM compatible system 2. Intend to purchase. B. On a scale of 1 (no interest) to 5 (great interest) types of programs published in 80 Micro: | OS, IBM Compatible Systems? 1. 3. I'm interested but have no immediate plans to purchase. 2. Not interested. 3. I'm interested. 4. Not interested. 4. Money management applications 5. Games 6. Programming Utilities 1. Five or more 1. Model 2000 1. Model 3000 |
| This card valid until May 31, 1987 A. How would you describe your interest in MS-D1. | OS, IBM Compatible Systems? 1. 3. I'm interested but have no immediate plans to purchase. 2. Not interested. 3. Plans to purchase. 4. Not interested. 5. Plans to purchase. 6. Pogramming Utilities 7. Pogramming Utilities 8. Programming Utilities 9. Program |
| This card valid until May 31, 1987 A. How would you describe your interest in MS-D 1. 1 own an MS-DOS, IBM compatible system 2. 1 intend to purchase. B. On a scale of 1 (no interest) to 5 (great interest) types of programs published in 80 Micro: | OS, IBM Compatible Systems? 1. 3. I'm interested but have no immediate plans to purchase. 2. Not interested. 3. I'm interested. 4. Not interested. 5. It is seeing the following plans of the f |
| This card valid until May 31, 1987 A. How would you describe your interest in MS-D 1. 1 own an MS-DOS, IBM compatible system 2. 1 intend to purchase. B. On a scale of 1 (no interest) to 5 (great interest) types of programs published in 80 Micro: | OS, IBM Compatible Systems? 1. 3. 1'm interested but have no immediate plans to purchase. 2. Not interested. 3. please rate your interest in seeing the following please rate your following pleas |
| This card valid until May 31, 1987 A. How would you describe your interest in MS-D 1. 1 own an MS-DOS, IBM compatible system 2. 1 intend to purchase. B. On a scale of 1 (no interest) to 5 (great interest) types of programs published in 80 Micro: | OS, IBM Compatible Systems? 1. 3. 1'm interested but have no immediate plans to purchase. 2. Not interested. 3. Not interested. 4. Not interested in seeing the following please rate your interest in seeing the following please recopy of 80 Micro? 5. Games Five or more please recopy of 80 Micro? 5. Five or more please recopy of 80 Micro? 11. Model 2000 please please recopy of 80 Micro? 12. Model 3000 please please recopy of 80 Micro? 13. Not now, but intend to within 12 months? 3. Don't know please recopy of 80 Micro? 14. At school S. For math/science applications in any location |
| This card valid until May 31, 1987 A. How would you describe your interest in MS-D 1. | OS, IBM Compatible Systems? 1. 3. 1'm interested but have no immediate plans to purchase. 2. Not interested. 3. Not interested. 4. Not interested in seeing the following plans to purchase. 4. Money management applications 5. Games 6. Programming Utilities 7. Copy of 80 Micro? 5. Five or more 8. Five or more 9. Five or more 9. Five or more 9. Five or mor |
| This card valid until May 31, 1987 A. How would you describe your interest in MS-D 1. 1 own an MS-DOS, IBM compatible system 2. 1 intend to purchase. B. On a scale of 1 (no interest) to 5 (great interest) types of programs published in 80 Micro: | OS, IBM Compatible Systems? 1. 3. I'm interested but have no immediate plans to purchase. 2. Not interested. 3. Please rate your interest in seeing the following please rate them on a scale of 1 (seldom read) to 5 Next Step |
| This card valid until May 31, 1987 A. How would you describe your interest in MS-D 1. 1 own an MS-DOS, IBM compatible system 2. 1 intend to purchase. B. On a scale of 1 (no interest) to 5 (great interest) types of programs published in 80 Micro: | OS, IBM Compatible Systems? 1. 3. 1'm interested but have no immediate plans to purchase. 4. Not interested. 1. Not interested. 2. Please rate your interest in seeing the following 4. Money management applications 5. Games 6. Programming Utilities 7. Copy of 80 Micro? 5. Five or more 1. Model 2000 12. Model 3000 13. Model 3000 14. Years 14. Years 15. Os News Retrieval, etc.? 16. At school 17. Check all that apply. 18. At school 19. At school 20. At |

Reader Service: To receive more information from any of the advertisers in this issue, circle the number of the Reader Service Card that corresponds with the Reader Service number on the ad in which you are interested. You will find numbers. Complete the entire card, stamp and drop into a mailbox. In 4-6 weeks you will hear from the advertiser directly.

| 4 | - | 11 12 13 14 15 | | 21 22 23 24 25 | 153 153 154 | 156 157 158 158 159 160 | 162 163 164 | 167 168 169 | 173 | 302 303 304 | 307 308 309 | 312 313 314 | 316 317 318 319 320 | 323 | 452 453 454 | 457 458 459 | 462 463 464 | 467 468 469 | 471 472 473 474 475 |
|--|---|--|--|--|--|--|---|--|--|--|--|--|--|---|--|--|--|---|--|
| 27 28 29 | 32 33 34 | 37 38 39 | 42 43 44 | 46 47 48 49 50 | 177 178 179 | 182 | 187 188 189 | 192 193 194 | 196 197 198 199 200 | 327 328 329 | 332 333 334 | 337 338 339 | 342 343 344 | 346 347 348 349 350 | 477 478 479 | 482 483 484 | 487 488 489 | 492 493 494 | 496 497 498 499 500 |
| 52 53 54 | 57 58 59 | 62 63 | 67 68 69 | 71 72 73 74 75 | 200 200 200 | 208 | 212 213 214 | 217 218 219 | 222 223 224 | 352 353 354 | 357 358 359 | 362 363 364 | 368 369 | 371 372 373 374 375 | 502 503 504 | 508 509 | 512 513 514 | 517 518 519 | 521 522 523 524 525 |
| 77 78 79 | 82 83 84 | 88 | 92 93 94 | 97 98 99 | 221 221 221 | 232 233 234 | 237 238 239 | 242 243 244 | 248 | 377 378 379 | 382 383 384 | 387 388 389 | 391 392 393 394 394 | 397 398 | 527 528 529 | 531 532 533 534 536 | 537 538 539 | 542 543 544 | 547 |
| 102 | 107 | 112 | 117 | 121 122 123 124 125 | 253 | 257 258 | 262 263 264 | 267 268 269 | 271 272 273 274 275 | 401 402 403 404 406 | 406 407 408 409 410 | 411 412 413 414 415 | 416 417 418 419 420 | 421 422 423 424 425 | 551 552 553 554 555 | 557 558 559 | 562 563 564 | 567 568 569 | 572 573 |
| 27 28 29 | 132 133 134 | 137 138 139 | 142 143 144 | 146 147 148 149 150 | 271 271 271 | 281 282 3 283 9 284 0 285 | 287 288 289 | 292 293 294 | 297 298 299 | 427 428 429 | 432 433 434 | 437 438 439 | 442 443 444 | 446 447 448 449 450 | 577 578 579 | 582 583 584 | 587 588 589 | 592 593 594 | 597 598 |
| dre y - lep | ess | s _ | (| | |). | | | | | | | | | h | | Zi | p _ | |
| lep | Se Se he if on d, s | one orvice | e: T | o re- | ceive he Re | more ade | e in |) formarvice interview | matic se Ca | | m at co | ny o | A & | e ado | ertise | 1 (ers i | Zi 98 | p _ | ssue Serv |
| ldre | Se Se he i r on d, s | one | e: Taber e ad p a | o record of the inventor of th | ceive he Re which drop in |) | re in r Se are a ma | formation into all both to the second | matic ce Caaerest ox. In | on from the ded. You 4-6 vi 301 302 303 | m at co ou v wee | ny corre vill (ks) | 1 th spo ind rou 316: 317: 318: 319: 319: 319: 319: 319: 319: 319: 319 | e adv nds v num will h | ertise | 1 9 Pers i i ne F Com | Zi 98 in th Reac nple the | P 187 | ssue Serv the evertified 471 472 473 474 |
| der | See | nrvic num 1 the stam 11 12 13 14 15 | e: T eber e ad np a 16 17 18 19 20 41 42 43 44 | o red of t in v nd d 21 22 23 24 25 | ceive he Re which frop is 151 152 153 154 177 178 179 |) | re in r Se are a ma 161 162 163 164 165 186 187 188 189 | formativic interest in 166 167 168 169 170 191 192 193 194 | matic ce Ca erest 171 172 173 174 175 196 197 198 | 301 302 303 304 | m ai at cou v wee 306 307 308 339 331 332 333 333 | ny corree vill (ks) 311 312 313 314 315 336 337 338 339 | 16 th spo ind out of the spo ind out out of the spo ind out | e adv num num will h 321 322 323 323 324 325 346 347 348 349 | vertise with the bers. ear fr | 19 Property of the Property of | Ziiiin the dead the d | P - 1 1 1 1 1 1 1 1 1 1 1 1 1 1 1 1 1 1 | SSUE Service 471 472 473 474 475 496 497 |
| der y - lep der le ti bei car ctiy | Se he if on d, s 9 10 31 32 33 334 35 56 57 58 59 | numin the stam | e: T bber add p a 16 17 18 19 20 41 42 43 44 45 66 67 68 69 | o red of t in v nd d 21 22 23 24 25 | ceive he Re vhich frop ii 151 152 153 154 155 176 177 178 179 180 201 202 203 204 | 156 157 158 159 160 | re in r Se are a ma 161 162 163 164 165 186 187 190 190 190 191 191 191 191 191 191 191 | form rivic inte ailbe 166 169 170 191 192 193 194 195 216 217 218 2218 | matic ce Ca erest ox. In 171 172 173 174 175 196 197 198 199 200 221 222 223 224 | 301 302 303 304 305 326 327 328 329 | 306 307 308 331 331 332 333 334 335 356 357 | ny operation of the state of th | 18 spo ind ou 316 3317 3318 3320 341 342 343 344 345 366 367 368 368 369 | e adnos v num will h 321 332 332 333 346 349 350 | vertise with the bers. lear fr 451 452 453 454 455 476 477 478 479 | 16 ers in ers Comom 456 457 458 459 460 481 482 483 484 485 506 507 | Ziiii the description of the des | P | SSUE Service 471 471 472 473 474 475 496 497 500 521 522 523 524 |
| der (y - lep) der (lep) der (le | See he i r on d, s 9 10 312 333 34 35 56 60 81 82 83 84 | one one one one one one one one one one | e: Tibber e: add p a 16 17 18 19 20 41 43 44 45 66 67 68 69 97 91 92 93 93 | 21 22 23 46 47 48 49 50 71 72 73 74 75 96 99 99 | ceive he Re Ne vision in 151 152 153 154 155 157 176 177 178 179 180 201 202 203 204 205 227 228 229 229 229 229 229 229 229 229 229 | 156 157 158 159 160 181 182 183 184 185 206 209 | re in r Se are a ma | form rivic intrailbe 166 167 170 191 193 194 195 216 217 218 229 220 241 242 243 244 | matic se Ca erest ox. Ir 171 172 173 174 175 196 199 199 220 221 222 223 224 225 246 247 248 | 301 301 302 303 304 305 326 327 329 330 351 352 353 354 | m airt crou v wee 306 307 308 339 3310 331 332 333 333 334 335 356 357 358 360 | 3111 312 313 314 315 336 337 338 339 361 362 363 363 364 365 | 316 317 318 319 320 341 342 343 343 344 345 366 367 368 369 370 | e admonds of num will h 1321 1322 123 123 123 123 125 125 125 125 125 125 125 125 125 125 | 451 452 453 454 455 477 478 480 501 502 503 504 | 15 ers in e F Com om 456 457 458 460 481 484 484 485 506 507 508 509 510 | Ziiin the dead nple the dead n | P | SSUE Servetti 471 472 473 474 475 496 522 523 524 5525 546 547 548 |

126 131 136 141 146 127 132 137 142 147 128 133 138 143 148 129 134 139 144 149 130 135 140 145 150

Name

Address City_

Telephone (

276 281 286 291 296 277 282 287 292 297 276 283 288 293 298 279 284 289 294 299 280 285 290 295 300

426 431 436 441 446 427 432 437 442 447 428 433 438 443 448 429 434 439 444 449 430 435 440 445 450

State_

Title

_ Zip

576 581 586 591 596 577 582 587 592 597 578 583 588 593 598 579 584 589 594 599 580 585 590 595 600

PLACE STAMP HERE

80 Micro P.O. Box 306 Dalton, MA 01227

> PLACE STAMP HERE

80 Micro P.O. Box 306 Dalton, MA 01227

MS-DOS

Tailless Mouse

The Torrington Co. has released the cordless Manager Mouse designed for use with the IBM PC and compatible computers. The cordless mouse uses two small wheels that eliminate the need for a ball. A suspension system provides positive traction on a variety of surfaces and at any angle without a special tablet.

The mouse is fully effective up to 8 feet from a computer, and it operates up to 10 hours on a single charge. If you forget to recharge the mouse. you can plug it in and use it with a conventional cord. It charges itself during use. It enters a power-saver mode when it is not in use for more than 60 seconds and restarts automatically when use resumes. The cordless Manager Mouse retails for \$229, and includes a receiver/charger with a power pack, driver disk, user's manual, 25- to 9pin adapter for the IBM AT, and one-year warranty. Contact The Torrington Co., 59 Field St., Torrington, CT 06790, 203-482-9511.


Circle 572 on Reader Service card.

Pascal-2 for PCs

Oregon Software has developed an MS-DOS version of its Pascal-2 compiler. The compiler features a large-memory model and 32-bit integer support. It is the only MS-DOS version of Pascal certified at the highest level of the international standards, therefore ensuring portability.

The compiler also includes a debugger, error walkback, Intel CEL87 mathematics library, assembler interface, execution profiler, and utility to interface to the programmable Brief text editor.

Pascal-2 is integrated with MS-DOS and all languages that follow the calling se-



The Manager Mouse from The Torrington Co. provides cordless convenience to PC users.

quences for Microsoft's Pascal, Fortran, or C. Pascal-2 provides access to many DOS system services and devices, such as command-line arguments, environment variables, current date and time, and DOS interrupts.

The product is available at a special introductory price of \$350. Contact Oregon Software, 6915 SW Macadam Ave., Portland, OR 97219, 800-367-2202.

Circle 571 on Reader Service card.

Stay in Memory

Microhelp has released Stay-Res, a Basic programmer's utility that makes compiled Basic programs memory-resident so you can pop them up with the press of a key or a simple Poke statement. Whenever you pop up a memory-resident program, the screen is automatically saved. It reappears automatically when the Basic program releases control of the system.

With Stay-Res, you can have more than one of your Basic programs running at the same time. Make one or more of them memory-resident, and other programs can invoke your resident program most any time. Because a programmer calls his memory-resident software with a

Poke from another program, you can implement a multitasking system for background printing, RAM-disk file backup, and so on.

If your computer has Lotus/ Intel/Microsoft expanded memory or you use a RAM disk for swapping, each of your Stay-Res assisted programs needs only 7K of DOS memory using the optional Expanded Memory/RAM-disk module. The balance of the program is swapped in and out of DOS memory as needed.

Stay-Res comes with a DOS shell facility and is not copyprotected. It requires an IBM PC/XT/AT or compatible running DOS 2.0 or above and a Basic compiler. Supported compilers include Microsoft Quickbasic 1 or 2, IBM Compiler version 1 or 2, and Microsoft Basic Compiler version 5.86. The Expanded Memory/RAM-disk module requires DOS 3.0 or later to work.

Stay-Res retails for \$95 plus shipping and handling; the RAM-disk module sells for \$50. Contact Microhelp Inc., 2220 Carlyle Drive, Marietta, GA 30062, 404-973-9272.

Circle 557 on Reader Service card.

Cheap LAN

BC Associates has devel-

oped Simplenet, a low-cost local area network (LAN) designed for small to midsize companies. Simplenet operates at 110,000 bits per second (bps), upgradable to 4 million bps. It offers one of the longest cables available—up to approximately ¾ mile—with no loss of speed.

Fully software compatible with the IBM PC network, Simplenet is supported by MS-DOS 3.1 and 3.2. Users can port from Simplenet to any other PC-compatible network system. It doesn't use any expansion slots, as it easily plugs into an asynchronous communications port.

A Simplenet base connects four IBM PC or compatible computers for \$695. You can add up to four more users for \$99 each and can expand the basic system to include a maximum of 32 users. Contact BC Associates, 13073 Springdale St. #134, Westminister, CA 92683, 714-526-5151.

Circle 554 on Reader Service card.

Keys to Spelling

PC Type Right is an electronic dictionary that checks spelling as you type text. Its 100,000-word dictionary doesn't use any RAM, disk space, or expansion slots. It is a hardware accessory that reads input directly from your keyboard and reports any spelling errors with a beep tone. The computer keyboard plugs into PC Type Right, which in turn plugs into the computer's keyboard socket.

In addition to the supplied dictionary, you can add up to 1,200 other words. PC Type Right also aids you when you access bulletin boards and on-line information services by intercepting errors before they are transmitted.

PC Type Right works on any IBM PC/XT/AT and compatibles with detachable keyboards and reportedly runs with any software. It costs

NEW PRODUCTS

\$199.95. Contact Xerox Corp., P.O. Box 1600, Stamford, CT 06904, 203-329-8711.

Circle 562 on Reader Service card.

Hard Protection

Intersecting Concepts has released Backup Master, a hard-disk back-up utility for the IBM PC and compatibles. In order to use Backup Master, you need at least 320K RAM. The program protects hard-disk data while backing it up to floppies, other hard disks, or cartridge hard disks (Bernoulli). It can back up a 10-megabyte (MB) hard disk to floppies in less than eight minutes.

Backup Master also features directory-tree and files display and preview-files capabilities. It can call MS-DOS functions not normally associated with programs of this type. Pop-up directories and context-sensitive, on-line help are a keystroke away. Other features are multiple include and exclude directory/filespec capability, archive flag handling, restore options, back-up history reporting, and full-screen color support.

Backup Master is not copyprotected and costs \$69.95. Contact Intersecting Concepts, 4573 Heatherglen Court, Moorpark, CA 93021, 805-529-5073.

Circle 555 on Reader Service card.

Big Bytes

Micro Mainframe announced the EMS-5150, an expanded-memory board for the Tandy 1000/1200/3000. It features up to 2MB of RAM supporting the Lotus/Intel/Microsoft expanded-memory specification (EMS) version 3.2. The board comes with 256K of RAM and has sockets for adding up to 2MB.

Included with the board are expanded-memory software, RAM-test utilities, a RAMdisk program, and a print spooler. You can configure the RAM disk to any size, and all DOS commands work with this virtual disk.

Although the board is designed for use with Tandy models, it will also work in any IBM PC/XT or compatible. You can use multiple boards with the EMS-5150, giving your computer up to 8MB of expanded memory. The board costs \$239.95 and is available from Micro Mainframe, 322 E. Bidwell, Folsom, CA 95630, 916-985-7501.

Circle 558 on Reader Service card.

Financial Statement

Navstar has announced Perfin, a new 1-2-3 and Symphony template that produces a personal financial statement in a form acceptable to banks and other lending institutions.

Perfin keeps detailed information on all aspects of your personal finances. You can update assets, liabilities, and sources of income in 30 different schedules at any time. Each schedule can hold as many items as your computer's memory permits. Perfin uses a menu system identical to that of 1-2-3.

Perfin costs \$29.95. Contact Navstar, P.O. Box 1763, Rockville, MD 20850, 800-835-2246 ext. 230 (orders only) or 301-340-0698 in Maryland.

Circle 559 on Reader Service card.

Small Wonder


ATI Technologies has announced a half-size enhanced graphics adapter (EGA) board that lets you display EGA software on any IBM-compatible color monitor. You can upgrade to the new enhanced graphics standard without purchasing an EGA monitor.

The EGA Wonder also lets EGA users display existing CGA (color graphics adapter) software on their EGA monitors, with high-resolution 8-by-14 text and double-scanned CGA graphics. Its automatic mode-switching feature lets you jump be-

Circle 152 on Reader Service card.

| ircle 152 on Reader Service card. | | | | | | | | | | | |
|--|---|---|---|---|---|---|--|---|--|---|--|
| NEW PRINTERS ADDED! For Good This Month | ND YOURS BELOW. RI | BB0 | Γ | SAL | = | | | EXA | CTRE | PLACE | MENTS |
| PRIN' MAKE, MODE Contact us it y not listed. We have m We can probably RELOA | L NUMBER our printer is lany more in stock. | RIBBON SIZE Inches by Yards | F | V CARTR from the va- ulacturers n our own s Ready to u | rious or made shop. | You SE CARTRI put OUF | ELOAD END you DGES to NEW IN | rused us. WE | DRO EXAC | RTS EZ-I P IN, NO W T REPLAC de in our ow idges NOT | INDING! EMENTS n shop. |
| C ITOH Prowriter 1550-8510, NEC | 8023-8025, APPLE DMP-IMAGEW | 1/2 x 18 | \$15/2 | \$42/6 | \$ 78/12 | \$7/1 | \$6 ea | 2 or more | \$15/3 | \$54/12 | \$288/72 |
| IBM PROPRINTER (Standard Pap PC (Standard Paper) | er) (4201) (5152) | 7/16 x 20 1/2 x 20 | \$18/2 \$14/2 | \$51/6 \$36/6 | \$ 96/12 \$ 66/12 | \$8/1 \$7/1 | \$7 ea \$6 ea | 2 or more 2 or more | \$18/3 \$15/3 | \$66/12 \$54/12 | \$380/72 \$288/72 |
| Red, Green, Blue, Brown Fabric (Long Life), DWP 210, DIM DW II, DWP 410-510, RICC DMP-100, LP VII, COMMODORE 1 DMP-200, 120, (430 Inserts & Rel DMP-400-420, LP VI-VIII, PANAS DMP-500 (130 Inserts & Reloads DMP-2100, TOSHIBA P1340-135 | HYTYPE II Black (1445) DH 1200-1300-1600 Black (1419) ABLO HYTYPE II Black (1458) DH 1200-1300-1600 Black (1458) DH 1200-1300-1600 Black (1449) 1525, GORILLA BANANA (1424) oads Only) (1296) (1483) ONIC KXP-130-1093 (1418) Only) (1236) (1482) D-1351-351 (1442) | 5/16 x 145 1/4 x 145 1/4 x 130 5/16 x 17 MOT EZ LOAD 1/4 x 25 Inker Loop 1/2 x 20 5/16 x 14 1/2 x 20 1/2 x 20 1/2 x 20 | RS LP \$18/3 \$18/3 \$21/3 \$18/2 \$18/2 \$18/2 \$20/2 \$15/2 \$22/2 \$15/2 | \$60/12 \$60/12 \$72/12 \$51/6 \$51/6 \$51/6 \$57/6 \$42/6 \$63/6 \$42/6 | \$342/72 \$342/72 \$342/72 \$414/72 \$ 96/12 \$ 96/12 \$ 96/12 \$ 108/12 \$ 78/12 \$ 78/12 | \$5 ea 3-11 \$5 ea 3-11 \$6 ea 3-11 \$8/1 \$8/1 \$7/1 \$7/1 \$7/1 \$7/1 | \$4 ea \$4 ea \$5 ea \$7 ea \$7 ea \$6 ea \$6 ea \$6 ea \$6 ea | 12 or more 12 or more 2 or more | \$12/3 \$24/6 \$24/6 \$30/6 \$21/3 \$21/3 \$15/3 \$15/3 \$15/3 \$15/3 | \$54/12 \$54/12 \$54/12 \$54/12 | \$288/72 \$288/72 \$288/72 \$288/72 |
| DMP-2200, C ITOH 3500 LP III-V, CANON A 1200 (New Or | (1233) nly) (½ x 5) (1414) | 1/2 x 52 1/2 x 15 | \$15/2 | \$35 eac \$42/6 | s 78/12 | \$18/1 \$7/1 | \$16 ea | 2 or more 2 or more | \$30/3 \$15/3 | \$57/6 \$54/12 | \$108/1 \$288/7 |
| EPSON LQ 1000 MX-FX-RX 70-80-85, LX 80-90 (5/1) MX-FX-RX 100-185-286, LQ 800 (1) DX 20-35 Carbon Film (Multistrike) | 1/2 x 18) LQ 1500 (1/2 x 14) | 1/2 x 18 1/2 x 20 1/2 x 30 5/16 x 290 | \$22/2 \$14/2 \$18/2 \$21/3 | \$63/6 \$36/6 \$51/6 \$72/12 | \$120/12 \$ 66/12 \$ 96/12 \$414/72 | \$8/1 \$7/1 \$8/1 (Call for | \$7 ea \$6 ea \$7 ea Correcta | 2 or more 2 or more 2 or more able Prices) | \$18/3 \$15/3 \$18/3 | \$66/12 \$54/12 \$66/12 | \$360/7 \$288/7 \$360/7 |
| -Fabric - 200 | 0-7700 (Can Reload Most Types) 0-3500 (Can Reload All) 0-7700 (Can Reload All) | 5/16 x 145 NOT EZ LOAD 1/4 x 145 1/2 x 14 1/2 x 13 1/2 x 20 1/2 x 27 | \$18/3 \$18/3 \$18/2 \$15/2 \$25/2 \$30/2 | \$60/12 \$60/12 \$51/6 \$42/6 \$69/6 \$84/6 | \$342/72 \$342/72 \$ 96/12 \$ 78/12 \$126/12 \$156/12 | \$5 ea 3-11 \$5 ea 3-11 \$8/1 \$8/1 \$7/1 \$8/1 | \$4 ea \$4 ea \$7 ea \$7 ea \$6 ea \$7 ea | 12 or more 12 or more 2 or more 2 or more 2 or more 2 or more | \$24/6 \$24/6 \$15/3 \$15/3 \$15/3 \$18/3 | \$42/12 \$42/12 \$54/12 \$54/12 \$54/12 \$66/12 | \$234/7: \$234/7: \$288/7: \$288/7: \$288/7: \$360/7: |
| OKIDATA Pacemark 2350-2410 Black Microline 182-183-192-193 (Call for 292-293 prices) ML-80-82-83-92-93 (Call for ML-84 Prices) | | | \$20/2 \$21/6 | \$25 eac \$57/6 \$36/12 | \$108/12 | \$20/1 SE | WITH TO TO | CK, MONEY | | | |
| | OMMODORE 1526 (Multistrike) | 9mm x 11 9mm x 13 1/2 x 35 | \$19/2 \$20/2 \$16/2 | \$54/6 \$57/6 \$45/6 | \$102/12 \$108/12 \$ 84/12 | | 80 ersvil | O South | 17 Box | 246 (417) 93 | |
| | 1-1092-1592-1595 rbon Film (Multistrike) pric (Call for Comrex 420 Prices) | 5/16 x 82 5/16 x 17 | \$20/2 \$18/3 \$15/2 | \$57/6 \$60/12 \$42/6 | \$108/12 \$342/72 \$ 78/12 | PLEASE | FOR | ROUND SHIP DE STREET A LEIGN ADD 15 I RESIDENTS | DDRESS | or UPS DE | LIVERY |

The Best Money Can Buy . . .



Model 1000 Multifunction Boards New!

4 Megabyte Memory PLUS Card

For the Tandy 1000, 1000A, 1000SX, AND THE TANDY 1200. Expands memory beyond the 640K, limited by DOS, to use the Intel/Lotus/Microsoft expanded memory format. Includes a printer spooler, memory disk, and Plus port. PLUS expansion cards (RS232C, Clock, ETC) can be plugged into a special connector, saving a slot for other applications.

| 4 Megabyte Plus Card (OK) | 99. |
|---------------------------|---------|
| Tan Dak | |

For the Tandy 1000 and 1000A. Seven of the most needed functions/features have been combined into one package using only one expansion slot. Features include memory up to 512K, RS232, Serial Port, Clock-Calendar, DMA, Printer Spooler, Memory disk, and a PLUS expansion port that can use most PLUS cards.

| TanPak OK | | | | 179. |
|-----------|----------|--|------|------|
| | ALL DOWN | No. of Contract of | | |

TanPak_{TM} Secondary

TanPak_{TM} SX

If you already have a Model 1000 memory card and do not wish to replace it the TanPak secondary is for you. It retains all the Features of the TanPak except for the DMA. For the 1000, 1000A.

Made for the New Tandy 1000 SX, it contains all the features of the TanPaktm except the Memory and DMA features.

ТапРакти SX \$129.

TANDY 1000 and 1000 EX

RS232C Serial— Clock/Calender Piggy/Back Card by Hard Drive Specialist

Now available for the TanPak, the Tandy Memory Expansion PLUS Card, the HDS Memory Expansion Plus Card, and other boards that configure their expansion port with side A (component side) routing conductors to the top side of the 62 conductor dual row header.

RS232C Serial Port features a standard female RS232C female just like the Tandy boards, or specify the male version. The port can be set up as COM 1 or COM 2.

Clock/Calender port features a perpetual clock for automatic time/date input into your programs as well as power up routine. The clock has an interchangeable port selector that allows the use of another clock on line.

| RS232C-Serial I | PLUS C | Card . | | | \$ | 59. |
|-----------------|--------|--------|------|------|--------|-----|
| Clock/Calendar | | | | | | |
| DS232C-Serial | | | | | | |

Memory Plus Expansion Board

For the 1000, 1000A. Includes sockets for 512K, DMA, and a PLUS expansion port.

Tandy 1000, 1000A, 1000SX Hard Drives

Shop and compare. Hard Drive Specialist has been building hard drive systems for years and have sold thousands of subsystems to satisfied Radio Shack/Tandy customers. Our drives all use buffered seek logic and plated media to result in almost one-fourth the average access found on our competitor's drives. Internal drive systems include an interface card and a half-height hard drive that replaces the top disk drive in both size and power consumption. External units include an interface card, case, power supply, and hard drive unit. All units require a memory heard with DMA compatible with the Tandy 1000.

| 20 Meg Internal | \$479. 1 | External | \$629. |
|----------------------|-------------------|-------------------|------------|
| 30 Meg Internal | | | |
| 20 Meg Hard Card . | \$499. 30 M | eg Hard Card . | \$699. |
| 42 Meg Internal | \$1195. 42 M | eg External | \$1345. |
| 60 Meg Internal | \$1395. 60 M | eg External | \$1545. |
| All Internal Hard Dr | tune with the aud | continue of the b | land Carda |

All Internal Hard Drives with the exception of the Hard Cardmount where the second disk drive usually mounts.

Tandy 3000, 3000 HL Hard Drives

Hard Drives with Controllers that meet or beat the Tandy products at a fraction of the cost.

| 20 meg | internal | | External | * * * * * * * * * * * * * * * * * * * | 2333. |
|--------|--------------|-------------|----------|---------------------------------------|---------|
| 42 Meg | Internal | \$1449. | External | | \$1599. |
| Mode | 1 1,3,4 Hard | Drives | | | |
| 20 Med | | \$845 20-20 | Mea | | \$1245 |

20 Meg \$845. 20*20 Meg \$1245. 40 Meg \$1395. 40*40 Meg \$2295. Model 1 add \$50

HARD DRIVE SPECIALIST

Order Line

1-800-231-6671

16208 Hickory Knoll Houston, Texas 77059

Ordering Information:

Use our WATS line to place your order via Visa, MasterCard, or Wire Transfer. Or mail your payment directly to us. Any non-certified funds will be held until proper clearance is made. COD orders are accepted as well as purchase orders from government agencies. Most items are shipped off the shelf with the exception of hard drive products that are custom built. UPS ground is our standard means of shipping unless otherwise specified. Shipping costs are available upon request.

For \$6.50, We can make your day...

BUT YOU HAVE TO READ THE LIST OF TITLES BELOW

Hi. We work with and love computers and software. We are here to see that we give you the best products at reasonable prices. On any given day you may say to y'self, gee I wish I had this; or would it not be nice to have that...ok, look below and see if there really isn't something you would like...if we should be carrying a product that you know about that is absolutely tops, please let us know. If you have a problem with an order call me, Gus Zeller, and I will do my best for you. Thanks.

STAR MICRONICS PRINTERS

THOMPSON MONITORS

| SD 10 DOT MATRIX | CM 36382 14" RGB |
|---|---|
| LV 1210 DOT MATRIX NC 120 cps draft | CM 31481 12" RGB COMPOSITE |
| NB 15 (24 PIN) DOT MATIX wc 300 cps 24 wire | CM 36512 14" RGB VIDEO COMPOSITE |
| WC-SR15 WIDE CARRIAGE DOT MATRIX 200 cps draft NLQ 16K \$492.32 | VM 3107IG 12" GREEN MONOCHROME TTL \$117.60 |
| NX 10 DOT MATRIX 120 cps 30 cps NLQ 5K | VM 31021A 12" AMBER MONOCHROME |
| SD 15 WC 160 cps draft NLQ mode 16K-buffer | CM 31311 12" 690 x 240 .31 pitch RGBI Color |

The following is a list of TRS-80 Software.

Some of this is software you promised yourself a long time ago and just never got around to treating yourself to. Some of what we list below we only have a few of, so first requests only will be honored. Most is fun stuff for your kids, so go for it!! Some is very good stuff that has had little exposure.

Two or more titles-\$4.00 each.

| | Two of more titles—\$4.00 cacii. | |
|--|---|---|
| Deadline Mod 1 32K Mystery Fun House Mod 1 & 3 16K Flight Path Tape Mod 027-0017 Battleground Tape Mod 1 & 3 16K Level 2 | Terminal Program | Life Tape Level 2 16K Disk Editor 1.3 Disk Level 2 32K Night Flight Tape Level 2 16K The Flying Circus Disk Mod 1 Level 2 16K |
| Beginner's Russian Tape Mod 3 16K Level 2 Geography Explorer Series | Airmail Pilot | The Elements |
| Mid-East Disk Mod 1 & 3 32K dd Europe | Adventure | Disk-Tape Exchanger Disk Level 2 2 Drives 16K Surveyors Apprentice Tape Level 2 16K |
| Europe | Everyday Russian Tape Level 2 16K Interactive Fiction Disk Mod 1 Only 32K | Energy Audit |
| Domes of Kilgar Tape Mod 1 & 3 16K Business Analysis Tape Mod 1 & 3 Level 2 16K | Savage Island Disk Mod 1 Only 32K Domes of Kilgari Disk Mod 1 & 3 2 Drives | The Communicator Level 2 16-32-48K Scriptr Disk Mod 1 & 3 32-48K |
| Business Analysis Disk Mod 1 & 3 32K | Advanced Basic Editor Disk | (needs Scripsit) |
| Ghost Town | Galactic Saga Disk Mod 1 only Interactive Fiction Disk Mod 1 only | Santa Paravia &Tape . Color Mod 1 & 3 Level 2 Cassette ScopeTapeTRS-80 |
| Galactic Empire | Startrek 3.5 Disk Mod 1 only Startrek 3.5 Tape Mod 1 & 316K | Master Reversi Tape Mod 1 & 3 16K Mystery Fun House Disk 32K |
| Dragonquest Disk Mod 1 & 3 Key Commander Tape Mod 1 & 3 16-48K | Dynamic Device Drivers Disk Mod 1 Level 2 16K Dynamic Device Drivers Tape Level 2 16K | The All Stars Disk Mod 1 & 3 Level 2 16K Omni Calculator Disk Mod 1 & 3 Level 2 16K |
| Temple of the Sun Disk Mod 1 & 3 Temple of the Sun Tape Mod 1 & 3 | OSL Manager Disk Level 2 32K Disk Scope Disk Level 2 16K | Mountain Pilot Tape Color Computer Extended Basic 16K |
| Ball Turret Gunner Tape Mod 1 & 3 Level 2 16K | (Fileloc;CDisk;Password) | Phaser Blast Disk Mod 1 & 3 16K 1 DD Energy Audit Disk 32K |
| Alien Attack Force Tape Mod 1 & 3 Level 2 16K Cosmic Patrol Disk Mod 1 Level 2 | Teachers Aid Disk Level 2 32K Typing Teacher Tape Color Computer | The Count (Adventure) Tape Mod 1 & 3 16K |
| Cosmic Patrol | Typing Teacher Tape Mod 1 & 3 Level 2 16K (PMC ok) | Basic Programming Assistant . Tape . Level 2 16-32-48K Starcross |
| Gomuku & 3D Tic Tac Toe Tape Mod 1 & 3 Level 2 16K House of Thirty Gables Tape | Weather Watch Disk Mod 1 & 3 Level 2 16K The Wordslinger Tape . Mod 1 Level 2 16K(PMC) | Suspended Disk Mod 1 32K Music Teacher Disk Mod 1 & 3 32K |
| Omni Converter | Disk Based Labeling Disassembler Mod 1 Level 2 16K | Textedit Disk Mod 1 & 3 32K |
| Archemedes Apprentice | TRS-80 Utility II | Encyclopedia for TRS-80 Volumes 1-10\$4.50 ea. Kitchen Sink Disk Mod 1 & 3 |

Computer Supplies of Peterborough

Route 202 North Peterborough, NH 03458

1-800-843-6700 ORDERS ONLY!

1-603-525-4201 Other calls





VISA and MasterCard accepted.

No shipping charge. Same Day shipping on orders rec'd by 12 noon.

We also carry Allsop, Avery, Anchor Automation, Brother Printers, Curtis, diskettes, computer paper among other items for your computer. Just ask...


NEW PRODUCTS

tween CGA, EGA, MDA, and Hercules monochrome modes. It is also compatible with the Hercules Graphics Card.

The board performs smooth scrolling, pixel panning, and windowing through a 1MB pixel memory. It uses CMOS VLSI gate-array technology. EGA Wonder comes with a two-year warranty and sells for \$399. Contact ATI Technologies Inc., 450 Esna Park Drive, Markham, Ontario L3H 1H5, Canada, 416-477-8804. Circle 553 on Reader Service card.

Expanding the 1000

The Master/Chassis, developed for the Tandy 1000 by AFC, lets you plug in eight IBM-size boards and add one to four half-height drives to your existing system. The chassis is large enough to sit underneath your Model 1000 and comes with a 135-watt power supply, a chassis driver card that fits into the 1000, a receiver card in the chassis, and shielded cable.



Master/Chassis lets you plug in eight IBM-size boards and add one to four half-height drives.

The Master/Chassis has built-in multiprocessor and coprocessor capabilities, so you can have more than one CPU speed-up board running with your 1000. The eight slots on the Master/Chassis motherboard are on 1-inch centers. This design lets you move a hard drive or boards that have 1000-type brackets over to the chassis.

The Master/Chassis costs \$675, plus \$15 for shipping and handling. Contact AFC, 6383 Rose Lane, Carpinteria, CA 93013, 800-543-2233 or 805-684-5464 in California. Circle 552 on Reader Service card.

Master of the Lamp

File Genie is a utility that dissects and analyzes wordprocessor and data-base files,

letting you operate on structured data files without destroying the structure.

Using a built-in file-utility creator called Genie Language, you can write scripts for converting Wordstar files to Wordperfect files (and back again) and automatically embed codes for phototypesetting. File Genie also includes a utility to diagnose data-base file structures. highlighting possible structure damage and helping to correct hidden errors in database files.

With View Genie, you can look at the contents of any file, including embedded control codes, and display corresponding ASCII characters. You can print these files for analysis without the printer reacting to the control codes. Other features include a search-and-replace function that you can write into Genie Language utilities, and a file splitter.

File Genie retails for \$69.95

Circle 534 on Reader Service card.

ameco ELECTRONICS

Mail-Order Electronics • Worldwide • Since 1974

PORTABLE 100 AND 200 OWNERS!!



3.5" Disk Drive for the Tandy 100 and 200

· 100K of information · Connects directly to RS232 port • Weighs only 1.9 lbs.

FD-103 Blank Diskette, Documentation \$179.95

SOFTWARE for the FD-103 Disk Drive (Software needed for operation) TS₁ Tandy 100 TSDOS Disk Operating System Software..... \$44.95 Tandy 200 TSDOS Disk Operating System Software..... \$44.95

..........

M1008K

militarium manataliti *********** M200R

TRS-80 Model 100 · NEC · Olivetti

TRS-80 Model 100 8K Expansion M1008K. \$19.95 ea. or 3/\$54.95 TRS-80 Model 102 8K Expansion -

M1028K..... NEC Model PC8201A 8K Expansion -NEC8KR......\$19.95 ea. or 3/\$54.95

Olivetti Model M10 8K Expansion OM108K......\$19.95 ea. or 3/\$54.95

TANDY 200 — Tandy Model 200 24K Expansion — M200R. \$59.95 ea. or 2/\$109.95

TRS-80 MODEL I. III 16K EXPANSION

TRS-16K3 200ns (Model III) (8 ea. 5290N-3 Dynamic RAMs) \$5.95 TRS-16K4 250ns (Model I) (8 ea. 5290N-4 Dynamic RAMs). . . . \$5.49

TRS-80 COLOR AND COLOR II 64K EXPANSION

TRS-64K-2 (8 each 4164-200 Dynamic RAMS)......\$7.95

New Models only — TRS-Co-Co Includes (2) 50464's (41464's) Dynamic RAMs. \$10.95

TRS-80 MODEL 4, 4P AND 4D 64K/128K EXPANSION

TRS-64K-2


Expands Model 4 from 16K to 64K or Model 4 (Gate Array . . \$7.95 Version), 4P and 4D from 64K to 128K (8 ea. 4164-200 Dynamic RAMs)

TRS-64K-2PAL

Expands Model 4 (Non-Gate Array Version). \$14.95 from 64K to 128K (8 each 4164-200 Dynamic RAMs plus PAL Chip)

TANDY 1000 OWNERS!!

ZUCKERISOARD Expansion Memory Half Card and



Clock/Calendar for the Tandy 1000

The Zuckerboard Expansion Memory Board allows you to expand the memory of your Tandy 1000 (128K System) as much as 640K. 256K DRAM chips

increase your computer's memory by either 256K or 512K, bringing your total system memory up to either 384K or 640K. The memory board also includes a DMA controller chip. Optional clock/calendar plugs directly onto the memory board. Manual included.

TAN-C TAN-EM256K TAN-EM512K

Clock/Calendar Option (only). \$ 39.95 Includes 256K RAM.....\$ 99.95 Includes 512K RAM.....\$129.95

NEW! MULTIFUNCTION BOARD with Clock Calendar, RS232 Port, RAM Disk

Printer Spooler and DMA Controller for Tandy 1000 MTAN-256K Includes 256K RAM......\$179.95 MTAN-512K Includes 512K RAM......\$209.95

\$20.00 Minimum Order – U.S. Funds Only California Residents Add 6%, 6½% or 7% Sales Tax Shipping – Add 5% + \$1.50 Insurance Send S.A.S.E. for Quarterly Sales Flyer!

Spec Sheets - 50¢ each Send \$1.00 Postage for your FREE 1987 JAMECO CATALOG! Prices Subject to Change







C 1986

1355 SHOREWAY ROAD, BELMONT, CA 94002 Phone Orders Welcome (415) 592-8097 Telex: 176043

NEW PRODUCTS

from Team Austin Inc., 6809 Convoy Court, San Diego, CA 92111, 800-822-0852 or 619-278-5353 in California.

Circle 560 on Reader Service card.

Armchair Quarterback

GFL Championship Football is a simulation of gridiron action that, unlike other games of this sort, puts the armchair player down on the field for a ground-level, inthe-helmet perspective.

Scrolling screen animation gives you the feeling of actually moving up and down the field while engaging in any of 34 offensive plays, 12 defensive alignments, kickoffs, field goals, and punts. A player can select the team's playing style, then compete against a friend or any of the 27 computer-controlled GFL opponents. Realistic sound effects let you hear the quarterback counting at the line of scrimmage and the pounding of cleats.

GFL Championship Football runs on the Tandy 1000 and IBM PC and compatibles. It costs \$39.95. Contact Activision/Gamestar, 2350 Bayshore Parkway, Mountain View, CA 94043, 415-960-0410.

Circle 551 on Reader Service card.

Looking for Work?

The Super Search System and Financial Analysis Program is a software package designed for those who are looking for a new job or career change. Its menu-driven features include call reports for each job prospect, address book, activity log, expense-report file, follow-up report generator, and mail-merge file for use with a word processor.

In addition, the program provides financial reports on cash flow, disbursements, net worth, and income over a 12-month period. An optional module, Super Search Word Processing Files, comes with 61 documents, including

sample resumes and query letters. These samples are available in Wordstar 3.3 or ASCII formats.

Based on the book Super Job Search by Peter K. Studner, the Super Search System and Financial Analysis Program costs \$59.95; Word Processing Files sells for \$24.95. Contact Jamenair Ltd., P.O. Box 241957 PR, Los Angeles, CA 90024-9757, 213-470-6688.

Circle 556 on Reader Service card.

Intelligent C

Computer Innovations has introduced C86 Plus, a C compiler that uses artificial-intelligence techniques to produce highly optimized C source code.

C86 Plus features ANSI C library functions such as register variables for identifying critical data items, structure assignment for efficient manipulation of complex data items, function prototypes for accurate compile-time checking and efficient code generation, long double 80-bit floating point for precise floating-point numbers and trigonometric functions, and enumerator data types for named enumeration of data types.

Additional features include an extensive library of over 300 functions, 8086/186/ 286/386 code-generation options, and mixed model support (near and far type modifiers). Supplied C source code lets programmers customize library routines.

C86 Plus runs on the IBM PC/XT/AT and compatibles using MS-DOS 2.0 or above. A hard-disk drive and 512K of memory are required. It costs \$497. Contact Computer Innovations Inc., 980 Shrewsbury Ave., Tinton Falls, NJ 07724, 201-542-5920.

Circle 568 on Reader Service card.

Dbase on Video

Software training for Dbase III Plus has been announced by Learn PC Video Systems.

Circle 464 on Reader Service card.

Graphics Solutions

High-Resolution Software and Hardware

GBASIC 3.0 - Radio Shack Model 4/4D/4P/III hi-res board owners take note of an enhanced graphics Basic: GBASIC 3.0 It not only provides an equivalent for each of the BASICG commands but adds a number of important new ones while using less memory. Without having to exit Basic, the hi-res screen can be saved to disk, loaded from disk, or printed on any of 30 popular printers: Epson, Star Micronics, Radio Shack, Okidata, C. Itoh, NEC, etc. The software works with TRSDOS 1.3, 6.1.2, 6.2; DOSPLUS 3.4, 3.5, 4; LDOS; and NEWDOS80. The disk contains 40 graphics programs/files. Also included is a detailed manual with assembly language entry addresses. \$49.95. (Specify Model 4 or III mode or add \$10 for both.)

The following eleven programs run on a Model 4/4D/4P/III equipped with a Radio Shack graphics board and GBASIC 3.0 or a Micro-Labs Grafyx Solution board:

DRAW - A powerful full screen graphics drawing and editing program. \$39.95.

BIZGRAPH · Create business graphs from hand-entered or VisiCalc data. \$75.00.

xT.CAD - Professional drafting aid which outputs to a printer or plotter. \$245.00.

SURFACE PLOT - Plot three-dimensional equations of the form Z=F(x,y). \$39.95.

3D-PLOT - View three-dimensional data from any perspective or angle. \$39.95.

MATHPLOT - Plot equations of the form Y=F(x) with auto scaling, \$39.95.

CHESS - A very powerful program with 10 skill levels, 40 play options. \$49.95.


REVERSI - Play Othello with 10 skill levels, 20 execution options. \$29.95.

3D Tic-Tac-Toe - Play the computer or a friend on a $4 \times 4 \times 4$ matrix. \$19.95.

SLIDESHOW - Create a sequence of hi-resolution picture displays. \$19.95.

Biorhythm/USA - Plot your biorhythm or learn the states and capitols. \$19.95.

JOY-MOUSE - Allows a Radio Shack Color Computer joystick, mouse, or touch pad to be connected to any Model 4/4D/4P/III. Hardware provides X, Y position values from 0 to 255. \$119.95.



GRAFYX SOLUTION - A plug-in, clip-on board enhances any Model 4/4D 4P/III to provide 640×240 dot graphics. (512 \times 192 on a Model III) The board comes with a 56 page manual and a disk containing both model 3 and 4 mode versions of over 40 programs and files including GBASIC 3.0 which adds over 20 graphics commands to Basic. \$199.95.

Please specify your exact system configuration when ordering or requesting information. Payment may be by check, Visa, Mastercard, or COD. Domestic shipping is free on pre-paid orders. Texas residents add 51/8 sales tax.

MICRO-LABS, INC. 214-235-0915 902 Pinecrest, Richardson, Texas 75080

Tandy 1000 Memory Card


another high quality product from Southwestern Digital

Why spend a bundle on a Tandy board?
Our Board is only

\$135.

Features:

- · 512K of Memory
- DMA
- · Expansion Port
- · Gold Edge Cards
- · Easy Installation
- · 30 Day Satisfaction Guarantee Policy



The Southwestern Digital Memory Expansion Plus Card has all the features of the Radio Shack Board but the price; you save almost \$400. Features include 512K installed, burned in, and tested to give you a total of 640K, a DMA circut that is fully tested for hard drive operation, and an expansion port that will work with any of the Radio Shack Memory Plus Expansion Card options. High quality manufacturing, and features such as gold plated card edges make this the logical choice in upgrading your memory.

Tandy 1000 Add on Boards Serial, Clock, or Both

The Southwestern Digital new Add-On boards were developed for use with the Plus Card Port, (a piggy-back type, add on port established by Tandy to eliminate the need for an additional card slot). These cards are fully compatible with the Memory Expansion Plus Card from Southwestern Digital and the Memory Expansion Plus Board from Tandy.

RS232C PLUS Option Board

Mounts on a PLUS expansion board, and features selectivity between COM Port 1 and COM Port 2. The RS232C output connector is the standard Tandy female DB25, and is fully compatible with the Tandy output. \$85.

Clock/Calendar PLUS Option Board

Mounts on a Plus expansion board, and features selectivity between two ports so that you can run two clocks at one time. The Clock Calendar Board gives you perpetual time/date so that you don't have to re-input time and date into your application programs as part of your power up routine. \$85.


RS232C-Clock/Calendar PLUS Option Board

Features options of both of the above boards on just one board. \$170.

NEW!

Tandy 1000 Computer System

Tandy 1000 with 640K, RS232 Serial Port, Clock/Calender, and a 20 Meg Hard Drive\$1450.



Order Line 1-713-480-3296 Southwestern Digital 17333 El Camino Real

Ordering Information


Houston, TX 77058

Call us or mail your order in. We accept Visa, Mastercard, and Certified Funds for quickest shipment. Personal checks are held for clearance. Add \$5, for ground shipment, or \$10 for UPS 2nd day air service. All products carry a 30 day satisfaction guarantee, and are warrantied for a full

NEW HARD DRIVES

— COMPLETE SYSTEM — JUST PLUG IN —

5 MEG HD SYSTEM 399⁹⁵ 10 MEG HD SYSTEM 599⁹⁵ 20 MEG HD SYSTEM 799⁹⁵



HARD DRIVE SYSTEMS READY TO RUN ON THE TRS 80 MODEL 1/III/IV/4P AND COLOR COMPUTER

TANDY CORNER

 New Multifunction Card
 Call

 Clock/Calendar Option
 3995

 256K Memory Board
 9995

 512K Memory Board
 13995

 10 MEG Kit
 35995

 20 MEG Kit
 42995

PRINTERS

| STAR LV1200 | 199 ⁹⁵ |
|----------------|-------------------|
| STAR NX10 | 23995 |
| Panasonic 1091 | 23995 |
| Panasonic 1092 | 35995 |
| Epson LX 80 | Call |
| Epson FX 85 | Call |
| Epson FX 286 | Call |

FCC APPROVED

I.B.M. Compatibles XT's AT's & Baby AT's



Xt System

XT Case 8088 (4.77Mhz) 150 Watt PS 5150 Keyboard 1 360K Floppy 256K expandable to 640K 8 Slots

Only

46995



AT System

AT Case 80826 (8Mhz) 200 Watt PS 640K 1.2Meg Floppy Floppy & HD Controller

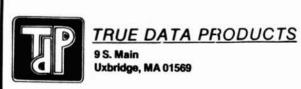
Only 149595



Baby AT System

AT Case 8088 Turbo 150 Watt PS AT Style Keyboard 360K Floppy 256K expandable to 640K

Only 499⁹⁵





CALL US TODAY!!
ORDER TOLL FREE

(617) 278-6555 1-800-635-0300

NEW PRODUCTS

Dbase III Plus: Beginning and Intermediate Skills is a two-volume set consisting of two videotapes, two guidebooks, a floppy disk, and a helper plate. You can use the program as a self-study course, with a teacher in a classroom setting, or to train entire departments.

Participants first watch a procedure demonstrated on videotape and then use the disk and guidebook to complete the same procedure on a computer. The same company offers similar training packages for Lotus's 1-2-3.

Dbase III Plus: Beginning and Intermediate Skills is available in VHS or Beta format for \$695 or 3/4-inch U-Matic videotape for \$795. Additional guidebooks and demonstration disks are available for \$20 per set. For more information contact Learn PC Video Systems, 1525 Glenwood Ave., Minneapolis, MN 55405, 800-532-7672 or 612-377-2222 in Minnesota.

Circle 570 on Reader Service card.

TRS-80

AI for Tandy

Pittman Associates has announced E-1, an artificialintelligence programming package that runs on the Model I/III/4/4P and Tandy 1000. E-1 is a data base that mimics a human information specialist. It learns and recalls information via standard English statements, and no previous programming experience is required to learn the system.

You can enter, validate, recall, dump, or delete information in seconds. E-1 manipulates symbols rather than numbers and can handle information concerning components, capabilities, similarities, features, examples, and properties. Responses might require it to deduce logical consequences from facts in its memory. It can learn synonyms, so you don't have to word an inquiry in a form identical to the entered data. The system automatically detects logical inconsistencies and duplicate information.

E-1 uses 370K of floppydisk space for files and programs and comes with a detailed reference manual that includes examples and scenarios. The package costs \$149.95, plus \$2 shipping and handling. For more information contact Pittman Associates, 7837 Greenback Lane, Suite 272, Citrus Heights, CA 95610, 916-966-7769

Circle 563 on Reader Service card.

File Transfer

Softrends has released a new version of Xport, a utility for transferring files on disk between TRS-80 and PCcompatible computers. As many as 40 files containing more than 204K can be transported on a single disk.

You can move files between any combination of Model I (double-density), Model III, Model 4 (Model III mode), and MS-DOS computers equipped with at least one 40-track. double-density disk drive. All DOS versions are supported. You can automate complex or repetitive transfers using chain or batch files. Other features include a help facility, automated conversion of standard DOS text files, and comprehensive error and file detection.

Xport costs \$39 and is available from Softrends. 26111 Brush Ave., Euclid. OH 44132, 216-289-2002. Circle 564 on Reader Service card.

On Call

USRobotics has introduced two modems, the Courier 2400e (\$699) and the Sportster 1200 (\$149). The 2400e incorporates the features of the company's Courier 2400 modem while providing error-free communications through level 3 of the Microcom networking protocol (MNP). It supports autodial, autoanswer, and asynchronous communications at speeds up to 2,400 baud.

Another feature of the Courier 2400e is non-volatile

Classifieds

GET THE ATTENTION YOU DESERVE

Tell more than 200,000 dedicated, interested TRS-80 users about your product or service with an efficient and economical 80 Micro classified ad.

You'll reach the most people in the market for the least amount of money!

With 80 Micro's well-established audience of involved buyers, sellers, and swappers, your ad is bound to get fast results!

For more information, write to:

80 Micro

Attn. Classified Manager 80 Pine Street Peterborough, NH 03458

Circle 358 on Reader Service card.

PC - SPRINT 1000

SPEED FOR THE T1000!

PC-Sprint 1000 is the latest product from Exec-PC, the PC speedup specialists. Our newest product is designed exclusively for the Tandy® 1000. Why buy a faster PC when you can run your T1000 at 7.38 megahertz?

- Run your T1000 at 7.38 mhz.
- 280% speedup (Norton SI rating)
- Speeds up all software you can see the difference
- "Slotless" plug-in installation
- External speed switch
- Change speed "on the fly"
- Includes two microprocessors. select the one best for your installation.

Includes: PC-Sprint circuit card, NEC V20 and 8088-2 microprocessors, cables, instructions, warranty, tool, remote mount switch, free BBS subscription.

Exec-PC, Inc. Shorewood, WI 53211 ORDER HOTLINE

(414) 242-2173

P.O. BOX 11268






This Publication is available in Microform.



University Microfilms International

| 26 | (name of publication) |
|-------------|-----------------------|
| Name | |
| Institution | 4 |
| Street | |
| City | |
| State | Zip |

300 North Zeeb Road Dept. P.R. Ann Arbor, Mi. 48106



USRobotics' Sportster 1200: A full-featured modem for \$149.

random-access memory (NRAM), which saves user-defined modem settings from session to session even if you turn the modem off and on. Other features include call-duration reporting, call-progress detection, modem-status summary, repeat command, quote mode, help-screen summaries of the modem command set and S registers, a printed operations summary on the bottom panel, externally accessible programming switches, and a nine-function front panel with LED indicators.

The Sportster 1200 is a full-featured, entry-level modem for users who don't require 2,400 baud. The stand-alone device features autodial, autoanswer, and operational speeds from 300 to 1,200 baud. It is designed for use on dial-up, voice-grade phone lines, so you can connect the Sportster 1200 with any personal computer or data terminal equipped with an RS-232C serial interface.

The modem reports the status of calls in progress with on-screen messages. Two LED indicators monitor datatest mode and carrier-detect/received-data status. A thumbwheel switch provides graduated control of an onboard speaker for audio phone-line monitoring.

USRobotics provides free parts and service coverage for its modems under a two-year warranty. Original purchasers can buy a two-year warranty extension for \$15.

Contact USRobotics Inc., 8100 N. McCormick Blvd., Skokie, IL 60076, 800-342-5877 or 312-982-5001 in Illinois.

Circle 561 on Reader Service card.

Acronym Treasury

Computer and Telecommunications Acronyms is a comprehensive source for understanding and deciphering terms such as PSTN, ASCII, LAN, and Nynex.

This dictionary contains 25,000 acronyms taken from computer and telecommunications terminology, including data-processing terms, names of associations and periodicals, and information-retrieval services. Each entry includes the acronym, its definition, and additional information such as subject category, geographic location, and citation of source.

Edited by Julie E. Towell and Helen E. Sheppard, this book sells for \$60. Contact Gale Research Co., Book Tower, Detroit, MI 48226, 313-961-2242.


Circle 569 on Reader Service card.

Long Line Of Printers

ALPS America has announced six new dot-matrix printer models. These printers can produce graphics and letter-quality text and are available in 18- and 24-pin configurations.

The P2424C (\$1,395) is a 24-pin machine that prints

NEW PRODUCTS



The new ALPS printers offer color as a no-cost feature.

360 characters per second (cps) in draft mode, 180 cps in correspondence mode, and 120 cps in letter-quality mode. The P2418C (\$1,295) is an 18-pin machine that prints 250 cps in draft mode and 125 cps in letter-quality mode. They come with standard push-and-pull tractor feeders and a 4K buffer socketed for expansion to 256K.

The ALQ324 (\$995) is a 24pin machine that prints 240 cps in draft mode, 120 cps in correspondence mode, and 80 cps in letter-quality mode. The ALQ318 (\$895) is an 18pin machine that prints 200 cps in draft mode and 100 cps in letter-quality mode. These models come with a wide carriage and a 7K buffer with an optional 64K buffer.

The ALQ224 (\$695) is a 24-pin machine that prints 240 cps in draft mode, 120 cps in correspondence mode, and 80 cps in letter-quality mode. The ALQ218 (\$595) is an 18-pin machine that prints 200 cps in draft mode and 100 cps in letter-quality mode. These models include a 10-inch carriage and a 7K buffer with an optional 64K buffer.

Contact ALPS America, 3553 N. First St., San Jose, CA 95134, 408-946-6000.

Circle 565 on Reader Service card.

New Products Index

MS-DOS

| Reader Service Number | Company | Page |
|--------------------------|---------------------------|------|
| 551 | Activision/Gamestar | 122 |
| 552 | AFC | 121 |
| 553 | ATI Technologies Inc. | 118 |
| 554 | BC Associates | 117 |
| 555 | Intersecting Concepts | 118 |
| 556 | Jamenair Ltd. | 122 |
| 557 | Microhelp Inc. | 117 |
| 558 | Micro Mainframe | 118 |
| 559 | Navstar | 118 |
| 560 | Team Austin Inc. | 121 |
| 562 | Xerox Corp. | 117 |
| 568 | Computer Innovations Inc. | 122 |
| 570 | Learn PC Video Systems | 122 |
| 571 | Oregon Software | 117 |
| 572 | The Torrington Co. | 117 |

TRS-80

| Number | Company | Page |
|--------|--------------------|------|
| 563 | Pittman Associates | 125 |
| 564 | Softrends | 125 |

Etc.

| Reader Service Number | ce Company | Page |
|--------------------------|----------------------|------|
| 561 | USRobotics Inc. | 125 |
| 565 | ALPS America | 126 |
| 566 | Avalon Hill Game Co. | 127 |
| 569 | Gale Research Co. | 126 |

New Products listings are based on information supplied in manufacturers' press releases. 80 Micro has not tested or reviewed these products and cannot guarantee any claims.


DIFFERENT TRACK

Computer Sex Clinic

After years of dispensing advice about sexuality on television and radio, Dr. Ruth Westheimer brings her candor and common sense to the computer field. Dr. Ruth's Computer Game of Good Sex lets one to seven players answer questions about love, relationships, and (of course) good sex. Successful answers score points and let a player advance to the bonus round called The Sex Clinic. There, a player hears an actual case history as told to Dr. Ruth and must choose the correct answer from four possible responses.

Dr. Ruth's Computer Game of Good Sex contains over 800 questions and features a variable time clock (for handicapping better players) and a high-score table. The game runs on the IBM PC and compatibles and costs \$29.95. Contact Avalon Hill Game Co., 4517 Harford Road, Baltimore, MD 21214, 301-254-5300.

Circle 566 on Reader Service card.



The Avalon Hill Game Co. brings Dr. Ruth to your computer.

Pickles & Trout

available from

TriSoft

All your Tandy Model-II, -12, -16, and -6000 CP/M-2.2 and CP/M-68K needs!

> From: **TriSoft** 1825 East 381/2 St. Austin, Texas 78751

1-800-531-5170 (512) 472-0744

From Computer Plus to YOU ...

PLUS after PLUS after PLUS















-800-343-8124

- BEST POSSIBLE WARRANTY
- TIMELY DELIVERY



P.O. Box 1094 480 King Street Littleton, MA 01460

MODEL 4P USERS!

INTRODUCING THE TELETRENDS MODEL TT512F 300/1200 INTERNAL CARD MODEM

TT512P

Haves Compatibility Adaptive Equalization High Speed Signal for Use with BBS Tone and Pulse Dialing FCC Part 68 and 15 Registration

Auto Answer-Dial-Speed Select Call Progress Messages Dual RJ11C Modular Telephone Plugs Full 2 Year Warranty \$179.95

TT512 EXTERNAL STANDALONE All the Features of the Model TT512P Speaker with Volume Control

7 LED Indicators \$199.95

24 HOUR DATA INFORMATION/ORDER (714) 554-7400 VOICE (714) 554-7401

eletrends parts and products nufactured in the USA. le 385 on Reader Service card.



ETRENDS DRATION

Box 2198 Garden Grove, CA 92642

ives is a trademark of Hayes Microcomputer Products

Circle 301 on Reader Service card.

WHY PAY MORE... When you can own for MUCH LESS!



Enjoy year round Sale prices with credit card convenience or special discount prices for Cash Purchases.

Same day processing for speedy delivery

Special 30 day return policy.

FULL CATALOG SELECTION

> Customer Service 9 AM to 5 PM Texas time

BIG D COMPUTERS
ROANOKE CENTER-ROANOKE, TX 76262

CALL 1-800-FOR BIG D





KKSIIKEKKI SEEKKOOL

in Texas can (817)491-2461

THECHSIFIED

BUSINESS OPPORTUNITIES

PERSONAL COMPUTER
OWNERS CAN EARN
\$1000 to \$5000 monthly
selling simple services
performed by their computer. Work at home in
spare time. Get free list of
100 best services to offer,
Write: A.I.M.A.G., P.O.
Box 60369, San Diego, CA
92106-8369.

SOFTWARE

Profile users! PROAID III+/4+ provides many features for reports from single or multiple files. Model III/4's. \$49. Clay Watts Software, 68C North Loop, Cedar Hills, TX 75104. 214-291-1171.

THE STOCK EXCHANGE

-The ultimate stock market challenge! 1000/1200/3000...\$34.95-NY add 8.25%. Praxis Seftware, PO Box 2307, Grd Ctl Sta, NY NY 10163. 1-800-PRAXIS-S, NY 1-212-365-2170.

mergemate. All-purpose mailmerge utility for Text/Filer. Full selection, formatting! MS-DOS. \$40. Free information (SASE). McAdams Associates, 109 Spanish Village Center, Dallas, TX 75248.

GAMES for IBM Compatible. Outstanding Selection of games. Only \$4.00 per disk. Send SASE for catalog. PC-ARCADE 276-M Morehouse Rd., Easton, CT 06612.

Templates of Doom, makes a game of learning Lotus 1-2-3. \$49.95 plus \$2.50 S/H. 30 day money-backguarantee. Solar Systems Software, 8105 Shelter Creek, San Bruno, CA 94066, (415) 952-2375.

Macro Cross assemblers, disassemblers, simulators, communications, for MS-DOS and COCO: 8-BIT AND 680XO, from \$50. Contact: CSC at (404) 483-4570 or 1454 Latta Lane, Conyers, GA 30207

HARDWARE

Glone Kits, Modems, Hard Drive Kits, disk drives, pritners, memory, and IC's. Distributor pricing to end users and dealers. For catalog call 1-800-833-2600, in Ohio call 513-531-8866. FREE SHIPPING.

5MHz SPEED UP FOR MODELS 4/4P. \$24.95, (\$2 S&H). Non-gate array models. Details, contact: RAI, Box 7084, Hampton, VA 23666.

MEGABYTE EXPANSION BOARD FOR MODELS 4/4P. \$119.95 with RAM-Drive software. Memory, shipping extra. Details: RAI, Box 7084, Hampton, VA 23666.

BARCODE READERS for IBM compatibles. Printing software included. Satisfaction guaranteed. \$349.00 OEM/DEALER inquiries invited. LAGADO SOFTWARE (916) 965-0856.

COMMUNI-CATIONS

NationServ BBS (618) 847-2291.

HORSE RACING

\$\$\$WIN with Thoroughbred, Harness, Greyhound Handicapping Software. . \$29.95, enhanced . . . \$49.95. Professional Football Handicapping System. . . \$39.95. Free information. Software Exchange, PO Box 5382M, W. Bloomfield, MI 48033. (313) 626-7208.

PORTABLE PRODUCTS

Barcode Readers—Printers. Models 100/1000/PC. 215-743-6566.

Name

CONVERSION SERVICES

Media Conversion for Tandy Models to over 800 systems including Magtape, Micro Computers, Mini Computers, Word Processors and Typesetters. Pivar Computing Services, Inc., 165 Arlington Hgts. Rd., Number 80, Buffalo Grove, IL 60089. 312-459-6010.

NEWS LETTERS

ONE THOUSAND—"Especially for YOUR Tandy 1000!" 12 Monthly issues for \$20.00, or \$3.00 for a sample issue. Send to: ONE THOUSAND, 2153-A Muren Boulevard, Belleville, IL 62221 or call (618) 277-3526. MC/VISA accepted.

Get the attention you deserve. For only \$5 per word, your ad will be seen by over 100,000 dedicated TRS-80/Tandy users. Ads must be received by the 20th of the month 3 months prior to publication date. Send yours today. Consecutive 3 month prepay special \$3 per word.

| City | State | Zip |
|-----------------------|---------------|-----------|
| Telephone | | |
| CATEGORY | | |
| | | (3 words) |
| | | (6) |
| | | (9) |
| | | (12) |
| | | (15) |
| | | (18) |
| | | (21) |
| | | (24) |
| Total Number of Words | × \$5/issue = | |
| For | | iss |

Make Checks Payable to 80 Micro NO AD ACCEPTED WITHOUT PAYMENT

MCSS, Suite 210, 11 Northeastern Blvd., Nashua, NH 03062

SOFTWARE

MODELS 1/3/4/1000 PROGRAMS. stock monitoring \$34 and investing \$49. VCR tape library \$24. Information: Romac Routines, Box 479, Kearney, MO 64060.

MUSIC

QUALITY MUSIC SOFT-WARE for Tandy 1000's and IBM PC's. Easy-touse, fun, and educational. Introductory special: \$49 through 5/1/87. Please write or call for details. Questar Products Ltd., 1252 Westover Trake, Acworth, GA 30101, (404) 429-1196.

SERVICES

Systems II/12/16/6000 users Thousands of 80 Micro readers own these machines. Buy, sell, or trade through 80 Micro Classifieds. Low rates. Call or write for further information: Classifieds Ad Manager, MCSS, 11 Northeastern Blvd., Suite 210, Nashua, NH 03062. (603) 880-4998.

A GAME THAT TEACHES LOTUS 1-2-3... REALLY!

Templetes of Doom is a unique computer program that makes a game out of learning. It is a James Bond satire that is fun for all levels of spreadsheet users. It teaches with puzzles that require the use of spreadsheet commands and formulas. There are four levels of help available, but at the price of penalty points. The game can be played alone or used as a classroom supplements. Lotus Magazine called it "truly enjoyable and very funny".

Site license packages available for classroom instructons. It cost \$49.97 plus \$2.50 shipping (add 6.5% tax if from California). Thirty/day money back guarantee. Pay by check, PO, VISA or, MasterCard. May also be ordered under the name "Learning Templates". Lotus version also runs on VP-planner, The *Twin* and most "work-a-likes". Versions available for Excel, VIP Professional, and SuperCalc4. Call (415) 952-2375 or write Solar Systems Software, 8105 Shelter Creek, San Bruno,CA 94066. Please Specify your spreadsheet and computer.





You have a large technical audience that speaks English and is in need of the kind of microcomputer information that *CW Communications/Peterborough* provides.

Provide your audience with the magazines they need and make money at the same time. For details on selling 80 Micro, inCider, AmigaWorld, and RUN contact:

SANDRA JOSEPH WORLD WIDE MEDIA 386 PARK AVE. SOUTH NEW YORK, N.Y. 10016 PHONE-(212) 686-1520 TELEX-620430

This Publication is available in Microform.



University Microfilms International

Please send additional information

Name____

Institution____

Street____

State_____Zip____

300 North Zeeb Road Dept. P.R. Ann Arbor, Mi. 48106

Sorting Out the Winners

Separating great sort routines from the good was difficult, bordering on impossible, and it gave our usually intrepid judges fits. Though there isn't room to print all the good stuff, there are 80 Micro bumper stickers and praise for the runners-up.

Dan Davis (Rome, NY) sent the fastest routine. His hybrid Shell/quick sort ordered our test list of 100 words in 11 seconds, 500 in a minute. The shortest came from Cy Shinkawa (Honolulu, HI), whose bubble variation was also the slowest. Steve Woicik's (Turlock, CA) was most flexible: a one-line Shell sort that, with preparation, could handle partial sorts, secondary keys and tag-along lists. Amy Freihofer's (Latham, NY) entry printed as it sorted, giving us something to watch. Randall Craig (Mukwonago, WI) set up his to sort on input.

The listings below show subroutines beginning at line 1000, as we required. They assume a list of words (strings) stored in an array, A\$. The first item on the list is A\$(1), the last A\$(S%).

Dorothy Wolfe (Wynnewood, PA) sent us "a simple-minded solution." Not really. Dorothy used a basic algorithm shorn of wasted steps and non-functional embellishments. As a result the routine (Program Listing 1) is clear and concise. Easy to do, it's a good choice for sorting short lists where its slowness is not apparent: 24 seconds for 100 words, 7 minutes for 500. Of course, the Swap command, which moves pointers instead of data and is not available in early Tandy Basics, helps to speed things up.

John Bailey (Syracuse, NY) didn't have Swap in Model III Basic, so he simulated it by peeking and poking VARPTRs. (See Listing 2) Using a transfer variable (E%) to move integers is quicker than moving strings in the same way, but the real benefit comes from being able to use a minimum of string space and avoiding a lot of "garbage collection."

Francis LeBaron (Greenfield, NH) was one of a few to send us an indexed sort. His brief routine (Listing 3) uses the A% array to index the list in the A\$ array without actually moving the string data. Now that Swap is available in many Basics to do the same thing, the most useful application of this technique is to sort large, multidimensional lists in disk files. Francis's program runs as written under any Basic.

Bravo to Fritz Schweitzer Jr. We wanted

Program Listing 1. Dorothy Wolfe's Simple Solution (4 and 1000).

1888 FOR J&=1 TO S&-1:FOR T&=J&+1 TO S&:IF A\$(T%) <A\$(J%) THEN SWAP A\$(J%),A\$(T%)

End

Program Listing 2. John Bailey's Model III Pointer Swap.

1888 FORD%=S%TO1STEP8:D%=FIX(D%/2)-(D%<2):FORM%=8TOD%-1:T%=S%-D%:FORE%=8TO8:FORE%= M%TOT%STEPD%:J%=K%+D%:IPA%(K%)>A%(J%)THENT%=VARPTR(A%(K%)):J%=VARPTR(A%(J%)):FORT% -T%TOT%+2:E%=PEEK(T%):POKET%,PEEK(J%):POKEJ%,E%:J%=J%+1:NEXT:T%=K%-D%:E%=(M%<K%) 1818 NEXT K%,E%,M%,D%:RETURN

end.

Program Listing 3. Francis LeBaron's Indexed Sort (any Basic).

1888 A\$(8)="":FOR N%=1 TO S%:A%(N%)=N%:NEXT:FOR N%=1 TO S%:IF A\$(A%(N%)) <A\$(A%(N%-1)) THEN T%=A%(N%):A%(N%)=A%(N%-1):A%(N%-1)=T%:N%=N%-2
1818 NEXT:RETURN

End

Program Listing 4. Fritz Schweitzer Jr.'s Dictionary Sort (I/III).

1888 T=S%:DEFFNS(N,X)=ASC(MIDS(A\$(N),X,1))AND95:FORW=ITO1:T=T-1:FORN=ITOT:B\$=A\$(N):C\$=A\$(N+1):L=LEN(B\$):M=LEN(C\$):R=(L=<M)*-L+(M<L)*-M:FORX=ITOR:P=FNS(N,X):Q=FNS(N+1,X):Y=P=Q:IFYANDX<RTHENNEXTELSEIFP>QORX=RANDL>MANDYTHENA\$(N)=C\$:A\$(N+1)=B\$:W=8

Enc

to sort words, and Fritz was the only one who did a dictionary sort (Listing 4) that weights upper- and lowercase letters equally. Neither briefest nor fastest, his Model III routine does the whole job.

The Same Difference

She stepped off the scale and her smile was brilliant.

"I've lost five pounds!" she bragged.
"How much is that in dollars and

cents?" I wondered.

"Seven-forty at today's prices," she calculated. Then she laughed. "Frusen Glädie?"

I nodded. "Why not?"

Pounds to dollars or pounds to kilograms, converting among various systems of this or that is a common necessity. Faced with something that needs to be noted, human beings, it seems, have never been satisfied with one way of noting it.

A few months ago your Fine Lines programs turned dates into days of the week. We might have extended that idea and converted our Gregorian dates to any number of calendars of historical or local significance. Of more practical value to some may be the relationship of Rocky Mountain Time to Wall Street time to the time at the London Gold Exchange.

What ever happened to metric conversion? That wave of the future put kilometers on a few roadsigns and most speedometers.

Talking about weights and measures

opens a can of worms—which might hold a bushel, ton, or gross of the critters. An ounce is fluid, troy, avoirdupois, or apothecary. Statute miles or nautical? How much heat in a cord of wood? How many berries to the quart?

Now that you have a few ideas, do your best, most important, most interesting conversions for us. Change one system of notation for another (and another still, if you can). Use up to two full lines of Basic. We'd like you to be accurate but, as always, cleverness, wit and whimsy mean the most to us. In turn, we'll convert the best of your entries into 80 Micro T-shirts and bumper stickers.

The rules:

 Write your solution(s) in any TRS or Tandy Basic, except Pocket-Computer Basic.

2. This month's entries must reach us by March 15, 1987. This doesn't give everyone the same amount of time. We apologize to our overseas readers especially.

This month's winners will appear in the June 1987 issue.

Employees of CW Communications are not eligible.

 Send your entry to: 80 Micro, Fine Lines, 80 Elm St., Peterborough, NH 03458. We will not be able to return entries.

Specify your T-shirt size. Bumper size not required.

Contact Harry Bee at P.O. Box 567, Cornish, ME 04020.

ANNOUNCING DAC-EASY BASE







A POWERFUL RELATIONAL DATABASE THAT IS EASY TO LEARN, VERSATILE AND BEST OF ALL, INEXPENSIVE!

Dac-Easy Base is indeed both powerful and easy to use. It offers a multitude of unique features to help you organize, locate, and sort all kinds of alphabetic and numeric data. Dac-Easy Base continues the low price/high performance tradition of the Dac-Easy Series. With worldwide sales of over 300,000 systems, Dac-Easy has become the new leader in software designed for small businesses.

FLEXIBLE MENU SYSTEM

Dac-Easy Base is actually two systems in one. If you are a novice you will appreciate the special Beginner Menu which contains the most commonly used features for creating, editing, and printing files. The more experienced database user will find the Advanced Menu allows instant access to each and every one of the powerful routines. In both menus, you are only a keystroke away from the context-sensitive help screens. The help screens in Dac-Easy Base are so complete you may never have to consult the accompanying 200 page manual.

EASY FILE AND REPORT CREATION

Design professional-looking data input screens without leaving the menu structure. There is no need for complex programming. Once created, the edit screen allows you to input and edit your information in a matter of minutes. Also attach special notes to any of your records with the built-in MemoWriter. The MemoWriter is the perfect way to attach specific information to a single record. Custom reports are easy to create without using the available

programming language. Column or page-style reports can be created quickly, and viewed on your computer screen or printed to paper. As with all reports generated by Dac-Easy Base, you can select which records will be included in your report and how they will be sorted. Special headings and subtotals can be added to give you the exact information you need.

GREAT FOR ADVANCED USERS

Yes, Dac-Easy Base is easy to use, and it is also very powerful. An unlimited number of records with up to 60 fields per record, ability to access up to three files at a time, date arithmetic capability, formula fields for calculations within files, dynamic abbreviations, and keyboard macros

abbreviations, a are just a few of the powerful features available at your fingertips. Dac-Easy Base can read and convert dBASE II files and can run DBASE II programs.



30 DAY MONEY BACK GUARANTEE

Dac offers a 30 day unconditional guarantee on all products bought directly from Dac Software (less shipping charges). There is a \$10.00 restocking fee if the disk envelope is opened.

Minimum Hardware Requirements:

IBM or other compatibles, 256K memory, MS-DOS or PC-DOS 2.0 or later, two DSDD drives, color or monochrome monitor.

IBM and PC-DOS are registered trademarks of International Business Machines. MS-DOS is a trademark of MicrosSoft Corp. dBASE II is a trademark of Ashton-Tale, Inc. Dac-Easy is a trademark, and Dac-Easy Base is a trademark of Dac Software. Inc.

GREAT FOR THE HOME

There are unlimited uses for Dac-Easy Base around the home. Keep track of mailing lists, birthday lists, check-books, household inventories, stamp collections, recipes, client lists; and the list goes on and on. Dac-Easy Base is so easy to learn you will create your first database in no time. Call now and take advantage of the tremendous benefits of organized data.

TO ORDER CALL TOLL FREE 1-800-992-7779

(IN TEXAS CALL 1-214-458-0038)

| Mail to: A dac software, | inc. |
|------------------------------|------|
| 4801 Spring Valley Rd, Bldg. | |
| Dallac TV 75944 | |

Yes, please rush me _____ copies of Dac-Easy Base today. I have enclosed \$49.95 (Texas residents add 7½% sales tax) for each copy + \$7.50 for shipping.

| Name | | |
|---------|-----|--|
| Company | | |
| Address | | |
| City | | |
| State | Zip | |
| Phone | | |
| | and | |

* * * Method of Payment * * * *

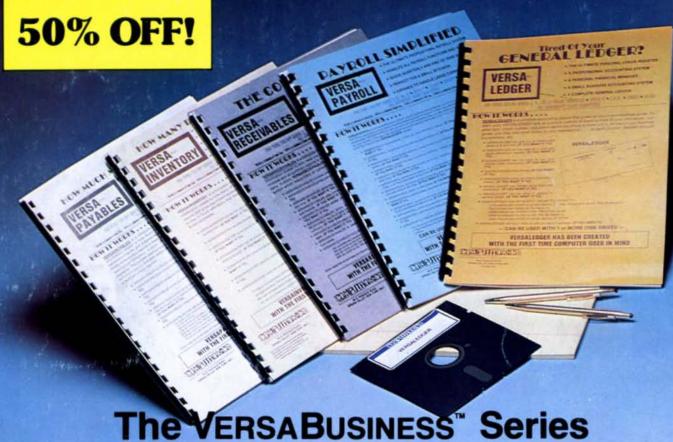
Check
Money Order

VISA
AMEX
MC

CODE 752

Introducing the Most Powerful Business Software Ever!

FOR YOUR IBM • APPLE • MAC • TRS-80 • KAYPRO • COMMODORE • MSDOS OR CP/M COMPUTER*



Each VERSABUSINESS module can be purchased and used independently, or can be linked in any combination to form a complete, coordinated business system.

VERSARECEIVABLES*

VERSARCEIVABLES" is a complete menu-driven accounts receivable, invoicing, and monthly statement-generating system. It keeps track of all information related to who owes you or your company money, and can provide automatic billing for past due accounts. VERSARECEIVABLES" prints all necessary statements, invoices, and summary reports and can be linked with VERSALEDGER II" and VERSALVENTORY".

VERSAPAYABLES"

VERSAF AYABLES" is designed to keep track of current and aged payables, keeping you in touch with all information regarding how much money your company owes, and to whom. VERSAPAYABLES" maintains a complete record on each vendor, prints checks, check registers, vouchers, transaction reports, aged payables reports, vendor reports, and more. With VERSAPAYABLES", you can even let your computer automatically select which vouchers are to be paid.

VERSAPAYROLL"

VERSAPAYROLL* is a powerful and sophisticated, but easy to use payroll system that keeps track of all government-required payroll information. Complete employee records are maintained, and all necessary payroll calculations are performed automatically, with totals displayed on screen for operator approval. A payroll can be run totally, automatically, or the operator can intervene to prevent a check from being printed, or to alter information on it. If desired, totals may be posted to the VERSALEDGER II* system.

VERSAINVENTORY"

VERSAINVENTORY* is a complete inventory control system that gives you instant access to data on any item. VERSAINVENTORY* keeps track of all information related to what items are in stock, out of stock, on backorder, etc., stores sales and pricing data, alerts you when an item falls below a preset reorder point, and allows you to enter and print invoices directly or to link with the VERSAECEIVABLES* system. VERSAINVENTORY* prints all needed inventory listings, reports of items below reorder point, inventory value reports, period and year-to-date sales reports, price lists, inventory checklists, etc.

50 N. PASCACK ROAD, SPRING VALLEY, N.Y. 10977

VERSALEDGER II ** is a complete accounting system that grows as your business grows. VERSALEDGER II ** can be used as a simple personal checkbook register, expanded to a small business bookkeeping system or developed into a large corporate general ledger system without any additional software.

• VERSALEDGER II ** gives you almost unlimited storage capacity (300 to 10,000 entries er month, depending on the system),

• stores all check and general ledger information forever,

• prints tractor feed checks

prints tractor-feed checks,

 handles multiple checkbooks and general ledgers,
 prints 17 customized accounting reports including check registers, balance sheets, income statements, transaction reports, account

VERSALEDGER II" comes with a professionally-written 160 page manual designed for first-time users. The VERSALEDGER II" manual will help you become quickly familiar with VERSALEDGER II", using complete sample data files supplied on diskette and more than 50 pages of sample printouts.

FOR TRS-80 MODEL OWNERS ONLY!

TRS-80 owners only may now take 50% off our listed price of any module(s) from our VersaBusiness Series. All sales are final (our normal 30-day money back guarantee does not apply to sale items).

1-800-431-2818, 1-800-331-0362

Write or call Toll Free (Outside NY State) (Inside NY State) Other inquiries call 914-425-1535

- add \$6.95 to CANADA or MEXICO
- add \$4.95 for shipping in UPS areas * add proper postage elsewhere * add \$5.95 for C.O.D. or non-UPS areas



All prices and specifications subject to change / Delivery subject to availability

