Very regular high-frequency pulsation modes in young intermediate-mass stars

Timothy R. Bedding^{1,2}*, Simon J. Murphy^{1,2}, Daniel R. Hey^{1,2}, Daniel Huber³, Tanda Li^{1,2,4}, Barry Smalley⁵, Dennis Stello^{6,2}, Timothy R. White^{1,2,7}, Warrick H. Ball^{4,2}, William J. Chaplin^{4,2}, Isabel L. Colman^{1,2}, Jim Fuller⁸, Eric Gaidos⁹, Daniel R. Harbeck¹⁰, J. J. Hermes¹¹, Daniel L. Holdsworth¹², Gang Li^{1,2}, Yaguang Li^{1,2,13}, Andrew W. Mann¹⁴, Daniel R. Reese¹⁵, Sanjay Sekaran¹⁶, Jie Yu¹⁷, Victoria Antoci^{2,18}, Christoph Bergmann⁶, Timothy M. Brown¹⁰, Andrew W. Howard⁸, Michael J. Ireland⁷, Howard Isaacson¹⁹, Jon M. Jenkins²⁰, Hans Kjeldsen^{2,21}, Curtis McCully¹⁰, Markus Rabus^{10,22}, Adam D. Rains⁷, George R. Ricker^{23,24}, Christopher G. Tinney⁶ & Roland K. Vanderspek^{23,24}

(accepted for publication in *Nature*)

¹Sydney Institute for Astronomy (SIfA), School of Physics, University of Sydney, Camperdown, New South Wales, Australia.

²Stellar Astrophysics Centre, Department of Physics and Astronomy, Aarhus University, Aarhus, Denmark.

³Institute for Astronomy, University of Hawai'i, Honolulu, HI, USA.

⁴School of Physics and Astronomy, University of Birmingham, Birmingham, UK.

⁵Astrophysics Group, Lennard-Jones Laboratories, Keele University, Keele, UK.

⁶School of Physics, University of New South Wales, Kensington, New South Wales, Australia.

⁷Research School of Astronomy and Astrophysics, Mount Stromlo Observatory, The Australian National University, Canberra, Australian Capital Territory, Australia.

⁸ TAPIR, California Institute of Technology, Pasadena, CA, USA.

⁹Department of Earth Sciences, University of Hawai'i, Honolulu, HI, USA.

¹⁰Las Cumbres Observatory Global Telescope, Goleta, CA, USA.

¹¹Department of Astronomy, Boston University, Boston, MA, USA.

¹² Jeremiah Horrocks Institute, University of Central Lancashire, Preston, UK.

¹³Department of Astronomy, Beijing Normal University, Beijng, China.

¹⁴Department of Physics and Astronomy, University of North Carolina at Chapel Hill, Chapel Hill, NC, USA.

¹⁵LESIA, Observatoire de Paris, Université PSL, CNRS, Sorbonne Université, Université de Paris, Meudon, France

¹⁶Instituut voor Sterrenkunde (IvS), KU Leuven, Leuven, Belgium.

¹⁷Max-Planck-Institut für Sonnensystemforschung, Göttingen, Germany.

¹⁸DTU Space, National Space Institute, Technical University of Denmark, Kongens Lyngby, Denmark.

¹⁹Department of Astronomy, University of California at Berkeley, Berkeley, CA, USA.

²⁰NASA Ames Research Center, Moffett Field, CA, USA.

²¹Institute of Theoretical Physics and Astronomy, Vilnius University, Vilnius, Lithuania.

²²Department of Physics, University of California, Santa Barbara, CA, USA.

²³Department of Physics, Massachusetts Institute of Technology, Cambridge, MA, USA.

²⁴Kavli Institute for Astrophysics and Space Research, Massachusetts Institute of Technology, Cambridge, MA, USA.

^{*}e-mail: tim.bedding@sydney.edu.au

Asteroseismology probes the internal structures of stars by using their natural pulsation frequencies¹. It relies on identifying sequences of pulsation modes that can be compared with theoretical models, which has been done successfully for many classes of pulsators, including low-mass solar-type stars², red giants³, high-mass stars⁴ and white dwarfs⁵. However, a large group of pulsating stars of intermediate mass—the so-called δ Scuti stars—have rich pulsation spectra for which systematic mode identification has not hitherto been possible^{6,7}. This arises because only a seemingly random subset of possible modes are excited and because rapid rotation tends to spoil the regular patterns^{8–10}. Here we report the detection of remarkably regular sequences of high-frequency pulsation modes in 60 intermediate-mass main-sequence stars, which enables definitive mode identification. The space motions of some of these stars indicate that they are members of known associations of young stars, as confirmed by modelling of their pulsation spectra.

The δ Scuti variables are stars of intermediate mass (1.5–2.5 solar masses, M_{\odot}) that pulsate in low-order pressure modes^{6,7}. Observations have shown that many δ Scuti stars have regular frequency spacings in their pulsation spectra (see Methods) but a large sample with unambiguous mode identifications is lacking. Each pulsation mode in a non-rotating star is identified by two integers: the radial order, n, and the degree, l. We expect the strongest observable modes to be of low degree (l=0, 1 and 2), because higher degrees have greatly reduced amplitudes due to cancellation in disk-integrated light. In the so-called asymptotic regime ($n\gg l$), modes with a given degree l are approximately equally spaced in frequency by a separation, $\Delta\nu$, that is the inverse of the time taken for sound waves to travel through the star and is approximately proportional to the square root of the mean stellar density¹.

The patterns are more complex in a rotating star, with the mode frequencies also depending on the azimuthal order, m. Each nonradial $(l \geq 1)$ mode in the pulsation spectrum is split into 2l+1 components, where m ranges from -l to l. The relative amplitudes of these components depend on the inclination of the rotation axis to the line of sight. For example, if a star is seen at low inclination (close to pole-on) then the axisymmetric (m=0) mode in each multiplet will dominate, leading to a simpler pulsation spectrum. In very rapidly rotating stars, the oblateness alters the pulsation cavity and further complicates the pattern. However, for rotation rates less than about 50% of Keplerian break-up, the radial modes (l=0) and the axisymmetric dipolar modes (l=1, m=0) are still expected l=1 to follow a regular spacing that is similar to the non-rotating case, but with a slightly smaller $\Delta \nu$.

To search for regular patterns we have used observations from the *Transiting Exoplanet Survey Satellite* (TESS), which provides light curves for many thousands of δ Scuti stars at rapid cadence (120-s sampling). We used the first nine 27-day sectors of TESS data and focussed on identifying δ Scuti stars that pulsate at high frequencies (above about $30\,\mathrm{d}^{-1}$). We also examined stars not previously known to pulsate by calculating the Fourier spectra of TESS light curves and measuring the skewness of the distribution of peak heights above $30\,\mathrm{d}^{-1}$ as a way to flag likely detections.

We then inspected the pulsation spectra for regularity using échelle diagrams (described below). In addition, we used data from the Kepler spacecraft, which observed about 300 δ Scuti stars at short cadence (60-s sampling) during its four-year nominal mission^{12–14}. Stars observed

in Kepler's long-cadence mode (29.4-min sampling) were not considered because the Nyquist frequency of $24.5 \,\mathrm{d}^{-1}$ makes it very difficult to identify patterns in high-frequency pulsators.

We discovered 60 stars with regular frequency spacings (Extended Data Table 1), which define a group of δ Scuti stars for which mode identification is possible. Fig. 1 shows some of the pulsation spectra, which have remarkably regular patterns of peaks. The small amplitudes of the highest-frequency modes may indicate that turbulent pressure, rather than the standard opacity mechanism, is responsible for driving them¹⁵. About one-third of the stars in our sample (for example, the bottom half of Fig. 1) show a strong peak in the range $18-23\,\mathrm{d}^{-1}$, which is likely to be the fundamental radial pressure mode ($n=1,\,l=0$). This identification is strengthened by the fact that these peaks agree with the established period–luminosity relation for the fundamental radial mode in δ Scuti stars¹⁶, and by the fact that we find a good correlation between this frequency (when present) and the measured value of $\Delta\nu$ (Extended Data Fig. 2). In addition, six stars show a mode that is a factor about 0.78 shorter in period, consistent with being the first radial overtone ($n=2,\,l=0$)¹⁷.

Fig. 2 shows the pulsation spectra of several δ Scuti stars in échelle format, where the spectra have been divided into equal segments of width $\Delta\nu$ and stacked vertically so that peaks with the same degree fall along vertical ridges. The regularity of the patterns is striking, similar to échelle diagrams of solar-like oscillators¹⁻³ but at much lower radial orders. Comparison with pulsation frequencies calculated from theoretical models (red symbols in Fig. 2a–c) enables an unambiguous identification of ridges corresponding to sequences of radial modes (l=0) and dipolar modes (l=1), as shown (more examples are shown in Extended Data Fig. 1). Sequences of l=2 modes do not appear to be present in these stars.

We have placed our sample in the Hertzsprung–Russell (H–R) diagram using effective temperatures and luminosities derived from broadband colors and Gaia parallaxes (Fig. 3a). The δ Scuti stars with regular frequency spacings tend to be located near the zero-age main-sequence (ZAMS), with masses between 1.5 and 1.8 M_{\odot} . The fact that these stars are relatively young helps to explain their regular pulsation spectra. In more evolved stars, the nonradial modes are expected to be 'bumped' from their regular spacings when they undergo avoided crossings due to coupling with gravity (buoyancy) modes in the core³. For young stars, this mode bumping only occurs at the lowest frequencies, as can be seen from the models of l=1 modes in Fig. 2a–c (red triangles at low frequencies).

The large frequency separation, $\Delta\nu$, scales approximately as the square root of the mean stellar density $^{11,18-20}$. However, the mode spacings of stars are not completely regular—even in the asymptotic regime—meaning that $\Delta\nu$ varies with frequency. We used theoretical models to calculate $\Delta\nu$ for δ Scuti stars in the same region that we measured it, namely from radial modes with orders in the range n=4 to 8 (see Methods). We found that $\Delta\nu$ in the models was typically 15% lower than would be obtained by scaling from the density of the Sun, which is consistent with previous results $^{10,18-20}$. Fig. 3b compares the observed large separations of our sample with the densities derived from fitting to evolutionary tracks in the H–R diagram. The results confirm there is a correlation, with most stars lying between the values based on the standard scaling relation (solid red curve) and those from the model calculations (dashed red curve). Some of the spread is probably due to the range of metallicities of the sample, and some will be due to rotation. For

example, if a star is oblate due to rotation then the mean density will be reduced. In addition, the inclination of its rotation axis affects the observed position in the H–R diagram²¹ (and hence the inferred radius, mass and density). The absolute position of the regular comb pattern, parametrised by the phase term ε (see Methods), also contains important information about the interior structure of the star. In solar-type stars, the value of ε does not change greatly during evolution²². In these intermediate-mass stars, this appears not to be the case and ε serves as a useful indicator for age (Fig. 3c).

High-resolution spectroscopy can be used to measure $v\sin i$, the projected rotational velocity of a star (where v is the equatorial velocity and i is the inclination angle), and most intermediate-mass stars have values²³ in the range $50-220\,\mathrm{km\,s^{-1}}$. Measurements are available for 39 of the 60 stars in our sample (see Extended Data Table 2), of which 17 stars have $v\sin i \leq 50\,\mathrm{km\,s^{-1}}$. Thus, our sample of δ Scuti stars includes many with unusually low projected rotational velocities, which is consistent with the idea that regular frequency spacings are more common in stars seen at high inclinations (close to pole-on).

Some échelle diagrams show the modes along the l=1 ridge to be split into close doublets, as expected for rotating stars (some examples, namely HD 24975 and HD 46722, are shown in Extended Data Fig. 1). Four échelle diagrams show more complicated patterns, with additional ridges at various angles that indicate sequences with slightly different spacings (Fig. 4). The rotation axes of these stars are presumably at higher inclinations than those with simpler pulsation spectra, which would lead us to expect one l=0 ridge and three l=1 ridges. Beyond the usual rotational splitting of l=1 modes, slightly different frequency spacings are expected for each m in an oblate star. This is because modes with different m propagate along different paths through the star, giving different values for the sound-speed crossing time and hence for $\Delta \nu$. In stars with even more ridges, the additional sequences could correspond to modes with higher degrees ($l \geq 2$)—where coupling between modes with different degree may also be important—and perhaps also to chaotic modes 9,24 .

The identification of regular pulsation frequency patterns in intermediate-mass stars will expand the reach of asteroseismology to new frontiers. One example is to determine the ages of young moving groups, clusters and stellar streams, which can vary by a factor of up to two, depending on the method used²⁵. Spectroscopic radial velocities and Gaia astrometry show that several stars in our sample are members of nearby young associations (references given in Extended Data Table 1), including the Octans association (HD 44930, HD 29783, HD 42915), the Carina association (HD 89263), the Columba association (HD 37286 = HR 1915), the β Pictoris moving group (β Pic itself) and the recently discovered Pisces–Eridanus stellar stream (HD 31901). For the last, gyrochronology yielded an age similar to the Pleiades (about 130 Myr)²⁶, in contrast to the initial approximately 1-Gyr age determination from suspected evolved moving group members²⁷. Asteroseismic modelling of HD 31901 (Fig. 2c) clearly confirms a young age for this member of the Pisces–Eridanus group (see Methods), and similar age determinations might be possible for other groups containing intermediate-mass stars.

Four stars in our sample (HD 28548, HD 34282, TYC 5945-497-1 and V1790 Ori) exhibit excess emission in the WISE passbands, indicating a circumstellar dust disk. One of these (HD 34282) has a disk that has been resolved by ALMA, showing it to be inclined $60^{\circ} \pm 1^{\circ}$ to the

line of sight²⁸. The constraints on age and inclination of this host star provided by an analysis of its pulsations could illuminate the origin of stellar obliquity²⁹ and the pace of disk evolution³⁰.

Finally, we note that six stars in our sample have been classified spectroscopically as λ Boötis stars (references given in Extended Data Table 1), meaning that their surface chemical abundances show evidence for accretion from circumstellar material. Given that λ Boötis stars are rare, making up only about 2% of A stars³¹, the relatively high occurrence rate in our sample lends support to the hypothesis that λ Boötis stars tend to be young, with circumstellar material accreting from a proto-planetary disk.

The stars observed by TESS at 2-min cadence constitute a small fraction of stars that fall on the full-frame images (FFIs). Future TESS observations should reveal many more examples of δ Scuti stars with high-frequency overtones, especially given that the cadence of TESS FFIs will switch from 30 minutes to 10 minutes in the extended mission that starts in July 2020. It is likely that the stars with regular patterns can guide mode identification in the much larger number of δ Scuti stars whose pulsation spectra are not as regular.

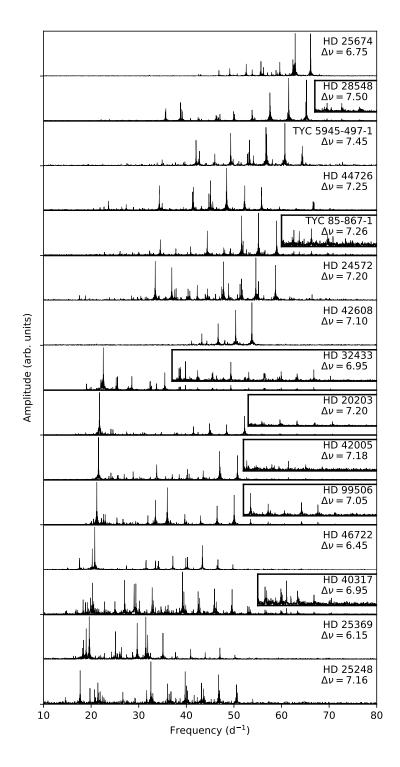


Fig. 1 | Pulsation spectra of 15 high-frequency δ Scuti stars observed with TESS. The measured value of $\Delta\nu$ (in d⁻¹) is given in each panel (see Extended Data Table 1). Insets for some spectra expand the vertical axis by a factor of four to make weaker peaks more visible.

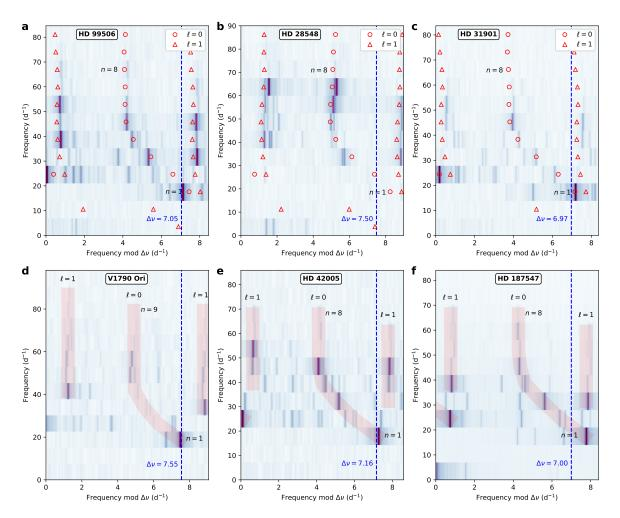


Fig. 2 | Mode identification in δ Scuti stars. a–f, Pulsation spectra of HD 99506 (a), HD 28548 (b), HD 31901 (c), V1790 Ori (d), HD 42005 (e) and HD 187547 (f). Spectra are shown in échelle format, segments of equal length being stacked vertically. In each panel, the vertical dashed line shows the value of $\Delta \nu$, with a repeated overlap region added on the right for clarity. The greyscale shows the observed amplitude spectrum, which in most cases was calculated from one 27-day sector of data from the TESS spacecraft. The exception is HD 187547, for which observations were made over 960 d with the Kepler spacecraft³². Some smoothing was applied to the observed amplitude spectra before plotting. In the top row (a-c), the red symbols show mode frequencies calculated from theoretical models of non-rotating stars, chosen to match the observed modes reasonably well (see Methods). These allow mode identifications in other stars, as shown in the bottom row (**d**-**f**), where the red stripes mark overtone sequences of l=0 and l=1 modes. The parameters of the models shown in \mathbf{a} - \mathbf{c} are as follows (while noting that other values of the parameters also give fits of similar quality): a, HD 99506: mass 1.68 M_{\odot} , metallicity [Fe/H] = 0.0, age 200 Myr, effective temperature 8065 K and radius 1.51 R_{\odot} . **b,** HD 28548: mass 1.59 M_{\odot} , metallicity [Fe/H] = -0.2, age 270 Myr, effective temperature 8202 K and radius 1.41 R_{\odot} . c, HD 31901: mass $1.77 M_{\odot}$, metallicity [Fe/H] = 0.08, age $102 \,\mathrm{Myr}$, effective temperature 8083 K and radius $1.51 R_{\odot}$.

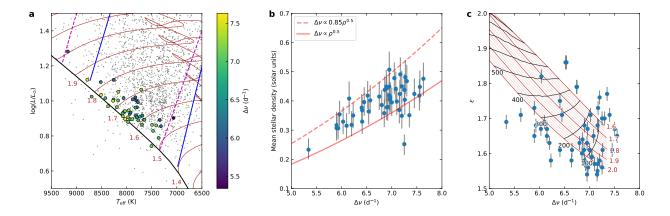


Fig. 3 | Properties of high-frequency δ Scuti stars. a, Location of our sample in the H–R diagram (filled circles, colour-coded by the measured large-frequency separation; L, luminosity; $T_{\rm eff}$, effective temperature). The small points show δ Scuti stars observed by the Kepler Mission¹² and the red curves (labelled by mass in solar units) are evolutionary tracks calculated for solar metallicity (see Methods). The solid blue lines show the edges of the theoretical δ Scuti instability strip, and the dashed magenta lines show the observed instability strip based on Kepler stars¹². **b,** Mean stellar density, ρ , versus large frequency separation as determined from observations (symbols; error bars, 1σ uncertainties), as predicted from the standard scaling relation (solid red line) and from non-rotating stellar models (red dashed line). Stars with close binary companions have been omitted from panels **a** and **b** (see Methods). **c**, The phase term ε , which measures the absolute position of the oscillation spectrum, versus large frequency separation (symbols; error bars, 1σ uncertainties). Red curves (labelled by mass in solar units) are evolutionary tracks based on fitting to radial modes with n=4 to 8 (see Methods), and shorter black curves are the corresponding isochrones, labelled in Myr. These models are only intended to be indicative, since they are calculated for solar metallicity and do not include rotation, which affects both $\Delta \nu$ and ε . The models do show that, unlike for solar-type stars²², ε varies substantially during the evolution and is therefore sensitive to age, which is an important bonus for asteroseismology of δ Scuti stars.

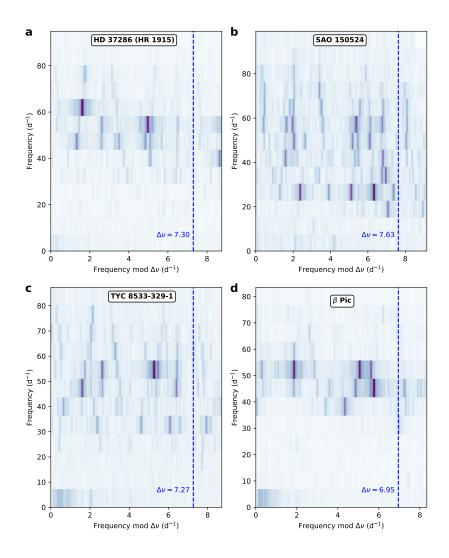


Fig. 4 | Examples of more complicated échelle diagrams of δ Scuti pulsations. a–d, Diagrams for HD 37286 (=HR 1915; a), SAO 150524 (b), TYC 8533-329-1 (c) and β Pic (d). There are sets of ridges at a range of angles, indicating slightly different spacings. An intermediate value of $\Delta\nu$ was chosen for these diagrams (see Methods).

Methods

Pulsation analysis

Light curves from TESS³³ and Kepler³⁴ were downloaded from MAST (Barbara A. Mikulski Archive for Space Telescopes)³⁵. We used the Pre-search Data Conditioning Simple Aperture Photometry (PDCSAP) to calculate the Fourier amplitude spectra using a standard Lomb–Scargle periodogram.

For TESS, we examined all 92,000 stars having 2-min light curves in sectors 1–9. We used the skewness of the distribution of peak heights 12 above $30\,\mathrm{d}^{-1}$ as a way to identify high-frequency δ Scuti pulsators, producing a list of about 1000 stars. Inspecting their échelle diagrams (see below) revealed 57 δ Scuti stars having a regular series of high-frequency peaks. For Kepler, we looked at all (about 330) δ Scuti stars that have short-cadence data (60-s sampling) and identified three stars with regular peaks.

The large separations $(\Delta \nu)$ for the 60 stars in our sample are listed in Extended Data Table 1. In most cases, $\Delta \nu$ was measured by aligning the highest-frequency radial modes in a vertical ridge in the échelle diagram using the Python package echelle³⁶, which allows the value of $\Delta \nu$ to be fine-tuned interactively. This allowed $\Delta \nu$ to be measured to a precision of about $0.02\,\mathrm{d}^{-1}$ (see examples in Fig. 2 and Extended Data Fig. 1). Four stars do not show a clear sequence of radial modes, with the échelle diagrams showing several ridges that are not quite parallel (Fig. 4). In these cases, we chose $\Delta \nu$ to be the average of the values needed to make the individual ridges vertical.

The phase term ε is given for those stars having a clear l=0 sequence, as determined from the horizontal position of that ridge in the échelle diagram. Note that $\Delta \nu$ and ε are related to the frequencies of high-order radial modes via the asymptotic relation¹⁻³: $\nu_{n,l=0} \approx \Delta \nu (n+\varepsilon)$. The uncertainty in ε determined in this way is about 0.02.

To rule out contamination from nearby stars as the source of the observed pulsations, we examined the pixel data and cross-matched with the Gaia DR2 catalogue. We considered a region of 5×5 TESS pixels (63×63 arcsec) centred on each target. We found that no dilution is present in one-third of the targets, with most of the remainder having small amounts of dilution (0.1-3%). Only five stars have dilutions above 8%. We conclude that contamination of the photometry from nearby stars is negligible.

Fundamental stellar properties

To estimate properties for our sample we used Tycho B_T and V_T photometry³⁷, which we transformed into Johnson B and V magnitudes³⁸. We then used a (B-V)- $T_{\rm eff}$ relation³⁹, Gaia DR2 parallaxes⁴⁰, a 3D dust map⁴¹, and V-band bolometric corrections to calculate effective temperatures and luminosities. We did this by solving for the distance modulus, as implemented in the 'direct mode' version of <code>isoclassify⁴²</code>. For stars with typical uncertainties > 0.01 mag in Tycho ($V_T > 9$ mag), we used the Gaia BP - RP colour index (with which we interpolated the colour- $T_{\rm eff}$ relation in the MIST (MESA Isochrones and Stellar Tracks) model grid⁴³ for solar metallicity) to derive $T_{\rm eff}$, and we used 2MASS K-band magnitudes in combination with Gaia parallaxes to derive luminosities.

We adopted 2% fractional uncertainties for all derived effective temperatures, which is typical of the residual scatter in optical colour–temperature relations⁴⁴. A comparison of our Gaia-

derived temperatures with those derived from Tycho photometry for stars with $V_T < 10\,\mathrm{mag}$, and a comparison with an independent implementation of the infrared flux method (IRFM), both showed good agreement with no significant systematic offsets. Our effective temperatures are on average about 1.5% (200 K) hotter than those for A-type stars in the Kepler Stellar Properties Catalog 45,46 , which were predominantly based on the Kepler Input Catalog (KIC) 47 . Such systematic differences are typical for effective temperature scales in A stars, reflecting the fact that the KIC was not optimized for A stars.

To estimate mean stellar densities, we fitted the effective temperatures and luminosities derived in the previous step to MIST isochrones using the 'grid mode' of <code>isoclassify</code>, assuming a solar-neighborhood metallicity prior. The procedure also yielded estimates of stellar masses and surface gravities, which combined with $T_{\rm eff}$ were used for the interpolation of bolometric corrections in the previous step. We iterated between the 'direct mode' and 'grid mode' calculations until all values converged, and adopted 0.03 mag bandpass-independent uncertainties in reddening and bolometric corrections. Extended Data Table 1 lists all stellar properties of the sample. Typical uncertainties are about 5% in luminosity and about 15% in mean stellar density. The properties of V1366 Ori (HD 34282) are not shown because they are highly uncertain due to obscuration by circumstellar material (it is classified as a Herbig Ae star)⁴⁸. This star is not plotted in Fig. 3.

To identify close binaries, which could bias the derived stellar parameters, we cross-matched our targets with the Washington Double Star catalogue (WDS). We also calculated the Gaia DR2 re-normalized unit weight error (RUWE) for each target, which provides a quality metric that accounts for the effects of colour and apparent magnitude on Gaia astrometric solutions. Stars with WDS companions within 2 arcsec or Gaia RUWE > 2 do not have parameters in Extended Data Table 1 and were not plotted in Fig. 3.

High-resolution spectroscopy

We obtained optical high-dispersion spectra of some stars in the sample in April and May 2019 using the HIRES spectrograph⁴⁹ at the Keck-I 10-m telescope on Maunakea observatory, Hawai'i. The spectra were obtained and reduced as part of the California Planet Search queue⁵⁰. We typically obtained 1-min integrations using the C5 decker, resulting in a signal to noise (S/N) per pixel of 50 at 600 nm with a spectral resolution of $R \approx 60,000$.

High-resolution spectra for some stars were obtained in May and June 2019 using the NRES spectrograph at the Las Cumbres Observatory Global Telescope Network 1-m telescopes at Cerro Tololo Inter-American Observatory, Chile, and at Sutherland, South Africa. Exposure times were typically 10 min, resulting in a S/N per resolution element above 70 at about 510 nm, with a spectral resolution of $R\approx 50,000$. High-resolution spectra for an additional nine stars were obtained in June 2019 using the Veloce Rosso spectrograph at the 3.9-m Anglo-Australian Telescope (AAT). These spectra covered the range 580–930 nm at a resolution of $R\approx 75,000$. Typical exposure times were 5–10 min (in cloudy conditions), resulting in a S/N per pixel of 50–90 at about 780 nm.

Extended Data Figure 3 shows a small region of some of these spectra, alongside the Fourier amplitude spectra. The spectral analysis was performed using the UCLSYN spectral synthesis package^{54,55} using ATLAS9 models without convective overshooting⁵⁶. Atomic data used in the analysis was obtained from the VALD database⁵⁷, using their default search and extraction param-

eters. Surface gravities were fixed to $\log g = 4.0$ for all stars in the analysis. A microturbulent velocity of $\xi = 3\,\mathrm{km\,s^{-1}}$ was assumed, which is the typical value for stars within the spectral range considered here^{58,59}. Measurements of the projected equatorial rotation velocity $(v\sin i)$ were obtained through individual fits to several small (5 nm) regions between 500 nm and 550 nm (and 620–650 nm plus 778 nm for the AAT spectra), avoiding any inter-order gaps. The final values were determined by calculating the mean and standard deviation of the values obtained in the small spectral regions.

Independent $v\sin i$ values were determined for five of the spectra using the Grid Search in Stellar Parameters (GSSP) software⁶⁰. GSSP is designed to fit a grid of synthetic spectra with varying $T_{\rm eff}$, $\log\,g$, ξ , $v\sin i$ and [M/H] to each observed spectrum and output the χ^2 values of the fit. These synthetic spectra are generated on-the-fly during the fitting process using the SYNTHV radiative transfer code⁶¹ combined with a grid of atmospheric models from the LLMODELS code⁶². We fixed the microturbulent velocity at $\xi=2.0\,{\rm km\,s^{-1}}$ to prevent degeneracies with metallicity. The derived values were found to agree within uncertainties with the results from the UCLSYN spectral synthesis.

For a further nine stars, we estimated $v \sin i$ using low-resolution spectra that were obtained either with the RSS instrument on the Southern African Large Telescope (SALT)^{63–65} or the ISIS instrument on the William Herschel Telescope (WHT). Exposure times were typically a few minutes, which provided a S/N of about 100 at a spectral resolution of $R \approx 3,000$. For each target, a coarse grid of synthetic models was constructed using the stellar parameters in Extended Data Table 1 and a range of $v \sin i$ values. The observations were compared to the synthetic spectra to estimate the $v \sin i$ and the associated uncertainty.

Extended Data Table 2 lists the determined $v \sin i$ values for each star. Values in parentheses indicate close binaries (see above), meaning that $v \sin i$ may not be reliable.

To determine membership of moving groups, clusters and stellar streams, we calculated barycentric radial velocities using the Python implementation barycorrPy⁶⁶ of the barycentric correction algorithm of Wright et al.⁶⁷. These were combined with space motions calculated from Gaia DR2 astrometry, and Bayesian posterior probabilities of membership in known nearby moving groups were calculated using Banyan Σ^{68} .

Stellar Models

The stellar models presented in Fig. 2 used the 'astero' extension of MESA (Modules for Experiments in Stellar Astrophysics)^{69–71}. We used two approaches that gave similar results. One was based on a model grid calculated with MESA (v8118), where we varied mass from $1.3\,M_\odot$ to $1.9\,M_\odot$ in steps of $0.01\,M_\odot$ and metallicity ([Fe/H]) from -0.5 to 0.5 in steps of 0.1. We used a fixed (solar-calibrated) mixing-length parameter of $\alpha_{\rm MLT}=1.9$ and a helium-to-heavy-element enrichment ratio of 1.33. The best-fitting model was found by maximum likelihood estimation, where we included effective temperature, metallicity, luminosity and all identified pulsation frequencies. Equal weight was given in the likelihood function to the following five observables: frequencies of radial modes, frequencies of dipolar modes, effective temperature, metallicity and luminosity. The other approach used the automated simplex search in MESA-astero (v7503), where the fit was guided by the observed radial modes only. The search was allowed to vary the mass, metallicity, mixing length, and the age of the model in order to converge to the best fit. A helium-to-heavy-

element enrichment ratio of 1.4 was used. Both approaches assumed a primordial helium abundance of 0.249 and we did not make any correction for surface effects in the way that is commonly done for solar-like stars⁷².

For the three examples shown in the upper row of Fig. 2, the agreement between models and observations is sufficiently good that we can unambiguously identify the two sequences corresponding to l=0 and l=1 modes. One noteworthy feature of the models and the observations is that the l=0 sequence bends to the right at the bottom of each figure, indicating that $\Delta\nu$ decreases towards the lowest-order modes, whereas the l=1 sequence does not show this effect. This difference is a general feature of these models and makes it possible to identify the sequences in other stars, as shown in the lower row of Fig. 2 and in Extended Data Fig. 1.

For Fig. 3a we used the evolutionary tracks with solar metallicity (X=0.71, Z=0.014) from Murphy et al. 12. The other parameters of those tracks are $\alpha_{\rm MLT}=1.8$, exponential core overshooting of $0.015\,H_p$ (pressure scale heights), exponential over- and undershooting of $0.015\,H_p$ for the hydrogen-burning shell, exponential envelope overshooting of $0.025\,H_p$, diffusive mixing $\log(D_{\rm mix})=0$ (with $D_{\rm mix}$ in cm²s⁻¹), OPAL opacities and the solar abundance mixture⁷³. As noted by Murphy et al. 12, these tracks are in good agreement with the MIST tracks computed with no rotation and similar metallicities, except that the latter have a shorter main-sequence phase. This is not expected to be important for our targets, which are mostly young (close to the ZAMS).

Although it is possible for δ Scuti pulsations to occur in the pre-main-sequence (PMS) phase, prior to the onset of hydrogen burning⁷⁴, there is no indication of a PMS classification in the literature for most of the stars in our sample.

Detailed modelling of HD 31901.

As a member of the Pisces–Eridanus stellar stream, this star makes a good test case. We used the models described above, constrained by the observed frequencies of the radial and dipole modes and by the observed effective temperature and luminosity. Following Curtis et al.²⁶, we assumed the metallicity is close to solar. The results imply a mass of $(1.71 \pm 0.05) M_{\odot}$, a radius of $(1.54 \pm 0.03) R_{\odot}$ and an age of 150 ± 100 Myr. The latter is consistent with the age of about 130 Myr from Curtis et al.²⁶ but not with the value of about 1 Gyr determined by Meingast et al.²⁷.

Additional references and notes

As mentioned in the main text, several previous studies have reported regular frequency spacings in the Fourier amplitude spectra of δ Scuti stars ^{14,18–20,48,75–86}. Among these, the following stars are included in our sample:

- HD 187547 (KIC 7548479): the large frequency spacing was previously reported as 40.5 μ Hz (3.5 d⁻¹)^{32,79}, which is factor of two smaller than the value we have identified from the same Kepler observations. Comparing the échelle diagram of this star (Fig. 2) with others in our sample indicates that the larger $\Delta\nu$ is correct. This is also consistent with the Gaia DR2 parallax (6.57 \pm 0.24 mas), which places this star close to the ZAMS.
- HD 34282 (V1366 Ori): based on observations with MOST (Microvariability and Oscillations of Stars), Casey et al.⁴⁸ reported a large separation of $3.75\,\mathrm{d}^{-1}$, which is half the value reported here. Both values would be consistent with the HIPPARCOS parallax ($5.24\,\pm$

 $1.67\,\mathrm{mas}$), as used by Casey et al., but the much more precise Gaia DR2 parallax ($3.08\pm0.29\,\mathrm{mas}$) and comparison with other stars in our sample confirms that the larger $\Delta\nu$ value is correct. V1366 Ori is a Herbig Ae star⁸⁷, so it may be pre-main-sequence. Its classification in SIMBAD as an eclipsing binary appears to be incorrect.

• β Pictoris: known to be a high-frequency δ Scuti star^{88,89}, but a value for the large separation has not been reported. The TESS observations indicate a value of $\Delta \nu = 6.95 \, \mathrm{d}^{-1}$ (Fig. 4).

The following stars are not in our sample but seem likely to be high-frequency δ Scuti stars with regular spacings:

- HD 144277: based on data from MOST and CoRoT (COnvection, ROtation and planetary Transits), Zwintz et al.⁸⁰ suggested a large separation of 7.2 d⁻¹. This star will not be observed by TESS in its nominal two-year mission⁹⁰, but is scheduled to be observed in sector 39.
- HD 261711: based on MOST and CoRoT data, Zwintz et al.⁸¹ suggested a large separation of 6.72 d⁻¹. This star was observed by TESS in sector 6, but only with 30-minute sampling.
- HD 174966: based on CoRoT data, García Hernández et al.⁸³ suggested a large separation of 5.53 d⁻¹. This star will not be observed by TESS in its nominal two-year mission⁹⁰.
- XX Pyx: based on ground-based multisite observations, Handler et al.⁷⁵ reported 22 pulsation frequencies in the range $27-76\,\mathrm{d}^{-1}$ and suggested a large separation of $4.63\,\mathrm{d}^{-1}$. We have examined the published frequencies for this star using échelle diagrams and confirm that a value of $\Delta\nu = 4.70\,\mathrm{d}^{-1}$ gives a reasonably good alignment of the peaks. This star will not be observed by TESS in its nominal two-year mission⁹⁰, but is scheduled to be observed in sector 35.
- HD 156623: based on observations with the bRing robotic observatory network, Mellon et al. found frequencies in the range $60-70\,\mathrm{d}^{-1}$ and suggested regularity at three different separations: 3.75, 7.25, and 2.75d⁻¹. This star was observed by TESS in sector 12 and shows a pattern similar to other stars in our sample, with a spacing of $\Delta\nu = 7.31\,\mathrm{d}^{-1}$.
- HD 27462 (TT Ret): based on TESS data, Khalack et al. 92 preferred a large separation of $3.3\,\mathrm{d^{-1}}$. Our examination of the TESS data and a comparison with the stars in our sample suggests $\Delta\nu=6.9\,\mathrm{d^{-1}}$. The WDS catalogue 1 lists this star as a binary with a separation of 0.4 arcsec and a magnitude difference of 0.7. This is consistent with Gaia DR2, which gives no parallax and a large astrometric excess noise (RUWE \approx 77). Accounting for the binary, the HIPPARCOS parallax places the two components close to the ZAMS, consistent with our suggested value of $\Delta\nu$.

Data availability

TESS and Kepler data are available from the MAST portal at https://archive.stsci.edu/access-mast-data. All other data are available from the corresponding author upon reasonable request.

Code availability

We have made use of standard data analysis tools in Python, as noted and referenced in Methods.

- 1. Aerts, C., Christensen-Dalsgaard, J. & Kurtz, D. W. Asteroseismology (Springer, 2010).
- 2. García, R. A. & Ballot, J. Asteroseismology of solar-type stars. *Living Reviews in Solar Physics* **16**, 4 (2019).
- 3. Hekker, S. & Christensen-Dalsgaard, J. Giant star seismology. *Astron. Astrophys. Rev.* **25**, 1 (2017).
- Aerts, C. Massive Star Asteroseismology in Action. In Meynet, G., Georgy, C., Groh, J. & Stee, P. (eds.) New Windows on Massive Stars, vol. 307 of IAU Symposium, 154–164 (2015).
- 5. Córsico, A. H., Althaus, L. G., Miller Bertolami, M. M. & Kepler, S. O. Pulsating white dwarfs: new insights. *Astron. Astrophys. Rev.* **27**, 7 (2019).
- 6. Goupil, M. J. *et al.* Asteroseismology of δ Scuti Stars: Problems and Prospects. *J. Astron. Astrophys.* **26**, 249–259 (2005).
- 7. Handler, G. Delta Scuti Variables. In Guzik, J. A. & Bradley, P. A. (eds.) *American Institute of Physics Conference Series*, vol. 1170, 403–409 (2009).
- 8. Ouazzani, R. M., Roxburgh, I. W. & Dupret, M. A. Pulsations of rapidly rotating stars. II. Realistic modelling for intermediate-mass stars. *Astron. Astrophys.* **579**, A116 (2015).
- 9. Reese, D. R. *et al.* Frequency regularities of acoustic modes and multi-colour mode identification in rapidly rotating stars. *Astron. Astrophys.* **601**, A130 (2017).
- 10. Mirouh, G. M., Angelou, G. C., Reese, D. R. & Costa, G. Mode classification in fast-rotating stars using a convolutional neural network: model-based regular patterns in δ Scuti stars. *Mon. Not. R. Astron. Soc.* **483**, L28–L32 (2019).
- 11. Reese, D., Lignières, F. & Rieutord, M. Regular patterns in the acoustic spectrum of rapidly rotating stars. *Astron. Astrophys.* **481**, 449–452 (2008).
- 12. Murphy, S. J., Hey, D., Van Reeth, T. & Bedding, T. R. Gaia-derived luminosities of Kepler A/F stars and the pulsator fraction across the δ Scuti instability strip. *Mon. Not. R. Astron. Soc.* **485**, 2380–2400 (2019).
- 13. Balona, L. A., Daszyńska-Daszkiewicz, J. & Pamyatnykh, A. A. Pulsation frequency distribution in δ Scuti stars. *Mon. Not. R. Astron. Soc.* **452**, 3073–3084 (2015).
- 14. Bowman, D. M. & Kurtz, D. W. Characterizing the observational properties of δ Sct stars in the era of space photometry from the Kepler mission. *Mon. Not. R. Astron. Soc.* **476**, 3169–3184 (2018).
- 15. Antoci, V. *et al.* The first view of δ Scuti and γ Doradus stars with the TESS mission. *Mon. Not. R. Astron. Soc.* **490**, 4040–4059 (2019).

- 16. Ziaali, E., Bedding, T. R., Murphy, S. J., Van Reeth, T. & Hey, D. R. The period-luminosity relation for δ Scuti stars using Gaia DR2 parallaxes. *Mon. Not. R. Astron. Soc.* **486**, 4348–4353 (2019).
- 17. Petersen, J. O. & Christensen-Dalsgaard, J. Pulsation models of δ Scuti variables. I. The high-amplitude double-mode stars. *Astron. Astrophys.* **312**, 463–474 (1996).
- 18. Suárez, J. C. *et al.* Measuring mean densities of δ Scuti stars with asteroseismology. Theoretical properties of large separations using TOUCAN. *Astron. Astrophys.* **563**, A7 (2014).
- 19. García Hernández, A. *et al.* Observational $\Delta \nu \rho$ Relation for δ Sct Stars using Eclipsing Binaries and Space Photometry. *Astrophys. J.* **811**, L29 (2015).
- 20. Paparó, M., Benkő, J. M., Hareter, M. & Guzik, J. A. Unexpected Series of Regular Frequency Spacing of δ Scuti Stars in the Non-asymptotic Regime. II. Sample-Echelle Diagrams and Rotation. *Astrophys. J. Suppl. Ser.* **224**, 41 (2016).
- 21. Suárez, J. C. *et al.* A study of correlation between the oscillation amplitude and stellar parameters of delta Scutis in open clusters. Toward selection rules for delta Scuti star oscillations. *Astron. Astrophys.* **390**, 523–531 (2002).
- 22. White, T. R. *et al.* Calculating Asteroseismic Diagrams for Solar-like Oscillations. *Astrophys. J.* **743**, 161 (2011).
- 23. Zorec, J. & Royer, F. Rotational velocities of A-type stars. IV. Evolution of rotational velocities. *Astron. Astrophys.* **537**, A120 (2012).
- 24. Evano, B., Lignières, F. & Georgeot, B. Regularities in the spectrum of chaotic p-modes in rapidly rotating stars. *Astron. Astrophys.* **631**, A140 (2019).
- 25. Mamajek, E. E. & Bell, C. P. M. On the age of the β Pictoris moving group. *Mon. Not. R. Astron. Soc.* **445**, 2169–2180 (2014).
- 26. Curtis, J. L., Agüeros, M. A., Mamajek, E. E., Wright, J. T. & Cummings, J. D. TESS Reveals that the Nearby PiscesEridanus Stellar Stream is only 120 Myr Old. *Astron. J.* **158**, 77 (2019).
- 27. Meingast, S., Alves, J. & Fürnkranz, V. Extended stellar systems in the solar neighborhood. II. Discovery of a nearby 120 degree stellar stream in Gaia DR2. *Astron. Astrophys.* **622**, L13 (2019).
- 28. van der Plas, G. *et al.* An 80 au cavity in the disk around HD 34282. *Astron. Astrophys.* **607**, A55 (2017).
- 29. Lai, D. Star-disc-binary interactions in protoplanetary disc systems and primordial spin-orbit misalignments. *Mon. Not. R. Astron. Soc.* **440**, 3532–3544 (2014).
- 30. Williams, J. P. & Cieza, L. A. Protoplanetary Disks and Their Evolution. *Ann. Rev. Astron. Astrophys.* **49**, 67–117 (2011).
- 31. Paunzen, E. A spectroscopic survey for lambda Bootis stars. III. Final results. *Astron. Astro-phys.* **373**, 633–640 (2001).

- 32. Antoci, V. *et al.* The Role of Turbulent Pressure as a Coherent Pulsational Driving Mechanism: The Case of the δ Scuti Star HD 187547. *Astrophys. J.* **796**, 118 (2014).
- 33. Ricker, G. R. *et al.* Transiting Exoplanet Survey Satellite (TESS). *J. Astron. Telescopes, Instruments, and Systems* **1**, 014003 (2015).
- 34. Borucki, W. J. *et al.* Kepler Planet-Detection Mission: Introduction and First Results. *Science* **327**, 977 (2010).
- 35. https://mast.stsci.edu/portal/Mashup/Clients/Mast/Portal.html
- 36. Hey, D. R. & Ball, W. H. Echelle: Dynamic echelle diagrams for asteroseismology (2020). URL https://doi.org/10.5281/zenodo.3629933
- 37. Høg, E. *et al.* The Tycho-2 catalogue of the 2.5 million brightest stars. *Astron. Astrophys.* **355**, L27–L30 (2000).
- 38. Bessell, M. S. The Hipparcos and Tycho Photometric System Passbands. *Pub. Astron. Soc. Pac.* **112**, 961–965 (2000).
- Flower, P. J. Transformations from Theoretical Hertzsprung-Russell Diagrams to Color-Magnitude Diagrams: Effective Temperatures, B-V Colors, and Bolometric Corrections. *Astrophys. J.* 469, 355–365 (1996).
- 40. Lindegren, L. *et al.* Gaia Data Release 2. The astrometric solution. *Astron. Astrophys.* **616**, A2 (2018).
- 41. Bovy, J., Rix, H.-W., Green, G. M., Schlafly, E. F. & Finkbeiner, D. P. On Galactic Density Modeling in the Presence of Dust Extinction. *Astrophys. J.* **818**, 130 (2016).
- 42. Huber, D. *et al.* The K2 Ecliptic Plane Input Catalog (EPIC) and Stellar Classifications of 138,600 Targets in Campaigns 1-8. *Astrophys. J. Suppl. Ser.* **224**, 2 (2016).
- 43. Choi, J. *et al.* Mesa Isochrones and Stellar Tracks (MIST). I. Solar-scaled Models. *Astrophys. J.* **823**, 102 (2016).
- 44. Casagrande, L. *et al.* New constraints on the chemical evolution of the solar neighbourhood and Galactic disc(s). Improved astrophysical parameters for the Geneva-Copenhagen Survey. *Astron. Astrophys.* **530**, A138 (2011).
- 45. Huber, D. *et al.* Revised Stellar Properties of Kepler Targets for the Quarter 1-16 Transit Detection Run. *Astrophys. J. Suppl. Ser.* **211**, 2 (2014).
- 46. Mathur, S. *et al.* Revised Stellar Properties of Kepler Targets for the Q1-17 (DR25) Transit Detection Run. *Astrophys. J. Suppl. Ser.* **229**, 30 (Erratum: ApJS, 234, 43) (2017).
- 47. Brown, T. M., Latham, D. W., Everett, M. E. & Esquerdo, G. A. Kepler Input Catalog: Photometric Calibration and Stellar Classification. *Astron. J.* **142**, 112 (2011).
- 48. Casey, M. P. *et al.* MOST observations of the Herbig Ae δ -Scuti star HD 34282. *Mon. Not. R. Astron. Soc.* **428**, 2596–2604 (2013).

- 49. Vogt, S. S. *et al.* HIRES: the high-resolution echelle spectrometer on the Keck 10-m Telescope. In Crawford, D. L. & Craine, E. R. (eds.) *Society of Photo-Optical Instrumentation Engineers (SPIE) Conference Series*, vol. 2198, 362 (1994).
- 50. Howard, A. W. *et al.* The California Planet Survey. I. Four New Giant Exoplanets. *Astrophys. J.* **721**, 1467–1481 (2010).
- 51. Siverd, R. J. et al. NRES: the network of robotic echelle spectrographs. In *Ground-based* and Airborne Instrumentation for Astronomy VII, vol. 10702 of Society of Photo-Optical Instrumentation Engineers (SPIE) Conference Series, 107026C (2018).
- 52. Brown, T. M. *et al.* Las Cumbres Observatory Global Telescope Network. *Pub. Astron. Soc. Pac.* **125**, 1031 (2013).
- 53. Gilbert, J. *et al.* Veloce Rosso: Australia's new precision radial velocity spectrograph. In *Proc. S.P.I.E*, vol. 10702 of *Society of Photo-Optical Instrumentation Engineers (SPIE) Conference Series*, 107020Y (2018).
- 54. Smith, K. C. & Dworetsky, M. M. In Adelman, S. J. & Lanz, T. (eds.) *Elemental Abundance Analyses*, 32–37 (Institut d'Astronomie de l'Universite de Lausanne, 1988).
- 55. Smith, K. C. *The chemical compositions of mercury-manganese stars from ultraviolet spectra*. Ph.D. thesis, University of London, University College London, United Kingdom (1992).
- 56. Castelli, F., Gratton, R. G. & Kurucz, R. L. Notes on the convection in the ATLAS9 model atmospheres. *Astron. Astrophys.* **318**, 841–869 (1997).
- 57. Kupka, F., Piskunov, N., Ryabchikova, T. A., Stempels, H. C. & Weiss, W. W. VALD-2: Progress of the Vienna Atomic Line Data Base. *Astron. Astrophys. Suppl. Ser.* **138**, 119–133 (1999).
- 58. Niemczura, E. *et al.* Spectroscopic survey of Kepler stars. I. HERMES/Mercator observations of A- and F-type stars. *Mon. Not. R. Astron. Soc.* **450**, 2764–2783 (2015).
- 59. Niemczura, E. *et al.* Spectroscopic survey of Kepler stars II. FIES/NOT observations of A-and F-type stars. *Mon. Not. R. Astron. Soc.* **470**, 2870–2889 (2017).
- 60. Tkachenko, A. Grid search in stellar parameters: a software for spectrum analysis of single stars and binary systems. *Astron. Astrophys.* **581**, A129 (2015).
- Tsymbal, V. STARSP: A Software System For the Analysis of the Spectra of Normal Stars. In Adelman, S. J., Kupka, F. & Weiss, W. W. (eds.) *M.A.S.S., Model Atmospheres and Spectrum Synthesis*, vol. 108 of *Astronomical Society of the Pacific Conference Series*, 198–199 (1996).
- 62. Shulyak, D., Tsymbal, V., Ryabchikova, T., Stütz, C. & Weiss, W. W. Line-by-line opacity stellar model atmospheres. *Astron. Astrophys.* **428**, 993–1000 (2004).
- 63. Burgh, E. B. *et al.* Prime Focus Imaging Spectrograph for the Southern African Large Telescope: optical design. In Iye, M. & Moorwood, A. F. M. (eds.) *Instrument Design and Performance for Optical/Infrared Ground-based Telescopes*, vol. 4841 of *Proc. S.P.I.E*, 1463–1471 (2003).

- 64. Kobulnicky, H. A. *et al.* Prime focus imaging spectrograph for the Southern African large telescope: operational modes. In Iye, M. & Moorwood, A. F. M. (eds.) *Instrument Design and Performance for Optical/Infrared Ground-based Telescopes*, vol. 4841 of *Proc. S.P.I.E*, 1634–1644 (2003).
- 65. Buckley, D. A. H., Swart, G. P. & Meiring, J. G. Completion and commissioning of the Southern African Large Telescope. In *Society of Photo-Optical Instrumentation Engineers* (SPIE) Conference Series, vol. 6267 of *Proc. S.P.I.E*, 62670Z (2006).
- 66. Kanodia, S. & Wright, J. Python leap second management and implementation of precise barycentric correction (barycorrpy). *Research Notes of the AAS* **2**, 4 (2018).
- 67. Wright, J. T. & Eastman, J. D. Barycentric Corrections at 1 cm s⁻¹ for Precise Doppler Velocities. *Pub. Astron. Soc. Pac.* **126**, 838–852 (2014).
- 68. Gagné, J. *et al.* BANYAN. XI. The BANYAN Σ Multivariate Bayesian Algorithm to Identify Members of Young Associations with 150 pc. *Astrophys. J.* **856**, 23 (2018).
- 69. Paxton, B. *et al.* Modules for Experiments in Stellar Astrophysics (MESA). *Astrophys. J. Suppl. Ser.* **192**, 3 (2011).
- 70. Paxton, B. *et al.* Modules for Experiments in Stellar Astrophysics (MESA): Planets, Oscillations, Rotation, and Massive Stars. *Astrophys. J. Suppl. Ser.* **208**, 4 (2013).
- 71. Paxton, B. *et al.* Modules for Experiments in Stellar Astrophysics (MESA): Binaries, Pulsations, and Explosions. *Astrophys. J. Suppl. Ser.* **220**, 15 (2015).
- 72. Ball, W. H. & Gizon, L. A new correction of stellar oscillation frequencies for near-surface effects. *Astron. Astrophys.* **568**, A123 (2014).
- 73. Asplund, M., Grevesse, N., Sauval, A. J. & Scott, P. The Chemical Composition of the Sun. *Ann. Rev. Astron. Astrophys.* **47**, 481–522 (2009).
- 74. Zwintz, K. *et al.* Echography of young stars reveals their evolution. *Science* **345**, 550–553 (2014).
- 75. Handler, G. *et al.* Delta Scuti Network observations of XX Pyx: detection of 22 pulsation modes and of short-term amplitude and frequency variations. *Mon. Not. R. Astron. Soc.* **318**, 511–525 (2000).
- 76. García Hernández, A. *et al.* Asteroseismic analysis of the CoRoT δ Scuti star HD 174936. *Astron. Astrophys.* **506**, 79–83 (2009).
- 77. Breger, M., Lenz, P. & Pamyatnykh, A. A. Towards mode selection in δ Scuti stars: regularities in observed and theoretical frequency spectra. *Mon. Not. R. Astron. Soc.* **396**, 291–298 (2009).
- 78. Breger, M. *et al.* Regularities in frequency spacings of δ Scuti stars: the Kepler star KIC 9700322. *Mon. Not. R. Astron. Soc.* **414**, 1721–1731 (2011).

- 79. Antoci, V. *et al.* The excitation of solar-like oscillations in a δ Sct star by efficient envelope convection. *Nature* **477**, 570–573 (2011).
- 80. Zwintz, K. *et al.* Regular frequency patterns in the classical δ Scuti star HD 144277 observed by the MOST satellite. *Astron. Astrophys.* **533**, A133 (2011).
- 81. Zwintz, K. *et al.* Regular frequency patterns in the young δ Scuti star HD 261711 observed by the CoRoT and MOST satellites. *Astron. Astrophys.* **552**, A68 (2013).
- 82. Paparó, M. *et al.* CoRoT 102749568: mode identification in a δ Scuti star based on regular spacings. *Astron. Astrophys.* **557**, A27 (2013).
- 83. García Hernández, A. et al. An in-depth study of HD 174966 with CoRoT photometry and HARPS spectroscopy. Large separation as a new observable for δ Scuti stars. Astron. Astrophys. **559**, A63 (2013).
- 84. Maceroni, C. *et al.* KIC 3858884: a hybrid δ Scuti pulsator in a highly eccentric eclipsing binary. *Astron. Astrophys.* **563**, A59 (2014).
- 85. Paparó, M., Benkő, J. M., Hareter, M. & Guzik, J. A. Unexpected Series of Regular Frequency Spacing of δ Scuti Stars in the Non-asymptotic Regime. I. The Methodology. *Astro-phys. J.* 822, 100 (2016).
- 86. Michel, E. *et al.* What CoRoT tells us about δ Scuti stars. Existence of a regular pattern and seismic indices to characterize stars. In *European Physical Journal Web of Conferences*, vol. 160, 03001 (2017).
- 87. Mora, A. *et al.* EXPORT: Spectral classification and projected rotational velocities of Vegatype and pre-main sequence stars. *Astron. Astrophys.* **378**, 116–131 (2001).
- 88. Mékarnia, D. *et al.* The δ Scuti pulsations of β Pictoris as observed by ASTEP from Antarctica. *Astron. Astrophys.* **608**, L6 (2017).
- 89. Zwintz, K. *et al.* Revisiting the pulsational characteristics of the exoplanet host star β Pictoris. *Astron. Astrophys.* **627**, A28 (2019).
- 90. Web TESS Viewing Tool. URL https://heasarc.gsfc.nasa.gov/cgi-bin/tess/webtess/wtv.py. TESS Science Support Center (2020)
- 91. Mellon, S. N. *et al.* Bright Southern Variable Stars in the bRing Survey. *Astrophys. J. Suppl. Ser.* **244**, 15 (2019).
- 92. Khalack, V. *et al.* Rotational and pulsational variability in the TESS light curve of HD 27463. *Mon. Not. R. Astron. Soc.* **490**, 2102–2111 (2019).
- 93. Mason, B. D., Wycoff, G. L., Hartkopf, W. I., Douglass, G. G. & Worley, C. E. The 2001 US Naval Observatory Double Star CD-ROM. I. The Washington Double Star Catalog. *Astron. J.* **122**, 3466–3471 (2001).

- 94. Holdsworth, D. L. *et al.* High-frequency A-type pulsators discovered using SuperWASP. *Mon. Not. R. Astron. Soc.* **439**, 2078–2095 (2014).
- 95. Rodríguez, E., López-González, M. J. & López de Coca, P. A revised catalogue of delta Sct stars. *Astron. Astrophys. Suppl. Ser.* **144**, 469–474 (2000).
- 96. Amado, P. J. *et al.* The pre-main-sequence star HD34282: a very short-period δ Scuti-type pulsator. *Mon. Not. R. Astron. Soc.* **352**, L11–L15 (2004).
- 97. Gray, R. O. *et al.* The Discovery of λ Bootis Stars: The Southern Survey I. *Astron. J.* **154**, 31 (2017).
- 98. Murphy, S. J. *et al.* An Evaluation of the Membership Probability of 212 λ Boo Stars. I. A Catalogue. *Pub. Astron. Soc. Aust.* **32**, e036 (2015).
- 99. Zuckerman, B., Rhee, J. H., Song, I. & Bessell, M. S. The Tucana/Horologium, Columba, AB Doradus, and Argus Associations: New Members and Dusty Debris Disks. *Astrophys. J.* **732**, 61 (2011).
- 100. Torres, C. A. O. *et al.* Search for associations containing young stars (SACY). I. Sample and searching method. *Astron. Astrophys.* **460**, 695–708 (2006).
- 101. Murphy, S. J. & Lawson, W. A. New low-mass members of the Octans stellar association and an updated 30-40 Myr lithium age. *Mon. Not. R. Astron. Soc.* **447**, 1267–1281 (2015).
- 102. Paunzen, E. *et al.* λ Bootis stars in the SuperWASP survey. *Mon. Not. R. Astron. Soc.* **453**, 1241–1248 (2015).
- 103. Royer, F., Zorec, J. & Gómez, A. E. Rotational velocities of A-type stars. III. Velocity distributions. *Astron. Astrophys.* **463**, 671–682 (2007).
- 104. Royer, F., Grenier, S., Baylac, M. O., Gómez, A. E. & Zorec, J. Rotational velocities of A-type stars in the northern hemisphere. II. Measurement of v sin i. *Astron. Astrophys.* 393, 897–911 (2002).
- 105. Schröder, C., Reiners, A. & Schmitt, J. H. M. M. Ca II HK emission in rapidly rotating stars. Evidence for an onset of the solar-type dynamo. *Astron. Astrophys.* **493**, 1099–1107 (2009).

Acknowledgements: We gratefully acknowledge the TESS and Kepler teams, whose efforts made these results possible. This research was partially conducted during the Exostar19 program at the Kavli Institute for Theoretical Physics at UC Santa Barbara, which was supported in part by the National Science Foundation under Grant No. NSF PHY-1748958. We thank colleagues in that program, especially Rich Townsend, for many stimulating discussions. We also thank Andrés Moya, Antonio García Hernández, Juan Carlos Suárez and Zhao Guo for comments on the manuscript. We gratefully acknowledge support from the Australian Research Council (grant DE 180101104), and from the Danish National Research Foundation (Grant DNRF106) through its funding for the Stellar Astrophysics Center (SAC). D.H. acknowledges support from the Alfred P. Sloan Foundation, the National Aeronautics and Space Administration (80NSSC18K1585, 80NSSC19K0379), and the National Science Foundation (AST-1717000). H.K. acknowledges

support from the European Social Fund via the Lithuanian Science Council (LMTLT) grant No. 09.3.3-LMT-K-712-01-0103. Y.L. acknowledges the Joint Research Fund in Astronomy (U1631236) under cooperative agreement between the National Natural Science Foundation of China (NSFC) and Chinese Academy of Sciences (CAS). D.L.H. acknowledges support by the Science and Technology Facilities Council under grant ST/M000877/1. The research leading to these results has (partially) received funding from the Research Foundation Flanders (FWO) under grant agreement G0H5416N (ERC Runner Up Project). This work makes use of observations from the LCOGT network. This work has made use of data from the European Space Agency (ESA) mission Gaia (https://www.cosmos.esa.int/gaia), processed by the Gaia Data Processing and Analysis Consortium (DPAC,

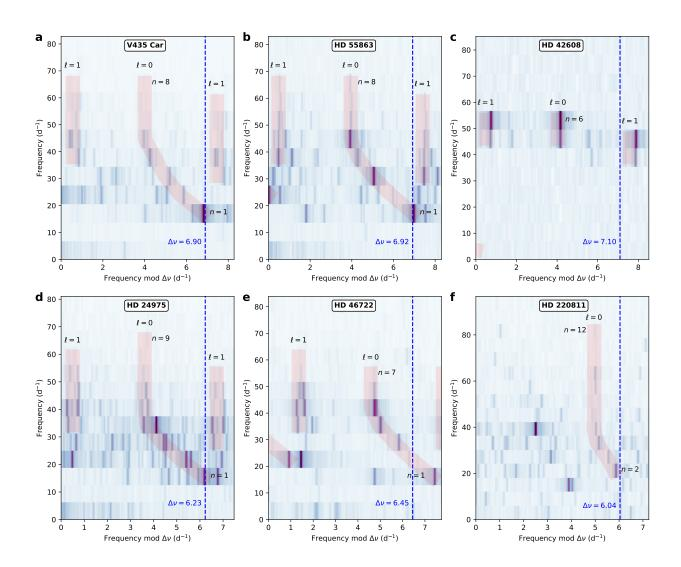
https://www.cosmos.esa.int/web/gaia/dpac/consortium). Some of the observations reported in this paper were obtained with the Southern African Large Telescope (SALT) under programs 2015-2-SCI-007, 2016-2-SCI-015 and 2017-2-SCI-010. The ISIS instrument is mounted on the WHT, which is operated on the island of La Palma by the Isaac Newton Group of Telescopes in the Spanish Observatorio del Roque de los Muchachos of the Instituto de Astrofsica de Canarias. The Veloce Rosso facility was funded by an Australian Research Council (ARC) Linkage Infrastructure, Equipment and Facility (LIEF) grants LE150100087 & LE160100014, and UNSW Research Infrastructure Scheme grant RG163088. CGT and CB acknowledge the support of ARC Discovery grant DP170103491. The authors wish to recognize and acknowledge the very significant cultural role and reverence that the summit of Mauna Kea has always had within the indigenous Hawaiian community; we are most fortunate to have the opportunity to conduct observations from this mountain. We also acknowledge the traditional owners of the land on which the Anglo-Australian Telescope stands, the Gamilaraay people, and pay our respects to elders past, present, and emerging.

Author Contributions: T.R.B, S.J.M., D.R. Hey, W.J.C., G.L., Y.L., I.L.C. and J.Y. analysed the photometric observations; T.L., D.S., W.H.B, T.R.W., D.R.R., J.F. and J.J.H. calculated and/or interpreted theoretical models; V.A. and H.K. coordinated the selection of the targets for the TESS observations; D.H., D.R. Harbeck, S.S., B.S., T.M.B., A.W.H., H.I., C.M., M.R., C.B., A.D.R., C.G.T, M.J.I and D.L.H obtained and/or analysed the spectroscopic observations; E.G. and A.W.M. identified objects that belong to moving groups; G.R.R., R.K.V. and J.M.J. were key architects of the TESS Mission. All authors reviewed the manuscript.

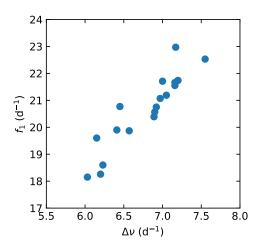
Competing Interests The authors declare no competing interests.

Correspondence and requests for materials should be addressed to T.R.B.

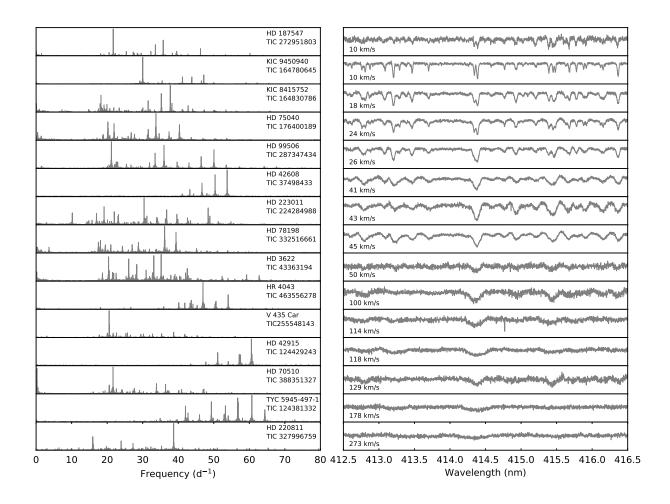
Reprints and permissions information is available at www.nature.com/reprints.



Extended Data Fig. 1 | More examples of mode identifications in δ Scuti stars. The amplitude spectra are shown in échelle format, with segments of equal length being stacked vertically. **a**, V435 Car; **b**, HD 55863; **c**, HD 42608; **d**, HD 24975; **e**, HD 46722; **f**, HD 220811 . The vertical dashed line shows the value of $\Delta\nu$ used in each case, with a repeated overlap region added on the right for clarity. The greyscale shows the observed amplitude spectrum of data from the TESS spacecraft, where the number of 27-day sectors was four for V435 Car, three for HD 55863, two for HD 24975 and HD 46722, and one for HD 42608 and HD 220811. Smoothing was applied to the observed amplitude spectra before plotting, and the red stripes mark overtones sequences of l=0 and l=1 modes.



Extended Data Fig. 2 | Correlation between large separation and the frequency of the fundamental radial mode. Symbols show for 18 δ Scuti stars in which the fundamental radial mode (f_1) is clearly identified. A correlation is expected because both quantities depend on the mean stellar density. We do not expect a perfect correlation due to departures from the asymptotic relation $^{1-3}$ (see Methods) and variations in ε from star to star (see Fig. 3c).



Extended Data Fig. 3 | Fourier amplitude spectra and high-resolution spectra of high-frequency δ Scuti stars. Left panel, Fourier amplitude spectra of 15 stars; each star has two catalogue names, as shown. Right panel, high-resolution spectra of the stars; measured $v \sin i$ values are given. The stars are sorted by increasing $v \sin i$ from top to bottom. See Methods section 'High-resolution spectroscopy' for details.

Extended Data Table 1 | Properties of high-frequency δ Scuti stars

HD and TIC indicate star catalogues; V, apparent magnitude; $T_{\rm eff}$, effective temperature (fractional uncertainties are 2%); L, luminosity; ρ , mean density; $\Delta\nu$, large frequency separation; ε , phase term. Stars without values for $T_{\rm eff}$, L and ρ are close binaries, meaning that those parameters cannot be reliably calculated (see Methods for details). References indicate classifications as δ Scuti stars $^{32,48,79,88,89,94-96}$, λ Boötis stars 97,98 and members of young moving groups, clusters or stellar streams $^{25,27,99-102}$.

28280	HD	Name	TIC	V	\mathcal{T}_{eff} (K)	$_{(L_{\odot})}^{L}$	$ ho \ (ho_{\odot})$	$rac{\Delta u}{(d^{-1})}$	ε	Refs.
10779	2280		281499618	9.13	7510	$5.52 \pm\! 0.26$	$0.49{\pm}0.06$	7.17		
10961	3622		43363194	7.77	7930	$7.86 \pm\! 0.35$	$0.45{\pm}0.06$	6.89		
17341					7730	8.13 ± 0.36	$0.39 {\pm} 0.05$			
17693	10961		231014033	9.39	_	_	_			
20203										97
20232 159895674 6.88 8060 8.64 ±0.36 0.44±0.05 6.86 1.64										
24572 242944780 9.45 7410 7.25 ±0.36 0.35±0.05 7.20 1.58 94 24975 44645679 7.24 7790 9.20 ±0.39 0.35±0.04 6.23 1.58 25248 459942890 8.60 — — — 7.16 1.55 25369 9147509 9.68 — — — 6.15 1.65 25674 34197596 8.69 8260 10.20±0.50 0.42±0.05 6.75 1.79 94 28548 71134596 9.22 8510 10.82±0.55 0.45±0.06 7.56 1.67 94,97 29783 269792989 7.87 — — 6.74 1.79 30422 EX Eri 589826 6.18 7940 8.42±0.35 0.42±0.05 6.52 1.86 95.98 31322 246902545 9.28 8260 13.19±0.67 0.32±0.04 6.10 1.69 94 31901 31662092 9.07 7										94
24975 44645679 7.24 7790 9.20 ± 0.39 0.35±0.04 6.23 1.58 25248 459942890 8.60 — — — 7.16 1.55 25369 9147509 9.68 — — — — 6.15 1.65 25674 34197596 8.69 8260 10.20±0.50 0.42±0.05 6.75 1.79 94 28548 71134596 9.22 8510 10.82±0.55 0.45±0.06 7.56 1.67 94.97 29783 269792989 7.87 — — 6.74 1.79 31322 246902545 9.28 8260 13.19±0.67 0.32±0.04 6.10 1.69 94 31640 259675399 8.06 7690 8.25±0.35 0.37±0.05 6.41 1.75 32433 348792358 9.22 7700 7.74±0.39 0.41±0.05 6.97 1.56 27 37286 HR 1915 31475829 6.26 8	20232		159895674	6.88		8.64 ± 0.36	$0.44{\pm}0.05$			
25248 459942890 8.60 — — — 7.16 1.55 94 25369 9147509 9.68 — — — 6.15 1.65 25674 34197596 8.69 8260 10.20±0.50 0.42±0.05 6.75 1.79 94 28548 71134596 9.22 8510 10.82±0.55 0.45±0.06 7.56 1.67 94,97 29783 269792989 7.87 — — — 6.74 1.79 93,98 31322 246902545 9.28 8260 13.19±0.67 0.32±0.04 6.10 1.69 94 31640 259675399 8.06 7690 8.25±0.35 0.37±0.05 6.41 1.75 27 32433 348792358 9.22 7700 7.74±0.39 0.41±0.05 6.97 1.56 27 37286 HR 1915 31475829 6.26 8080 8.18±0.34 0.47±0.06 7.30 — 99 38597										94
$\begin{array}{c ccccccccccccccccccccccccccccccccccc$						9.20 ± 0.39	$0.35{\pm}0.04$			
25674 34197596 8.69 8260 10.20±0.50 0.42±0.05 6.75 1.79 94 28548 71134596 9.22 8510 10.82±0.55 0.45±0.06 7.56 1.67 94,97 29783 269792989 7.87 — — 6.74 1.79 30422 EX Eri 589826 6.18 7940 8.42±0.35 0.42±0.05 6.52 1.86 95,98 31322 246902545 9.28 8260 13.19±0.67 0.32±0.04 6.10 1.69 94 31640 259675399 8.06 7690 8.25±0.35 0.37±0.05 6.41 1.75 31901 316920092 9.07 7770 7.74±0.39 0.41±0.05 6.97 1.56 27 32433 348792358 9.22 7700 7.32±0.35 0.42±0.05 6.95 1.54 34282 V1366 Ori 24344701 9.92 — — — 7.40 1.71 48,96 372							_			
28548 71134596 9.22 8510 10.82 \pm 0.55 0.45 \pm 0.06 7.56 1.67 94.97 29783 269792989 7.87 — — — 6.74 1.79 30422 EX Eri 589826 6.18 7940 8.42 \pm 0.35 0.42 \pm 0.05 6.52 1.86 95.98 31322 246902545 9.28 8260 13.19 \pm 0.67 0.32 \pm 0.04 6.10 1.69 94 31640 259675399 8.06 7690 8.25 \pm 0.35 0.37 \pm 0.05 6.41 1.75 31901 316920092 9.07 7770 7.74 \pm 0.39 0.41 \pm 0.05 6.97 1.56 27 32433 348792358 9.22 7700 7.32 \pm 0.35 0.42 \pm 0.05 6.95 1.54 34282 V1366 Ori 24344701 9.92 — — 7.40 1.71 48.96 38597 100531058 8.65 8430 10.38 \pm 0.47 \pm 0.06 7.30 — 99 38597 100531058 8.65 8430 10.38 \pm 0.47 0.44 \pm 0.05 6.90 1.68 94 38629 32763133 8.92 8170 11.27 \pm 0.53 0.35 \pm 0.04 7.35 1.77 94 39060 β Pic 270577175 3.85 8080 8.49 \pm 0.39 0.45 \pm 0.05 6.95 1.63 42005 408906554 9.54 8030 8.75 \pm 0.42 0.06 6.95 1.63 42005 408906554 9.54 8030 8.75 \pm 0.42 0.42 \pm 0.05 7.10 1.57 94 42608 37498433 9.85 8170 10.05 \pm 0.49 0.40 \pm 0.05 7.10 1.57 94 42915 124429243 9.04 8520 12.82 \pm 0.68 0.38 \pm 0.05 6.90 1.68 94 42915 12429243 9.04 8520 12.82 \pm 0.68 0.38 \pm 0.05 6.90 1.58 94 42915 12429243 9.04 8520 12.82 \pm 0.68 0.38 \pm 0.05 6.90 1.57 94 42915 12429243 9.04 8520 12.82 \pm 0.68 0.38 \pm 0.05 6.90 1.57 94 42915 12429243 9.04 8520 12.82 \pm 0.68 0.38 \pm 0.05 6.90 1.57 94 42915 12429243 9.04 8520 12.82 \pm 0.68 0.38 \pm 0.05 6.90 1.58 94 42915 12429243 9.04 8520 12.82 \pm 0.68 0.38 \pm 0.05 6.90 1.58 94 42915 12429243 9.04 8520 12.82 \pm 0.68 0.38 \pm 0.05 6.00 1.57 94 4258 V435 Car 255548143 6.74 7660 7.82 \pm 0.32 0.38 \pm 0.05 6.90 1.58 95 44958 V435 Car 255548143 6.74 7660 7.82 \pm 0.32 0.38 \pm 0.05 6.90 1.58 95 44958 V435 Car 255548143 6.74 7660 7.82 \pm 0.32 0.38 \pm 0.04 6.54 1.86 95 149885 148228220 9.04 7710 11.60 \pm 0.55 0.25 \pm 0.03 7.25 1.56 50153 78492107 7.03 7820 9.15 \pm 0.03 0.36 \pm 0.05 6.85 1.60						_	_			0.4
29783										
30422 EX Eri 589826 6.18 7940 8.42 \pm 0.35 0.42 \pm 0.05 6.52 1.86 95,98 31322 246902545 9.28 8260 13.19 \pm 0.67 0.32 \pm 0.04 6.10 1.69 94 31640 259675399 8.06 7690 8.25 \pm 0.35 0.37 \pm 0.05 6.41 1.75 31901 316920092 9.07 7770 7.74 \pm 0.39 0.41 \pm 0.05 6.97 1.56 27 32433 348792358 9.22 7700 7.32 \pm 0.35 0.42 \pm 0.05 6.95 1.54 34282 V1366 Ori 24344701 9.92 — — — 7.40 1.71 48,96 37286 HR 1915 31475829 6.26 8080 8.18 \pm 0.34 0.47 \pm 0.06 7.30 — 99 38597 100531058 8.65 8430 10.38 \pm 0.47 0.44 \pm 0.05 6.90 1.68 94 38629 32763133 8.92 8170 11.27 \pm 0.53 0.35 \pm 0.04 7.35 1.77 94 39060 β Pic 270577175 3.85 8080 8.49 \pm 0.39 0.45 \pm 0.05 6.95 1.63 42005 408906554 9.54 8030 8.75 \pm 0.42 \pm 0.05 7.16 1.57 94 42608 37498433 9.85 8170 10.05 \pm 0.40 0.42 \pm 0.05 7.16 1.57 94 42915 124429243 9.04 8520 12.82 \pm 0.68 0.38 \pm 0.05 6.00 1.57 94 44930 34737955 9.42 7320 7.17 \pm 0.40 0.33 \pm 0.05 6.03 1.67 97 44958 V435 Car 255548143 6.74 7660 7.82 \pm 0.32 0.38 \pm 0.05 6.05 1.58 95 45015 V435 Car 17766204 7.18 8060 10.39 \pm 0.44 0.40 0.05 6.45 1.71 97 48985 148228220 9.04 7710 11.60 \pm 0.54 0.40 0.40 \pm 0.05 6.45 1.71 97 48985 148228220 9.04 7710 11.60 \pm 0.54 0.40 0.40 \pm 0.05 6.45 1.71 97 48985 148228220 9.04 7710 11.60 \pm 0.55 0.56 0.03 7.25 1.56 50153 78492107 7.03 7820 9.15 \pm 0.39 0.36 \pm 0.05 6.85 1.60					8510	10.82 ± 0.55	$0.45{\pm}0.06$			94,97
31322 246902545 9.28 8260 13.19±0.67 0.32±0.04 6.10 1.69 94 31640 259675399 8.06 7690 8.25±0.35 0.37±0.05 6.41 1.75 31901 316920092 9.07 7770 7.74±0.39 0.41±0.05 6.97 1.56 27 32433 348792358 9.22 7700 7.32±0.35 0.42±0.05 6.95 1.54 34282 V1366 Ori 24344701 9.92 — — 7.40 1.71 48,96 37286 HR 1915 31475829 6.26 8080 8.18±0.34 0.47±0.06 7.30 — 99 38597 100531058 8.65 8430 10.38±0.47 0.44±0.05 6.90 1.68 94 38629 32763133 8.92 8170 11.27±0.53 0.35±0.04 7.35 1.77 94 39060 β Pic 270577175 3.85 8080 8.49±0.39 0.45±0.05 6.95 — 25,88,89 40317 2822265535 8.45 8700 10.58±0.55 0.51±0.06 6.95 1.63 42005 408906554 9.54 8030 8.75±0.42 0.42±0.05 7.16 1.57 94 42915 124429243 9.04 8520 12.82±0.68 0.38±0.05 7.10 1.57 94 44930 34737955 9.42 7320 7.17±0.40 0.33±0.05 6.03 1.67 97 44958 V435 Car 255548143 6.74 7660 7.82±0.32 0.38±0.05 6.90 1.58 95 44985 V435 Car 172193026 9.29 7810 8.28±0.39 0.36±0.05 6.45 1.71 97 48985 148228220 9.04 7710 11.60±0.54 0.25±0.03 7.25 1.56 50153 7.8492107 7.03 7820 9.15±0.39 0.36±0.05 6.85 1.60						_	_			05.00
31640 259675399 8.06 7690 8.25 ±0.35 0.37 ±0.05 6.41 1.75 31901 316920092 9.07 7770 7.74 ±0.39 0.41 ±0.05 6.97 1.56 27 32433 348792358 9.22 7700 7.32 ±0.35 0.42 ±0.05 6.95 1.54 34282 V1366 Ori 24344701 9.92 — — — 7.40 1.71 48,96 37286 HR 1915 31475829 6.26 8080 8.18 ±0.34 0.47 ±0.06 7.30 — 99 38597 100531058 8.65 8430 10.38 ±0.47 0.44 ±0.05 6.90 1.68 94 38629 32763133 8.92 8170 11.27 ±0.53 0.35 ±0.04 7.35 1.77 94 39060 β Pic 270577175 3.85 8080 8.49 ±0.39 0.45 ±0.05 6.95 — 25,88,89 40317 282265535 8.45 8700 10.58 ±0.55 0.51 ±0.06 6.95 1.63 42005 408906554 9.54 8030 8.75 ±0.42 0.42 ±0.05 7.16 1.57 94 42608 37498433 9.85 8170 10.05 ±0.49 0.40 ±0.05 7.10 1.57 94 42915 124429243 9.04 8520 12.82 ±0.68 0.38 ±0.05 6.40 — 94,100,101 44726 150272131 10.38 7890 7.87 ±0.38 0.44 ±0.05 7.25 1.70 94 44930 34737955 9.42 7320 7.17 ±0.40 0.33 ±0.05 6.90 1.58 95 44930 34737955 9.42 7320 7.17 ±0.40 0.33 ±0.05 6.90 1.58 95 44958 V435 Car 255548143 6.74 7660 7.82 ±0.32 0.38 ±0.05 6.90 1.58 95 44958 V435 Car 255548143 6.74 7660 7.82 ±0.32 0.38 ±0.05 6.90 1.58 95 44958 V435 Car 255548143 6.74 7660 7.82 ±0.32 0.38 ±0.05 6.90 1.58 95 44958 V435 Car 255548143 6.74 7660 7.82 ±0.32 0.38 ±0.05 6.90 1.58 95 44958 V435 Car 255548143 6.74 7660 7.82 ±0.32 0.38 ±0.05 6.90 1.58 95 44958 V435 Car 255548143 6.74 7660 7.82 ±0.32 0.38 ±0.05 6.90 1.58 95 44958 V435 Car 255548143 6.74 7660 7.82 ±0.32 0.38 ±0.05 6.90 1.58 95 44958 V435 Car 255548143 6.74 7660 7.82 ±0.32 0.38 ±0.05 6.90 1.58 95 44958 V435 Car 255548143 6.74 7660 7.82 ±0.32 0.38 ±0.05 6.90 1.58 95 44958 V435 Car 255548143 6.74 7660 7.82 ±0.32 0.38 ±0.05 6.90 1.58 95 44958 V435 Car 255548143 6.74 7660 7.82 ±0.32 0.38 ±0.05 6.90 1.58 95 44958 V435 Car 255548143 6.74 7660 7.82 ±0.32 0.38 ±0.05 6.90 1.58 95 44958 V435 Car 255548143 6.74 7660 7.82 ±0.32 0.38 ±0.05 6.90 1.58 95 44958 V435 Car 255548143 6.74 7660 7.82 ±0.32 0.38 ±0.05 6.45 1.71 97 44958 V435 Car 25548143 6.74 7660 7.82 ±0.32 0.38 ±0.05 6.90 1.58 95 44958 V435 Car 255548143 6.74 7660 7.82 ±0.32 0.38 ±0.05 6.90 1.58 95 44958 V		EX Eri					$0.42{\pm}0.05$			
31901 316920092 9.07 7770 7.74 ±0.39 0.41±0.05 6.97 1.56 27 32433 348792358 9.22 7700 7.32 ±0.35 0.42±0.05 6.95 1.54 34282 V1366 Ori 24344701 9.92 — — — 7.40 1.71 48.96 37286 HR 1915 31475829 6.26 8080 8.18 ±0.34 0.47±0.06 7.30 — 99 38597 100531058 8.65 8430 10.38±0.47 0.44±0.05 6.90 1.68 94 32763133 8.92 8170 11.27±0.53 0.35±0.04 7.35 1.77 94 39060 β Pic 270577175 3.85 8080 8.49 ±0.39 0.45±0.05 6.95 — 25,88,89 40317 282265535 8.45 8700 10.58±0.55 0.51±0.06 6.95 1.63 408906554 9.54 8030 8.75 ±0.42 0.42±0.05 7.16 1.57 94 42608 37498433 9.85 8170 10.05±0.49 0.40±0.05 7.10 1.57 94 42915 124429243 9.04 8520 12.82±0.68 0.38±0.05 6.40 — 94,100,101 44726 150272131 10.38 7890 7.87 ±0.38 0.44±0.05 7.25 1.70 94 44930 34737955 9.42 7320 7.17 ±0.40 0.33±0.05 6.03 1.67 97 44958 V435 Car 255548143 6.74 7660 7.82±0.32 0.38±0.05 6.90 1.58 95 45424 117766204 7.18 8060 10.39±0.44 0.36±0.04 6.54 1.86 46722 172193026 9.29 7810 8.28±0.40 0.40±0.05 7.25 1.70 97 48985 148228220 9.04 7710 11.60±0.54 0.25±0.03 7.25 1.56 50153 78492107 7.03 7820 9.15±0.39 0.36±0.05 6.85 1.60										94
32433 348792358 9.22 7700 7.32 ±0.35 0.42 ±0.05 6.95 1.54 34282 V1366 Ori 24344701 9.92 — — — — — 7.40 1.71 48,96 37286 HR 1915 31475829 6.26 8080 8.18 ±0.34 0.47 ±0.06 7.30 — 99 38597 100531058 8.65 8430 10.38 ±0.47 0.44 ±0.05 6.90 1.68 94 38629 32763133 8.92 8170 11.27 ±0.53 0.35 ±0.04 7.35 1.77 94 39060 β Pic 270577175 3.85 8080 8.49 ±0.39 0.45 ±0.05 6.95 — 25,88,89 40317 282265535 8.45 8700 10.58 ±0.55 0.51 ±0.06 6.95 1.63 42005 408906554 9.54 8030 8.75 ±0.42 0.42 ±0.05 7.16 1.57 94 42608 37498433 9.85 8170 10.05 ±0.49 0.40 ±0.05 7.10 1.57 94 42915 124429243 9.04 8520 12.82 ±0.68 0.38 ±0.05 6.40 — 94,100,101 44726 150272131 10.38 7890 7.87 ±0.38 0.44 ±0.05 7.25 1.70 94 44930 34737955 9.42 7320 7.17 ±0.40 0.33 ±0.05 6.03 1.67 97 44958 V435 Car 255548143 6.74 7660 7.82 ±0.32 0.38 ±0.05 6.90 1.58 95 44930 44930 34737955 9.42 7320 7.17 ±0.40 0.33 ±0.05 6.90 1.58 95 44958 V435 Car 255548143 6.74 7660 7.82 ±0.32 0.38 ±0.05 6.90 1.58 95 44958 V435 Car 172193026 9.29 7810 8.28 ±0.40 0.40 ±0.05 6.45 1.71 97 48985 148228220 9.04 7710 11.60 ±0.54 0.25 ±0.03 7.25 1.56 50153 78492107 7.03 7820 9.15 ±0.39 0.36 ±0.05 6.85 1.60										-
34282 V1366 Ori 24344701 9.92 — — — — 7.40 1.71 48,96 37286 HR 1915 31475829 6.26 8080 8.18 ±0.34 0.47±0.06 7.30 — 99 38597 100531058 8.65 8430 10.38±0.47 0.44±0.05 6.90 1.68 94 38629 32763133 8.92 8170 11.27±0.53 0.35±0.04 7.35 1.77 94 39060 β Pic 270577175 3.85 8080 8.49 ±0.39 0.45±0.05 6.95 — 25,88,89 40317 282265535 8.45 8700 10.58±0.55 0.51±0.06 6.95 1.63 42005 408906554 9.54 8030 8.75 ±0.42 0.42±0.05 7.16 1.57 94 42608 37498433 9.85 8170 10.05±0.49 0.40±0.05 7.10 1.57 94 42915 124429243 9.04 8520 12.82±0.68 0.38±0.05 6.40 — 94,100,101 44726 150272131 10.38 7890 7.87 ±0.38 0.44±0.05 7.25 1.70 94 44930 34737955 9.42 7320 7.17 ±0.40 0.33±0.05 6.03 1.67 97 44958 V435 Car 255548143 6.74 7660 7.82±0.32 0.38±0.05 6.90 1.58 95 4524 117766204 7.18 8060 10.39±0.44 0.36±0.04 6.54 1.86 46722 172193026 9.29 7810 8.28±0.40 0.40±0.05 6.45 1.71 97 48985 148228220 9.04 7710 11.60±0.54 0.25±0.03 7.25 1.56 50153 78492107 7.03 7820 9.15±0.39 0.36±0.05 6.85 1.60										27
37286 HR 1915 31475829 6.26 8080 8.18 ±0.34 0.47±0.06 7.30 — 99 38597 100531058 8.65 8430 10.38±0.47 0.44±0.05 6.90 1.68 94 3960 β Pic 270577175 3.85 8080 8.49 ±0.39 0.45±0.05 6.95 — 25,88,89 40317 282265535 8.45 8700 10.58±0.55 0.51±0.06 6.95 1.63 408906554 9.54 8030 8.75 ±0.42 0.42±0.05 7.16 1.57 94 42915 124429243 9.04 8520 12.82±0.68 0.38±0.05 6.40 — 94,100,101 44726 150272131 10.38 7890 7.87 ±0.38 0.44±0.05 7.25 1.70 94 44930 34737955 9.42 7320 7.17 ±0.40 0.33±0.05 6.03 1.67 97 44958 V435 Car 255548143 6.74 7660 7.82 ±0.32 0.38±0.05 6.90 1.58 45424 117766204 7.18 8060 10.39±0.44 0.36±0.04 6.54 1.86 46722 172193026 9.29 7810 8.28 ±0.40 0.40±0.05 7.25 1.56 50153 78492107 7.03 7820 9.15 ±0.39 0.36±0.05 6.85 1.60					7700	7.32 ± 0.35	$0.42{\pm}0.05$			
38597 100531058 8.65 8430 10.38±0.47 0.44±0.05 6.90 1.68 94 38629 32763133 8.92 8170 11.27±0.53 0.35±0.04 7.35 1.77 94 39060 9 Pic 270577175 3.85 8080 8.49 ±0.39 0.45±0.05 6.95 — 25,88,89 40317 282265535 8.45 8700 10.58±0.55 0.51±0.06 6.95 1.63 42005 408906554 9.54 8030 8.75±0.42 0.42±0.05 7.16 1.57 94 42608 37498433 9.85 8170 10.05±0.49 0.40±0.05 7.10 1.57 94 42915 124429243 9.04 8520 12.82±0.68 0.38±0.05 6.40 — 94,100,101 44726 150272131 10.38 7890 7.87±0.38 0.44±0.05 7.25 1.70 94 44930 34737955 9.42 7320 7.17±0.40 0.33±0.05 6.03 1.67 97 44958 V435 Car 255548143 6.74 7660 7.82±0.32 0.38±0.05 6.90 1.58 95 45424 117766204 7.18 8060 10.39±0.44 0.36±0.04 6.54 1.86 46722 172193026 9.29 7810 8.28±0.40 0.40±0.05 6.45 1.71 97 48985 148228220 9.04 7710 11.60±0.54 0.25±0.03 7.25 1.56 50153 78492107 7.03 7820 9.15±0.39 0.36±0.05 6.85 1.60	34282	V1366 Ori	24344701	9.92	_	_	_	7.40	1.71	
38629 32763133 8.92 8170 11.27 ± 0.53 0.35 ±0.04 7.35 1.77 94 39060 β Pic 270577175 3.85 8080 8.49 ±0.39 0.45 ±0.05 6.95 — 25,88,89 40317 282265535 8.45 8700 10.58 ± 0.55 0.51 ±0.06 6.95 1.63 42005 408906554 9.54 8030 8.75 ±0.42 0.42 ±0.05 7.16 1.57 94 42608 37498433 9.85 8170 10.05 ± 0.49 0.40 ±0.05 7.10 1.57 94 42915 124429243 9.04 8520 12.82 ±0.68 0.38 ±0.05 6.40 — 94,100,101 44726 150272131 10.38 7890 7.87 ±0.38 0.44 ±0.05 7.25 1.70 94 44930 34737955 9.42 7320 7.17 ±0.40 0.33 ±0.05 6.03 1.67 97 44958 V435 Car 255548143 6.74 7660 7.82 ±0.32 0.38 ±0.05 6.90 1.58 95 45424 117766204 7.18 8060 10.39 ±0.44 0.36 ±0.04 6.54 1.86 46722 172193026 9.29 7810 8.28 ±0.40 0.40 ±0.05 6.45 1.71 97 48985 148228220 9.04 7710 11.60 ±0.54 0.25 ±0.03 7.25 1.56 50153 78492107 7.03 7820 9.15 ±0.39 0.36 ±0.05 6.85 1.60	37286	HR 1915	31475829	6.26	8080	$8.18 \pm\! 0.34$	$0.47{\pm}0.06$	7.30		
39060 β Pic 270577175 3.85 8080 8.49 ±0.39 0.45±0.05 6.95 — 25,88,89 40317 282265535 8.45 8700 10.58 ± 0.55 0.51±0.06 6.95 1.63 42005 408906554 9.54 8030 8.75 ±0.42 0.42±0.05 7.16 1.57 94 42608 37498433 9.85 8170 10.05 ± 0.49 0.40±0.05 7.10 1.57 94 42915 124429243 9.04 8520 12.82±0.68 0.38±0.05 6.40 — 94,100,101 44726 150272131 10.38 7890 7.87 ±0.38 0.44±0.05 7.25 1.70 94 44930 34737955 9.42 7320 7.17 ±0.40 0.33±0.05 6.03 1.67 97 44958 V435 Car 255548143 6.74 7660 7.82 ±0.32 0.38±0.05 6.90 1.58 95 45424 117766204 7.18 8060 10.39±0.44 0.36±0.04 6.54 1.86 46722 172193026 9.29 7810 8.28 ±0.40 0.40±0.05 6.45 1.71 97 48985 148228220 9.04 7710 11.60±0.54 0.25±0.03 7.25 1.56 50153 78492107 7.03 7820 9.15±0.39 0.36±0.05 6.85 1.60	38597		100531058	8.65	8430	$10.38 {\pm} 0.47$	$0.44 {\pm} 0.05$	6.90	1.68	
40317 282265535 8.45 8700 10.58±0.55 0.51±0.06 6.95 1.63 42005 408906554 9.54 8030 8.75±0.42 0.42±0.05 7.16 1.57 94 42608 37498433 9.85 8170 10.05±0.49 0.40±0.05 7.10 1.57 94 42915 124429243 9.04 8520 12.82±0.68 0.38±0.05 6.40 — 94,100,101 44726 150272131 10.38 7890 7.87±0.38 0.44±0.05 7.25 1.70 94 44930 34737955 9.42 7320 7.17±0.40 0.33±0.05 6.03 1.67 97 44958 V435 Car 255548143 6.74 7660 7.82±0.32 0.38±0.05 6.90 1.58 95 45424 117766204 7.18 8060 10.39±0.44 0.36±0.04 6.54 1.86 46722 172193026 9.29 7810 8.28±0.40 0.40±0.05 6.45 1.71 97 48985 148228220 9.04 7710 11.60±0.54	38629		32763133	8.92	8170	11.27 ± 0.53	$0.35{\pm}0.04$	7.35	1.77	
$\begin{array}{cccccccccccccccccccccccccccccccccccc$	39060	β Pic	270577175	3.85	8080	8.49 ± 0.39	$0.45{\pm}0.05$	6.95		25,88,89
$\begin{array}{cccccccccccccccccccccccccccccccccccc$	40317		282265535	8.45	8700	10.58 ± 0.55	$0.51 {\pm} 0.06$	6.95	1.63	
$\begin{array}{cccccccccccccccccccccccccccccccccccc$	42005		408906554	9.54	8030	8.75 ± 0.42	$0.42{\pm}0.05$	7.16	1.57	
$\begin{array}{cccccccccccccccccccccccccccccccccccc$	42608		37498433	9.85	8170	10.05 ± 0.49	$0.40 {\pm} 0.05$	7.10	1.57	94
$\begin{array}{cccccccccccccccccccccccccccccccccccc$	42915		124429243	9.04	8520	12.82 ± 0.68	$0.38{\pm}0.05$	6.40	_	94, 100, 101
$\begin{array}{cccccccccccccccccccccccccccccccccccc$	44726		150272131	10.38	7890	7.87 ± 0.38	$0.44{\pm}0.05$	7.25	1.70	94
$\begin{array}{cccccccccccccccccccccccccccccccccccc$	44930		34737955	9.42	7320	7.17 ± 0.40	$0.33{\pm}0.05$	6.03	1.67	97
$\begin{array}{cccccccccccccccccccccccccccccccccccc$		V435 Car		6.74					1.58	95
$\begin{array}{cccccccccccccccccccccccccccccccccccc$										
$\begin{array}{cccccccccccccccccccccccccccccccccccc$										97
78492107 7.03 7820 9.15 ± 0.39 0.36 ± 0.05 6.85 1.60										
	54711		284348793	9.01	8200	$9.22 \pm \hspace{-0.05cm} \pm \hspace{-0.05cm} 0.45$	$0.44 {\pm} 0.06$	7.08	1.65	

HD	Name	TIC	V	$T_{ m eff}$	L	ho	$\Delta \nu$	ε	Refs.
				(K)	(L_{\odot})	(ho_{\odot})	(d^{-1})		
55863		294157254	9.06	7650	$7.80\; {\pm}0.38$	$0.38 {\pm} 0.05$	6.92	1.57	
59104		278179191	8.50	7360	6.15 ± 0.26	$0.41 {\pm} 0.05$	6.96	1.67	
59594	V349 Pup	112484997	7.32	7800	$8.06 \pm \hspace{-0.07cm} 0.34$	$0.40 {\pm} 0.05$	6.65	1.61	95
67688		306773428	7.66	_	_		7.04	1.59	
70510		388351327	6.75	_	_		7.16	1.68	
75040		176400189	9.05	_			6.64	1.58	
78198		332516661	9.50	7340	7.79 ± 0.42	$0.31 {\pm} 0.04$	5.90	1.65	
89263	HR 4043	463556278	6.22	_	_		7.02	1.71	
99506		287347434	8.36	7970	$7.58 \pm\! 0.37$	$0.48 {\pm} 0.05$	7.05	1.59	94
220811		327996759	6.91	_			6.04	1.82	
222496		316806320	9.48	_	_		5.63	1.71	
223011		224284988	6.32	7830	10.49 ± 0.44	$0.31 {\pm} 0.04$	5.93	1.68	
290750		11199304	9.77	9170	19.14 ± 1.13	$0.35{\pm}0.05$	5.96	_	
290799	V1790 Ori	11361473	10.67	8780	13.21 ± 0.98	$0.42 {\pm} 0.06$	7.55	1.65	98, 102
	SAO 150524	143381070	9.46	8030	$7.88 \pm\! 0.39$	$0.48 {\pm} 0.06$	7.63	_	
	SAO 249859	349645354	9.79	7070	$7.99 \pm\! 0.38$	$0.23 {\pm} 0.04$	5.34	1.69	
	TYC 85-867-1	431695696	9.63	7961	$8.85 \pm \hspace{-0.05cm} \pm \hspace{-0.05cm} 0.57$	$0.40 {\pm} 0.05$	7.26	1.61	
	TYC 5945-497-1	124381332	9.69	8270	10.02 ± 0.53	$0.42 {\pm} 0.05$	7.45	1.61	94
	TYC 8533-329-1	260161111	10.70	8370	$9.33 \pm \hspace{-0.07cm} \pm \hspace{-0.07cm} 0.51$	$0.48 {\pm} 0.06$	7.27	_	94
	TYC 8564-537-1	340358522	10.59	7490	$7.30\; {\pm}0.36$	$0.37{\pm}0.05$	7.15	1.54	
187547		KIC 7548479	8.40	7470	6.74 ± 0.29	$0.40 {\pm} 0.05$	7.00	1.61	32,79
	TYC 3132-1272-1	KIC 8415752	10.67	7780	9.83 ± 0.52	$0.32{\pm}0.05$	6.20	1.63	
		KIC 9450940	12.68	7920	8.59 ± 0.58	0.41±0.06	6.15	1.67	

Extended Data Table 2 | **Projected rotational velocities from high-resolution spectroscopy**

Values of projected radial velocity, $v\sin i$, in parentheses indicate a close binary (see Methods), meaning the measurement may not be reliable. Details of sources (rightmost column) are given in Methods and refs.^{79,87,103–105}.

HD	Name	TIC	$v\sin i \ ({ m kms^{-1}})$	source
2280		281499618	26.4 ± 1.3	AAT+Veloce
3622		43363194	50 ± 6	LCO+NRES
10779		229139161	91 ± 5	AAT+Veloce
10961		231014033	(33 ± 3)	AAT+Veloce
17693		122686610	14 ± 1	AAT+Veloce
20203		274038922	40 ± 25	SALT+RSS
20232		159895674	37 ± 3	AAT+Veloce
24975		44645679	88 ± 4	AAT+Veloce
25674		34197596	160 ± 35	SALT+RSS
28548		71134596	200 ± 50	WHT+ISIS
30422	EX Eri	589826	128	literature ¹⁰³
31322		246902545	200 ± 50	SALT+RSS
31640		259675399	136 ± 4	AAT+Veloce
31901		316920092	33 ± 4	LCO+NRES
34282	V1366 Ori	24344701	129 ± 11	literature ⁸⁷
37286	HR 1915	31475829	70	literature ¹⁰⁴
38597		100531058	150 ± 40	SALT+RSS
38629		32763133	160 ± 40	SALT+RSS
39060	β Pic	270577175	122	literature ¹⁰⁵
42005		408906554	130 ± 30	SALT+RSS
42608		37498433	41 ± 1	Keck+HIRES
42915		124429243	118 ± 5	Keck+HIRES
44726		150272131	130 ± 40	SALT+RSS
44958	V435 Car	255548143	114 ± 11	LCO+NRES
48985		148228220	40 ± 4	AAT+Veloce
54711		284348793	50 ± 2	AAT+Veloce
55863		294157254	99 ± 5	AAT+Veloce
70510		388351327	(94 ± 10)	LCO+NRES
75040		176400189	(24 ± 3)	Keck+HIRES
78198		332516661	45 ± 1	Keck+HIRES
89263	HR 4043	463556278	(100 ± 7)	Keck+HIRES
99506		287347434	26 ± 2	Keck+HIRES
220811		327996759	(261 ± 40)	Keck+HIRES & LCO+NRES
223011		224284988	43 ± 2	LCO+NRES
	TYC 5945-497-1	124381332	178 ± 37	Keck+HIRES
	TYC 8533-329-1	260161111	100 ± 30	SALT+RSS
187547		KIC 7548479	10 ± 2	literature ⁷⁹
	TYC 3132-1272-1	KIC 8415752	18 ± 1	Keck+HIRES
		KIC 9450940	10 ± 1	Keck+HIRES